

2015 Season in Review

2015 FINAL NFL REGULAR-SEASON STANDINGS

AMERICAN FO	ОТ	BAL	L C	ONFE	RENC	E ## *	NATIONAL FOO)TB	ALL (CON	IFERE	NCE	
East Division z-New England N.Y. Jets Buffalo Miami	<u>W</u> 12 10 8 6	<u>L</u> 4 6 8 10	<u>T</u> 0 0 0	Pct. .750 .625 .500	Pts 465 387 379 310	OP 315 314 359 389	East Division z-Washington Philadelphia N.Y. Giants Dallas	W 9 7 6 4	<u>L</u> 7 9 10 12	<u>T</u> 0 0 0	Pct. .563 .438 .375 .250	Pts 388 377 420 275	<u>OP</u> 379 430 442 374
North Division z-Cincinnati y-Pittsburgh Baltimore Cleveland	<u>W</u> 12 10 5	<u>L</u> 4 6 11 13	T 0 0 0	Pct. .750 .625 .313 .188	Pts 419 423 328 278	<u>OP</u> 279 319 401 432	North Division z-Minnesota y-Green Bay Detroit Chicago	<u>W</u> 11 10 7 6	<u>L</u> 5 6 9 10	<u>T</u> 0 0 0	Pct. .688 .625 .438 .375	Pts 365 368 358 335	<u>OP</u> 302 323 400 397
South Division z-Houston	<u>w</u> 9	<u>L</u> 7	<u>T</u>	<u>Pct.</u> .563	<u>Pts</u> 339	<u>ОР</u> 313	South Division *-Carolina	<u>W</u> 15	<u>L</u> 1	<u>T</u>	<u>Pct.</u> .938	<u>Pts</u> 500	<u>ор</u> 308

Atlanta

New Orleans

West Division

San Francisco

Tampa Bay

z-Arizona

y-Seattle

St. Louis

8 0

6

5 11

7

<u>W</u> <u>L</u> 3 T

13

10

7 9 0 .438

6 10

.500

.438

.375

Pct.

.813

0

0 .625

0 .313 339

408

342

Pts

489

423

280

238

345

476

417

<u>OP</u>

313

277

330

387

8

<u>L</u> 4

5

5 11

3 13

12

11

7 9

4 12

0 .500

0 .750

0 .688

0 .438

0 .250

.313

.188

Pct.

333

376

299

<u>Pts</u>

355

405

359

320

408

448

423

<u>OP</u>

296

287

399

398

AFC Seeds:

Indianapolis

Jacksonville

Tennessee

*-Denver

Oakland

San Diego

West Division

y-Kansas City

- 1. Denver (AFC West Champion)
- 2. New England (AFC East Champion)
- 3. Cincinnati (AFC North Champion)
- 4. Houston (AFC South Champion)
- Kansas City 5.
- 6. Pittsburgh

NFC Seeds:

- 1. Carolina (NFC South Champion)
- 2. Arizona (NFC West Champion)
- 3. Minnesota (NFC North Champion)
- 4. Washington (NFC East Champion)
- 5. Green Bay
- 6. Seattle

z-Clinched Division Title

y-Clinched Wild Card

^{*-}Clinched Division and Homefield Advantage



Pittsburgh Steelers 2015 Season in Review



TABLE OF CONTENTS

- 2015 Final NFL Standings
- 2015 Season at a Glance
- Head Coach Mike Tomlin Bio
- Tomlin season-ending Press Conference

2015 Season In Review

- Season-In-Review Notes
- Game Summaries
- Steelers 2015 Attendance Facts
- AFC North Playoff Race Week-by-Week
- Steelers NFL Rankings
- Steelers In Domes (since 1970)
- Steelers Rushing/Receiving Combinations Steelers Quarterbacks Starting Records
 - Steelers All-Time Leaders

2015 Final Rosters

- Depth Chart/Final Rosters
- Roster Moves
- How the 2015 Steelers Were Built

2015 Steelers

Updated Bios, Supplemental Bios

2015 Final Preseason Stats

Statistics (Offense/Def./Spec. Teams) Starting Lineups

2015 Final Regular-Season Stats

- Statistics (Offense/Def./Spec. Teams)
- Starting Lineups, Player Participation
- Individual Highs
- Drive Engineering, Scoring Drives
- Third/Fourth Down Conversions

2015 Final Regular-Season Misc. Stats

- Steelers/Opponents Long Plays Game-by-Game Off./Def./Spec. Teams
- Top Individual Performances
- Opening Drives By-The-Half
- Individual Statistics By-The-Half
- Player Stats Breakdown
- Quarterback Sacks/Hurries/Pressures
- Passes Defensed/Blocked Kicks
- Forced Turnovers-Results/Game-By-Game
- Weekly Rankings
- Opposing Quarterbacks vs. Steelers

2015 Final Postseason Stats

- Statistics (Offense/Def./Spec. Teams)
- Starting Lineups, Player Participation
- Individual Highs
- Drive Engineering, Scoring Drives
- Third/Fourth Down Conversions

2015 Final Postseason Misc. Stats

- Steelers/Opponents Long Plays
- Game-by-Game Off./Def./Spec. Teams
- Top Individual Performances
- Opening Drives By-The-Half
- Individual Statistics By-The-Half Quarterback Sacks/Hurries/Pressures
- Passes Defensed/Blocked Kicks
- Forced Turnovers-Results/Game-By-Game
- Opposing Quarterbacks vs. Steelers

Steelers Postseason History

- Steelers In the Postseason
- Steelers Postseason Experience
- Steelers Postseason Records
- Steelers Postseason Game Summaries

Pittsburgh Steelers 2015 Schedule

Preseason (1-4)

at Minnesota* L, 14-3 (NBC) Saturday, Aug. 9 Friday, Aug. 14 at Jacksonville L. 23-21 (KDKA) Sunday, Aug. 23 **GREEN BAY** W, 24-19 (KDKA) Saturday, Aug. 29 at Buffalo L, 43-19 (KDKA) Thursday, Sept. 3 **CAROLINA** L, 23-6 (KDKA)

*NFL/Hall of Fame Game (Canton, Ohio)

Dogular Casas (40 6)

Regular Season (10-6)		
Thursday, Sept. 10	at New England	L, 28-21 (NBC)
Sunday, Sept. 20	SAN FRANCISCO	W, 43-18 (FOX)
Sunday, Sept. 27	at St. Louis	W, 12-6 (CBS)
Thursday, Oct. 1	BALTIMORE	L, 23-20 (OT) (CBS/NFLN)
Monday, Oct. 12	at San Diego	W, 24-20 (ESPN)
Sunday, Oct. 18	ARIZONA	W, 25-13 (FOX)
Sunday, Oct. 25	at Kansas City	L, 23-13 (CBS)
Sunday, Nov. 1	CINCINNATI	L, 16-10 (CBS)
Sunday, Nov. 8	OAKLAND	W, 38-35 (CBS)
Sunday, Nov. 15	CLEVELAND	W, 30-9 (CBS)
Sunday, Nov. 22	BYE WEEK	
Sunday, Nov. 29	at Seattle	L, 39-30 (CBS)
Sunday, Dec. 6	INDIANAPOLIS	W, 45-10 (NBC)
Sunday, Dec. 13	at Cincinnati	W, 33-20 (CBS)
Sunday, Dec. 20	DENVER	W, 34-27 (CBS)
Sunday, Dec. 27	at Baltimore	L, 20-17 (CBS)
Sunday, Jan. 3	at Cleveland	W, 28-12 (CBS)
Postseason (1-1)		

Saturday, Jan. 9 W, 18-16 (CBS) at Cincinnati Sunday, Jan. 17 at Denver L, 23-16 (CBS)

NOTE: All times are Eastern. Home games in Bold/CAPS.

Steelers 2016 Home Opponents: Baltimore Ravens, Cincinnati Bengals, Cleveland Browns, New England Patriots, New York Jets, Kansas City Chiefs, Dallas Cowboys, New York Giants.

Steelers 2016 Away Opponents: Baltimore Ravens, Cincinnati Bengals, Cleveland Browns, Buffalo Bills, Miami Dolphins, Indianapolis Colts, Philadelphia Eagles, Washington Redskins

2015 AFC NORTH STANDINGS

2015 AFC North Final Standings

	<u>w</u>	L	I	Pct.	<u>PF</u>	<u>PA</u>	<u>Home</u>	Road	AFC	<u>NFC</u>	DIV
z-Cincinnati	12	4	0	.750	419	279	6-2	6-2	9-3	3-1	5-1
y-Pittsburgh	10	6	0	.625	423	319	6-2	4-4	7-5	3-1	3-3
Baltimore	5	11	0	.313	328	401	3-5	2-6	4-8	1-3	3-3
Cleveland	3	13	0	.188	278	432	2-6	1-7	2-10	1-3	1-5

z-Clinched divison title v-Clinched wild card

www.steelers.com

For all of the most up-to-date information on the Pittsburgh Steelers, visit the team's official web site at www.steelers.com. Updated daily, the web site has the most extensive information on upcoming games and the most comprehensive news on the Steelers.

Mike Tomlin Head Coach

Mike Tomlin was named the 16th head coach in Pittsburgh Steelers history on January 22, 2007. Hired at the age of 34, Tomlin became only the third head coach hired by the Steelers since 1969.

Through nine seasons, Tomlin has accomplished many things that have never been done in the team's storied history. His 92-52 regular-season record (.639) is the best start in franchise history, and he became the youngest head coach in NFL history to both coach in and win a Super Bowl when he led the Steelers to a 27-23 victory over the Arizona Cardinals in Super Bowl XLIII (26 years, 323 days). By winning the Super Bowl in only his second season as a head coach, he also became the fastest to win a Super Bowl title in Steelers history.

Over the past three seasons, Tomlin has led the team to an 11-2 record in the month of December/January.

In his nine years as head coach of the Steelers, Tomlin has led Pittsburgh to four AFC North titles, most recently in 2014, and has guided the Steelers to the playoffs six times, including two trips to the Super Bowl (XLIII and XLV). Tomlin has won at least five home games in each of his first nine years, including six at Heinz Field in 2015.

Tomlin has sent a total of 36 selections to the NFL's annual Pro Bowl, including three following the 2015 season. Additionally, Tomlin was appointed by Commissioner Roger Goodell to the NFL's Competition Committee in March, 2013.

Tomlin is one of only seven coaches in league history to win a Super Bowl within his first two seasons as an NFL head coach. Tomlin is the only head coach in Steelers history to lead the team to two Super Bowls in his first four seasons at the helm, including an appearance against the Green Bay Packers in Super Bowl XLV. He is one of only two Steelers head coaches to win three division titles in his first four seasons.

Tomlin is very active in the community and was recognized, along with his wife Kiya, in February, 2013, by the Chuck Cooper Foundation with the Career Achievement in Leadership Diversity and Community Service Award. He has also been a spokesman for the Steelers' and UPMC Sports Medicine's "Don't Hit the Head, Don't Use the Head" program, which is in conjunction with USA Football's Head's Up program that promotes safety in all levels of football. Tomlin is also a member of the All-Pro Dad Team and serves as an honorary chair for the annual Extra Mile golf outing, which provides support for parochial elementary schools educating children of inner-city families.

This past year, despite significant injuries to multiple starters, the Steelers finished with a 10-6 record (2nd in the AFC North) and advanced to the Divisional Round of the playoffs following an 18-16 victory over the Cincinnati Bengals in the Wild Card game. The Steelers finished third in the NFL in total offense (1st in the AFC), while the defense posted 48 sacks under first-year defensive coordinator Keith Butler. The 48 sacks were the third-most in the NFL in 2015.

Wide receiver Antonio Brown finished the 2015 season tied for the NFL lead with 136 receptions and finished second with 1,834 receiving yards, both single-season records in team history, while being voted Team MVP. An Associated Press All-Pro first-team and Pro Bowl selection, Brown became the first player in NFL history with consecutive 125-catch campaigns while recording a franchise record nine 100-yard games.

Quarterback Ben Roethlisberger had another dynamic year in 2015, finishing first in the NFL in passing yards per game (328.2) and 350-yard passing games (six total). With a 40-completion game in 2015, Roethlisberger became the first quarterback in NFL history to register two games with 40 or more completions. He eclipsed 3,500 yards for the third straight season and was selected to the Pro Bowl.

In 2014, Tomlin, who has a defensive coaching background, orchestrated one of the top offensive outputs in team history in 2014. The Steelers broke numerous offensive records, including points scored (436), total yards (6,577), passing yards/game (301.6) and total first downs (379).

On an individual basis in 2014, Tomlin guided Roethlisberger, Brown and running back Le'Veon Bell – whom all made the Pro Bowl – to record-setting years. Roethlisberger had personal bests in passing yards (4,952), completions (408) and passing TDs (32, T-2007), while Brown posted 129 receptions, 1,698 receiving yards and 13 receiving TDs. Bell, in his first full year as a starter, who was also named Team MVP, broke the Steelers' records for scrimmage yards (2,215) as well as receptions (83) and receiving yards (854) by a running back.

Arguably one of his best coaching performances may possibly have come in the second half of the 2013 season. Despite an 0-4 and 2-6 start to the season, the Steelers finished the regular season surging to a 6-2 second-half record, falling just short of the playoffs. However, he rallied the team despite numerous injuries on both sides of the ball, to stick together and finished second in the AFC North.

In 2012, Tomlin led the Steelers to a 27-10 victory over the New York Jets in the home opener, becoming the first coach in team history to win his first six home openers. The Steelers finished the season with the top-ranked overall defense (275.8 yards/game) and finished first in passing defense (185.2 yards/game).

In 2011, Tomlin led the Steelers to a 12-4 record, marking the second straight season the team posted 12 wins, which was only the second time in team history it had been achieved. The Steelers finished the season with the top-ranked total defense (271.8 ypg) and scoring defense (14.2 ppg). Pittsburgh posted a 7-1 record at home in 2011, for the second time in Tomlin's career (2007). He also had five players (Roethlisberger, Mike Wallace, Maurkice Pouncey, Polamalu and Brown) selected to the Pro Bowl following the season.

Tomlin's seven road wins during the 2010 regular season tied a Steelers record previously set in 1978 and 2004. The Steelers finished second in total defense under Tomlin's guidance in 2010, allowing only 276.8 yards per game. Pittsburgh led the NFL and set a team record in rushing defense, yielding only 62.8 yards per game (1,004 yards), the third-best total in NFL history dating back to 1970. The Steelers also established an NFL record in 2010 by not allowing an opponent to rush for more than 75 yards in any of their first eight games during the regular season.

In all, the Steelers' defense led the NFL in 2010 in rushing yards allowed (62.8 yds./game), points allowed (232), touchdowns (22), quarterback sacks (48), rushing average (3.0), yards per play (4.5) and yards allowed on first down (4.08). It finished second in the league in passing average (6.31), turnover advantage (+14) and red-zone efficiency (40.0, tied).

Under Tomlin, the Steelers broke new ground on offense in 2009. Pittsburgh's offense ranked seventh in the NFL (ninth passing, 19th rushing) but became the first unit in team history to boast a 4,000-yard passer (Roethlisberger), two 1,000-yard receivers (Hines Ward, Santonio Holmes) and a 1,000-yard rusher (Rashard Mendenhall) in the same season. Pittsburgh's defense ranked fifth in the NFL (third vs. run, 16th vs. pass) while leading the AFC and finishing one shy of the NFL lead with 47 quarterback sacks.

The Steelers continued to be dominant at Heinz Field under Tomlin in 2009. Pittsburgh finished with a 6-2 home record after finishing 7-1 (2007) and 6-2 (2008) at home during Tomlin's first two seasons.

Tomlin finished the 2008 season with a 12-4 record and his second consecutive AFC North Division title, becoming the only Steelers head coach to win division crowns in each of his first two seasons. He also set a record with 22 regular-season wins in his first two years at the helm and is the only Steelers head coach to win at least 10 games in each of his first two seasons. Tomlin's .688 winning percentage (22-10) after two years is the best in Steelers history.

The Steelers' defense was dominant under Tomlin's guidance in 2008, leading the NFL in total defense (237.2), pass defense (156.9), points per game (13.9), total yards per play (3.9), rushing yards per attempt (3.3), passing yards per attempt (4.7) and third-down efficiency (31.4), while finishing second in rushing defense (80.3).

Tomlin led the Steelers to a 10-6 record in 2007 and became just the second coach in team history to post a winning record, win a division title and earn a playoff berth in his inaugural season. Tomlin began his head coaching career by becoming only the second Steelers head coach to win his first three games. During 2007, the Steelers became just the fifth team in NFL history to win their first four home games by at least 20 points.

Tomlin guided the Steelers to the NFL's top-ranked defense in 2007, yielding only 266.4 yards per game. The Steelers' defense ranked third in the NFL against both the run (89.9 avg.) and the pass (176.5 avg.), and also finished third in the league in total yards allowed per play (4.6). Pittsburgh's defense led the NFL in passing yards per play (5.7) and first downs allowed per game (15.6), and finished second in the league in points allowed per game (16.8).

The Steelers' offense finished third in the NFL in rushing (135.5 avg.) during Tomlin's first season, sparked by Willie Parker, who led the league in rushing before injuring his leg in Week 16. Roethlisberger enjoyed a record-setting season during Tomlin's first year, establishing new team records for touchdown passes (32) and passer rating (104.1) while earning his first career Pro Bowl appearance.

Tomlin was the NFL's second-youngest head coach in 2007, and he became only the second Steelers' coach in team history to win at least 10 games during his first year at the helm. The Steelers posted a 7-1 record at home in 2007 and were 5-1 in the AFC North (3-0 at home).

Tomlin spent the 2006 season as the Minnesota Vikings' defensive coordinator. That season, the Vikings ranked eighth in the NFL in total defense and first against the run while not allowing a 100-yard rusher the entire season.

Tomlin was the defensive backs coach with the Tampa Bay Buccaneers from 2001-05. In 2002, Tomlin guided one of the most productive defensive backfields in the NFL, culminating with its performance in Super Bowl XXXVII. The secondary recorded four of the team's five interceptions, returning two for touchdowns, to help Tampa Bay capture the franchise's first Super Bowl title.

Before joining Tampa Bay's staff, Tomlin served two seasons as the defensive backs coach at the University of Cincinnati (1999-00). He took over a secondary that ranked 111th in the nation in pass defense in 1998 and helped them improve to 61st overall in his first season. Under Tomlin's direction in 2000, the Bearcats ranked eighth in the nation in interceptions as well as fourth nationally in total turnovers.

Prior to joining the Cincinnati staff, Tomlin had a short stint on the coaching staff at Tennessee-Martin and then spent two seasons at Arkansas State, coaching wide receivers in 1997 before switching to defensive backs in 1998. Tomlin spent the 1996 season as a graduate assistant at the University of Memphis, where he worked with the Tiger defensive backs and special teams units. He began his coaching career in 1995 as wide receivers coach at Virginia Military Institute.

Tomlin was a three-year starter at wide receiver at William & Mary (1990-94) and finished his career with 101 receptions for 2,054 yards and 20 touchdown catches. A first-team All-Yankee Conference selection in 1994, he established a school record with a 20.2 yards-per-catch average.

TOMLIN: BY THE NUMBERS

1ST

Only one head coach in Steelers history – Mike Tomlin – has led the team to two Super Bowl appearances in their first four seasons.

3RD

Tomlin became the third head coach hired by the Steelers since 1969 on Jan. 22, 2007.

4

The Steelers have captured four AFC North division titles since Tomlin became the team's head coach in 2007: 2007, 2008, 2010 and 2014.

5

Number of times the Steelers' defense has ranked first in total defense in the NFL under Tomlin, most recently in 2012.

6

The Steelers have reached the playoffs six times in Tomlin's first nine years at the helm, including two trips to the Super Bowl (capturing Super Bowl XLIII).

6

Is the sixth head coach in NFL history to lead a team to at least eight wins in each of their first nine years as a head coach (George Allen, Dennis Green, John Madden, George Seifert, Don Shula, Mike Tomlin) and only the fourth to do so with one team (Green, Madden, Schottenhiemer, Tomlin).

7

Tomlin is one of only seven coaches in NFL history to win a Super Bowl within his first two years as an NFL head coach.

36

Tomlin became the youngest head coach in NFL history to both lead his team to and capture a Super Bowl championship when Pittsburgh defeated the Arizona Cardinals 27-23 in Super Bowl XLIII.

36

Since 2007, Tomlin has sent a total of 36 selections to the League's annual Pro Bowl, including three following the 2015 campaign.

53-19

Tomlin's record in his first nine seasons in games played at Heinz Field – the third-best home record in the NFL since 2007.

92-52

Tomlin has compiled a 92-52 in his ninth season as Pittsburgh's head coach – the best start in Steelers history. His 92 wins are tied as the fourth-most among head coaches in their first nine seasons as an NFL head coach.



Opening Statement: Good afternoon. This week starts a tremendous undertaking for us in assessing and evaluating all elements of our 2015 journey, and we do that on a lot of fronts: staff evaluations, player evaluations, schematic evaluations. We look at every aspect of our program over the course of a 12-month calendar that we just finished, whether that's offseason strength training and conditioning, equipment, use of technology, etc. The longer I am on the job, the more respect I have for what we are just beginning to do, and the clearer I see it, in that it's a tremendous part of what we do to evaluate what we've done, its effectiveness, its usefulness, and really to kind of sow the seeds and lay a foundation for 2016 in the midst of that. We have the emotions that we have coming off of our last performance, but at the same time, I pause at about just every portion of my day at every point in this thing because I realize some of the things that we are doing right now are extremely critical as we push forward towards 2016. That process has already begun. Kevin Colbert and myself are making plans regarding our travel to the Senior Bowl, reviewing draft eligible players and looking at free agency. There are a lot of lines in the water this time of year. There isn't a lot of time to feel sorry for yourself. But such is life in our business. I am excited about that. I have a great deal of respect for that and an increasing and growing respect for that the longer I am on the job. But it's also an opportunity for me to be reflective and thankful for a lot of things, our players. They aren't a perfect group. None of us are perfect. But we have a good group of men. They are good men, first, who happen to be able to play football. I thought they just displayed that in so many ways over the course of the journey. The journey that is the season will stress you in a lot of ways, both individually and collectively. I just thought at just about every turn, I was proud of the manner in which our guys dealt with whatever adversity we faced or created. We acknowledge some of the adversity that you face you create over the course of the football journey. I really enjoyed the men, their professionalism, the selflessness, their willingness and their ability to put what we were doing ahead of and in front of maybe what they wanted to do. You don't take that for granted. Obviously we have the tremendous support that we get from our ownership. Mr. Rooney, Art Rooney II and others, it's as good as you hear. It doesn't get any better than that. Colbert and the scouting department and the front-office folks, this journey was a stressful one for a lot of us. You guys documented a lot of the elements of it, unearthing talent at seemingly inconvenient times. That's a part of it. We went through four kickers. The fourth one wasn't bad. You have to tip your cap to the guys that support us in terms of the acquisition of talent and the continued evaluation of talent. It's a big part of what we were able to do and a big part of what we do. The administrative staff and support staff, whether it's the training staff, rehabilitation people or our medical teams, strength training and conditioning or equipment, we just have a really selfless bunch. I think it gives us a winning edge. I think you have to search for as many ways as you can to find a winning edge in the midst of what is a very competitive business. To have people that are willing and capable of putting their hands in the pile and doing whatever they can do to help us makes it an easier journey for us. We have those types of people here at the Steelers. What can I say about Steelers Nation? There are moments where you sit back and think about elements of the journey. Some of them are seemingly significant. Some of them, maybe they are only significant to you. But there were a lot of elements of this journey where you think about the support we have from our unique fan base and the level of appreciation we have for them. It was on display in so many instances. Who could forget that San Diego trip? That seems like years ago as I sit here today. But it will be probably one of those things that I remember most about this past season, the type of support that we had from Steelers Nation in San Diego was amazing. And boy, did we need it. We went the length of the field at the end with Mike Vick, who was our third or fourth quarterback at that point, and to do it in that environment with the presence of Steelers Nation in that environment. That had a lot to do with some of the things we were able to do, not only that night, and I cite that night as an example, but we don't take that for granted. We appreciate it. It inspires us. Now we turn to the things on the horizon. Like I mentioned, we are just beginning the process of



acknowledging some of the things we desire to do in free agency and or the draft. Nothing is going to change in terms of how we go about our business. We recognize the things we think are needs for us in 2016. We have several ways of addressing them, whether it's through free agency and/or the draft. Our intentions or our flight plan hasn't changed in that regard. We have a lot of men who are on the market. We will prioritize those guys and work to do a great job of communicating with those guys and let that business run its course. Then we have the draft preparation, coming alongside Kevin and the scouting department staff and coaches, and trying to come up to speed with the work they've bene doing since the summer, just growing and communicating in that area in terms of the things we value and the things we are trying to put together. We are excited about getting started with that. We have a few health things to talk about. Guys with existing health issues, I have a brief synopsis on some of those guys. Maurkice Pouncey is doing great. All of the guys that have experienced surgeries, whether major or minor over the course of the season appear to be progressing well. There's no negative news in regards to their potential availability whenever that might be at the start of 2016. Le'Veon Bell is doing well. I saw him yesterday. Senquez Golson, Cortez Allen, Shaun Suisham, Kelvin Beachum, Mike Adams, Roosevelt Nix have all gotten good and positive reports. We do have some surgeries on the horizon. I will outline some of those, the ones that we are certain of as we sit here today. Mike Mitchell has to get his left shoulder cleaned up. He will do so the first of next week. We are looking at probably four months there. Jordan Berry, same thing with his right shoulder. He is getting that done on Friday. He is looking at four months. Ryan Shazier and Matt Spaeth are both getting their knees scoped. We are talking about weeks, potentially. David DeCastro and Marcus Gilbert are both getting their ankles scoped, talking about weeks there. We have a few mangled fingers and so forth that need to be fixed, Terence Garvin and a few others. I am not getting into those details. Those are the guys with the surgeries that are scheduled as we sit here today. There are still more MRIs and medical evaluations that need to be done. Maybe that list grows, but that's a pretty comprehensive list. But more importantly than anything else, as I sit here today, it's really time to start anew. Our experiences of 2015 are our experiences of 2015. We all learn from it. We all hopefully grow from it. But by no means does it carry over into next year. It carries over in the men in terms of the experience and the understanding that they bring to the journey, but I am excited about starting the next one anew. Part of that process is doing a really good job of evaluating what just happened to us. That's what we are starting to do

Re: On making it further in the playoffs than last year:

Again, like I just said, our experiences in '15 are just that, our experiences in '15. I'm not seeking comfort, in terms of what happened to us this year, relative to next year. We got to lay a good foundation to chase our hopes and dreams for '16, and I don't go in it with any preconceived notions, based on what transpired with us this year.

Re: On if Antonio Brown still has to pass the concussion protocol now that the season is over:

I'm sure he does, but I'm sure that the sand in the hour glass is less of an issue.

Re: On if DeAngelo Williams needs surgery:

He does not.

Re: On if he's confident Cortez Allen can still be an impact player and if so, what leads him to believe that:

I'm not. We'll see.



Is he in the plans for next season?

Again, we're just at the very beginning stages of assessing what transpired with us. Not only him, but all of us and what we need to do, in terms of mapping out a plan moving forward. And we hadn't done that yet. We are at the very infancy of that. I can't get into plans. It wouldn't be appropriate or probably right at this point.

Re: On Jarvis Jones this season:

I thought he took some steps. It is a big offseason for him. It's a big offseason for all of us. I just think about the guys this is probably a big offseason for when you said that, and it's all of them. That's the nature of this business that we're in and those are some of the things I'm trying to relay to these guys as they exit. About the moment you exhale, that's when you're out of this thing. It's a big offseason for him, it's a big offseason for all of them.

Re: On if the defense made the strides he hoped they would make:

I thought we were continually a group on the rise. That's what you hope for. I expect those guys to play great defense. They've got talent. We're going to work to put them in position to be successful. Not successful enough to reach our hopes and dreams, obviously, in '15. But, we laid a good foundation, hopefully, as we move forward and start this process and know that we're better because of the collective experiences that we shared in '15.

Re: On the next steps for that group:

Evaluate the schematics of it, to look at the cut-ups, to look at what we asked those guys to do. For those guys to take the necessary period of time to restore their bodies, that's an element of this equation. If you play 1,100-1,200 snaps, you need a few weeks for your soft tissues and so forth to recover. Again, we got a bunch of lines in the water. We're just at the very beginning of the process, but when you really think about it, it's a really exciting one.

Re: On having a rotation on the defensive line:

If guys prove that they are capable, I have no problem playing a lot of people. But, I'm not going to play people that aren't.

Was Maurkice Pouncey ever close to returning?

It depends on how you define "close." We never had a real serious conversation about it, if that's what you're asking.

Re: On what he learned about Martavis Bryant in the playoffs:

Nothing that I didn't already know.

In addition to schematics when you evaluate the defensive backs, how much do you evaluate defensive character?

You got to assess those things, because those things are as much a part of the game as blocking and tackling. They're very difficult to measure. Oftentimes, you gather experience of information in that regard, through what we just went through. So, no question that you assess some of those things, how people deal with adversity, how are they in the midst of it, are they their best selves, are we individually and collectively strong enough to meet the challenges that the game or the journey presents to us? That's very much a part of the evaluation process.



Re: On what an exit interview entails and if it consists of him and a position coach with a player:

It depends on the player. But, there are multiple exit interviews. I require all our guys to exit with their position coaches. I meet with people individually. That's just how I prefer to do it. One-one-one gives us the opportunity to speak in truth and assess what happened. And equally as important, just lay the beginning stages of what has to transpire for that individual that I'm talking to as we begin '16, from my perspective.

Re: On evaluating his performance:

I don't. It usually happens in the midst of looking at all that is us, because my job is to create an environment where we can be successful individually and collectively. When we're not, then I have to assess how I create that environment. I don't have a list of things that I need to do on a day-to-day basis and things that I check off. I approach my job in that I'm going to create an environment that everybody else can check their list off. And that they can be and do everything that they dream of being and doing. So, I've always approached it that way, I'm going to be unchanged in that area. In the midst of looking at all that we do and all that everybody does within it, I am evaluating what it is that I do, because that's how I view my job.

Re: On how he feels about the 2015 season:

I'm disappointed and that's just an honest answer. I think we all are. We appreciate the support that we get from others, the acknowledgment of the fight and all of that. But, we go into the journey with that understanding, that it's going to be difficult, that's it's going to be a fight, that a fight is going to be required. We appreciate the support but at the same time we set out to be world champion. That was our goal. We meant it. It's not us this year, so there's disappointment associated with that.

Re: On what Keith Butler did schematically:

We're all limited schematically, in terms of what we want to do. I think anybody that's an architect of football schematics, you have what you want to do, a vision of what you want to do, and then you have the reality. And the reality is usually associated with the abilities of the players that you have, the amount of time, or your ability to teach and the way that your opponent stresses you. So, there are a lot of things that limit what you probably envisioned doing schematically. That's just been my experience in this thing.

How did he (Butler) do?

I was impressed with his work. I was impressed with the work of everyone, to be honest with you. I hadn't started the details of evaluating performances. I'm just giving you a knee-jerk reaction when I say that. I thought he did an excellent job, I though everyone did an excellent job.

Re: On if he wants everybody on his staff back:

Re: On how the selflessness of the team develops.

Culturally. I try to create an environment where that's welcomed, where that's encouraged and ultimately, the payers make it real with the veteran leadership. The guys just being their best selves, encouraging and uplifting one another, having a can-do attitude on a day-to-day basis. Everybody takes ownership of creating that and it's something that everyone has a part in.



Re: On Ben Roethlisberger's injuries and if he needs to reinforce him getting the ball off sooner:

Injuries happen, it's a part of the game. I hadn't begun to assess it in that way. I'm pleased with what Ben gave us this year.

Re: On if Cody Wallace can be a guard if Ramon Foster is lost in free agency:

I'm open to any mix that will put the very best men on the field that will allow us to win. Whether it's the line or the secondary or the linebacker corps, I'd say yes to any of those possibilities. I'm sure you could present a million of them and I'd agree.

Re: On Senquez Golson's injury and looking ahead to his 2016:

I'll expect him to perform like a second-year guy. Not because he's played, but because he's been here. He's no different than anybody that sustains an injury in their rookie year. I'm very upfront about what I expect from him. I expect him to come back and perform like a guy that's been a part of us—and he has. He hadn't played, but he's been a part of us. He's been in our environment, he understands what we expect, he understands how we work, and he's had a chance to grow from a football-intellect standpoint. All of those things should show up in his play as we begin '16.

Re: On if Kelvin Beachum is capable of playing guard:

Beachum has played guard and center in the past. He's a smart, talented, driven guy. There would be very little that I'd say he couldn't do, in terms of offensive line play.

Re: On if James Harrison gave him any indication about what he was thinking for next year in his exit interview:

You think I had an exit interview with James Harrison [Joking]? We'll get to some of that. James is a unique animal, an animal that we got a lot of respect for and enjoy. I'm sure we'll have time to have those conversations formally and informally.

Re: On if any teams have asked permission to speak to anybody on the coaching staff: No.

Re: On his thoughts on the team going forward:

I'm optimistic and encouraged, but I always am—you guys know that.

Re: On if Jarvis Jones has turned out to be a different kind of player than he thought:

He's what we thought. Some of the things he does, we saw on tape. He wasn't a tough evaluation because he played in a scheme that very much did the things that we ask him to do. He's a young guy that's evolving as a player. It's good that he was able to go over the course of the journey this year without sustaining a major injury and missing bulk of time, in terms of dealing with things of that nature. His arrow is pointed up, but it needs to be. He's a disruptive guy, and he's good at stopping the run. He's growing and evolving in all areas. But we expect him to.

Re: On Bud Dupree's season:

There were some things to build up. There are some things that he could have done better. I'm excited about watching him put together a foundation for a sophomore campaign.



Re: On if Doran Grant playing safety is part of his consideration this offseason:

He may be. Again, we're just at the infancy of this thing. I hadn't gotten into any strong consideration specifically about division of labor and things of that nature.

Re: On how he approaches his situation at kicker:

Two very capable kickers is a good problem to have.

Re: On if there is any parallel to draw in the development of Sammie Coates with Martavis Bryant:

I'm not looking to draw comparisons. There probably are, if you're looking. But they're two different people. I like what Sammie has done. Sammie has grown a lot, has been challenged a lot, it's probably more than he anticipated. I thought that he did a nice job of adjusting on the fly, I thought he got into shape on the fly. Oftentimes, he and I were just laughing about it yesterday, the rookies come in every year and think they're in great shape. They think they're in the best shape of their lives and they're not in good enough shape. The ones that are smart, they figure it out at some point during their journey and they start to acknowledge it. He did and made necessary adjustments and worked and the fruit of that labor turned up on the practice field. It was just good for him that it was able to turn up in the stadium some. Hopefully, that's a springboard for improvement as we move forward. I know that he's been an arrow pointed up guy for us, particularly over the second half of the season. And what he was able to do in the stadium positively last Sunday wasn't a surprise, I don't think, to any of us based on what we've been looking at in recent weeks from a practice standpoint.

Re: On how his communication with people in scouting evolves during the offseason:

We got a hardcore plan. We're always open to doing things better. It starts, I think, first and foremost with our time together and communicating. Kevin and I, right about now, start spending a lot of time together. Whether it's here in town or traveling. We enjoy that because this is our job and our hobby. The acquisition of talent, the evaluation of talent—it's the lifeblood of what we do. We happen to enjoy it and so we start the process of building. But, it's ever-changing, because we're always trying to figure out how to do it better—more efficiently, cleaner, more predictably. So, this year will be no different, I'm sure.

Re: On Shamarko Thomas:

I thought he did a good job, particularly as a core special teams player. He's still evolving as a defender, he's still working to prove himself in that area. I like his work. I don't think it's from a lack of effort, it just hasn't come together for him yet. We'll continue to work with him. In the meanwhile, we'll continue to appreciate the contributions that he provides as a core member of our special teams unit.

Re: On if he would like to have Bruce Gradkowski back:

He's a free agent. I had an exit meeting with him. I like Bruce. I think more than anything, it's about him getting a level of health and functionality before we have any of those conversations. We will at the appropriate time.

Re: On if Landry Jones did enough for him to feel comfortable with him as the backup quarterback moving forward:

It depends on what comfortable is.

When you define that stuff, is he the backup moving forward?

It depends. It depends on what our options are.



Re: Antwaan Randle El's comments about health after football:

I don't know what you're referring to, so it would be difficult for me to comment on. We do what's appropriate and then some, regarding what our guys need to do to take care of themselves formally and informally.

Continued:

I'm not going to comment on something that I'm unaware of, that I'm getting reports of from you.

Re: On what makes Payton Manning so great pre-snap:

I'm sure they're better equip to answer that than I am. He's extremely smart, he's very experienced, all of those things come together and they give him the latitude to utilize that knowledge and experience. And it's a formidable challenge.

Re: On Manning seeing blitzes last week:

Not just that game, probably every game he's played the last 15 years.

Re: On Ryan Shazier:

I don't have any concern about the overall trajectory of Ryan's career. He's a talented young guy. When available, he works hard and he's gotten better. I expect that to continue.



2015 Season In Review

- Season-In-Review Notes
- → Game Summaries
- → Steelers 2015 Attendance Facts
- → AFC North Playoff Race Week-by-Week
- Steelers NFL Rankings
- Steelers in Domes (Since 1970)
- Steelers Rushing/Receiving Combinations
- Steelers Quarterbacks Starting Records
- Steelers All-Time Leaders



2015 SEASON HIGHLIGHTS

TENTH ANNIVERSARY OF SUPER BOWL XL

The Pittsburgh Steelers celebrated the 10th anniversary of its Super Bowl XL victory during Week 10 of the 2015 season.

On Saturday, Nov. 14, 2015, the Alumni Weekend Dinner Heinz Field highlighted the Super Bowl XL team. The annual event benefitted



the UPMC Sports Medicine Concussion Program and Cancer Caring Center.

At halftime of the Steelers' game the following day against the Cleveland Browns at Heinz Field, members of the Super Bowl XL championship team were introduced on the stadium field and recnognized for their achievement in capturing the team's fifth of six Lombardi trophies.

SUPER BOWL 50 CELEBRATION

The 2015 season marked a year-long celebration of the Super Bowl to commemorate Super Bowl 50, which will be played on Sunday, February 7, 2016 at Levi's Stadium in Santa Clara, Calif.

The "On the Fifty" platform is designed to link the past 49 Super Bowls with this year's game and honor the teams, players, coaches, fans and communities that have been a part of those games.

The 2015 NFL regular-season schedule features 19 Super Bowl rematches - three of which features the Steelers.

The Steelers' first Super Bowl rematch of the 2015 season came in Week 3, when the team faced the Rams in St. Louis - a rematch of Super Bowl XIV in which Pittsburgh defeated the then Los



Angeles Rams, 31-19, at the Rose Bowl in Pasadena, Calif.



In Week 6, Pittsburgh hosted the Arizona Cardinals at Heinz Field, pitting the two Super Bowl XLIII participants against one another. At Raymond James Stadium in Tampa, Fla., the Steelers were victorious over the Cardinals, 27-23.

The team's third Super Bowl rematch of 2015 took place in Week 12 when the Steelers faced the Seattle Seahawks in a road game. The two teams faced off in Super Bowl XL in Detroit, Mich., resulting in a 21-10 win for Pittsburgh.



Pittsburgh also faced the Minnesota Vikings in the 2015 NFL/Hall of Fame Game - the two contestants played in Super Bowl IX.

BETTIS TO HALL OF FAME

Former Pittsburgh Steelers RB **Jerome Bettis** was honored for his illustrious career as one of the NFL's most prolific running backs as he was elected to the Pro Football Hall of Fame Class of 2015, and was enshrined on Saturday, August 8, at Tom Benson Hall of Fame Stadium.



He was honored during the team's Thursday Night Football game in

Week 4 against Baltimore during a special ring ceremony.

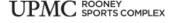
Bettis played in 192 regular-season games in his 13-year career, spending his first three years with the Los Angeles/St. Louis Rams and the final 10 with the Steelers. The Detroit native registered the sixth-most rushing yards (13,662) in NFL history. Bettis eclipsed the 100-yard rushing mark in 61 games during the regular season and three times in the postseason, compiling a 47-17 record in those contests.

He recorded 78 rushing touchdowns as a member of the Steelers during the regular season, the second-most in franchise history behind Hall of Famer Franco Harris (91). In all, Bettis led his team in rushing 11 seasons, three with the Rams and eight with the Steelers. His eight 1,000-plus yard seasons tied for third-best in the NFL when he retired.

Bettis was named to six Pro Bowls, voted first team All-Pro twice, second team All-Pro once and was the NFL's Comeback Player of the Year in 1996. In 10 years in Pittsburgh, Bettis helped the Steelers reach four AFC Championship games and win Super Bowl XL in 2005, finishing his career with a victory over the Seattle Seahawks. Before he came to Pittsburgh in 1996 and recorded 1,431 rushing yards in his first season, the Steelers had only one 1,000+ yard rusher in the previous 12 seasons.

UPMC ROONEY SPORTS COMPLEX

On November 17, 2015, the Pittsburgh Steelers and UPMC Sports Medicine announced a re-naming





of the South Water Street campus to UPMC Rooney Sports Complex. The re-naming also includes a renewal of a 15-year partnership between the organizations.

The UPMC Rooney Sports Complex, named for Steelers Chairman Dan Rooney, will include state-of-the-art upgrades to the practice facilities for the Pittsburgh Steelers. Rooney has had long-standing personal relationships with Steelers players and has helped the team win an NFL-best six Super Bowl championships.

Upgrades for the Steelers include the following:

- Weight room expansion
- · Front lobby re-design
- Training room updates
- Technology updates in both the administrative office building and indoor practice facility production studio
- Staff office space

2015 PLAYOFF NOTES

The Pittsburgh Steelers advanced to the postseason for the 28th time since the 1970 AFL-NFL merger in 2015 after clinching a Wild Card berth.

Pittsburgh defeated the Cincinnati Bengals, 18-16, on January 16, 2016 in an AFC Wild Card matchup to mark the franchise's 34th postseason victory.

The Steelers' 34 postseason victories are tied as the most in NFL history and the team's 28 playoff berths and 21 division titles since the 1970 AFL-NFL merger are the most in the NFL:

POSTSEASON WINS NFL HISTORY

<u>TEAM</u>	PLAYOFF WINS
Pittsburgh Steelers	34
Dallas Cowboys	34
Green Bay Packers	32
San Francisco	30
New England	29

PLAYOFF BERTHS SINCE THE 1970 AFL-NFL MERGER

<u>TEAM</u>	PLAYOFF BERTHS
Pittsburgh Steelers	28
Dallas Cowboys	27
Minnesota Vikings	26
San Francisco 49ers	24
Baltimore/Indianapolis Colts	22
Denver Broncos	22
Miami Dolphins	22
New England Patriots	22

DIVISION TITLES SINCE THE 1970 AFL-NFL MERGER

<u>TEAM</u>	DIVISION TITLES
Pittsburgh Steelers	21
San Francisco 49ers	19
Dallas Cowboys	18
New England Patriots	17
Minnesota Vikings	17

STEELERS IN THE WILD CARD

The Pittsburgh Steelers made their ninth appearence in an NFL Wild Card playoff in the 2015 postseason and defeated the Cincinnati Bengals, 18-16, on January 9, 2016 at Paul Brown Stadium.

The victory improved Pittsburgh's all-time Wild Card record to 5-4, 2-0 against Cincinnati and to 10-1 against a divisional opponent in the third meeting of a season in the playoffs.

<u>DATE</u>	<u>OPPONENT</u>	<u>RESULT</u>
12/31/89	vs. Houston Oilers	W, 26-23
1/8/94	at Kansas City Chiefs	L, 24-27 (OT)
12/29/96	vs. Indianapolis Colts	W, 42-14
1/5/03	vs. Cleveland Browns	W, 36-33
1/8/06	at Cincinnati Bengals	W, 31-17
1/5/08	vs. Jacksonville Jaguars	L, 31-29
1/8/12	at Denver Broncos	L, 29-23
1/3/15	vs. Baltimore Ravens	L, 30-17
1/9/16	at Cincinnati Bengals	W, 18-16
TOTAL		5-4 (.556)

STEELERS IN THE DIVISIONAL

The Pittsburgh Steelers traveled to face the Denver Broncos in an 2015 NFL Divisional Playoff game on January 17, 2016, falling 23-16. The team moved to 15-9 in Divisional Playoff games in team history:

<u>DATE</u>	<u>OPPONENT</u>	RESULT
12/21/47	vs. Philadelphia Eagles	L, 21-0
12/23/72	vs. Oakland Raiders	W, 13-7
12/22/73	at Oakland Raiders	L, 33-14
12/22/74	vs. Buffalo Bills	W, 32-14
12/27/75	vs. Baltimore Colts	W, 28-10
12/19/76	at Baltimore Colts	W, 40-14
12/24/77	at Denver Broncos	L, 34-21
12/30/78	vs. Denver Broncos	W, 33-10
12/30/79	vs. Miami Dolphins	W, 34-14
1/1/84	at Los Angeles Raiders	L, 38-10
12/30/84	at Denver Broncos	W, 24-17
1/7/90	at Denver Broncos	L, 24-23
1/9/93	vs. Buffalo Bills	L, 24-3
1/7/95	vs. Cleveland Browns	W, 29-9
1/6/96	vs. Buffalo Bills	W, 40-21
1/5/97	at New England Patriots	L, 28-3
1/3/98	vs. New England Patriots	W, 7-6
1/20/02	vs. Baltimore Ravens	W, 27-10
1/11/03	at Tennessee Titans	L, 34-31 (OT)
1/15/05	vs. New York Jets	W, 20-17 (OT)
1/15/06	at Indianapolis Colts	W, 21-18
1/11/09	vs. San Diego Chargers	W, 35-24
1/15/11	vs. Baltimore Ravens	W, 31-24
1/17/16	at Denver Broncos	L, 23-16
TOTAL		15-9 (.625)

The loss to Denver marked the team's first Divisional Playoff game defeat in its last five appearences and the team's fifth postseason loss to the Broncos (3-5).

Pittsburgh's 23-16 defeat to the Broncos was the first time the Steelers lost to a non-divisional opponent in the second meeting of a season in the playoffs in its last three occurrences.

TOMLIN IN THE PLAYOFFS

Head Coach **Mike Tomlin** is only the second coach in NFL history to reach two Super Bowls in his first four seasons as a head coach (Joe Gibbs - Washington Redskins).

The Steelers are 6-4 during the Mike Tomlin era in the postseason, with three of the four losses being by six points or less.

Mike Tomlin is the youngest coach in NFL history to win a Super Bowl. The following is a look at the youngest head coaches in Super Bowl history:

SEASON	<u>COACH</u>	<u>TEAM</u>	YEAR	DAYS			
2008	Mike Tomlin	Pittsburgh	36	323*			
1995	Bill Cowher	Pittsburgh	38	265			
1968	Don Shula	Baltimore	39	8			
2002	Jon Gruden	Tampa Bay	39	162			
1967	John Rauch	Oakland	40	147			
* Age on Feb. 1, 2009							

Mike Tomlin became just the seventh coach in NFL history to win a Super Bowl within his first two seasons as head coach. The following is a look at the seven coaches who have won a Super Bowl within their first two seasons:

YEAR COA	<u>CH</u>	<u>TEAM</u>	SEASON
2008 Mike	Tomlin	Pittsburgh Steelers	2nd
2000 Brian	n Billick	Baltimore Ravens	2nd
1995 Barr		Dallas Cowboys	2nd
1989 Geo	rge Siefert	San Francisco 49ers	1st
1982 Joe	Gibbs	Washington Redskins	2nd
1980 Tom	Flores	Oakland Raiders	2nd
1971 Don	McCafferty	Baltimore Colts	2nd

Winningest Active Coaches in the Postseason

(Winning Percentage) (Updated through 1/17/16)

<u>NAME</u>	<u>W</u>	<u>L</u>	PCT.
Bill Belichick	23	9	.719
John Harbaugh	10	5	.667
Rex Ryan	4	2	.667
Pete Carroll	9	6	.600
Gary Kubiak	3	2	.600
Sean Payton	6	4	.600
Mike Tomlin	6	5	.545
John Fox	8	7	.533
Mike McCarthy	8	7	.533
Bruce Arians	1	1	.500
Jason Garrett	1	1	.500
Mike McCoy	1	1	.500
Chuck Pagano	3	3	.500
Andy Reid	11	11	.500
Ron Rivera	2	2	.500
Jeff Fisher	5	6	.455
Jim Caldwell	2	3	.400
Jack Del Rio	1	2	.333
Bill O'Brien	0	1	.000
Marvin Lewis	0	7	.000
Jay Gruden	0	1	.000
Mike Zimmer	0	1	.000

MISC. STEELERS POSTSEASON NOTES

- In 2005, the Steelers became the first No. 6 seed in NFL history to win the Super Bowl. Since then two other Wild Card teams have gone on to win the Super Bowl ('10 Green Bay, sixth seed and '07 Giants, fifth seed).
- Pittsburgh has played in 57 playoff games, which is second all-time behind Dallas (60).
- The Steelers have won 10 of their last 14 postseason games.
- Pittsburgh is 7-3 all-time in the postseason at Heinz Field since the stadium opened in 2001, including winning four of their previous five.
- The Steelers won the AFC Central title a team-record six consecutive seasons from 1974-79. They also won four consecutive division titles from 1994-97.
- The Steelers won a team-record seven consecutive postseason games, including two Super Bowls (IX and X), from Dec. 22, 1974 through Dec. 19, 1976. They won six consecutive postseason games from Dec. 30, 1978 through Jan. 20, 1980, including victories in Super Bowls XIII and XIV.
- The Steelers have been shut out only once in the postseason, during the 1947 Eastern Division Playoff game, Dec. 21, 1947, versus the Philadelphia Eagles. The Steelers and Eagles finished that season with 8-4 records and tied for first place in the Eastern Division. In those days, there was only one NFL Championship Game, so the two Pennsylvania neighbors squared off for the right to face the Chicago Cardinals in the Championship Game. The Eagles won, 21-0, but lost in the Championship Game, 28-21, to the Cardinals, the same franchise the Steelers faced in Super Bowl XLIII.
- The Steelers record for fewest points allowed in a playoff game is five, during a 34-5 win in the 1978 AFC Championship Game versus the Houston Oilers at Three Rivers Stadium, on Jan. 7, 1979. The Steelers allowed a team-high 45 points during a 45-28 AFC Championship Game road loss to the Miami Dolphins on Jan. 6, 1985.
- Pittsburgh has faced 22 different teams in the postseason and has a winning record against 12 of those opponents. The Steelers have split their postseason contests with one team and have a losing record versus nine teams.

STEELERS PLAYOFF OT GAMES

Pittsburgh's most recent playoff game - an overtime loss at Denver in the 2011 Wild Card - was the team's fifth overtime postseason game in franchise history.

The Steelers are 2-3 in those contests (1-3 on the road), with all games being decided by six points (except for the Broncos game). All three of the Steelers' overtime losses have come on the road.

<u>DATE</u>	<u>OPPONENT</u>	RESULT	ROUND
12/31/89	at Houston Oilers	W, 26-23	Wild Card
1/8/94	at Kansas City Chiefs	L, 27-24	Wild Card
1/11/03	at Tennessee Titans	L, 34-31	Divisional
1/15/05	vs. NYJets	W, 20-17	Divisional
1/8/12	at Denver Broncos	L. 29-23	Wild Card

STEELERS VS. TEAMS IN POSTSEASON

<u>TEAM</u>	RECORE	Pct.
Baltimore/Indianapolis Colts	5-0	1.000
Cincinnati Bengals	2-0	1.000
Cleveland Browns	2-0	1.000
New York Jets	2-0	1.000
Arizona Cardinals**	1-0	1.000
Los Angeles Rams**	1-0	1.000
Minnesota Vikings**	1-0	1.000
Seattle Seahawks**	1-0	1.000
Baltimore Ravens	3-1	.750
Houston Oilers/Tennessee Titans	3-1	.750
Buffalo Bills	2-1	.667
Dallas Cowboys**	2-1	.667
Oakland/Los Angeles Raiders	3-3	.500
Denver Broncos	3-5	.375
Miami Dolphins	1-2	.333
San Diego Chargers	1-2	.333
New England Patriots	1-3	.250
Green Bay Packers**	0-1	.000
Detroit Lions	0-1	.000
Jacksonville Jaguars	0-1	.000
Kansas City Chiefs	0-1	.000
Philadelphia Eagles*	0-1	.000
Total	34-24	.586

^{* 1947} Eastern Division playoff game.

STEELERS SUPER BOWL HISTORY

The Steelers are 34-23 (.596) in the postseason, including a 20-11 record at home, a 7-10 mark on the road and a 6-2 record at neutral sites (Super Bowls IX, X, XIII, XIV, XXX, XL, XLIII and XLV).

Pittsburgh has played in the Super Bowl three times since 2005 and the team's eight trips to the Super Bowl are tied for the most in NFL history with the Dallas Cowboys. The Steelers' six wins in the Super Bowl are the most in league history.

The following is a look at Pittsburgh's Super Bowl history:

<u>DATE</u>	<u>OPPONENT</u>	<u>RESULT</u>	<u>SITE</u>
1/12/75	Minnesota Vikings	W, 16-6	New Orleans, La.
1/18/76	Dallas Cowboys	W, 21-17	Miami, Fla.
1/21/79	Dallas Cowboys	W, 35-31	Miami, Fla.
1/20/80	L.A. Rams	W, 31-19	Pasadena, Calif.
1/28/96	Dallas Cowboys	L, 27-17	Tempe, Ariz.
2/5/06	Seattle Seahawks	W, 21-10	Detroit, Mich.
2/1/09	Arizona Cardinals	W, 27-23	Tampa, Fla.
2/6/11	Green Bay Packers	L, 31-25	Arlington, Texas

STEELERS POSTSEASON NOTES

HEAD COACH MIKE TOMLIN

- Owns a 6-5 all-time record in the postseason.
- Became the second head coach in NFL history to reach two Super Bowls in his first four seasons as a head coach.
- Became the youngest head coach in NFL history to win a Super Bowl (Super Bowl XLIII).
- Became just the seventh coach in NFL history to win a Super Bowl within his first two seasons as head coach.

QB BEN ROETHLISBERGER

- Is 11-6 all-time (.647) all-time in the postseason as a starter.
- Led the Steelers to the Super Bowl in three of his first seven seasons as the starting quarterback.
- Became just the sixth quarterback in NFL history to start three Super Bowls in his first seven seasons (Troy Aikman, Tom Brady, John Elway, Bob Griese, Jim Kelly).
- Led the Steelers to four AFC Championship Games in his first seven seasons as the starting quarterback, becoming just the eighth quarterback in NFL history to do so (Troy Aikman, Tom Brady, Terry Bradshaw, Jim Kelly, Donovan McNabb, Ken Stabler, Roger Staubach).
- Became the youngest quarterback in league history to win a Super Bowl (Super Bowl XL) at 23 years old.
- Became the second-youngest starting quarterback to win two Super Bowls (26 years, 336 days old on Feb. 1, 2009; Tom Brady 26 years, 182 days on Feb. 1, 2004).
- Engineered a game-winning, 78-yard drive that culminated with a six-yard touchdown pass to WR Santonio Holmes for the go-ahead score with 35 seconds left in Super Bowl XLIII.
- Became just the 10th quarterback in NFL history to win more than one Super Bowl (Terry Bradshaw, Joe Montana 4; Troy Aikman, Tom Brady 3; Ben Roethlisberger, John Elway, Bob Griese, Jim Plunkett, Bart Starr, Roger Staubach 2).
- In 17 career postseason games, has a 61.5 completion percentage (321-of-522) for 4,052 yards and 22 touchdowns with 19 interceptions for a 84.6 passer rating. His 321 completions and 4,052 passing yards the most in Steelers postseason history and his 22 touchdowns are the second-most in team postseason annals.
- Has seven multi-touchdown postseason passing games.
- Had a career playoff-high 65-yard touchdown pass to WR Santonio Holmes in the 2008 AFC Championship Game versus Baltimore.
- Has three 300-yard postseason games, tied with Terry Bradshaw for the most in team playoff history.
- Posted a career playoff-high 339 yards passing in the 2015 AFC Divisional Playoff game at the Denver Broncos.
- Has engineered four postseason fourth quarter/overtime gamewinning drives, including most recently in the 2015 AFC Wild Card Game at Cincinnati.

TE HEATH MILLER

- Team is 10-5 in the postseason during his career.
- Has 49 career postseason receptions for 587 yards (12.0 avg.) with four touchdown catches, all team postseason records for tight ends.
- His 49 career postseason receptions and 587 receiving yards rank fourth and and tied for fourth, respectively, in Steelers playoff history.
- Has caught a pass in 11 consecutive postseason games played.
- In the 2010 AFC Championship Game, finished with two receptions for 38 yards (19.0 avg.), becoming only the sixth player in team history and just the 11th tight end in NFL history to reach 400 career postseason receiving yards.
- Had career playoff-highs of eight catches for 85 yards in the 2007 AFC Wild Card Game against the Jacksonville Jaguars.
- Of his 49 postseason catches, 26 have gone for first downs or touchdowns.

^{**} Super Bowl opponent.

STEELERS POSTSEASON NOTES

WR ANTONIO BROWN

- Has postseason career totals of 26 catches for 396 yards in six games.
- His 396 receiving yards are seventh-most and his 26 catches are tied for ninth-most in team postseason record books.
- In his first career postseason game, finished with a game-high 75 receiving yards in the Steelers' 2010 AFC Divisional Playoff win over the Baltimore Ravens.
- Hauled in a career postseason long catch of 58 yards on the Steelers' final drive to set up the game-winning touchdown against the Ravens.
- In the 2010 AFC Championship Game, caught a 14-yard pass on third-and-six to seal the victory in the final two minutes of the game.
- Made his first career postseason start vs. Baltimore in the 2014 AFC for 117 yards.
- Set a single-game postseason best of 119 receiving yards on seven catches, both game highs, in the 2015 AFC Wild Card game at Cincinnati.
- Fifteen of his 26 playoff catches have resulted in a first down.

WR MARTAVIS BRYANT

- Has caught at least five catches in each of his first three career playoff games, tallying 19 catches for 244 receiving yards and two touchdown catches, to go along with four rushing attempts for 90 yards.
- Tied a Steelers postseason playoff game rookie record with five catches in his postseason debut vs. Baltimore in the 2014 AFC Wild Card game, finishing with 61 yards and a touchdown.
- Caught his second career postseason touchdown in the 2015 AFC
 Wild Card game at Cincinnati, and tallied five catches for 29 yards and a 44-yard run.
- Led all players with single-game playoff game bests in receptions (9), receivingyards (154) and yards from scrimmage (194) in the 2015 Divisional Playoff at Denver. His 194 yards from scrimmage set a franchise record and his 154 receiving yards were the third-most in Steelers playoff history.
- Has a 40-yard run in each of his last two playoff games the first wide receiver in NFL postseason history with such a streak and the first by any Steeler since Merril Hoge in the 1989 postseason.

K CHRIS BOSWELL

- Tied Gary Anderson (1989 postseason) and Norm Johnson (1995 postseason) for the most field goals by a Steelers kicker in a single postseason with 7 in the 2015 playoffs.
- Set an NFL record for the most field goals (4) by a rookie/first-year player in a playoff game in the 2015 AFC Wild Card at Cincinnati. His 4 field goals also tied for the most in Steelers playoff history (third occasion).

DE CAMERON HEYWARD

- Started three of his four postseason games played and recorded 7 tackles (6 solo) and a sack.
- Notched his first career postseason sack in the 2015 AFC Wild Card game at Cincinnati, forcing a fumble on the play.

LB JAMES HARRISON

- Has posted 56 tackles (39 solo) in 16 career playoff games (nine starts) 15 games (nine starts) with Pittsburgh and one with Cincinnati.
- Had one of the most memorable and game-changing plays in Super Bowl history with his record-breaking 100-yard interception return for a touchdown in Super Bowl XLIII. It marked the longest play in Super Bowl history, breaking the old mark of 99 yards on a kickoff return by Desmond Howard (Green Bay) vs. New England in Super Bowl XXXI.
- Finished Super Bowl XLIII with four tackles (three solo) and one interception and two QB hurries.
- Has 8.5 sacks in his postseason career, including 3.0 in the 2010 AFC Divisional Playoff game vs. Baltimore. His 8.5 sacks are the second-most in Steelers playoff history since sacks became official in 1982.
- •His 3.0 sacks in the 2010 AFC Divisional Game against the Ravens tied the team's postseason single-game record (Chad Brown vs. IND, 12/29/96 and Gerald Williams vs. KC, 1/8/94.
- Posted a six-yard sack in Super Bowl XLV.

LB LAWRENCE TIMMONS

- In 11 career postseason games, has 57 tackles (43 solo), one fumble recovery and four special teams tackles.
- Had five tackles in the 2008 AFC Championship Game.
- His lone fumble recovery sealed the 2008 AFC Championship Game win over the Baltimore Ravens.
- •Team is 6-5 in his 11 games played (seven starts).
- Made his first career postseason start in the 2010 AFC Divisional Playoff game vs. Baltimore and tallied nine tackles.

LB RYAN SHAZIER

• Tallied an individual playoff game high 13 tackles (9 solo) to go along with two forced fumbles, two pass break-ups, two stops for losses and a fumble recovery in the 2015 AFC Wild Card at Cincinnati.

CB WILLIAM GAY

- Has played in 10 career postseason games and team is 6-4.
- Has two career postseason fumble recoveries.
- •In the 2010 AFC Championship Game, posted his first career postseason touchdown as he scooped up a Jets' fumble and returned it 19 yards for a touchdown late in the first half.

THE STEELERS IN 2015

	Regular	Post
	Season	Season
Overall: At Home:	10-6 6-2	1-1 0-0
On the Road:	4-4	1-1
Neutral:	0-0	0-0
By Month:		
September	2-1	0-0
October	2-2	0-0
November	2-2	0-0
December	3-1 1-0	0-0 1-1
January	1-0	1-1
vs. AFC:	7-5	1-1
vs. AFC North	3-3	1-0
vs. AFC East vs. AFC South	0-1 1-0	0-0 0-0
vs. AFC West	3-1	0-0
vs. NFC: vs. NFC East	3-1 0-0	0-0 0-0
vs. NFC East vs. NFC North	0-0	0-0
vs. NFC South	0-0	0-0
vs. NFC West	3-1	0-0
When		
When: When Scoring First:	6-3	1-0
When Opponent Scored First:	4-3	0-1
When Scoring 20 or More Points:	9-3	0-0
When Scoring Less Than 20 Points:	1-3	1-1
When Leading after the first quarter:	6-2	0-1
When Trailing after the first quarter: When Tied after the first quarter:	4-2 0-2	0-0 1-0
When Leading at the Half:	7-3	1-1
When Trailing at the Half:	3-3	0-0
When Tied at the Half:	0-0	0-0
When Leading after three quarters:	8-3	1-1
When Trailing after three quarters: When Tied after three quarters:	1-3 1-0	0-0 0-0
When Outrushing the Opponent:	6-3	1-0
With 35 or More Rushing Attempts:	0-0	0-0
With Less Than 25 Passing Attempts:	1-0	0-0
When Led in Time of Possession:	5-3	1-0
When Trailed in Time of Possession:	5-3	0-1
On Turf:	2-3	1-0
On Grass:	8-3	0-1
When led in Takeaway/Turnover Ratio:	8-1	1-0
When even in Takeaway/Turnover Ratio:	2-0	0-0
When trailed in Takeaway/Turnover Ratio:	0-5	0-1
With an Individual 100-Yard Rusher:	3-4	0-0
With an Individual 300-Yard Passer: With an Individual 100-Yard Receiver:	6-2 8-4	0-1 1-1
With an Ind. Opponent 100-Yard Rusher:	0-2	0-0
With an Ind. Opponent 300-Yard Passer:	5-1	0-0
With an Ind. Opponent 100-Yard Receiver:	7-2	0-0
When winning the coin toss:	5-1	0-0
When losing the coin toss:	5-5	1-1
When playing outdoors:	9-6	1-1
When playing indoors:	1-0	0-0
In overtime games:	0-1	0-0

STEELERS AWARDS IN 2015

QB BEN ROETHLISBERGER

- 2016 Pro Bowl Selection
- · Week 2 AFC Offensive Player of the Week
- Week 10 AFC Offensive Player of the Week/ FedEx Air Player of the Week
- · Week 13 FedEx Air Player of the Week
- Week 15 FedEx Air Player of the Week

WR ANTONIO BROWN

- 2016 Pro Bowl Selection
- · Associated Press First-Team All-Pro
- 2015 Pro Football Wrtiters of America All-NFL and All-AFC Team
- Week 9 Castrol Edge Clutch Performer of the Week
- November AFC Offensive Player of the Month
- Week 13 AFC Special Teams Player of the Week
- Week 15 AFC Offensive Player of the Week
- Week 15 Castrol Edge Clutch Performer of the Week
- December/January AFC Offensive Player of the Month

G DAVID DeCASTRO

- 2016 Pro Bowl Selection
- · Associated Press First-Team All-Pro
- 2015 Pro Football Wrtiters of America All-AFC Team

RB Deangelo Williams

- Week 9 FedEx Ground Player of the Week
- Week 13 FedEx Ground Player of the Week

K CHRIS BOSWELL

- Week 6 AFC Special Teams Player of the Week
- · December/January AFC Special Teams Player of the Month

2015 TOP 5 OFFENSIVE RANKINGS

The Steelers scored 92 points on plays in the last two minutes of a half (first half: 65 / second half: 27) - the most in the NFL in 2015:

NFL TEAM SCORING AT THE END OF THE HALF - 2015

Rk.	TEAM 1ST HALF-2ND HALF		PTS
1.	Pittsburgh	65-27	92
2.	Jacksonville	47-41	88
T3.	Atlanta	36-47	83
	NY Giants	47-36	83
5.	San Diego	56-21	77

Pittsburgh's offense generated 6.3 yards per play in 2015, tying as the best mark in the NFL in 2015:

NFL TEAM YARDS PER PLAY - 2015

<u>Rk.</u>	<u>TEAM</u>	PLAYS-YARDS	<u>AVG.</u>
T1.	Pittsburgh	1,011-6,327	6.3
	Arizona	1,041-6,533	6.3
3.	Tampa Bay	1,017-6,014	5.9
T4.	New Orleans	1,096-6,461	5.9
	Seattle	1,036-6,058	5.9

The Steelers' offense finished third in the NFL with a 395.4 yards per game average in 2015:

NFL TEAM YARDS PER GAME AVERAGE - 2015

<u>Rk.</u>	<u>TEAM</u>	YARDS PER GAME AVG.
1.	Arizona	408.3
2.	New Orleans	403.8
3.	Pittsburgh	395.4
4.	Seattle	378.6
5.	Tampa Bay	375.9

Through the air, the Steelers passing game posted an average of 287.7 yards per game to rank third in the NFL in 2015:

NFL TEAM PASSING YARDS PER GAME - 2015

<u>Rk.</u>	<u>TEAM</u>	ATT-YARDS	AVG.
1.	New Orleans	667-4,970	310.6
2.	Arizona	562-4,616	288.5
3.	Pittsburgh	590-4,603	287.7
4.	San Diego	667-4,591	286.9
5.	New England	629-4,587	286.7

Only 31 of the Steelers' 190 offensive series resulted in three-andouts in 2015, the fourth-lowest mark in 3-and-out drives in the NFL:

NFL 3-AND-OUT DRIVES - 2015

<u>Rk.</u>	<u>TEAM</u>	3-AND-OUT-SERIES	<u>PCT.</u>
T1.	Arizona	27-186	14.5
	Minnesota	25-172	14.5
3.	Tampa Bay	26-176	14.8
4.	Pittsburgh	31-190	16.3
5.	Atlanta	29-174	16.7

2015 TOP 5 OFFENSIVE RANKINGS

Pittsburgh's 26.4 points per game average in 2015 tied as the fourth-highest total on the season in the NFL:

NFL TEAM POINTS PER GAME - 2015

<u>Rk.</u>	<u>TEAM</u>	POINTS PER GAME AVG.
1.	Carolina	31.3
2.	Arizona	30.6
3.	New England	29.1
T4.	Pittsburgh	26.4
	Seattle	26.4

The offense scored on 77 of its 190 offensive drives in 2015 - the fifth-best scoring efficiency mark in the NFL in 2015:

NFL OFFENSIVE SCORING EFFICIENCY - 2015

<u>Rk.</u>	<u>TEAM</u>	SCORING DRIVES-D	<u> PCT.</u>
1.	New England	83-192	43.2
2.	Carolina	85-198	42.9
3.	Arizona	79-186	42.5
4.	Seattle	73-174	42.0
5.	Pittsburgh	77-190	40.5

Pittsburgh's offense generated 76 plays of 20 or more yards in 2015 - the fifth-most in the NFL:

NFL BIG PLAY OFFENSE 20-PLUS YARD PLAYS - 2015

<u>Rk.</u>	<u>TEAM</u>	PASSES-RUNS	<u>TOTAL</u>
1.	Jacksonville	72-8	80
T2.	Arizona	66-12	78
	New Orleans	72-6	78
4.	Tampa Bay	57-20	77
5.	Pittsburgh	61-15	76

The rushing game produced 15 rushing plays of 20 or more yards - the fifth highest total in 2015:

NFL TEAM RUSHING PLAYS OF 20+ YARDS - 2015

<u>Rk.</u>	<u>TEAM</u>	20+ YARD RUNS
1.	Tampa Bay	20
T2.	Buffalo	19
	St. Louis	19
4.	Dallas	17
5.	Pittsburgh	15

2015 TOP 10 DEFENSIVE RANKINGS

The Steelers tallied seven takeaways from its opponents in 2015 during their red zone possessions - tying as the most red zone takeaways. The team's six red zone interceptions were the most in the NFL in 2015.

NFL RED ZONE TAKEAWAYS - 2015

<u>Rk.</u>	<u>TEAM</u>	RZ INTS / RZ FR	<u>TOTAL</u>
T1.	Pittsburgh	6/1	7
	New Orleans	4/3	7
	NY Jets	4/3	7
4.	Atlanta	3/3	6
T5.	Detroit	4 / 1	5
	Indianapolis	4 / 1	5

Pittsburgh's defense held opponents to just six rushing touchdowns in 2015 - the second-fewest allowed in 2015:

NFL RUSHING TDS ALLOWED - 2015

<u>Rk.</u>	<u>TEAM</u>	RUSHING TDS ALLOWED
1.	NY Jets	4
2.	Pittsburgh	6
T3.	Kansas City	7
	Minnesota	7
	St. Louis	7

The Steelers allowed just 71 rushing first downs in 2015 - tied as the second-fewest first downs allowed by opponents on the ground in 2015:

	NFL RUSHING FIRST DOWNS ALLOWED - 2015		
<u>Rk.</u>	<u>TEAM</u>	RUSHING FIRST DOWNS ALLOWED	
1.	NY Jets	62	
T2.	Pittsburgh	71	
	Seattle	71	
T4.	Carolina	74	
	Cincinnati	74	

The Steelers recorded 48 quarterback sacks in 2015 - the third-most in the NFL in 2015:

NFL TEAM SACK LEADERS - 2015

<u>Rk.</u>	<u>TEAM</u>	SACKS
1.	Denver	52
2.	New England	49
3.	Pittsburgh	48
4.	Kansas City	47
5.	Houston	45

2015 TOP 10 DEFENSIVE RANKINGS

The Steelers defense clamped down on opponents when they entered goal-to-go situations in 2015. Pittsburgh held opponents to 16 touchdowns on 30 goal-to-go series, the fourth-best percentage in the NFL in 2015:

NFL OPPONENT GOAL-TO-TO TOUCHDOWN DEFENSE - 2015

DLI LN3L - 2013					
<u>Rk.</u>	<u>TEAM</u>	OPP. GOAL-TO-GO TD-SERIES	TD PCT.		
1.	NY Jets	10-23	43.5		
2.	Cincinnati	8-16	50.0		
3.	St. Louis	11-21	52.4		
4.	Pittsburgh	16-30	53.3		
5.	Oakland	16-29	55.2		

Pittsburgh held opponents to an average of 91.2 rushing yards per game - the fifth-best mark in 2015:

NFL TEAM RUSHING YARDS PER GAME ALLOWED - 2015

<u>IEAM</u>	OPP. RUSH PLAYS-YARDS	<u>AVG.</u>
Seattle	362-1,304	81.5
NY Jets	373-1,335	83.4
Denver	408-1,337	83.6
Carolina	364-1,415	88.4
Pittsburgh	382-1,459	91.2
	Seattle NY Jets Denver Carolina	Seattle 362-1,304 NY Jets 373-1,335 Denver 408-1,337 Carolina 364-1,415

Pittsburgh's 17 interceptions in 2015 tied as the sixth-most in the NFL:

NFL INTERCEPTION LEADERS - 2015

<u>Rk.</u>	<u>TEAM</u>	INTERCEPTIONS
1.	Carolina	24
2.	Kansas City	22
3.	Cincinnati	21
4.	Arizona	19
5.	NY Jets	18
T6.	Pittsburgh	17
	Buffalo	17
	Indianapolis	17

GOOD FIRST NINE

In his nine seasons as the head coach of the Steelers, **Mike Tomlin** has an extensive list of accomplishments.

Tomlin earned his 90th regular-season victrory in Week 14 of 2015 at Cincinnati and closed out his ninth season with 92 wins following the team's Week 17 victory at Cleveland.

His 92 wins in his first nine seasons are the most wins in team history for any coach after his first nine campaigns and his two Super Bowl appearances also are tied for the franchise best for a coach in his first nine seasons.

Tomlin's six postseason berths are tied as the most in a coach's first nine seasons with the Steelers and his four division titles are third-most.

Below is how Tomlin ranks among Steelers' coaches in their first nine seasons:

STEELERS HEAD COACHES IN THEIR NINTH YEAR

HEAD COACH RECORD

 Mike Tomlin (2007-15)
 92-52 (.639) (2007-2015)

 Bill Cowher (1992-2006)
 86-58 (.597) (1992-2000)

 Chuck Noll (1969-1991)
 74-51-1 (.591) (1969-1977)

HEAD COACH	SUPER BOWL APP.	SUPER BOWL WINS
Chuck Noll	2 (1974, '75)	2 (1974, '75)
Mike Tomlin	2 (2008, '10)	1 (2008)
Bill Cowher	1 (1995)	

HEAD COACH PLAYOFF APPEARENCES

Bill Cowher 6 (1992-97) Chuck Noll 6 (1972-77)

Mike Tomlin 6 (2007, '08, '10, '11, '14, '15)

HEAD COACH DIVISION TITLES

Bill Cowher 5 (1992, '94-'97) (AFC Central)
Chuck Noll 5 (1972, '74, '75, '76, '77) (AFC Central)
Mike Tomlin 4 (2007, '08, '10, '14) (AFC North)

AMONG COACHES IN FIRST NINE

Mike Tomlin earned his 90th regular-season victrory in Week 14 at Cincinnati in 2015, and has accumulated a 92-52 regular-season record in his first nine seasons as a head coach in NFL (2007-15).

Tomlin is one of nine head coaches in NFL history with 90 or more regular-season wins in their first nine seasons as a head coach and his 92 wins are tied as the fourth-most among the group:

MOST WINS AMONG NFL HEAD COACHES IN THEIR FIRST NINE SEASONS AS A HEAD COACH

HEAD COACH	<u>YEARS</u>	<u>WINS</u>
George Seifert	1989-96, 1999	106
Mike McCarthy	2006-14	94
John Madden	1969-77	94
Mike Tomlin	2007-15	92
Dennis Green	1992-2000	92
Joe Gibbs	1981-89	91
Don Shula	1963-71	91
Mike Ditka	1982-90	90
Mike Holmgren	1992-2000	90

TOMLIN'S 90TH IN NINE

Mike Tomlin became the third head coach in Steelers history to record 90 regular season wins in Week 14 of 2015, with the team's 33-20 victory at Cincinnati.

He joined Chuck Noll (1969-91: 193) and Bill Cowher (1992-2006: 149) in the team's 90-win club.

Tomlin's 90th win occurred in his ninth season with the Steelers, becoming the first Pittsburgh head coach to reach 90 wins in his first nine years (Bill Cowher: 1992-2000: 86 and Chuck Noll: 1976-77: 74).

Tomlin also joined several elite head coach fraternities in NFL history by reaching 90 wins in his ninth season:

- Tomlin is the ninth head coach in NFL history to win 90 games in his first nine seasons as a head coach, joining Mike Ditka, Joe Gibbs, Dennis Green, Mike Holmgren, John Madden, Mike McCarthy, George Seifert and Don Shula.
- He is the sixth head coach in NFL history to win 90 games in his first nine seasons with one franchise, joining Mike Ditka, Joe Gibbs, Dennis Green, John Madden and Mike McCarthy.

EIGHT IN EACH OF FIRST NINE

Along with securing his 90th win in Week 14 at Cincinnati in 2015, **Mike Tomlin** also led the Steelers to its eighth win of the season. Tomlin has guided the Steelers to at least eight wins in each of his nine seasons as the team's head coach.

- Tomlin is the third head coach in NFL history to win at least eight games in each of their first nine years as an NFL head coach and with the same team (Dennis Green: Minnesota, John Madden: Oakland and Mike Tomlin: Pittsburgh).
- He became the sixth head coach in NFL history to lead a team to at least eight wins in each of their first nine years as a NFL head coach (George Allen: Los Angeles/Washington, Dennis Green: Minnesota, John Madden: Oakland, George Seifert: San Francisco/Carolina, Don Shula: Baltimore/Miami and Mike Tomlin: Pittsburgh).
- Tomlin is the fourth head coach in NFL history to win at least eight games in their first nine years as a head coach with a team (Dennis Green: Minnesota, John Madden: Oakland, Marty Schottenheimer: Kansas City and Mike Tomlin: Pittsburgh).

TOMLIN AMONG THE BEST

Since being named named head coach of the Steelers in 2007, **Mike Tomlin** has led Pittsburgh to 92 victories in the regular season - tied as the third-most wins in the NFL during that time span:

NFL TEAM RECORDS: 2007-CURRENT

	<u>TEAM</u>	RECORD	PLAYOFF APP.	SUPER BOWL APP.
	New England	112-32	8*	3
	Green Bay	96-47-1	8*	1
	Pittsburgh	92-52	6*	2
	Indianapolis	92-52	7	1
	Denver	85-59	5*	1
	New Orleans	84-60	4	1
	Baltimore	82-62	6	1
*Made the playoffs in 2015				

Tomlin's .639 winning percentage is the fourth-best regular season winning mark among active NFL head coaches (min. 50 games):

ACTIVE HEAD COACH WINNING PCT (MIN. 50 GAMES)

COACH	<u>w</u> `	L	I	Win Pct.
Bill Belichick (Cle 1991-95, NE 2000-pres.)	223	113	0	.664
Mike McCarthy (GB 2006-pres.)	104	55	1	.653
Chuck Pagano (Ind 2012-pres.)	41	23	0	.641
Mike Tomlin (Pit 2007-pres.)	92	52	0	.639
Sean Payton (NO 2006-11, 13-pres.)	87	57	0	.604
John Harbaugh (Bal 2008-pres.)	77	51	0	.602

FEWEST TO 60

Mike Tomlin reached 60 regular-season wins in 88 games, tying Chuck Knox (88) for the fourth-fewest games to reach 60 career victories among coaches who began their career since 1970:

FEWEST GAMES COACHED TO 60 WINS

COACH	TEAM(S)^	NO. OF GAMES
George Seifert	San Francisco	75
Joe Gibbs	Washington	84
Mike Ditka	Chicago	85
Mike Tomlin	Pittsburgh	88
Chuck Knox	L.A. Rams, Buffalo	88
Bill Cowher	Pittsburgh	90
Andy Reid	Philadelphia	90
^ Through first 60 wins		

TOMLIN VS. NFC

During his career, **Mike Tomlin**'s regular-season record against the NFC is 24-12, including 14-4 at home.

The Steelers .667 regular-season winning percentage against the NFC since 2007 is second-best among AFC teams:

AFC RECORDS VS. NFC: 2007-CURRENT

<u>Team</u>	W	L	<u>T</u>	Pct.
New England	28	8	0	.778
Pittsburgh	24	12	0	.667
Baltimore	23	13	0	.639
Cincinnati	21	13	2	.611
Denver	22	14	0	.611

Including the postseason Tomlin has a .676 winning percentage against the NFC during his first eight years, which ranks first among Steelers' head coaches.

TOMLIN AT HOME

Mike Tomlin has guided the Steelers to a 53-19 career regularseason record at Heinz Field and a 6-2 mark at home in 2015.

Tomlin earned his 50th regular season home win in Week 9 in 2015 vs. Oakland and joined Chuck Noll (119) and Bill Cowher (85) as the third head coach in Steelers history with 50 regular season home victories.

Tomlin has led Pittsburgh to at least five home wins in each of his first nine seasons as the team's head coach and six in six of his nine at the helm.

His 53 home wins and his 53-19 mark at home are the third-best in the NFL since 2007:

HOME GAME RECORDS: 2007-CURRENT

<u>Team</u>	<u>w</u>	L	<u>T</u>	Pct.
New England	64	8	0	.889
Green Bay	56	14	1	.796
Pittsburgh	53	19	0	.736
Baltimore	52	20	0	.722
Indianapolis	50	22	0	.694
Arizona	49	23	0	.681
Seattle	49	23	0	.681

IN THE DIVISION

Mike Tomlin owns a 36-18 all-time record against teams in the AFC North. His 36 regular-season wins against division opponents are the most of any AFC North team since 2007 (Baltimore: 31-23 / Cincinnati: 28-26 / Cleveland: 13-41).

Tomlin has won at least four games against division opponents in five of his nine seasons. He owns an impressive 20-7 record against divisional foes at Heinz Field.

PRIMETIME SPECIALIST

Since the 2011 season, the Steelers have played in 24 primetime games, including four in 2015: Thurs., Sept. 10 at New England (L, 28-21), Thurs., Oct. 1 vs. Baltimore (L, 23-20 OT), Mon., Oct. 12 at San Diego (W, 24-20) and Sun., Dec. 6 vs. Indianapolis (W, 45-10)

Tomlin led the Steelers to five primetime wins in six games under the lights in 2014.

The ninth-year head coach has guided Pittsburgh to a 28-16 overall record in primetime games, including a 13-9 mark on the road. He is 10-2 on Monday Night Football, 13-8 on Sunday Night Football and 5-6 on Thursday Night Football.

Tomlin joined only Bill Cowher (Steelers), Tom Flores (Raiders), Steve Mariucci (49ers), George Seifert (49ers) and Don Shula (Colts, Dolphins) as coaches to win their first six Monday Night Football games.

HEINZ FIELD ADVANTAGE

Pittsburgh won six of its eight regular season home games at Heinz Field in 2015. The Steelers have now won at least six home games in eight seasons at Heinz Field since the stadium opened in 2001.

The Steelers are 87-32-1 (.729) at home since Heinz Field opened in 2001, which is the third-best winning percentage in the NFL during that time span in home games:

BEST HOME RECORD IN THE NFL: 2001-2015

<u>TEAM</u>	RECORD	WIN PCT.
New England Patriots	101-19	.842
Baltimore Ravens	88-32	.733
Pittsburgh Steelers	87-32-1	.729
Green Bay Packers	86-33-1	.721
Indianapolis Colts	85-35	.708

The Steelers are tied for the third best record among AFC teams in home games since the 2001 season in interconference games:

BEST HOME RECORD IN THE AFC vs. AFC:

	2001-2013	
<u>TEAM</u>	RECORD	WIN PCT.
New England Patriots	77-13	.856
Indianapolis Colts	65-25	.722
Pittsburgh Steelers	63-27	.700
Baltimore Ravens	63-27	.700
Denver Broncos	60-30	.667

Pittsburgh's 24-5-1 record at home against NFC opponents since opening Heinz Field in 2001 is second best in the AFC:

BEST HOME RECORD IN THE AFC vs. NFC: 2001-2015

<u>TEAM</u>	RECORD	WIN PCT.
Baltimore Ravens	25-5	.833
Pittsburgh Steelers	24-5-1	.817
New England Patriots	24-6	.800
Denver Broncos	22-8	.733
Cincinnati Bengals	19-9-2	.667
Indianapolis Colts	20-10	.667
San Diego Chargers	20-10	.667

WINNING AT LEAST 4 AT HOME

The Steelers have won at least four home games in each of the previous 16 seasons (since 2000), marking the longest active streak in the NFL:

MOST CONSECUTIVE SEASONS WITH AT LEAST FOUR HOME WINS - ACTIVE STREAK

<u>TEAM</u>	CONSECUTIVE SEASONS
Pittsburgh Steelers	16 (2000-15)
New England Patriots	15 (2001-15)
Arizona Cardinals	9 (2007-15)
Green Bay Packers	9 (2007-15)

HOME NUMBER TO NOTE

256-99-1

The Steelers own the best home record in the NFL with a 256-99-1 record (.721) since 1970.

WINNING ERA OF FREE AGENCY

Pittsburgh owns the third-best regular-season record in the NFL since the free-agency era (since 1993) with a 230-137-1 (.626) record.

The Steelers are one of six teams (New England: 246, Green Bay: 235, Denver: 224, Indianapolis: 217 and Philadelphia: 201) to record 200 regular season wins since 1993.

The following is a look at the best regular-season records in the free agency era (since 1993):

BEST REGULAR-SEASON RECORDS IN THE FREE AGENCY ERA

	1993-2015	
<u>TEAM</u>	RECORD	WIN PCT.
New England Patriots	246-122	.668
Green Bay Packers	235-132-1	.640
Pittsburgh Steelers	230-137-1	.626
Denver Broncos	224-144	.609
Indianapolis Colts	217-151	.590
Philadelphia Eagles	201-165-2	.549

IN A SPAN OF 10-PLUS YEARS

Pittsburgh is one of three teams to win at least 130 regular-season games since the start of the 2003 season.

They are also second in Super Bowl appearances over that time span and have the second-most Super Bowl victories with two.

The following are the top-five teams in regular-season winning percentage from 2003-present:

BEST REGULAR-SEASON RECORDS:

				200	3-2015		
<u>Team</u>	W	L	I	Pct.	Playoff Berths	SB App.	SB Wins
New England	162	46	0	.779	12*	5	3
Indianapolis	142	66	0	.683	11	2	1
Pittsburgh	132	76	0	.635	8*	3	2
Green Bay	128	79	1	.618	10*	1	1
Denver	127	81	0	.611	8*	1	0
*Made the 2015 pla	yoffs						

2015 BY THE NUMBERS

1ST

WR Antonio Brown (306) and RB DeAngelo Williams (225) became the first tandem in NFL history to post 300 and 200 yards from scrimmage in the same game in Week 9 vs. Oakland.

T-1ST

Pittsburgh's offense tied for first in the NFL in 2015 with a 6.3 yards per play average.

3

RB DeAngelo Williams matched a Steelers single-game franchise record with three rushing touchdowns in Week 2's game vs. San Francisco.

4.0

LB Bud Dupree tied for fifth among NFL rookies with 4.0 sacks in 2015. His team-high 4.0 sacks are tied as the third-most by a Steelers rookie/first-year player.

5TH

Pittsburgh's offense ranked fifth in the NFL with 76 plays of 20plus yards in 2015 (61 pass / 15 run).

5

CB William Gay returned an interception for a touchdown in Week 14 at Cincinnati - setting an NFL record for the most consecutive interceptions returned for touchdowns with five.

7

Pittsburgh tied for the NFL lead in red zone takeaways in 2015 with seven and posted an NFL-best six red zone interceptions.

8-OF-11

Pittsburgh converted 8-of-11 two point attempts in 2015. Its eight successful two point conversions is a new NFL record in a single-season.

12

Pittsburgh won at least eight games in a season for the 12th consecutive year (2004-15) - the second-longest active 8-win season streak in the NFL (New England: 15).

25

WR Antonio Brown notched the 25th 100-yard receiving game of his NFL career in Week 17 of 2015 at Cleveland. He is one of three (Hines Ward: 29 and John Stallworth: 25) to reach 25 such performances in team history.

30

The Steelers scored 30 points or more in six consecutive games in 2015 (Games 9-14) - the most consecutive 30-point games in team history.

48

Pittsburgh's defense registered 48 sacks in 2015 - the third-most in the NFL.

2015 BY THE NUMBERS

50-60

RB DeAngelo Williams became the sixth active NFL running back to reach 50 rushing touchdowns in Week 9. He scored the 60th touchdown of his NFL career in Week 14 (54 rushing / 7 receiving) to become the eighth active NFL running back with 60.

112

The Steelers were called for penalties 112 times on the season - tied as the fourth-fewest amount of penalties called against in 2015.

100-100-300

The Steelers offense produced a 100-yard rusher (**DeAngelo Williams**), a 100-yard receiver (**Antonio Brown**) and a 300-yard quarterback (**Ben Roethlisberger**) in Week 1 - marking the team's first such game since Dec. 7, 2014. Pittsburgh was the only offense in the NFL to have a 100-100-300 performance in Week 1.

136-FOR-1,834

WR Antonio Brown tied for the NFL lead in 2015 with 136 receptions and finished second in the league with 1,834 receiving yards.

105

TE Heath Miller gained 66 receiving yards on 10 receptions in Week 14 of 2015 to mark his 53rd regular-season game of his NFL career with at least 50 receiving yards - the third-most such games among active NFL tight ends.

127

RB DeAngelo Williams led the team's rushing attack in Week 1 with 127 yards on the ground in his Steelers debut - the 19th 100-yard rushing game of his NFL career. It was Williams' first 100-yard game since Sept. 22, 2013.

201

The number of receiving yards **WR Markus Wheaton** totaled in Week 12 at Seattle - a new career-high - and the most by an opposing player in CenturyLink Field history.

325

Pittsburgh recorded its 325th regular-season win against an AFC opponent in Week 9 vs. Oakland since 1970, the most by any NFL team.

450

Pittsburgh's offense generated 450 net yards in four straight games (Games 9-12), tying an NFL record for most consecutive 450-yard games in a single-season (Kansas City: 2004, Miami: 1984 and Houston: 1961).

3.348

The number of receiving yards WR Antonio Brown, WR Martavis Bryant and WR Markus Wheaton combined for in 2015 - the most by any Steelers trio in a single-season in team history.

67,234

The largest regular-season home attendance mark in team history was set in Week 15's regular-season home finale with 67,234 at Heinz Field.

BEN AIRING IT OUT IN 2015

In 12 games played (11 starts) in 2015, **QB Ben Roethlisberger** completed 319-of-469 passes for 3,938 yards with 21 touchdowns and 16 interceptions for a 94.5 passer rating.

Below is a look at where Roethlisberger ranked in 2015 among NFL quarterbacks:

Passing Yards Per Game: 328.2 (1st)
350-Yard Passing Games: 6 (1st)
Yards Per Pass Attempt: 8.40 (3rd)
300-Yard Passing Games: 8 (T-3rd)
Completion Percent: 68.0 (4th)

Completions of 25-plus Yards: 35 (T-5th)

NFL PASSING YARDS/GAME LEADERS - 2015

Rk	PLAYER, TEAM	GMS	YARDS	Y/GAME
	Ben Roethlisberger, PIT		3,938	328.2
2.	Drew Brees, NO	15	4,870	324.7
3.	Philip Rivers, SD	16	4,792	299.5
4.	Tom Brady, NE	16	4,770	298.1
5.	Carson Palmer, ARI	16	4,671	291.9

NFL PASSING YARDS/ATTEMPT LEADERS - 2015

<u>Rk</u>	<u>. PLAYER, TEAM</u>	<u>ATT</u>	<u>YARDS</u>	<u>Y/ATT</u>
1.	Carson Palmer, ARI	537	4,671	8.70
2.	Andy Dalton, CIN	386	3,250	8.42
3.	Ben Roethlisberger, PIT	469	3,938	8.40

Below is a look at Roethlisberger's 2015 highlights:

- Opened the regular season doing what he did nine times in 2014 by eclipsing 300 passing yards in each of the first two games - 351 yards at New England in Week 1 and 369 against San Francisco in Week 2.
- Started Week 8's game vs. Cincinnati and became the first player in Steelers history and the fifth active player to record 40,000 passing yards after throwing for 262 yards.
- In Week 9 vs. Oakland, completed 24-of-44 passes for 334 yards with two touchdowns and an interception to become the 10th quarterback to record 40 300-yard games with one team
- Entered Week 10's game vs. Cleveland in the first quarter and completed 22-of-33 passes for 379 yards and three touchdowns for a passer rating of 123.2. His 379 yards set an NFL record for the most by a quarterback who did not start the game.
- Tallied the eighth 400-yard game of his NFL career in Week 12 at Seattle - setting an NFL record for the most passing yards against the Seahawks and the most in his career in a road game as he finished the game with 456 yards on 36-of-55 passing with one touchdown.
- Established a Steelers record for consecutive 300-yard games in 2015 (Games 9-12), after a 364-yard game vs. Indianapolis in Week 13, completing 24-of-39 passes with four touchdowns and for a passer rating of 126.4.
- Matched his Steelers single-game record of 40 completions vs.
 Denver in Week 15 and became the first player in NFL history
 with two 40-completion games. Finished the game with 380
 yards and three touchdown passes and two interceptions for a
 94.5 rating. It marked his fourth consecutive 300-yard passing
 game at home, a career-long and franchise record streak.
- At Baltimore in Week 16, eclipsed 3,500 passing yards for the third straight season (sixth of his career), completing 24-of-34 passes for 215 yards.
- In the 2015 regular-season finale at Cleveland, completed 24-of-36 passes for 349 yards with three touchdowns and two interceptions for a 102.7 passer rating.

YARDS PER GAME MARK IN '15

QB Ben Roethlisberger recorded 328.2 passing yards per game in his 2015 campaign (3,938 in 12 games) - which led the NFL in 2015 and ranks as the third-best average in NFL history for a single-season:

NFL PASSING YARDS/GAME SINGLE-SEASON LEADERS: NFL HISTORY

<u>Rk.</u>	PLAYER, TEAM, YEAR	GAMES	YARDS	Y/GAME
T1.	Peyton Manning, DEN, 2013	16	5,477	342.3
	Drew Brees, NO, 2011	16	5,476	342.3
3.	Ben Roethlisberger, PIT, 2015	12	3,938	328.2
4.	Tom Brady, NE, 2011	16	5,235	327.2
5.	Drew Brees, NO, 2015	16	4,870	324.7

CONTROLLING THE NORTH

QB Ben Roethlisberger is 45-16 (.738) as a starter against AFC North opponents during his career and led the Steelers to the best divisional record during the 2013 and 2014 regular seasons (4-2).

Since 2010, Roethlisberger is 21-9 against divisional foes during the regular season, including 11-7 from 2012-current.

Roethlisberger has finished with a .500 or above record against AFC North opponents during the regular season in 10 of his 12 NFL seasons, including winning at least five games in four campaigns:

ROETHLISBERGER RECORD VS. AFC NORTH AS A STARTER

<u>SEASON</u>	RECORD
2008	6-0
2004	5-0
2010	5-0
2007	5-0
2014	4-2
2013	4-2
2011	4-2
2005	3-1
2012	2-1
2006	3-3
2015	2-2
2009	2-3

In his 61 career starts versus division opponents, Roethlisberger has posted a perfect passer rating once (11/5/07 vs. Baltimore) and has recorded a passer rating of over 100.0 a total of 23 times, including a 102.7 rating in the team's 2015 regular-season finale at Cleveland.

The following is a look at his statistics against the AFC North in his 61 games as a starter:

ROETHLISBERGER'S STATS VS. AFC NORTH

CATEGORY	STATISTIC
Record	45-16
Completion Pct. (CompAtt.)	66.0 (1,236-1,874)
Passing Yards	14,264
Passing Touchdowns	87
Interceptions	
Passer Rating	

Also, the following is a look at Roethlisberger's career statistics against AFC North opponents as a starter at home compared to the road:

ROETHLISBERGER VS. AFC NORTH AT HOME AND AWAY

<u>Statistic</u>	Home vs. AFC North	Away vs. AFC North
Record	24-7	21-9
Completion Pct. (CompAtt.)	62.4 (568-910)	62.0 (598-964)
Passing Yards	7,312	6,932
Passing Touchdowns	50	37
Interceptions	32	25
Passer Rating	91.2	85.7

HOME COOKING

QB Ben Roethlisberger owns a 64-21 (.753) mark in the regular season in his career at Heinz Field, including winning his first eight starts as a rookie in 2004.

Since the start of the 2011 season, the signal caller is 26-9 at home as a starter. Over that time period, Roethlisberger is one of six active quarterbacks to have a passer rating of at least 100.0 at home during the regular season (103.8).

Below is a breakdown of Roethlisberger's statistics in his Heinz Field career:

ROETHLISBERGER'S STATS AT HEINZ FIELD

• • • • • • • • • • • • • • • • • • • •
<u>STATISTIC</u>
64-21
64.0 (1,725-of-2,695)
22,048
153
67
98.1
25
44 (33-10 record)*
015, but did not start

Roethlisberger has thrown at least one touchdown pass in each of his last 38 home games at Heinz Field - the fourth-longest streak in NFL history (second-longest among active quarterbacks):

CONSECUTIVE HOME GAMES WITH AT LEAST 1 TD PASS

<u>Rk.</u>	PLAYER (YEAR)	WITH AT LE	AST
1.	Drew Brees (10/18/09-prese		54
2.	Tom Brady (9/14/09-12/14/1	4)	47
3.	Dan Marino (10/9/83-11/14/		39
4.	Ben Roethlisberger (12/19		38
5.	Aaron Rodgers (10/5/08-12/	(2/12)	35

FACING THE NFC

In 43 career regular-season games against NFC opponents, **QB Ben Roethlisberger** has posted a 30-13 record, including winning each of his first seven starts against conference members.

In Week 2's game against San Francisco, Roethlisberger completed 21-of-27 passes for 369 yards with three touchdowns for a passer rating of 155.8.

Below is a look at the quarterback's numbers in games against NFC opponents:

ROETHLISBERGER'S STATS VS. THE NFC

CATEGORY	STATISTIC
Record	30-13
Completion Pct. (CompAtt.)	63.9 (842-of-1,317)
Passing Yards	10,872
Passing Touchdowns	65
Interceptions	31
Passer Rating	96.4
300-plus Yard Games	14
Multi-Touchdown Performances	

Roethlisberger's statistics against the NFC are equally impressive in games at Heinz Field.

In 21 career games against NFC opponents at home, Roethlisberger has a 17-4 mark while completing 400-of-647 passes (61.8 pct.) for 5,472 yards with 36 touchdowns and 12 interceptions for a passer rating of 99.7.

STARTING IN STYLE

In his career, **QB Ben Roethlisberger** owns a 112-56 (.667) record as a starting quarterback in the regular season - the fifth-best regular season record in the NFL among all active quarterbacks (min. 50 starts).

The following is a look at the top five starting records among active quarterbacks in the NFL (min. 50 starts):

STARTING RECORDS AMONG ACTIVE QBs (Min. 50 Starts)

<u>Rk.</u>	<u>. PLAYER, TEAM</u>	<u>W</u>	LΙ	Pct.
1.	Tom Brady, NE	172	51 0	.771
2.	Russell Wilson, SEA	46	18 0	.719
3.	Peyton Manning, IND-DEN	186	79 0	.702
4.	Aaron Rodgers, GB	80	39 0	.672
5.	Ben Roethlisberger, PIT	113	56 0	.669

Roethlisberger made his 150th career regular season start in Week 8 vs. Indianapolis in 2014, and earned his 100th win, leading the Steelers to a 51-34 victory.

He became just the fourth quarterback in NFL history to record 100 wins in their first 150 regular season starts:

NUMBER OF WINS IN FIRST 150 STARTS

1.	Tom Brady	116
2.	Joe Montana	108
3.	Terry Bradshaw	102
4.	Ben Roethlisberger	100

Rk. PLAYER

Roethlisberger registered his 90th career win in his 135th career start, becoming the fifth fastest quarterback who began their career in the Super Bowl era to reach 90 wins.

His 63-27 record after his first 90 starts in the NFL ranked third (tied) in league history for the best record in such starts. Only Brady (67-23) and Stabler (66-23-1) had better records in their first 90 starts in the NFL. Roethlisberger's record is tied with Jim McMahon.

THE 40,000 CLUB

QB Ben Roethlisberger became the first player in Steelers history to register 40,000 career passing yards in Week 8's game vs. Cincinnati in 2015. Roethlisberger is the 16th quarterback in NFL history to reach the mark, the ninth to do so with one team, and the fifth active signal caller with 40,000 passing yards.

Roethlisberger reached the 40,000 milestone in his 163rd career game - surpassing Warren Moon for the fifth-fewest games to reach the mark:

FEWEST GAMES TO REACH

<u>'ER 40</u>	<u>),000 PASSIN</u>	<u>IG YARDS</u>
Brees	152	
Marino	153	
n Manning	154	
Brady	162	
Roethlisberg	er 163	
en Moon	165	
	Brees Marino on Manning Brady	Brees 152 Marino 153 on Manning 154 Brady 162 Roethlisberger 163

BEN AMONG ACTIVE BESTS

QB Ben Roethlisberger ranks in the top 10 among active NFL quarterbacks with a 7.93 yards per attempt average (3rd), 42,995 passing yards (5th), 3,476 completions (5th), 272 passing touchdowns (6th) and a 94.0 passer rating (8th):

NFL ACTIVE PASSING YARDS PER ATTEMPT LEADERS

<u>Rk.</u>	<u>PLAYER</u>	CMP-ATT	YARDS	YDS/ATT.
1.	Russell Wilson	1,123-1,735	13,974	8.05
2.	Aaron Rodgers	2,633-4,047	32,399	8.01
3.	Ben Roethlisberger	3,476-5,423	42,995	7.93
4.	Tony Romo	2,826-4,331	34,154	7.89
5.	Philip Rivers	3,462-5,339	41,447	7.76

NFL ACTIVE PASSING YARDAGE LEADERS

<u>Rk.</u>	<u>PLAYER</u>	<u>GP</u>	CMP-ATT	<u>YARDS</u>
1.	Peyton Manning	266	6,125-9,380	71,940
2.	Drew Brees	217	5,365-8,085	60,903
3.	Tom Brady	225	4,953-7,792	58,028
4.	Eli Manning	185	3,695-6,227	44,191
5.	Ben Roethlisberger	171	3,476-5,423	42,995

NFL ACTIVE PASSING TOUCHDOWN LEADERS

<u>Rk.</u>	<u>PLAYER</u>	<u>GP</u>	<u>TDS</u>
1.	Peyton Manning	266	539
T2.	Tom Brady	225	428
	Drew Brees	217	428
4.	Eli Manning	185	294
5.	Philip Rivers	164	281
6.	Ben Roethlisberger	171	272

TOP OF THE STEELER CHARTS

QB Ben Roethlisberger holds nearly all passing records in Pittsburgh Steelers franchise history.

He became the first player in Steelers history to record 40,000 passing yards, a feat he reached during Week 8's game vs. Cincinnati in 2015.

His 42,995 passing yards, 272 passing touchdowns and 3,476 completions are tops in the team's record books:

STEELERS ALL-TIME PASSING YARDAGE LEADERS

<u>Rk.</u>	STEELER, YEARS	<u>CMP-ATT</u>	<u>YARDS</u>
1.	Ben Roethlisberger, 2004-15	3,476-5,423	42,995
2.	Terry Bradshaw, 1970-83	2,025-3,901	27,989
3.	Kordell Stewart, 1995-2002	1,190-2,107	13,328
4.	Neil O'Donnell, 1991-95	1,069-1,871	12,867
5.	Bubby Brister, 1986-92	776-1,477	10,104

STEELERS ALL-TIME PASSING TOUCHDOWN LEADERS

<u>Rk.</u>	<u>STEELER</u>	<u>GP</u>	<u>TDS</u>
1.	Ben Roethlisberger	171	272
2.	Terry Bradshaw	168	212
3.	Kordell Stewart	113	70
4.	Neil O'Donnell	66	68
5.	Bobby Layne	55	66

STEELERS ALL-TIME PASS COMPLETION LEADERS

<u>Rk.</u>	<u>STEELER</u>	<u>GP</u>	<u>CMP</u>
1.	Ben Roethlisberger	171	3,476
2.	Terry Bradshaw	168	2,025
3.	Kordell Stewart	113	1,190

HITTING 3,000 IN NINE STRAIGHT

QB Ben Roethlisberger extended his consecutive seasons of throwing for 3,000 yards to nine during Week 15's game vs. Denver in 2015.

He joined Brett Favre (18), Peyton Manning (13), Dan Marino (9), Drew Brees (11), Eli Manning (10) and Philip Rivers (10) as just the seventh signal caller in NFL history to have such a streak:

CONSECUTIVE SEASONS WITH 3,000 PASSING YARDS -NFL HISTORY

<u>Rk.</u>	QUARTERBACK	CONS. YEARS (SEASONS)
1.	Brett Favre	18 (1992-2009)
2.	Peyton Manning	13 (1998-2010)
3.	Drew Brees	12 (2004-15)
4.	Eli Manning	11 (2005-15)
5.	Philip Rivers	10 (2006-15)
6.	Ben Roethlisberger	10 (2006-15)
7.	Dan Marino	9 (1984-92)

15 IN FIRST 12

QB Ben Roethlisberger threw four touchdowns in Week 13 vs. Indianapolis in 2015. He has now thrown at least 15 touchdown passes in each of his first 12 NFL seasons - the second-longest streak of 15 touchdown campaigns to start an NFL career:

MOST CONSECUTIVE 10-TOUCHDOWN PASS

<u>Rk.</u>	PLAYER S	EASONS	TO START A	A CAREER
1.	Peyton Manning, 19	98-2010	13	
2.	Ben Roethlisberge	r, 2004-15	12	
T3.	Jim Kelly, 1986-95		10	
	Dan Marino, 1983-	92	10	
	Frank Tarkenton, 1	961-70	10	

BEN'S CAREER GAME

QB Ben Roethlisberger set single-game Steelers franchise records during Week 8's 51-34 win over Indianapolis in 2014 with 40 pass completions, 522 passing yards and six passing touchdowns. His 522 passing yards tied as the fourth-most in an NFL game:

MOST PASSING YARDS IN A GAME - NFL HISTORY

<u>KK.</u>	<u>PLATER</u>	PASSING TARDS
1.	Norm Van Brocklin, 9/28/1951	554
T2.	Matt Schaub, 11/18/2012	527
	Warren Moon, 12/16/1990	527
T4.	Ben Roethlisberger, 10/26/20	14 522
	Boomer Esiason, 11/10/1996	522

FEELING AT HOME IN OHIO

QB Ben Roethlisberger is from Cory Rawson, Ohio, and played collegietely at Miami (Ohio), so it is no wonder he feels at home while playing at Cincinnati or Cleveland.

Including the postseason, Roethlisberger is a combined 20-4 playing in games played in Ohio (Paul Brown Stadium: 11-2 and FirstEnergy Stadium: 9-2).

Below is Roethlisberger's passing stats for games at Cincinnati and Cleveland:

ROETHLISBERGER IN GAMES PLAYED IN OHIO

	<u>GP</u>	Att.	Cmp.	Pct.	Yds.	<u>TDs</u>	<u>Int</u>	Rat.
@ Cin	13	379	255	67.3	3,010	19	9	98.1
@ Cle	11	329	196	59.6	2,468	16	7	90.3
Total	24	708	451	63.7	5.478	35	16	94.5

BEN'S NUMBERS

1ST

Became the first quarterback in NFL history to with 500 passing yards in two career games (Week 8 2014 and Week 15 2009).

5

Roethlisberger is one of five active quarterbacks to throw at least 150 touchdowns at home during the regular season.

7

The number of seasons Roethlisberger has thrown 20 touchdowns or more during his NFL career - a franchise record.

15

He has thrown at least 15 touchdown passes in each of his first 12 NFL seasons, the second-most consecutive seasons with 15 or more scoring tosses to start a career.

20-PLUS

The Steelers have scored at least 20 points in 70 of the 86 games at home with Roethlisberger as the starter.

36

Number of games Roethlisberger has totaled at least three touchdown passes in his career, most recently Week 17 of 2015 at Cleveland (35 in the regular season and one postseason).

45

Roethlisberger has thrown 45 300-plus yard passing games in his regular season NFL career - most in franchise history - and became the 10th QB in NFL history to reach 40 with one team.

113-56

Roethlisberger's record as a starting quarterback in the regular season - the fifth-best record in the NFL among all active quarterbacks (min. 50 starts) - and most wins in franchise history for a starting signal caller.

125.0

Roethlisberger has recorded a passer rating of 125.0 or better 16 times in his NFL career (minimum 20 attempts), most Week 2's home opener against San Francisco (155.8).

150.0

Roethlisberger has posted a passer rating of 150.0 or better in seven games during his NFL career (min. 10 attempts/game) - the most all-time.

379

Roethlisberger set an NFL record for the most passing yards by a quarterback who did not start a game with 379 in Week 10 of 2015 vs. Cleveland, surpassing the previous mark of Wade Wilson (374, Dec. 16, 1990).

400

Since entering the NFL in 2004, Roethlisberger has produced eight 400-plus yard games - tying as the third-most since the 2004 season.

408

Roethlisberger set a team-record with 408 completions during the 2014 season.

MOVING ON UP

QB Ben Roethlisberger leads the Steelers in nearly all major career statistics. The following is where Roethlisberger ranks in Steelers history in several key passing categories:

Roethlisberger's Career Rankings Among Steelers QBs

Category	Statistic	Rank
Single-Season TD Passes (2007 and 2014)	32	1st
Single-Season Passing Yards (2014)	4,952	1 st
Career Passing TDs (regular season)	272	1st
Single-Season Completions (2014)	408	1st
Single-Season Pass Attempts (2014)	608	1st
Single-Season Completion Pct. (2015)	68.0	1st
Single-Season Passer Rating (2007)	104.1	1 st
3,000-Yard Passing Seasons (2006-15)	10	1st
Consecutive 3,000-Yard Passing Seasons (2006-1	5) 10	1st
Single-Game Completion Pct. (11/26/07 vs. Miami)) 85.7	1st
Seasons w/ 250+ Completions (2006-09, '11-15)	9	1st
Seasons w/ Completion Pct. of 60.0+ (2004, '05, '07, '09-'	15) 10	1st
Seasons w/ Passer Rating of 90.0+ (2004, '05, '07, '09-'		
Completions in Single Game (10/26/14 vs. Indianapo	lis	
and 12/20/15 vs. Denve	er) 40	1st
Attempts in Single Game (11/30/14 vs. New Orlean	ns) 58	1st
Passing Yards in Single Game (10/26/14 vs. Indianapol	is) 522	1 st
Career Winning Pct		
Career Completions		
Career Attempts		
Career Passing Yards		
Career Completion Pct		
Career Passing Yards/Attempts		
Career QB Rating	94 0	1st
Career 300-yard Passing Games (reg and posteas	on) 48	1 st
Career Games w/ 30+ Completions	1/	1 st
Career Games w/ 100.0+ Passer Rating (reg and post		1 st
Career Perfect Passer Rating Games (158.3) **	3	1 st
Career QB Rating in 4th Qtr. *	80.7	1 st
Career Touchdown Passes in Final 2 mins./game *	09.7	1 st
Consecutive Reg. Gms. w/ At Least One TD Pass (2012-Week 1		
Games Played by Rookie QB (2004)	14	1 st
Passing Attempts by Rookie QB (2004)	14	1 1 st
Pass Completions by Rookie QB (2004)	106	1st
Passing Yards by Rookie QB (2004)	2 624	1 1 1 1 1 1 1 1 1 1 1 1 1 1 1 1 1
Passing TDs by Rookie QB (2004)	2,02 I 17	1
Rushing Attempts by Rookie QB (2004)	17 EG	1st
Rushing Yards by Rookie QB (2004)	111	1 1 1 1 1 1 1 1 1 1 1 1 1 1 1 1 1
Completion Pct. by Rookie QB (2004) ***	144 66.4	1
Passer Rating by Rookie QB (2004) **	00.4	1*** 1st
Comp. %./Single Game by Rookie QB (10/17/04 vs	96.1	1°°
Consequence Wine to Stort Corner (2004) **	. Dai.) 04.0	1 1 st
Consecutive Wins to Start Career (2004) **	13	
Passing TDs in Single Game (10/26/14 vs. Ind. and 11/2/14		1°°
Single-Game TD Passes at Heinz Field (10/26/14 vs. Ind. and 11/2/14	vs. bal.) b	
Passing TDs in Back-to-Back Games **	14 VS. Dal.) 0	1°°
Total Wins When Throwing for 300-plus Yards	23	
Seasons w/ 25+ Passing TDs (2007, '09, '12-14) Career Wins (Regular Season)	5	
Cingle Come TD Decese on MNE (44/5/07 : D-1		
Single-Game TD Passes on MNF (11/5/07 vs. Bal.)	I-T ^{5t}
Consecutive Passes Completed (11/26/07 vs. Miai	111) 15	I-T St
Career TD Passes (indoors)	16	I-1 st
Career Touchdown Passes in Dec./Jan	/9	1 st
Career Rushing Yards (by QB)		3 rd

^{*} Since 1991

^{**} NFL Record

NO. 84: ANTONIO BROWN

WR Antonio Brown set franchise single-season records with 136 receptions and 1,834 receiving yards in 2015 while leading the AFC in both. He eclipsed 100 receiving yards in a franchise record nine games in 2015 and became the first player in NFL history with consecutive 125-catch campaigns.

Below is a look at where Brown ranked in the NFL in 2015:

Combined Yards: 2,074 (1st)
 Receptions on 3rd Downs: 42 (1st)
 Receiving Yards on 3rd Downs: 642 (1st)

10-Catch Games: 5 (1st)
 Receptions: 136 (T-1st)

Receptions per Game: 8.5 (T-1st)Receiving Yards: 1,834 (2nd)

Receiving Yards per Game: 114.6 (2nd)
 Receptions of 25+ Yards: 18 (2nd)
 Receptions for First Downs: 84 (2nd)
 Scrimmage Yards: 1,862 (2nd)

100+Yard Receiving Games: 9 (T-2nd)
 Receptions of 20+ Yards: 25 (T-2nd)

Total First Downs: 85 (3rd)

Scrimmage Yards/Touch: 13.4 (4th)Punt Return Average: 9.6 (9th)

BROWN'S '15 HITS

- Opened the 2015 campaign with a team-best nine catches for a game-high 133 yards and a score in Week 1 at New England. Brown led all receivers with 195 yards in Week 2 on a game-high nine catches, including a touchdown the second-most yards in a game in his NFL career. In Week 3 at St. Louis, he led all receivers with 11 catches for 108 yards. He combined for 11 catches for 11 yards in Weeks 4-6 and posted a game-high 124 yards on a team-best six catches in Week 7 at Kansas City. Brown caught his third touchdown of the season on the team's opening series drive vs. Cincinnati in Week 8, finishing the game with six catches for 47 yards.
- In Week 9 vs. Oakland, had a record-setting day, setting single game franchise records in receptions (17), receiving yards (284) and yards from scrimmage (306). His 17 catches tied as the fifth-most in a single game in the NFL since 1960, and his 284 receiving yards were the seventh-most.
- In Week 10 vs. Cleveland, provided a game-high 10 receptions for 139 yards and two touchdown catches.
- Posted game highs in receptions (8), receiving yards (118) and receiving touchdowns (2), and returned two punts for 74 yards, including a 71-yard punt return for a touchdown in Week 13 vs. Indianapolis to become the first player in Steelers history with two touchdown catches and a punt return for a touchdown in the same game.
- Totaled game highs in receptions (16) and receiving yards (189) with two receiving touchdowns vs. Denver in Week 15. Became the first player in NFL history to have two games with 15 or more receptions in a single season.
- Led the offense in receptions (7) and receiving yards (61) at Baltimore in Week 16. On his fourth catch, joined Cris Carter (1994-95) as the only players in NFL history with back-to-back 120-catch seasons. Also became the second player in NFL history with consecutive 1,600-receiving yard seasons (Calvin Johnson, 2011-12).
- Led all receivers with 13 receptions for 187 yards with one receiving score in Week 17 at Cleveland, surpassing his 2014 single-season team records for receptions and receiving yards.

BROWN ON THE 2015 CHARTS

Brown totaled 2,074 combined yards in 2015 - the most in the NFL in 2015:

NFL COMBINED YARDS LEADERS - 2015

<u>Rk.</u>	PLAYER, TEAM	RUSH-REC	<u>RETURN</u>	YARDS
1.	Antonio Brown, PIT	28-1,834	212	2,074
2.	Jarvis Landry, MIA	113-1,157	677	1,947
3.	Tyler Lockett, SEA	20-664	1,231	1,915
4.	Julio Jones, ATL	0-1,871	0	1,871
5.	Ameer Abdullah, DET	597-183	1,077	1,857

Brown tied for the NFL lead in receptions (136) and second in receiving yards (1,834) in 2015:

NFL RECEPTION LEADERS - 2015

<u>Rk.</u>	<u>PLAYER, TEAM</u>	<u>REC.</u>	<u>YARDS</u>
T1.	Antonio Brown, PIT	136	1,834
	Julio Jones, ATL	136	1,871
3.	DeAndre Hopkins, HOU	111	1,521
4.	Brandon Marshall, NYJ	109	1,502
5.	Odell Bechkham Jr., NYG	96	1,450

Brown totaled nine 100-yard games in 2015, tying as the secondmost 100-yard performances in 2015:

NFL 100-YARD RECEIVING GAME LEADERS - 2015

<u>Rk.</u>	PLAYER, TEAM	100+YARD GAMES
1.	Brandon Marshall, NYJ	10
T2.	Antonio Brown, PIT	9
	Julio Jones, ATL	9
4.	Odell Beckham Jr., NYG	8
T5.	DeAndre Hopkins, HOU	6
	Allen Robinson, JAC	6

Brown racked up 1,862 yards from scrimmage - the second-most in the NFL in 2015:

NFL SCRIMMAGE YARDS LEADERS - 2015

PLAYER, TEAM	RUSH YDS/REC YDS	SCRMG. YARDS
Julio Jones, ATL	0 / 1,871	1,871
Antonio Brown, PIT	28 / 1,834	1,862
Adrian Peterson, MIN	1,485 / 222	1,707
Doug Martin, TB	1,402 / 271	1,673
Devonta Freeman, ATI	_ 1,061 / 578	1,639
	Julio Jones, ATL Antonio Brown, PIT Adrian Peterson, MIN Doug Martin, TB	Julio Jones, ATL 0 / 1,871 Antonio Brown, PIT 28 / 1,834 Adrian Peterson, MIN 1,485 / 222 Doug Martin, TB 1,402 / 271

BROWN RACES TO 400 AND 500

WR Antonio Brown became the fourth player in Steelers history to record 500 receptions during Week 15's game vs. Denver in 2015.

Brown reached 500 catches in his 84th career game - setting a franchise record for the fewest games to the mark - and marking the second-fewest games in NFL history to post 500 receptions:

NUMBER OF GAMES

Rk.	PLAYER TO	GET TO 500 RECEPTIONS
1.	Anquan Boldin	80
2.	Antonio Brown	84
3.	Larry Fitzgerald	87

Brown became the fourth player in Steelers history to record 400 receptions during Week 2's game against San Francisco and reached the feat in his 72nd career game - setting a franchise record for the fewest games to the mark - and tying Kellen Winslow Sr. for the third-fewest games in NFL history to post 400 receptions.

BROWN ON THE TEAM'S CHARTS

WR Antonio Brown's 2015 receptions and receiving yards totals marked the most by a Steeler in a single-season in team history:

STEELERS SINGLE-SEASON RECEPTION LEADERS

<u>Rk.</u>	STEELER, YEAR	RECEPTIONS
1.	Antonio Brown, 2015	136
2.	Antonio Brown, 2014	129
3.	Hines Ward, 2002	112
4.	Antonio Brown, 2013	110
T5.	Hines Ward, 2009	95
	Hines Ward, 2003	95

STEELERS SINGLE-SEASON RECEIVING YARDS LEADERS

<u>Rk.</u>	STEELER, YEAR	RECEIVING YARDS
1.	Antonio Brown, 2015	1,834
2.	Antonio Brown, 2014	1,698
3.	Antonio Brown, 2013	1,499
4.	Yancey Thigpen, 1997	1,398
5.	John Stallworth, 1984	1,395

Brown amassed 1,862 yards from scrimmage in 2015, the third most by a Steeler in a single-season:

STEELERS SINGLE-SEASON SCRIMMAGE YARDS LEADERS RK. STEELER, YEAR RUSH YDS/REC YDS SCRMG, YARDS

<u>Rk.</u>	<u>STEELER, YEAR</u>	RUSH YDS/REC YDS	SCRMG. YARDS
1.	Le'Veon Bell, 2014	1,361 / 854	2,215
2.	Barry Foster, 1992	1,690 / 344	2,034
3.	Antonio Brown, 2015	28 / 1,834	1,862
4.	Jerome Bettis, 1997	1,665 / 110	1,775
5.	Willie Parker, 2006	1,494 / 222	1,716
6.	Antonio Brown, 2014	13 / 1,698	1,711

BROWN'S FANCHISE DAY

WR Antonio Brown posted the most prolific receiving game for a player in Steelers history in Week 9's 38-35 win vs. Oakland in 2015. Brown led all players with franchise records of 17 receptions for 284 receiving yards, and added 22 rushing yards for a team record 306 yards from scrimmage.

His 17 catches surpassed the previous mark of 14, set by Courtney Hawkins in 1998:

STEELERS SINGLE-GAME RECEPTION LEADERS Rk. STEELER RECEPTIONS

<u>Rk.</u>	<u>STEELER</u>	RECEPTION
1.	Antonio Brown, Nov. 8, 2015	17
2.	Antonio Brown, Dec. 20, 2015	16
3.	Courtney Hawkins, Nov. 1, 1998	14

Brown's 284 receiving yards broke Plaxico Burress' record of 253:

STEELERS SINGLE-GAME RECEIVING YARDS LEADERS

<u>Rk.</u>	<u>STEELER</u>	REC. YARDS
1.	Antonio Brown, Nov. 8, 2015	284
2.	Plaxico Burress, Nov. 10, 2002	253
3.	Buddy Dial, Oct. 22, 1961	235

His 306 yards from scrimmage were 50 better than the team's previous record of 256 set by Frenchy Fuqua in 1970:

STEELERS SINGLE-GAME SCRIMMAGE YARDS LEADERS

Ortine Continuity to	TELELING ONTOLL OF THE CONTINUE TO THE PERSON OF THE PERSO			
	SCRMG. YARDS			
wn, Nov. 8, 2015	306			
ıa, Dec. 20, 1970	256			
, Nov. 30, 2014	254			
	wn, Nov. 8, 2015 ua, Dec. 20, 1970 l, Nov. 30, 2014	SCRMG. YARDS wn, Nov. 8, 2015 Ja, Dec. 20, 1970 256		

BROWN ON THE TEAM'S CHARTS

WR Antonio Brown is the third player in Steelers history with 7,000 receiving yards, fourth with 500 receptions and fifth with 7,000 yards from scrimmage:

STEELERS ALL-TIME RECEIVING YARDS LEADERS

<u>Rk.</u>	STEELER, YEARS	REC. YARDS
1.	Hines Ward, 1998-2011	12,083
2.	John Stallworth, 1974-878,723	8,723
3.	Antonio Brown, 2010-15	7,093
4.	Heath Miller, 2005-2015	6,569
5.	Louis Lipps, 1984-91	6,018

STEELERS ALL-TIME RECEPTION LEADERS

<u>Rk.</u>	STEELER, YEARS	RECEPTIONS
1.	Hines Ward, 1998-2011	1,000
2.	Heath Miller, 2005-15	592
3.	John Stallworth, 1974-87	537
4.	Antonio Brown, 2010-15	526
5.	Louis Lipps, 1984-91	358

STEELERS ALL-TIME SRIMMAGE YARDAGE LEADERS

<u>Rk.</u>	STEELER, YEARS	RUSH YDS/REC YDS	SCRMG. YARDS
1.	Franco Harris, 1972-83	3 11,950 / 2,284	14,234
2.	Hines Ward, 1998-201	1 428 / 12,083	12,511
3.	Jerome Bettis, 1996-20	005 10,571 / 806	11,377
4.	John Stallworth, 1974-8	7 111 / 8,723	8,834
5.	Antonio Brown, 2010-15	110 / 7,093	7,203
6.	Heath Miller, 2005-15	8 / 6,569	6,577
6.	Louis Lipps, 1984-91	388 / 6,018	6,406
8.	Willie Parker, 2004-09	5,378 / 697	6,075
9.	Lynn Swann, 1974-82	72 / 5,462	5,534
10.	Dick Hoak, 1961-70	3,965 / 1,452	5,417

With a touchdown catch at Cleveland in Week 17 of 2015, Brown moved into seventh on the team's all-time touchdown reception chart:

STEELERS ALL-TIME RECEIVING TOUCHDOWN LEADERS

<u>Rk.</u>	STEELER, YEARS	REC.	YARDS	<u>TDs</u>
5.	Buddy Dial, 1959-63	219	4,723	42
6.	Louis Lipps, 1984-91	358	6,018	39
7.	Antonio Brown, 2010-15	526	7,093	38
8.	Elbie Nickel, 1947-57	329	5,131	37
9.	Ray Mathews, 1951-59	230	3,919	34
10.	Mike Wallace, 2009-12	235	4.042	32

Brown increased his overall touchdown total to 40 in Week 13 vs. Indianapolis with a three touchdown game (2 receiving / 1 return) to become the 11th player in Steelers history with 40 overall touchdowns. He added a scoring grab in Week 17 at Cleveland tying Ray Mathews for the eighth-most touchdowns in team history with 43:

STEELERS ALL-TIME TOUCHDOWN LEADERS

<u>Rk.</u>	STEELER, YEARS	RUSH / REC / RET	TDS
5.	Lynn Swann, 1974-82	1 / 51 / 1	53
6.	Louis Lipps, 1984-91	4/39/3	46
7.	Heath Miller, 2005-15	0 / 45 / 0	45
T8.	Antonio Brown, 2010-	15 0/38/5	43
	Ray Mathews, 1951-59	5 / 34 / 4	43
10.	Buddy Dial, 1959-63	0 / 42 / 0	42

BROWN'S NFL NOTES

WR Antonio Brown caught 375 passes over the past three seasons - the most in NFL history over any three-year span:

	RECEPTIONS IN ANY THREE
Rk. PLAYER, YEARS	YEAR SPAN: NFL HISTORY
1. Antonio Brown, 2013-15	375
2. Marvis Harrison, 2000-02	354
T3. Wes Welker, 2007-09	346
Marvin Harrison, 2001-03	346
5. Jerry Rice, 1994-96	342

His 5,031 receiving yards since the 2013 season are the secondmost by any player in NFL history in any three-year span:

	RE	CEIVING YARDS IN ANY THREE
<u>Rk.</u>	PLAYER, YEARS	YEAR SPAN: NFL HISTORY
1.	Calvin Johnson, 2011-13	5,137
2.	Antonio Brown, 2013-15	5,031
3.	Jerry Rice, 1993-95	4,850
4.	Calvin Johnson, 2010-12	4,765
5.	Marvin Harrison, 2000-02	4,659

Brown became just the second player in NFL history to record three consecutive 110 catch seasons during Week 15's game vs. Denver, joining Wes Welker (2013-15).

He became the second in NFL history with consecutive 120-catch and back-to-back 1,600-receiving yard campaigns during Week 16's game at Baltimore:

Co	ONSECUTIVE SEASONS WITH
Rk. PLAYER, YEARS	AT LEAST 120 CATCHES
T1. Antonio Brown, 2014-15	2
Cris Carter, 1994-95	2

	CONSECUTIVE SEASONS WITH
Rk. PLAYER, YEARS	1,600 RECEIVING YARDS
T1. Antonio Brown, 2014-15	5 2
Calvin Johnson, 2011-12	2

The sixth-year receiver has tallied 1,500 receiving yards in backto-back seaons and is the fifth player in NFL history to reach the feat:

C	ONSECUTIVE SEASONS WITH
Rk. PLAYER, YEARS	1,500 RECEIVING YARDS
T1. Antonio Brown, 2014-15	2
Julio Jones, 2014-15	2
Calvin Johnson, 2011-12	2
Andre Johnson, 2008-09	2
Marvin Harrison, 2001-02	2

Brown is the first player in Steelers history and fifth player in NFL history to record three straight 1,400-receiving yard campaigns:

CO Rk. PLAYER, YEARS	NSECUTIVE SEASONS WITH 1,400 RECEIVING YARDS
1. Marvin Harrison, 1999-2002	4
T2. Antonio Brown, 2013-15	3
Demaryius Thomas, 2012-14	3
Calvin Johnson, 2011-13	3
Jerry Rice, 1993-95	3

Brown has eclipsed 1,500 yards from scrimmage in each of the last three seasons (2013: 1,503, 2014: 1,711 and 2015: 1,614). He is the first player in Steelers history with three consecutive 1,500-scrimmage yard seasons and the second wide receiver in NFL history to accmplish the feat.

BROWN'S STEELERS NOTES

The sixth-year receiver - WR Antonio Brown - has caught 10 passes or more in 10 games of his NFL career, all with the Steelers, the most double-digit reception games in team history:

Rk. STEELER, YEARS	MOST DOUBLE-DIGIT CATCH GAMES: STEELERS HISTORY
1. Antonio Brown, 2010-15	10
2. Hines Ward, 1998-2011	7
T3. Heath Miller, 2005-15	3
Yancey Thigpen, 1992-97	3

Brown's nine 100-yard receiving games in 2015 set a singleseason team record, surpassing his previous 2014 record of eight:

<u>Rk.</u>	STEELER, YEARS	MOST 100-REC. YARD GAMES INASEASON: STEELERS HISTORY
1.	Antonio Brown, 2015	9
2.	Antonio Brown, 2014	8
T3.	Mike Wallace, 2010	7
	John Stallworth, 1984	7
T5.	Yancey Thigpen, 1997	6
	Buddy Dial, 1963	6

His 25 100-receiving yard games place Brown tied for second in the category in Steelers history:

	MOST 100-REC. YARD GAMES
Rk. STEELER, YEARS	IN STEELERS HISTORY
1. Hines Ward, 1998-2011	29
T2. Antonio Brown, 2010-15	25
John Stallworth, 1974-87	25

Brown has caught two touchdown catches in nine games in his NFL career, all with Pittsburgh, tied as the third-most multi-touchdown catch games in Steelers history:

Rk. STEELER, YEARS	MOST MULTI-TOUCHDOWN GAMES: STEELERS HISTORY
1. Buddy Dial, 1959-63	15
2. Lynn Swann, 1974-82	10
T3. Antonio Brown, 2010-15	9
John Stallworth, 1974-87	9
T5. Louis Lipps, 1984-91	7
Roy Jefferson, 1965-69	7

Since 2014, Brown has caught 23 touchdown passes - the most by a Steeler in back-to-back seasons - and joining Hines Ward as the only players with 10 or more touchdown receptions in consecutive years:

		MOST TOUCHDOWN CATCHES
<u>Rk.</u>	STEELER, YEARS	IN BACK-TO-BACK SEASONS
1.	Antonio Brown, 2014-15	23
2.	Hines Ward, 2002-03	22

BROWN NUMBER TO NOTE

180

WR Antonio Brown became the first player in NFL history to record four 180-yard receiving games in a season in 2015 (195: Sept. 20, vs. San Francisco, 284: Nov. 8 vs. Oakland, 189: Dec. 20 vs. Denver and 187: Jan. 3 at Cleveland).

www.steelers.com

BROWN SINCE '10

WR Antonio Brown has recorded four 1,000-receiving yard campaigns (2011 and '13-15) and three consecutive 110-reception seasons from 2013-15 since entering the NFL in 2010.

He has totaled 526 catches and 7,093 receiving yards which are third-most among all NFL players since 2010:

NFL RECEPTION LEADERS: 2010-CURRENT

<u>Rk.</u>	PLAYER, TEAM	<u>GP</u>	REC.
1.	Brandon Marshall, MIA-CHI-NYJ	91	555
2.	Calvin Johnson, DET	90	538
3.	Antonio Brown, PIT	86	526

NFL RECEIVING YARDS LEADERS: 2010-CURRENT

<u>Rk.</u>	PLAYER, TEAM	REC.	YARDS
1.	Calvin Johnson, DET	538	8,548
2.	Brandon Marshall, MIA-CHI-NYJ	555	7,254
3.	Antonio Brown, PIT	526	7.093

BROWN SINCE '10: AFC VS. NFC

WR Antonio Brown Brown has also seen success when facing members of the opposing conference in the NFC since entering the NFL. In 22 games against NFC teams since entering the NFL in 2010, Brown has 140 receptions for 1,856 yards and 12 touchdowns. His 140 catches are tops and his 1,856 receiving yards are second among AFC players against NFC teams since 2010:

AFC RECEPTION LEADERS VS. NFC: 2010-CURRENT

<u>Rk.</u> 1.	PLAYER, TEAM Antonio Brown, PIT	<u>GP</u> 22	<u>REC.</u> 140
2.	Demaryius Thomas, DEN	21	135
T3.	Antonio Gates, SD	21	119
	Wes Welker, NE-DEN	20	119

AFC RECEIVING YARDS LEADERS VS. NFC: 2010-CURRENT

<u>Rk.</u>	PLAYER, TEAM	REC.	YARDS
1.	Demaryius Thomas, DEN	135	2,022
2.	Antonio Brown, PIT	140	1,856
3.	Andre Johnson, HOU-IND	117	1,707

BROWN AT THE TOP IN FIRST SIX

WR Antonio Brown Brown has caught 526 receptions in his first six years in the NFL (2010-15) - the most by any player in their first six seasons in NFL history:

NFL RECEPTION LEADERS: FIRST SIX YEARS OF A CAREER

<u>Rk.</u>	PLAYER, YEARS	RECEPTIONS
1.	Antonio Brown, 2010-15	526
2.	Randy Moss, 1998-2003	525
3.	Larry Fitzgerald, 2004-09	523

Brown recorded 59 games with at least five catches and 50 receiving yards in his first six years in the NFL, tying as the most such games in a player's first six seasons in NFL history:

MOST FIVE CATCH AND 50-YARD GAMES IN FIRST SIX YEARS OF A CAREER: NFL HISTORY

<u>Rk.</u>	PLAYER, YEARS	5/50 GAMES	
T1.	Antonio Brown, 2010-15	59	
	Torry Holt, 1999-2004	59	
3.	Randy Moss, 1998-2003	56	

UNFORGETTABLE SIX

WR Antonio Brown worked his way from a sixth-round draft pick to a three-time team MVP and four-time Pro Bowler in his first six seasons.

He has registered the most receptions by a Steelers' receiver in their first four, five and six regular and seasons:

	RECEPTIONS IN			
<u>Rk.</u>	STEELER, YEARS	FIRST SIX YEARS	<u>GP</u>	<u>GS</u>
1.	Antonio Brown (2010-1	5) 526	86	59
2.	Hines Ward (1998-2003)	425	96	77
5.	Heath Miller (2005-10)	286	92	91
4.	Plaxico Burress (2000-04	.) 261	71	67
5.	Louis Lipps (1984-89)	253	79	70

Brown's 5,259 receiving yards were the most receiving yards by a Steelers' receiver in their first five regular seasons and his 7,093 are the most by a Steeler in their first six seasons:

Rk. STEELER, YEARS FIRST SIX YEARS 1. Antonio Brown (2010-15) 7,093 2. Hines Ward (1998-03) 5,051 3. Buddy Dial (1959-63) 4,723 4. Louis Lipps (1984-89) 4,665 5. Plaxico Burress (2000-04) 4,164

Brown totaled 7,755 all-purpose yards - the most by a Steeler in their first five regular seasons (2010-13). His 9,911 are tops by a Steeler through their first six seasons:

ALL-PURPOSE YARDS IN

<u>Rk.</u>	STEELER, YEARS	<u>FIRST SIX YEARS</u>
1.	Antonio Brown (2010-15)	9,911
2.	Franco Harris (1972-77)	7,399
3.	Louis Lipps (1984-89)	6,510
4.	Lynn Chandnois (1950-55)	6,498
5.	Willie Parker (2004-09)	6,075

ALL AROUND BROWN

WR **Antonio Brown** has been a valuable asset to the team's offensive and special teams efforts. In Week 13 vs. Indianapolis in 2015, Brown returned a punt for a 71-yard touchdown, his fourth punt return for a touchdown to tie a Steelers record:

STEELERS ALL-TIME PUNT RETURN FOR TOUCHDOWNS

RK. STEELER, YEARS	PR IDS
T1. Antonio Brown, 2010-15	4
Antwaan Randle El, 2002-05, '10	4
T3. Louis Lipps, 1984-91	3
Ray Mathews, 1951-59	3

Brown also ranks third in team history with 1,558 punt return yards:

STEELERS ALL-TIME PUNT RETURN YARDS

<u> </u>	<u>. STEELER, YEARS</u> CA	KEER PR YARDS	PR IDS
1.	Rod Woodson, 1987-96	2,362	2
2.	Antwaan Randle El, 2002-05,	'10 1,650	4
3.	Antonio Brown, 2010-15	1,558	4
4.	Theo Bell, 1976, 1978-80	1,259	0
5.	Louis Lipps, 1984-91	1,212	3

Along with four punts returned for touchdowns, Brown has one kickoff returned to the end zone in his career. He is the sixth player in NFL history - the first Steeler - to have 35 career touchdown catches and five returns for touchdowns.

BRYANT'S '15 CAMPAIGN

WR Martavis Bryant producd single-season career highs of 50 catches and 765 receiving yards, to go along with seven touchdowns (6 receiving and 1 rushing) in 11 games in 2015.

His 15.3 yards per catch average was ninth-best in the AFC in 2015:

AFC YARDS PER CATCH LEADERS - 2015

<u>Rk.</u>	PLAYER, TEAM	REC.	YARDS	AVG.
T6.	Rob Gronkowski, NE	72	1,176	16.3
	T.Y. Hilton, IND	69	1,124	16.3
7.	Allen Hurns, JAC	64	1,031	16.1
8.	Rishard Matthews, MIA	43	662	15.4
9.	Martavis Bryant, PIT	50	765	15.3
10.	A.J. Green, CIN	86	1,297	15.1

Bryant's 2015 highlights are below:

- Led the team in his 2015 debut in Week 6 with six receptions for 137 receiving yards and 2 touchdowns. His 137 receiving yards were the second-most in a single-game in his career (143, Nov. 9, 2014 at N.Y. Jets) and his two touchdown catches marked his third career multi-touchdown game in the regular season.
- Contributed three catches for 45 yards, including a 19-yard touchdown catch in Week 7 at Kansas City.
- Added his fourth touchdown of the season in Week 9 vs.
 Oakland, on a 14-yard catch and run, and finished the game with three catches for 31 yards.
- Tallied a career high 178 receiving yards on six catches and added a touchdown in Week 10 vs. Cleveland.
- At Seattle in Week 12, caught five passes for 69 yards and added an 11-yard rushing touchdown – the first rushing touchdown of his NFL career - the first Steelers wide receiver since 2004 to score a rushing touchdown (Hines Ward, Nov. 7 vs. Philadelphia). His rushing touchdown Increased his career total to 14 (13 receiving / 1 rushing) in his first 16 NFL games, setting a Steelers record for the most offensive (rushing and receiving) scores in a player's first 16 games (13, Louis Lipps, 1984-85).
- Caught four passes for 114 yards, including a 68-yard touchdown in Week 13 vs. Indianapolis, increasing his career touchdown total to 15 (14 receiving / 1 rushing) in his first 17 career games. Was his fifth 100-yard game in his NFL career (third of 2015) and matched a career-long scoring streak of four games.
- With 14 touchdown catches in his NFL career, Bryant is the 10th player in Steelers history to have 10 or more touchdown catches in his first two seasons with the team.
- Hauled in seven catches for 49 yards in Week 14 at Cincinnati, and set a single-game career-high with seven receptions, surpassing his previous single-game best of six (Oct. 18, 2015 vs. Arizona).
- Set a single-game career-high with 10 receptions in Week 15 vs. Denver, surpassing his previous single-game best of seven (Dec. 13, 2015 at Cincinnati).

BRYANT'S AVERAGE NEAR THE TOP

Since entering the NFL in 2014, **WR Martavis Bryant** has caught 76 passes for 1,314 yards to give him a 17.3 yards per catch average - tied as the third best average among all NFL players in the past two seasons:

NFL	NFL YARDS PER CATCH LEADERS: 2014 - CURRENT					
<u>Rk.</u>	PLAYER, TEAM	REC.	YARDS	AVG.		
1.	DeSean Jackson, WAS	86	1,697	19.7		
2.	Torrey Smith, BAL-SF	82	1,430	17.4		
T3.	Martavis Bryant, PIT	76	1,314	17.3		
	Malcom Floyd, SD	82	1,417	17.3		
5.	Michael Floyd, ARI	99	1,690	17.1		

His 17.3 yards per catch average ranks eighth in Steelers history among players with 50 or more receptions during their tenure with the organization:

STEELERS ALL-TIME YARDS PER CATCH LEADERS (Minimum 50 Receptions)

<u>Rk.</u>	STEELER, YEARS	<u>REC.</u>	<u>YARDS</u>	<u>AVG.</u>
5.	Jim Smith,1977-82	110	2,075	18.9
6.	Ron Shanklin, 1970-74	166	3,047	18.4
7.	Weggie Thompson, 1984-89	79	1,377	17.4
8.	Martavis Bryant, 2014-15	76	1,314	17.3
9.	Mike Wallace, 2009-12	235	4,042	17.2
10.	Ray Mathews, 1951-59	230	3,919	17.0

BRYANT'S TOUCHDOWN CATCHES

WR Martavis Bryant caught 14 touchdown passes over the last two seasons, his first two in the NFL and with the Steelers, to mark the fourth most touchdown receptions by a Steeler in their first two years with the franchise:

MOST TOUCHDOWN CATCHES

<u>кк.</u>	PLAYER, YEARS BY A STEE	LER IN FIRST 2 SEASONS
1.	Louis Lipps, 1984-85	21
2.	Mike Wallace, 2009-10	16
3.	Buddy Dial, 1959-60	15
4.	Martavis Bryant, 2014-15	14
T5.	Eric Green, 1990-91	13
	Lynn Swann, 1974-75	13

MILLER TIME

TE Heath Miller has been a consistent performer for the Steelers since joining the team as a first-round draft selection in 2005. The 11th-year veteran caught 60 passes for 535 yards and two touchdowns in 2015.

Miller is the team's all-time leader at tight end for career receptions (592), receiving yards (6,569) and receiving touchdowns (45) while ranking second among all Steelers in receptions and fourth in receiving yards and touchdown catches:

STEELERS ALL-TIME RECEPTION LEADERS

<u>Rk.</u>	STEELER, YEARS	REC.	YARDS	<u>TDs</u>
1.	Hines Ward, 1998-2011	1,000	12,083	85
2.	Heath Miller, 2005-15	592	6,569	45
3.	John Stallworth, 1974-87	537	8,723	63

STEELERS ALL-TIME RECEIVING YARDAGE LEADERS

<u>Rk.</u>	STEELER, YEARS	REC.	YARDS
1.	Hines Ward, 1998-2011	1,000	12,083
2.	John Stallworth, 1974-87	537	8,723
3.	Antonio Brown, 2010-15	526	7,093
4.	Heath Miller, 2005-15	592	6,569
5.	Louis Lipps, 1984-91	358	6,018

STEELERS ALL-TIME RECEIVING TOUCHDOWN LEADERS

<u>Rk.</u>	STEELER, YEARS	REC.	YARDS	<u>TDs</u>
1.	Hines Ward, 1998-2011	1,000	12,083	85
2.	John Stallworth, 1974-87	537	8,723	63
3.	Lynn Swann, 1974-82	336	5,462	51
4.	Heath Miller, 2005-15	592	6,569	45
5.	Buddy Dial, 1959-65	219	4,723	42

Miller ranks sixth on the team's all-time scrimmage yards chart with 6,577:

STEELERS ALL-TIME SRIMMAGE YARDAGE LEADERS

<u>Rk.</u>	STEELER, YEARS RI	<u>JSH YDS/REC YDS</u>	SCRMG. YARD
4.	John Stallworth, 1974-87	111 / 8,723	8,834
5.	Antonio Brown, 2010-15	110 / 7,093	7,203
6.	Heath Miller, 2005-15	8 / 6,569	6,577
7.	Louis Lipps, 1984-91	388 / 6,018	6,406
8.	Willie Parker, 2004-09	5,378 / 697	6,075
9.	Lynn Swann, 1974-82	72 / 5,462	5,534
10.	Dick Hoak, 1961-70	3,965 / 1,452	5,417

MILLER IN 2015

The 11-year veteran, **TE Heath Miller**, led all receivers with a game-high 10 catches for 66 yards in Week 14 at Cincinnati. His 10 catched marked the third 10-catch game of his NFL career to tie him with Yancey Thigpen for the third-most double-digit catch performances in team history.

Miller led the Steelers with 10 receptions for 105 receiving yards in Week 8 vs. Cincinnati. His 10 catches matched a single-game career-high for Miller (Sept. 28, 2014) and his 105 yards marked the fourth 100-yard game of his NFL career.

On Kickoff Weekend game at New England - he moved into second on the team's all-time receptions chart with his sixth grab.

He added two catches for 15 yards and a touchdown in the team's Week 2 home opener vs. San Francisco and two grabs for 17 yards in Week 3. Miller caught one pass for a three-yard gain in Week 4, contributed three receptions for 46 yards in Week 5 at San Diego and added one catch for five yards in Week 5 vs. Arizona.

AMONG ACTIVE TIGHT ENDS

Among active NFL tight ends, **TE Heath Miller**'s 592 receptions, 6,569 receiving yards and 346 first downs rank him third at the positional group and is seventh with 45 touchdown catches:

ACTIVE NFL TIGHT END RECEPTION LEADERS

<u>Rk.</u>	PLAYER, TEAM	REC.	YARDS	<u>TDs</u>
1.	Jason Witten, DAL	1,020	11,215	60
2.	Antonio Gates, SD	844	10,644	104
3.	Heath Miller, PIT	592	6.569	45

ACTIVE NFL TIGHT END RECEIVING YARDAGE LEADERS

<u>Rk.</u>	PLAYER, TEAM	REC.	YARDS
1.	Jason Witten, DAL	1,020	11,215
2.	Antonio Gates, SD	844	10,644
3.	Heath Miller, PIT	592	6,569

ACTIVE NFL TIGHT END 1ST DOWN LEADERS

<u>Rk.</u>	<u>PLAYER, TEAM</u>	REC.	<u>YARDS</u>	<u>1ST DWN</u>
1.	Antonio Gates, SD	844	10,644	582
2.	Jason Witten, DAL	1,020	11,215	573
3.	Heath Miller, PIT	592	6,569	346

Miller is one of seven active NFL tight ends to have reached 40 receiving touchdowns:

ACTIVE NFL TIGHT END TOUCHDOWN LEADERS

<u>Rk.</u>	PLAYER, TEAM	REC.	YARDS	<u>TDs</u>
1.	Antonio Gates, SD	844	10,644	104
2.	Rob Gronkowski, NE	380	5,555	65
3.	Jason Witten, DAL	1,020	11,215	60
4.	Vernon Davis, SF-DEN	461	5,841	55
5.	Jimmy Graham, NO-SEA	434	5,357	53
6.	Greg Olsen, CHI-CAR	542	6,292	49
7.	Heath Miller, PIT	592	6,569	45

MILLER BY THE NUMBERS

10.0-PLUS

In each of his first 10 years of his career (2005-14) Miller averaged at least 10.0 yards per catch or better each season.

40

Miller is one of 10 players in team history with 40 career touchdowns and one of five with 40 career receiving scores.

53

Number of regular season games Miller has eclipsed 50 receiving yards - the third-most such games by an active NFL tight end (Antonio Gates: 109 and Jason Witten: 103).

110

Number of consecutive games Miller caught at least one pass in which he played, 11/20/08 vs. Cincinnati-10/18/05 vs. Arizona).

172-of-180

The tight end has hauled in at least one reception in 172-of-180 career games played, including the postseason.

500

Miller has recorded eight consecutive seasons (2007-15) of 500 receiving yards, joining Hines Ward (1999-2010, 12) to have such a streak.

WILLIAMS IN BLACK AND GOLD

RB DeAngelo Williams led the Steelers with 907 rushing yards on 200 carries (4.5 average) and 11 rushing touchdowns in 2015, to go along with 40 catches for 367 yards, for 1,274 yards from scrimmage - the fourth 1,000 scrimmage yard season in his NFL career.

His 11 rushing touchdowns tied for the most in the NFL in 2015 and were the second-most in his NFL career (2008: 18):

2015 NFL RUSHING TOUCHDOWN LEADERS

<u>Rk.</u>	PLAYER, TEAM	RUSH-YARDS	<u>TDS</u>
T1.	DeAngelo Williams, PIT	200-907	11
	Devonta Freeman, ATL	264-1,061	11
	Jeremy Hill, CIN	223-794	11
	Adrian Peterson, MIN	327-1,485	11
T5.	Todd Gurley, STL	229-1,108	10
	Cam Newton, CAR	132-636	10

Williams' 1,274 yards from scrimmage ranked ninth among NFL running backs in 2015:

2015 NFL RUNNING BACK SRIMMAGE YARDAGE LEADERS RK. PLAYER. TEAM RUSH YDS/REC YDS SCRMG. YARDS

1717		KOOII IDONKEO IDO	OUNTION TAILD
5.	Latavius Murray, OAI	K 1,066 / 232	1,298
6.	Todd Gurley, STL	1,106 / 188	1,294
T7.	Matt Forte, CHI	898 / 389	1,287
	Chris Ivory, NYJ	1,070 / 217	1,287
9.	DeAngelo Williams,	PIT 907 / 367	1,274
10.	Lamar Miller, MIA	872 / 397	1,269

WILLIAMS IN SECOND HALF OF 2015

In the second half of the 2015 season, Games 9-16, **RB DeAngelo Williams** led the NFL with eight rushing touchdowns, was third with 897 yards from scrimmage and his 597 rushing yards ranked fourth-most:

2015 NFL RUSHING TOUCHDOWN LEADERS -GAMES 9-16

<u>Rk.</u>	PLAYER, TEAM R	USH-YARDS	<u>TDS</u>
1.	DeAngelo Williams, PIT	137-597	8
2.	Adrian Peterson, MIN	158-727	7
T3.	Todd Gurley, STL	111-444	6
	Jeremy Hill, CIN	119-450	6

2015 NFL SRIMMAGE YARDAGE LEADERS -GAMES 9-16

<u>Rk.</u>	PLAYER, TEAM	RUSH YDS/REC YDS	SCRMG. YARDS
1.	Antonio Brown, PIT	22 / 1,116	1,138
2.	Julio Jones, ATL	0 / 979	979
3.	DeAngelo Williams,	, PIT 597 / 300	897

2015 NFL RUSHING YARDS LEADERS - GAMES 9-16

<u>Rk.</u>	PLAYER, TEAM	RUSH-YARDS	<u>AVG.</u>
1.	Doug Martin, TB	145-759	5.23
2.	Adrian Peterson, MIN	158-727	4.60
3.	Darren McFadden, DAL	126-627	4.98
4.	DeAngelo Williams, Pl	Г 137-597	4.36
5.	Rashad Jennings, NYG	114-547	4.80

WILLIAMS 2015 HIGHLIGHTS

RB DeAngelo Williams was a key veteran free agent acquisition for the Steelers in 2015.

Below is a look at his accomplishments with Pittsburgh in 2015:

- Tied a franchise single-game record with three rushing touchdowns in Week 2 and finished with 92 yards from scrimmage (75 rushing and 15 receiving).
- Led all AFC rushers with 204 yards (second in the NFL) and the NFL with three rushing touchdowns in Weeks 1-2.
- In Week 8 vs. Cincinnati, led all players with 110 yards from scrimmage 71 rushing yards on nine carries (7.9 average) and 39 receiving yards on four catches. Recorded a season-long 55-yard rush in the third quarter, the longest of his career since Dec. 30, 2012 (65 yards).
- Registered game highs in carries (27), rushing yards (170) and rushing touchdowns (2) in Week 9 vs. Oakland and added 55 receiving yards on two catches to establish a new career high of 225 yards from scrimmage. His 170 rushing yards marked the 20th 100-yard rushing game of his NFL career and his first touchdown was the 50th of his NFL career.
- Generated 117 yards from scrimmage (88 receiving yards on seven catches and 29 rushing yards on eight carries) his fourth game in 2015 with at least 100 scrimmage yards in Week 12 at Seattle. Scored his sixth rushing touchdown and his 88 receiving yards yards marked his 10th career regular-season game with at least 50 receiving yards and the second-most in his NFL career (101, Dec. 4, 2006).
- Led all players with 165 yards from scrimmage, including a game-high 134 rushing yards on 26 carries, and added 31 receiving yards on five catches in Week 13 vs. Indianapolis. It was his 21st 100-yard rushing game of his career and third of the season. His 165 scrimmage yards marked his fifth game in 2015 with over 100 to mark the fourth season in his NFL career with five 100-yard from scrimmage games and first since 2013 (2008: 8, 2009: 7 and 2013: 5).
- Led all rushers with 76 yards on 23 carries and two touchdowns

 his third multi-rushing touchdown game of the season and
 14th of his NFL career at Cincinnati in Week 14, along with two catches for 15 yards. Increased his career total to 61 touchdowns
 (54 rushing / 7 receiving) to become the eighth active NFL running back with 60 career touchdowns.
- Totaled 56 yards from scrimmage, 26 rushing yards on 14 carries with a touchdown, and five catches for 30 yards in Week 15 vs. Denver. Scored the team's first points of the game on a two-yard touchdown run in the first quarter. The touchdown run was his ninth rushing touchdown of 2015, the second-most in a season in his NFL career (2008: 18).
- Rushed for 100 yards on 17 carries and had 53 receiving yards on six receptions in Week 16 at Baltimore to mark the second game in his NFL career and of the 2015 season with at least 100 rushing and 50 receiving yards (Nov. 8, 2015 vs. Oakland). Produced his fourth multi-rushing touchdown game of the season and 15th of his NFL career with two rushing touchdowns. Registered 100 yards from scrimmage for the sixth time in 2015 to mark the third season in his NFL career with six 100-yard from scrimmage games and first since 2009 (2008: 8 and 2009: 7).

WILLIAMS: 1,000 + 10

1,000 + 10

RB DeAngelo Williams was the only player in the AFC - one of four in the NFL - to register 1,000 yards from scrimmage and 10 or more rushing touchdowns in 2015 - tallying 1,274 and 11.

RINGING THE BELL IN 2015

RB Le'Veon Bell led the Steelers' offensive attack in five consecutive games - Weeks 3-8 in 2015, recoriding 692 yards from scrimmage (556 rushing / 136 receiving) and three rushing sscores, before being placed on Reserve/Injured.

Bell tallied 132 yards (62 rushing and 70 receiving) in Week 3 at St. Louis, 150 (129 rushing and 21 receiving) in Week 4 vs. Batlimore, 127 (111 rushing and 16 receiving) in Week 5 at San Diego, 88 rushing yards in Week 6 vs. Arizona and 137 (121 rushing and 16 receiving) in Week 7 at Kansas City.

He scored the team's game-winning touchdown as time expired at the Chargers on Oct. 12, while eclipsing 100 rushing yards in back-to-back games for the first time in hsi NFL career.

Despite missing the first two games of the 2015 season, Bell ranked in the Top 10 in the NFL in Weeks 1-8 in:

• Rushes of 20+ Yards: 8 (1st)

100+Yard Rushing Games: 3 (T-4th)
Rushes for First Downs: 27 (5th)

Rushing Yards: 556 (7th)

2015 RUSHING YARDAGE LEADERS: WEEKS 1-8

<u>Rk.</u>	<u>PLAYER</u>	<u>RUSH</u>	YARDS
6.	Justin Forsett, BAL	133	562
7.	Le'Veon Bell, PIT	113	556
8.	Matt Forte, CHI	136	548
9.	Latavius Murray, OAK	115	534
10.	Mark Ingram, NO	118	530

BELL AMONG STEELERS BEST IN THREE

RB Le'Veon Bell set a Steelers franchise record for the most yards from scrimmage by a rookie with 1,259 in 2013 - becoming the third rookie in team history to eclipse 1,000 yards from scrimmage.

His 860 rushing yards in his freshman campaign were the secondmost and his eight rushing touchdowns tied for the second-most by a Steelers rookie.

Combined with his 1,361 rushing yards in 2014 and 556 yards on the ground in 2015, Bell ranks second in team history in rushing yards in a player's first three seasons in the NFL with the Steelers:

RUSHING YARDS IN Rk. STEELER FIRST THREE YEARS 1. Willie Parker (2004-06) 2,882 2. Le'Veon Bell (2013-15) 2,777 3. Franco Harris (1972-74) 2,759 4. Rashard Mendenhall (2008-10) 2,439 5. Barry Foster (1990-92) 2,381

His 2,777 rushing yards are the third-most by a Steelers in his first three seaons with the team:

		RUSHING YARDS IN
<u>Rk.</u>	STEELER	FIRST THREE YEARS
1.	Jerome Bettis (1996-98)	4,281
2.	Willie Parker (2004-06)	2,882
3.	Le'Veon Bell (2013-15)	2,777
4.	Franco Harris (1972-74)	2,759
5.	John Henry Johnson (1960-6	62) 2,549

Combined with his 2,215 yards from scrimmage in 2014, Bell has set a team record for the most yards from scrimmage in a player's first three seasons in the NFL with the Steelers with 4,166.

SCRIMMAGE YARDS IN FIRST THREE YEARS

1.	Le'Veon Bell (2013-15)	4,166
2.	Mike Wallace (2009-11)	3,350
	Willie Parker (2004-06)	3,338
www.steelers.com		

BELL SINCE '13

RB Le'Veon Bell's 1,259 yards from scrimmage paced the Steelers' offense in 2013 and set a franchise rookie record. His output marked the second-best production among the NFL's rookie class last season.

Bell finished second in the NFL with 2,215 yards from scrimmage in 2014.

Since entering the NFL in 2013, the third year back has totaled 4,166 yards from scrimmage - the sixth-most in the NFL over the span:

SRIMMAGE YARDAGE LEADERS: 2013 - CURRENT

<u>Rk.</u>	PLAYER RUSH YDS/REC YDS	SCRMG. YARDS
1.	Antonio Brown, PIT 45 / 5,031	5,076
2.	Matt Forte, CHI 3,275 / 1,791	5,066
3.	LeSean McCoy, PHI-BUF 3,821 / 986	4,807
4.	DeMarco Murray, DAL-PHI 3,668 / 1,088	4,756
5.	Demaryius Thomas, DEN 0 / 4,353	4,353
6.	Le'Veon Bell, PIT 2,777 / 1,389	4,166

Since entering the NFL in 2013, Bell has recorded 21 games with 100 yards from scrimmage or more.

He is one of seven players to have 20 such games over the past three seasons:

MOST 100-YARD SCRIMMAGE GAMES: 2013-CURRENT

<u>Rk.</u>	<u>PLAYER</u>	100-YARD GAMES
T1.	Matt Forte, CHI	28
	LeSean McCoy, PHI-BUF	28
3.	DeMarco Murray, DAL-PHI	24
T4.	Antonio Brown, PIT	23
	Jamaal Charles, KC	23
6.	Le'Veon Bell, PIT	21
7.	Demaryius Thomas, DEN	20

NOVEM-BELL

Since entering the NFL in 2013, **RB Le'veon Bell** has totaled 1,218 yards from scrimmage in the month of November - the fifthmost yards in November games over the last three seasons:

MOST YARDS FROM SCRIMMAGE IN GAMES PLAYED IN NOVEMBER: 2013 - CURRENT

<u>Rk.</u>	<u>PLAYER</u>	SCRIMMAGE YARDS
1.	LeSean McCoy, PHII-BUF	1,429
2.	Antonio Brown, PIT	1,406
3.	Eddie Lacy, GB	1,266
4.	DeMarco Murray, DAL-PHI	1,251
5.	Le'Veon Bell, PIT	1,218

UNDER THE MONDAY NIGHT LIGHTS

RB Le'Veon Bell tied Barry Sanders for the most yards from scrimmage in a player's first three Monday Night Football games with 494 after Week 5's 127-yard game.

MOST YARDS FROM SCRIMMAGE IN A PLAYER'S FIRST THREE MONDAY NIGHT FOOTBALL GAMES

	TINOT TIMEE MONDAL MOTH TOOTBALL OAMED		
<u>Rk.</u>	<u>PLAYER</u>	SCRIMMAGE YARDS	
T1.	Le'Veon Bell, PIT	494	
	Barry Sanders, DET	494	
3.	Eric Dickerson, L.A. Rams	491	

WHEATON IN THE MIX

WR Markus Wheaton caught 44 passes for 749 yards, along with a single-season career high five touchdown catches in 2015. His 17.0 yards per catch average on the season ranked seventh-best in the NFL (minimum 2 catches per game):

NFL YARDS PER CATCH LEADERS - 2015

<u>Rk.</u>	PLAYER, TEAM	REC.	YARDS	AVG.
1.	Torrey Smith, SF	33	663	20.1
2.	Kenny Britt, TEN	36	681	18.9
3.	James Jones, GB	50	890	17.8
T4.	Allen Robinson, JAC	80	1,400	17.5
	Sammy Watkins, BUF	60	1,047	17.5
6.	Dorial Green-Beckham, TEN	32	549	17.2
7.	Markus Wheaton, PIT	44	749	17.0
8.	Ted Ginn, Jr., CAR	44	739	16.8
9.	Vincent Jackson, TB	33	543	16.5
T10	. Four Players Tied			16.3

Below is a snapshot of Wheaton's 2015 moments:

- In Week 1 vs. New England, Wheaton caught a then personal 2015 single-game high three catches for 55 yards, and added an individual 2015 single-game best of 67 yards on two catches in Week 2.
- Sparked Pittsburgh's offense a 72-yard touchdown catch that tied Week 5's game at San Diego up at 17-17 on Monday Night Football. The 72-yard touchdown reception established a new career-long for the third-year receiver.
- In Week 13 vs. Indianapolis, hauled in three passes for 50 yards and a touchdown.
- Caught four passes for 65 yards in Week 14 at Cincinnati, including a team-long reception for 31 yards.
- Caught an eight-yard touchdown pass from QB Ben Roethlisberger in the fourth quarter of Week 17's game at Cleveland, increasing his 2015 single-season career high to five.

WHEATON'S CAREER DAY

WR Markus Wheaton led all players with single-game career-highs of nine receptions and 201 receiving yards in Week 12 at Seattle in 2015. He became the sixth player in Steelers history to reach 200 receiving yards in a single game and the second player to register 200 yards vs. Seattle in NFL history (245 Wes Chandler, Sept. 15, 1985).

His 201 receiving yards marked the most by any player in CenturyLink Field history since the stadium opened in 2002 (186, Anguan Boldin, Nov. 16, 2008).

In the third quarter, Wheaton scored on a 69-yard catch-and-run touchdown, his second touchdown catch of 2015 to match a single-season career-high (2 in 2014).

Wheaton caught five passes for 103 receiving yards in the first half. His five catches tied as the most in any half in his NFL career, third occasion, and his 103 yards are a career-high for any half (72, Oct. 12, 2015 at San Diego).

JONES' DEBUT FOR THE AGES

QB Landry Jones led the Steelers to a 25-13 come-from-behind victory in Week 6 vs. Arizona in 2015 after entering the game and seeing regular-season action for the first time in his NFL career. In the game, Jones:

- Completed 8-of-12 passes for 168 yards with two touchdowns for a passer rating of 149.3.
- He connected with WR Martavis Bryant for both touchdowns, one coming from eight yards and the other from 88 yards.
 The 88-yard touchdown is tied for the eighth-longest pass play in team history.
- His 149.3 passer rating is the second-highest for an NFL quarterback in their first career game (min. 10 attempts) behind only Tennessee's Marcus Mariota's 158.3 in 2015.

Jones made his first career NFL start in Week 7 at Kansas City in 2015, and completed 16-of-29 passing for 209 yards with a touchdown.

In Week 9 vs. Oakland in 2015, Jones entered the game in relief of injured **QB Ben Roethlisberger** in the fourth quarter and completed 4-of-6 passes for 79 yards, including a 57-yarder to **WR Antonio Brown** to set up the game-winning field goal.

Jones made his first career home start in the regular season in Week 10 vs. Cleveland in 2015 and completed 3-of-4 passes for 23 yards before leaving the game in the first quarter due to injury.

He became the eighth Steelers quarterback in the Super Bowl era to earn a win in his first career home start. (Dennis Dixon: Sept. 12, 2010 vs. Atlanta, Charlie Batch: Nov. 13, 2005 vs. Cleveland, Ben Roethlisberger: Oct. 3, 2004 vs. Cincinnati, Tommy Maddox: Oct. 21 2002 vs. Indianapolis, Steve Bono: Oct. 18, 1987 vs. Indianapolis, Mark Kruczek: Oct. 17, 1976 vs. Cincinnati and Joe Gilliam: Sept. 15, 1974 vs. Baltimore).

VICK LEADS TEAM TO COMEBACK

QB Mike Vick Vick led Pittsburgh to a fourth-quarter comeback and game-winning drive on Monday Night Football in Week 5 at San Diego in 2015 in the team's 24-20 win over the Chargers. He connected with **WR Markus Wheaton** for a 72-yard touchdown and finished the game with 203 passing yards on 13-of-26 passing with a touchdown and interception for a passer rating of 73.1.

The come-from-behind win marked Vick's 14th fourth-quarter comeback and 15th game-winning drive of his NFL career and first since Sept. 30, 2012 while with Philadelphia.

Vick made his first start with the Steelers in Week 4 vs. Baltimore due to an injury to **QB Ben Roethlisberger**. In his Pittsburgh starting debut, he completed 19-of-26 passes for 124 yards and a touchdown for a passer rating of 95.7

Vick joined the Steelers as a free agent on August 25 and is in his 15th NFL season after being selected with the first overall selection by the Atlanta Falcons in the 2001 NFL Draft and remained with the Falcons through 2006. He was signed by the Philadelphia Eagles in 2009 and spent five years with the Eagles before joining the New York Jets in 2014.

In his NFL career, Vick has appeared in 143 games (114 starts) and completed 1,807-of-3,217 passes for 22,464 yards with 133 touchdowns and added 6,109 rushing yards - the most rushing yards by an NFL quarterback in league history - and 36 rushing touchdowns on 873 rushing attempts. Vick, a four-time Pro Bowl selection, also earned NFL Comeback Player of the Year accolades in 2010.

HEYWARD EMERGES IN 2015

DE Cameron Heyward led the Steelers defense with 7.0 sacks in 2015, to go along with 54 tackles (39 solo) which tied for the most among the unit's defensive line. His 7.0 sacks in 2015 tied for eighth among AFC defensive ends:

AFC DEFENSIVE END SACK LEADERS - 2015

<u>Rk.</u>	PLAYER, TEAM	SACKS
1.	J.J. Watt, HOU	17.5
2.	Khalil Mack, OAK	15.0
3.	Carlos Dunlap, CIN	13.5
4.	Chandler Jones, NE	12.5
5.	Muhammed Wilkerson, NYJ	12.0
6.	Jabaal Sheard, NE	8.0
7.	Oliver Vernon, MIA	7.5
T8.	Cameron Heyward, PIT	7.0
	Two Others Tied	7.0

Below are some of Heyward's 2015 season highlights:

- Tallied his first in Week 2's home opener vs. San Francisco.
- Added his second sack of the year on a strip-sack against in Week 4.
- In Week 7, brought down Kansas City QB Alex Smith for his third sack.
- In the third quarter of Week 8's game vs. Cincinnati, Heyward blocked a Bengals' field goal attempt, the second block of his career, and the first by a Steeler since his block against the Bengals on Dec. 4, 2011.
- The fifth-year defensive end tallied his fourth sack of 2015 in Week 10 vs. Cleveland, which increased his career total to 19.
- Notched the 20th sack of his NFL career, fifth of 2015, when he brought down Seattle QB Russell Wilson for a loss of eight yards in the first quarter of Week 12's game. Was also credited with a blocked extra point on a Seattle attempt in the third quarter in Week 12 the first blocked PAT by a Steeler since Dec. 8, 2013 vs. Miami (Troy Polamalu).
- Recorded a sack in back-to-back games in Week 14 at Cincinnati and Week 15 vs. Denver, increasing his team-lead total to seven.

HEYWARD AMONG THE STEEL DL

Cameron Heyward became the seventh Steelers defensive lineman to reach 20 sacks with the team since sacks became an official statistic in 1982.

His 22.0 quarterback takedowns are the sixth-most by a Steelers defensive lineman since 1982:

STEELERS DEFENSIVE LINEMAN SACK LEADERS -SINCE 1982

<u>Rk.</u>	STEELER, YEARS	SACKS
1.	Keith Willis, 1982-91	59.0
2.	Aaron Smith, 1999-2011	44.0
3.	Brett Keisel, 2002-14	30.0
4.	Keith Gary, 1983-88	25.0
5.	Gerald Williams, 1986-94	24.5
6.	Cameron Heyward, 2011-15	22.0
7.	Kimo von Oelhoffen, 2000-05	20.5

Heyward has recorded five sacks or more in each of the previous three seasons (2013: 5.0, 2014: 7.5, 2015: 6.0) and joined Keith Willis (1983-86 and 1989-91) as the only Steelers defensive ends to record five sacks in three consecutive seasons since sacks became an official statistic in 1982.

HARRISON RETURNS

LB James Harrison, who announced his retirement on September 5, 2014 returned to the Steelers for a 12th season in the NFL in 2014 (11th with Pittsburgh: 2002, 2004-12 and 2013 with Cincinnati) and re-signed with the franchise on March 22, 2015.

Harrison recorded 5.0 sacks in 2015 - the eighth five-sack season of his NFL career - to go along with 40 tackles (27 solo), an interceptions, eight tackles for losses, four passes defensed and two forced fumbles.

Harrison posted his first sack of the 2015 season in Week 4, bringing down Ravens QB Joe Flacco and added a sack and forced fumble vs. Arizona in Week 6.

Against Indianapolis in Week 13, Harrison was credited with 3.0 sacks and a forced fumble - the sixth regular-season game of his career with three or more quarterback takedowns.

His multi-sack game vs. the Colts was his 18th with the Steelers, establishing a new team record, while increasing his sack totals to 74.5 with the Steelers and 76.5 in his NFL career.

His 74.5 quarterback takedowns are the second-most by a Steeler since sacks became an official statistic in 1982:

STEELERS SACK LEADERS SINCE 1982

<u>Rk.</u>	STEELER, YEARS	<u>SACKS</u>
1.	Jason Gildon, 1994-2003	77.0
2.	James Harrison, 2002-12, 2014-15	74.5
3.	Joey Porter, 1999-2006	60.0

Harrison's 18 multi-sack games as a Steeler are the most such games in team history since the statistic became official in 1982:

STEELERS MULTI-SACK GAMES SINCE 1982

<u>Rk.</u>	STEELER, YEARS	<u>SACKS</u>
T1.	James Harrison, 2002-12, 2014-15	18
	Jason Gildon, 1994-2003	17
3.	LaMarr Woodley, 2007-13	16

The linebacker also ranks second in team history for career forced fumbles, behind only Greg Lloyd (since 1987):

STEELERS FORCED FUMBLE LEADERS SINCE 1987

<u>Rk.</u>	STEELER, YEARS	FORCED FUMBLES
1.	Greg Lloyd, 1988-97	36
2.	James Harrison, 2002-12, 2014-15	30
3.	Jason Gildon, 1994-2003	18

BIG PLAY GAY

CB William Gay recorded 58 tackles (46 solo) to go along with two interceptions, a sack, seven tackles for losses and seven pass break-ups in 2015.

Gay picked off Cincinnati QB AJ McCarron and returned the ball 23 yards for a touchdown in Week 14's game. It marked Gay's fifth consecutive interception return for a touchdown, setting a new NFL record, and his fifth pick six with the Steelers, tying Rod Woodson for the most in team history:

MOST CONSECUTIVE INTERCEPTION-TOUCHDOWNS - NFL HISTORY

<u>Rk.</u>	PLAYER, YEARS	INT-TDs
1.	William Gay, 2013-15	5
T2.	Captain Munnerylyn, 2012-13	4
	Charles Tillman, 2012	4
	Tedy Bruschi, 2002-03	4

MOST INTERCEPTION-TOUCHDOWNS - STEELERS HISTORY

STEELER, YEARS	<u>INT-TDs</u>
William Gay, 2007-11, '13-15	5
Rod Woodson, 1987-96	5
Chad Scott, 1997-2004	4
Jack Butler, 1951-59	4
Five Steelers Tied	3
	William Gay, 2007-11, '13-15 Rod Woodson, 1987-96 Chad Scott, 1997-2004

With his fifth interception returned for a touchdown, Gay became the 10th active NFL defender with five pick sixes and increased his career total to 10 interceptions, eight as a Steeler.

MITCHELL'S TAKEAWAYS

S Mike Mitchell led the Steelers defense with three interceptions in 2015 and finished third on the unit with 80 tackles (58 solo).

Below are some of Mitchell's 2015 season highlights:

- Recorded his seventh career interception first as a Steeler in the team's end zone during the fourth quarter of Week 6's game vs. Arizona. Mitchell was also credited with a fumble recovery, on a forced fumble caused by LB James Harrison, his fourth career defensive fumble recovery, and first as a Steeler.
- Added his second interception of the season eighth of his NFL career - in Week 8 vs. Cincinnati, picking off Bengals' QB Andy Dalton.
- In Week 10 vs. Cleveland, picked off Cleveland QB Johnny Manziel to mark his third interception of the season and the ninth of his NFL career. He added five tackles, all solo, and two passes defensed.
- Recovered a fumble forced by S Will Allen in the first quarter vs. Denver in Week 15, his fifth defensive fumble recovery of his NFL career, and second of 2015 to match a single-season career high (2010: 2). Was one of four defenders to tie for the team-lead with six tackles.

DO-IT-TUITT

DE Stephon Tuitt set single-season career highs in sacks (6.5), tackles (54), quarterback hurries (11) and tackles for loss (8) in 2015.

Below is a look at Tuitt's highlights in 2015:

- Recorded a quarterback takedown in three straight games from Weeks 2-4 and added a sack in Week 10 vs. Cleveland.
- The second-year defensive end brought down Ravens QB Joe Flacco for a sack in Week 4. Combined with his takedown of Rams QB Nick Foles for a sack in Week 3 game at St. Louis and his first career multi-sack game of his career in Week 2, the Notre Dame product has posted the first sack streak in his NFL career.
- In Week 14 at Cincinnati, registered the first interception of his NFL career picking off Cincinnati QB Andy Dalton on 2nd-and-goal from the Steelers' four-yard line in the first quarter. He became the first Steelers defensive end with an interception since 2014 (Brett Keisel, Oct. 20 2014 vs. Houston) and the fifth Steelers defensive end to post an interception against Cincinnati, joining Keith Willis (Dec. 2, 1990), Ray Seals (Nov. 19, 1995), Orpheus Roye (Oct. 17, 1999) and Aaron Smith (Oct. 23, 2005).
- Sacked Cleveland QB Austin Davis twice in the fourth quarter, his first career multi-sack game, and extending his single-season career high with 6.5 in 2015.

BLAKE SET PERSONAL MARKS IN '15

CB Antwon Blake set single-season personal-bests in tackles (74), interceptions (2), passes defensed (11), sacks (1.0) and tackles for losses (5) in 2015.

Blake's 74 tackles ranked fifth on the defense.

Below are some of Blake's 2015 season highlights:

- Was one of two Steeler defenders with at least 10 tackles in the team's home-opener win vs. San Francisco, recording 10 stops, all solo.
- In Week 5 on Monday Night Football at San Diego, provided the Steelers with their first touchdown of the game, returning an interception 70 yards for a touchdown - the first pick six of his NFL career. His 70-yard INT-TD marked the longest pick six by a Steeler since DE Brett Keisel's 79-yard return for a touchdown in 2010 (Sept. 26 at Tampa Bay).
- Led the defense with 12 tackles (10 solo) in a Week 6 win vs. Arizona.
- Intercepted Cincinnati QB Andy Dalton in Week 8 to mark his second interception of the season and third of his NFL career.
- Registered the first sack of his NFL career in the second quarter at Cleveland in Week 17, bringing down QB Austin Davis.

TIMMONS' TIME IN 2015

LB Lawrence Timmons recorded a team-best 119 tackles (77 solo) in 2015 and totaled 10 or more stops in four games: Weeks 4, 7, 10 and 17. He added five sacks - the fourth five-sack season of his NFL career in 2015 - to go along with an interception, six passes defensed, eight quarterback hits and a forced fumble.

Below are some of Timmons' 2015 season highlights:

- Totaled 9 tackles (6 solo) along with a pass defensed vs. San Francisco in Week 2.
- Tied for the team-lead of 7 stops (2 solo) in Week 3 vs. St. Louis.
- Recorded 11 tackles (10 solo) in Week 4's game vs. Baltimore.
- Posted 9 stops (five solo) in Week 5 at San Diego.
- In Week 5 picked off Arizona QB Carson Palmer off of a tip by LB Vince Williams to mark the 10th interception of his NFL career, to go along with 6 tackles (4 solo) and a quarterback hurry.
- Led all defenders with a game-high 10 stops (7 solo) and shared a sack with **LB Ryan Shazier** in Week 7 at Kansas City.
- In Week 10 vs. Cleveland, brought down Johnny Manziel for a sack and added 10 tackles (7 solo) in the game.
- Tied for the team-lead with 6 tackles vs. Denver in Week 15 and sacked Denver QB Brock Osweiler, surpassing Chad Brown and Mike Merriweather (31.0) for the 10th-most sacks in franchise history (since sacks became an official stat in 1982).
- Led the defense with 10 tackles (7 solo), and added 1.5 sacks with a forced fumble. His strip-sack of Cleveland QB Austin Davis in the fourth quarter was recovered by LB Arthur Moats, increasing his 2015 sack total to 5.0. Surpassed Clark Haggans (32.5) or the ninth-most sacks by a Steeler since sacks became an official statistic in 1982.

TIMMONS ON THE SACK CHART

LB Lawrence Timmons increased his 2015 sack total to 5.0 in Week 17, after a 1.5 sack performance at Cleveland, increasing his career total to 33.0 quarterback sacks.

Timmons' 33.0 quarterback sacks are the ninth-most by a Steeler since sacks became an official statistic in 1982:

STEELERS SACK LEADERS SINCE 1982

<u>Rk.</u>	STEELER, YEARS		SACKS
6.	Greg Lloyd, 1988-97		53.5
7.	Aaron Smith, 1999-2011		44.0
8.	Kevin Greene, 1993-95		35.5
9.	Lawrence Timmons, 2007-15	33.0	
10.	Clark Haggans, 2000-07		32.5

TIMMONS' DIGITS

1-OF-4

Timmons became the fourth Steeler with 30 sacks and 10 interceptions in 2015, joining Joey Porter, Greg Lloyd and Mike Merriweather, since sacks became an official statistic in 1982. He is also one of four active NFL players with 30 sacks and 10 interceptions (Julius Peppers, Karlos Dansby and Daryl Smith).

10

Timmons recorded the 10th interception of his NFL career in Week 6 of 2015 vs. Arizona. He became the ninth Steelers linebacker to record 10 interceptions since the 1970 AFL-NFL merger.

10

Timmons totaled 10 total tackles (7 solo) in Week 17 in 2015. He has registered double digit tackles in 39 games during his career, including 26 times since the start of the 2012 season.

10TH

In Week 8 of the 2013 season, Timmons forced a fumble that was recovered by Pittsburgh at the Oakland 11-yard line early in the fourth quarter. It was the 10th forced fumble of his career.

20 (17)

His tackles (20) and solo tackles (17) in a victory over Baltimore in Week 7 in 2013 were both career highs.

84

Timmons, who has missed only two games his entire career, started his team-leading 84th consecutive regular-season game in Week 17 at Cleveland.

94-AND-95

Since the start of the 2010 season, Timmons has started (94) and played in (95) the most games out of any Steelers' linebacker, while also leading the group in tackles over that time.

100

Timmons has eclipsed 100 total tackles five times in his NFL career (2010, '12, '13, '14, '15) and has led the defense in total tackles four times, including each of the previous three seasons (2010 '13 '14 and '15).

SHAZIER'S SOPHOMORE CAMPAIGN

LB Ryan Shazier started and played in 12 of the Steelers' 16 games in 2015. He finished second on the team with a single-season career high of 87 tackles (55 solo), while contributing career bests of 3.5 sacks to go along with an interception, 10 tackles for losses, eight quarterback hits, four passes defensed, two forced fumbles and a fumble recovery.

Shazier tallied at least five tackles in 10 of his 12 games in 2015. Below are some of his 2015 season highlights:

- Led the linebacking corps with seven tackles (five solo), including two tackles for a loss at New England in Week 1.
- Totaled a game and career-high 15 tackles, including three stops for a loss and tallied his first career sack, forced fumble and fumble recovery in Week 2 vs. San Francisco.
- Returned to the field in Week 7 at Kansas City, and contributed 4 tackles (3 solo), along with a split-sack with LB Lawrence Timmons.
- In Week 8 vs. Cincinnati, tied for the team-lead with eight tackles (six solo), along with two tackles for a loss and a half-sack.
- Against Oakland in Week 9, reorded a forced fumble his second of his career – and second of 2015 (Week 2 vs. San Francisco) and added 7 tackles (6 solo).
- Tallied his third sack of 2015 in Week 10, bringing down Cleveland QB Johnny Manziel and finished the game with 6 tackles (5 solo).
- Made his first career interception, picking off Denver QB Brock Osweiler in Week 15 in the fourth quarter and tied for the team-lead with six tackles. His interception led to the Steelers' go-ahead game-winning drive.
- Led the defense with 13 tackles (5 solo) at Baltimore in Week 16.
- Split a sack with LB Lawrence Timmons in the first quarter of Week 17's game at Cleveland, increasing his 2015 total to 3.5, and finished with seven tackles (3 solo).

ROOKIE DUPREE

LB Bud Dupree - the team's first round selection in the 2015 NFL Draft - provided the defensive unit with 26 tackles (17 solo) and 4.0 sacks.

He registered a sack in four games in 2015 (Weeks 1-2, 5 and 8).

Dupree made his first career start in Week 12 at Seattle and started five of the team's final six games in 2015.

He finished his rookie campaign with 4.0 sacks in 2015 which tied him for fifth among NFL rookies:

NFL ROOKIE SACK LEADERS - 2015

<u>Rk.</u>	ROOKIE, TEAM	<u>SACKS</u>
1.	Preston Smith, WAS	8.0
2.	Danielle Hunter, MIN	6.0
3.	Za'Darius Smith, BAL	5.5
4.	Eddie Goldman, CHI	4.5
T5.	Bud Dupree, PIT	4.0
	Six Other Rookies Tied	4.0

His 4.0 sacks tied him with LaMarr Woodley (2007) as the third-most by a Steelers rookie/first-year player since 1982 when sacks became an official statistic:

STEELERS ROOKIE SACK LEADERS SINCE 1982

<u>Rk.</u>	STEELER ROOKIE, YEAR	<u>SACKS</u>
1.	Kendrell Bell, 2001	9.0
2.	Ketih Gary, 1983	7.5
T3.	Bud Dupree, 2015	4.0
	LaMarr Woodley, 2007	4.0

Dupree recorded a quarterback takedown in two consecutive games - Weeks 1-2 - becoming the first NFL player since 2013 (Barkevious Mingo) to post at least one sack in each of his first two NFL games.

He joined Kenny Davidson (1990) and Keith Gary (1983) as the only players in team history to produce a quarterback takedown in each of their first two career games with the Steelers.

BOS-DOES-WELL

K Chris Boswell made his NFL debut with the Steelers in Week 5 of 2015 and was calm and collected in his first season in the league.

Since he made his NFL debut in Week 5, Boswell provided the Steelers with 113 points, converting 29-of-32 field goal attempts and 26-of-27 point after tries in 2015.

Boswell led all NFL kickers in field goals made (29) and ranked second in points (113) and seventh in field goal percentage (90.6) since making his NFL debut in Week 5:

NFL FIELD GOALS MADE LEADERS WEEK 5 - 17: 2015

<u>Rk.</u>	KICKER, TEAM	<u>FGM</u>
1.	Chris Boswell, PIT	29
2.	Blair Walsh, MIN	28
3.	Stephen Gostkowsi, NE	26
T4.	Dan Bailey, DAL	24
	Robbie Gould, CHI	24
T6.	Connor Barth, TB	23
	Justin Tucker, BAL	23

NFL KICKER SCORING LEADERS WEEK 5 - 17: 2015

<u>Rk.</u>	KICKER, TEAM	<u>POINTS</u>
1.	Stephen Gostkowsi, NE	116
2.	Chris Boswell, PIT	113
3.	Graham Gano, CAR	110
4.	Blair Walsh, MIN	109
5.	Chandler Catanzaro, ARI	99

Below are some Boswell's 2015 season highlights:

- In the first game of his NFL career at San Diego in Week 5, made his only field goal attempt (47) and each of three extra point tries.
- Converted each of his four field goal attempts (47, 48, 51, 28) in Week 6 vs. Arizona to become the first Steeler since Oct. 20, 2013 (Shaun Suisham vs. Baltimore) to convert each of his four field goal attempts in a game.
- Led the Steelers to a 38-35 win vs. Oakland in Week 9, converting an 18-yard field goal with two seconds left. He placed three-of-four field goal attempts (34, 38 and 18) through the uprights and made his first two field goal tries to improve to 10-of-10 on the season before missing a 41-yard try in the third quarter.
- In Week 10 vs. Cleveland, made each of his three field goal tries (24, 34 and 25) and one of his two extra point attempts.
- Successfully kicked three field goal attempts (44, 25 and 22) and an extra point try in Week 12 at Seattle.
- Converted 3-of-4 field goal attempts (29, 51, 42) and surpassed Matt Bahr (18, 1979) for the second-most field goals made by a rookie/first-year player in team history in Week 13 vs. Indianaipols. His 51-yard kick matched his career-long.
- Scored a single-game career-best of 15 points, putting each of his four field goal attempts (42, 47, 45, 31) and three point after tries through the uprights in Week 14 at Cincinnati. His four field goals matched a single-game mark.
- Converted each of his two (24, 41) field goal attempts and all four extra point tries vs. Denver in Week 15, surpassing Kris Brown (25, 1999) for the most field goals made by a rookie/ first-year player in team history and tying a team record for the most consecutive 10-point games (Gary Anderson, 6, 1985).
- Scored five points (one field goal and two extra point attempts) at Baltimore in Week 16.
- Converted two-of-three field goal attempts (39 and 21) and two extra point attempts, setting a Steelers record for points among a rookie/first-year kicker with 113.

BOSWELL ON THE TEAM'S CHARTS

K Chris Boswell converted 29-of-32 field goal attempts in his first year in the NFL and with the Steelers in 2015.

His 90.6 field goal percentage set a record among Steelers rookie/ first-year kickers (minimum 10 attempts) and tied as the fourth-best among all Steeler kickers in a single-season (minimum 10 attempts):

STEELERS ROOKIE/FIRST-YEAR KICKER FIELD GOAL % LEADERS (Minimum 10 Attempts)

<u>Rk.</u>	KICKER, YEAR	FGM-FGA	<u>FG%</u>
1.	Chris Boswell, 2015	29-32	90.6
2.	Jeff Reed, 2002	17-19	89.5
3.	Kris Brown, 1999	25-29	86.2

STEELERS SINGLE-SEASON FIELD GOAL % LEADERS (Minimum 10 Attempts)

<u>Rk.</u>	<u>KICKER, YEAR</u>	<u>FGM-FGA</u>	<u>FG%</u>
1.	Shaun Suisham, 2013	30-32	93.8
2.	Gary Anderson, 1993	28-30	93.3
3.	Jeff Reed, 2007	23-25	92.0
T4.	Chris Boswell, 2015	29-32	90.6
	Shaun Suisham, 2014	29-32	90.6

Boswell also set records among Steelers rookie/first-year kickers with 29 field goals made and 113 points in 2015:

STEELERS ROOKIE/FIRST-YEAR KICKER FIELD GOALS MADE LEADERS

<u>Rk.</u>	KICKER, YEAR	<u>FGM</u>
1.	Chris Boswell, 2015	29
2.	Kris Brown, 1999	25
3.	Matt Bahr, 1979	18
4.	Jeff Reed, 2002	17
5.	Tom Miner, 1958	14

STEELERS ROOKIE/FIRST-YEAR KICKER POINTS TOTAL LEADERS

<u>Rk.</u>	KICKER, YEAR	POINTS
1.	Chris Boswell, 2015	113
2.	Kris Brown, 1999	105
3.	Matt Bahr, 1979	104
4.	David Trout, 1981	74
5.	Tom Miner, 1958	73

His 29 field goals made in 2015 tied for the fifth-most by a Steeler in a single-season:

STEELERS SINGLE-SEASON FIELD GOALS MADE LEADERS

TIELD GOMES MIMBE ELMBERG				
<u>FGM</u>				
34				
33				
30				
30				
29				
29				

A LAND DOWN IN THE 20 IN 2015

P Jordan Berry signed with the Steelers on April 14, 2015, and performed all of the team's punting duties on the season.

He landed 28 of his 59 punts inside the opponent's 20-yard line during the season. Berry's 47.5 percentage mark of his punts pinning opponents inside the 20 ranked third-best in the NFL in 2015 and is the best by a Steeler in a season since the stat was first tracked in 1976 (minimum 10 punts):

NFL PUNTS INSIDE THE 20 PERCENTAGE LEADERS - 2015 (Minimum 10 Punts)

<u>Rk.</u>	PUNTER, TEAM	IN 20-PUNTS	<u>PCT.</u>
1.	Dustin Colquitt, KC	37-75	49.3
2.	Marquette King, OAK	40-83	48.2
3.	Jordan Berry, PIT	28-59	47.5
4.	Brad Wing, NYG	33-76	43.4
5.	Johnny Hekker, STL	41-96	42.7

PUNTS INSIDE THE 20 PERCENTAGE BY A STEELER IN A SINGLE-SEASON SINCE 1976

<u>Rk.</u>	STEELER, YEAR	IN 20-PUNTS	<u>PCT.</u>
1.	Jordan Berry, 2015	28-59	47.5
2.	Josh Miller, 1998	34-81	42.0
T3.	Daniel Sepulveda, 2007	28-68	41.2
	Shayne Edge, 1996	7-17	41.2
5.	Daniel Sepulveda, 2009	29-72	40.3

Berry landed at least two punts inside the opponent's 20 yard line in seven games in 2015, including four games with at least three inside the 20.

Below is a look at some of his standout performances in 2015:

- Landed a single-game best six of eight punts in Week 5 at San Diego inside the Chargers' 20-yard line to become the third Steelers player (fourth occasion) since 1976 to place at least six punts inside an opponent's 20-yard line in a single game and marked the first occasion since 2000 (Josh Miller, 6, Oct. 15 vs. Cincinnati).
- Against Denver in Week 15, pinned the Broncos inside their 20-yard line on four of six punts.

BERRY TIES A FRANCHISE MARK

P Jordan Berry averaged 39.1 yards per net punt (59-2,511) in 2015 which tied a single-season team record for net punting average:

NET PUNTING AVERAGE BY A STEELER IN A SINGLE-SEASON (Minimum 40 punts)

<u>Rk.</u>	STEELER, YEAR	PUNTS-YARDS	AVG.
T1.	Jordan Berry, 2015	59-2,511	39.1
	Daniel Sepulveda, 2010	56-2,550	39.1
3.	Brad Wing, 2014	61-2,668	38.8
4.	Josh Miller, 1999	84-3,795	38.1
5.	Daniel Sepulveda, 2007	68-2,880	37.9

Preseason Game #1 Minnesota 14, Pittsburgh 3 Aug. 9, 2015 Tom Benson Hall of Fame Stadium (22,364)

CANTON, Ohio – The Steelers could not overcome two turnovers and missed opportunities and lost to the Minnesota Vikings, 14-3, in the NFL/Hall of Fame Game.

Pittsburgh marched into Minnesota territory midway through the first quarter, but **WR C.J. Goodwin** fumbled the football and the Vikings recovered.

Midway through the second quarter, Pittsburgh would score its only points of the game, coming off of **K Shaun Suisham**'s 36-yard field goal to give the team a 3-0 lead.

The Vikings responded on their ensuing drive as they marched 81 yards in eight plays. QB Mike Kafka capped off the drive with a 34-yard touchdown pass to TE MyCole Pruitt to give Minnesota a 7-3 advantage.

QB Landry Jones led Pittsburgh into Minnesota's red zone on the Steelers' next possession. But the Steelers were unable to score, failing at a fourth-and-goal attempt at the one-yard line. Pittsburgh would trail 7-3 at halftime.

Midway through the third quarter, WR Stefon Diggs returned a punt 62 yards to the Steelers' one-yard line. On the next play, RB Joe Banyard scored on a one-yard run to seal the victory for Minnesota.

Despite the loss, the Steelers' defense limited Minnesota to 14 first downs and held them to 3-of-13 on third-down conversions. **LB Ryan Shazier** led the team with five tackles. **CB Kevin Fogg** recorded an interception. And **DE Ethan Hemer** registered the team's only sack.

GAME SUMMARY

SIEELEKS (U-1)	U	3	U	U	3
Vikings (1-0)	0	7	7	0	14

TEAM	Q	TIME	PLAY	DRIVE S	CORE
PIT	2	8:23	Suisham 36 yd. FG	6-36; 1:43	3-0
MIN	2	4:20	Pruitt 34 yd. pass from Kafka (Walsh kick)	8-81; 4:03	3-7
MIN	3	3:57	Banyard 1 yd. run (Walsh kick)	1-1; 0:03	3-14

TEAM STATISTICS

OTEEL EDO (O.4)

	Steelers	Vikings
1st Downs	12	14
3rd Downs	4-15 (27%)	3-13 (23%)
4th Downs	1-2 (50%)	0-1 (0%)
Total Net Yard	s 191	245
Plays-Avg.	59-3.2	56-4.4
Rushing Yard	s 68	86
Rush AttAvg	. 25-2.7	29-3.0
Passing Yards	123	159
AttCompInt	. 32-16-0	26-19-1
Sacks By	1-2	2-12
Punts-Avg.	7-50.6	6-41.7
Penalties	8-46	6-68
Fumbles-Lost	3-2	0-0
Time of Poss.	28:50	31:10

INDIVIDUAL STATISTICS

RUSHING: Pit. - Archer 4-24; Stingily 11-18; Chisholm 7-14; Jones 1-10; Murphy 2-2. Min. - Asiata 6-30; Banyard 7-22; Harris 6-17; Williams 2-11; Bridgewater 1-6; McKinnon 2-2; Renaud 1-2; Wallace 1-(-1); Heinicke 3-(-3).

PASSING: Pit. - Jones 32-16-0, 135. **Min.** - Kafka 10-7-0, 66, 1 TD; Heinicke 10-7-1, 51; Bridgewater 6-5-0, 44.

RECEIVING: Pit. - Archer 6-33, Phillips 2-43; Goodwin 2-19; James 2-9; Spaeth 1-14; Coates 1-12; Clear 1-4, Johnson 1-0. Min. - Pruitt 4-51, 1 TD; Thielen 3-28; Rudolph 2-22; Wright 2-14; Diggs 2-14; McKinnon 1-13; Patterson 1-6; Asiata 1-5; Foster 1-4; Banyard 1-3; Johnson 1-1.

Preseason Game #2 Jacksonville 23, Pittsburgh 21 Aug. 14, 2015 EverBank Field (61,324)

JACKSONVILLE, Fla. – The Steelers could not mount a late comeback and lost to the Jacksonville Jaguars, 23-21, at EverBank Field.

Pittsburgh's offense started fast, going 80 yards in six plays. **QB Ben Roethlisberger** capped off the drive with a 44-yard touchdown pass to **WR Martavis Bryant**. Roethlisberger then threw a two-point conversion to **WR Markus Wheaton** to give the Steelers an 8-0 lead.

The Jaguars would score 17 unanswered points. K Josh Scobee connected on a 36-yard field goal. QB Blake Bortles scored on a four-yard run. QB Chad Henne connected with TE Clay Harbor on a 31-yard touchdown pass. Jacksonville led 17-8 at halftime.

Steelers' **K Garrett Hartley** made a 48-yard field goal late in the third quarter and a 29-yarder midway through the fourth quarter to cut the lead to 17-14.

On the ensuing kickoff, **LB Shayon Green** forced a fumble that was recovered by **WR Sammie Coates**. Four plays later, **QB Landry Jones** threw a four-yard touchdown to **WR C.J. Goodwin** to give Pittsburgh a 21-17 advantage.

On Jacksonville's next possession, QB Stephen Morris led the team on a nine-play, 92-yard drive that he capped off with a one-yard touchdown run.

Pittsburgh had two chances to win the game, but both drives ended with a turnover on downs.

GAME SUMMARY

STEELERS (0-2)	8	0	3	10	21
Jaguars (1-0)	3	14	0	6	23

Q	TIME	PLAY	DRIVE S	CORE
1	11:46	Bryant 44 yd. pass from Roethlisberger (Roethlisberger-Wheaton Pass)	6-80; 3:14	8-0
1	0:31	Scobee 36 yd. FG	13-45; 8:17	8-3
2	6:43	Bortles 4 yd. run (Scobee kick)	12-83; 6:05	8-10
2	1:19	Harbor 31 yd. pass from Henne (Scobee kick)	5-52; 2:10	8-17
3	1:04	Hartley 48 yd. FG	9-30; 4:30	11-17
4	7:54	Hartley 29 yd. FG	13-72; 3:57	14-17
4	4:47	Goodwin 4 yd. pass from Jones (Hartley kick)	4-17; 2:59	21-17
4	2:54	Morris 1 yd. run (Johnson rush failed)	9-92; 1:53	21-23
	1 1 2 2 3 4	1 11:46 1 0:31 2 6:43 2 1:19 3 1:04 4 7:54 4 4:47	1 11.46 Bryant 44 yd. pass from Roethilsberger (Roethilsberger-Wheaton Pass) 1 0.31 Scobee 36 yd. FG 2 6:43 Bortles 4 yd. run (Scobee kick) 2 1:19 Harbor 31 yd. pass from Henne (Scobee kick) 3 1:04 Hartley 48 yd. FG 4 7:54 Hartley 29 yd. FG 4 4:47 Goodwin 4 yd. pass from Jones (Hartley kick)	1 11.46 Bryant 44 yd. pass from Roethlisberger (Roethlisberger-Wheaton Pass) 6-80; 3:14 1 0:31 Scobee 36 yd. FG 13-45; 8:17 2 6:43 Bortlles 4 yd. run (Scobee kick) 12-83; 6:05 2 1:19 Harbor 31 yd. pass from Henne (Scobee kick) 5-52; 2:10 3 1:04 Hartley 48 yd. FG 9-30; 4:30 4 7:54 Hartley 29 yd. FG 13-72; 3:57 4 4:47 Goodwin 4 yd. pass from Jones (Hartley kick) 4-17; 2:59

TEAM STATISTICS

	Steelers	Jaguars
1st Downs	20	21
3rd Downs 4	-15 (27%)	6-14 (43%)
4th Downs	0-2 (0%)	1-1 (100%)
Total Net Yards	320	325
Plays-Avg.	71-4.5	63-5.2
Rushing Yards	75	84
Rush AttAvg.	20-3.8	27-3.1
Passing Yards	245	241
AttCompInt.	49-27-0	34-23-0
Sacks By	2-8	2-14
Punts-Avg.	6-43.5	5-47.0
Penalties	8-73	13-82
Fumbles-Lost	1-0	2-1
Time of Poss.	27:58	32:02

INDIVIDUAL STATISTICS

DD11/E 000DE

RUSHING: Pit. - D. Williams 6-28; Bell 2-18; Chisholm 7-13; Harris 2-8; Archer 2-4; Heyward-Bey 1-4. Jax. - Robinson 4-22; Johnson 7-16; Pierce 5-15; Gerhart 4-13; Morris 3-9, 1 TD; Grant 2-6; Bortles 1-4, 1 TD; Henne 1-(-1).

PASSING: Pit. - Jones 46-24-0, 200, 1 TD; Roethlisberger 3-3-0, 59, 1 TD. Jax. - Bortles 15-11-0, 118; Henne 10-9-0, 1 TD; Morris 9-3-0, 44.

RECEIVING: Pit. - Coates 5-52; Bryant 3-55, 1 TD; Heyward-Bey 3-30; Chisholm 3-(-6); James 2-28; Goodwin 2-25, 1 TD; Johnson 2-20; Murphy 2-17; Phillips 1-12; Bell 1-9; Nix 1-7; Brown 1-6; Hamilton 1-4. Jax. - Pierce 3-22; Harbor 2-35, 1 TD; Gerhart 2-30; Robinson 2-25; Walters 2-20; Washington 2-15; Koyack 2-10; Benn 1-27; Jenkins 1-20; Grant 1-15; Hamlett 1-9; Hurns 1-9; Lewis 1-7; Jacobs 1-3; Thomas 1-2.

Preseason Game #3 Pittsburgh 24, Green Bay 19 Aug. 23, 2015 Heinz Field (44,517)

PITTSBURGH – QB Landry Jones threw two fourth-quarter touchdowns to lift Pittsburgh to a 24-19 victory against the Green Bay Packers at Heinz Field.

The Packers drove 80 yards in 10 plays on their first drive of the game. RB Eddie Lacy capped off the drive with a seven-yard run to give Green Bay an early 7-0 lead.

After **P Jordan Berry**'s punt was downed at the Packers' one-yard line, Pittsburgh's defense got the first points of the day as **LB James Harrison** sacked QB Aaron Rodgers in the end zone for a safety.

On the Steelers' ensuing drive, **QB Ben Roethlisberger** threw a five-yard touchdown pass to **WR Markus Wheaton** to give the Steelers a 9-8 lead.

Green Bay's Mason Crosby connected on a 55-yard field goaland QB Scott Tolzien threw a 21-yard touchdown to TE Richard Rodgers to give the Packers a 19-9 lead at halftime.

Midway through the third quarter, **K Garrett Hartley** made a 46-yard field goal to cut the lead 19-12.

Jones led the team on two fourth-quarter touchdown drives of 56 and 60 yards. He threw a 22-yard touchdown to **WR Tyler Murphy**, and later he connected with **WR Shakim Phillips** for a 20-yard score to seal the victory for the Steelers.

Pittsburgh's defense had a strong showing, recording six sacks. The Steelers also held the Packers to 200 net yards and 2-14 (14%) on third-down conversions.

GAME SUMMARY

Packers (1-1)	8	8	3	0	19
STEELERS (1-2)	2	7	3	12	24

TEAM	Q	TIME	PLAY	DRIVE	SCORE
GB	1	9:54	Lacy 7 yd. run (Starks run)	10-80; 5:06	0-8
PIT	1	2:54	Rodgers sacked in end zone by Harrison (Safety)		2-8
PIT	2	9:59	Wheaton 5 yd. pass from Roethlisberger (Hartley kick)	7-51; 3:04	9-8
GB	2	0:12	Rodgers 21 yd. pass from Tolzien (Harris run)	6-47; 1:15	16-9
GB	3	11:30	Crosby 55 yd. FG	8-15; 3:23	19-9
PIT	3	6:26	Hartley 46 yd. FG	5-55; 1:40	19-12
PIT	4	10:09	Murphy 22 yd. pass from Jones (Pass failed)	5-56; 2:01	19-18
PIT	4	4:26	Phillips 20 yd. pass from Jones (Pass failed)	8-60; 4:13	24-19

TEAM STATISTICS

	Packers	Steelers
1st Downs	10	19
3rd Downs	2-14 (14%)	6-15 (40%)
4th Downs	1-2 (50%)	0-0 (0%)
Total Net Yard	ds 200	312
Plays-Avg.	56-3.6	67-4.7
Rushing Yard	s 51	42
Rush AttAvg	J. 18-2.8	26-1.6
Passing Yard	s 149	270
AttCompIn	t. 32-19-0	38-24-1
Sacks By	3-27	6-38
Punts-Avg.	8-43.3	6-48.5
Penalties	9-101	7-60
Fumbles-Los	t 0-0	1-1
Time of Poss	25:26	34:34

INDIVIDUAL STATISTICS

RUSHING: G.B. - Lacy 6-30, 1 TD; Neal 4-11; Crockett 2-6; HGarris 1-3; Starks 3-1, Kuhn 1-0; Tolzien 1-0. Pit. - D. Williams 4-20; Bell 6-16; Chisholm 6-8; Archer 1-4; Gradkowski 1-0; Heard 5-(-2); Jones 3-(-4).

PÁSSING: Ġ.Ś. - Tolzien 19-11-0, 102, 1 TD; Rodgers 5-4-0, 57; Hundley 5-3-0, 19; Blanchard 3-1-0, 19. Pit. - Jones 19-10-1, 172, 2 TDs; Roethlisberger 14-11-0, 100, 1 TD; Gradkowski 5-3-0, 25.

RECEIVING: G.B. - Rodgers 3-30, 1 TD; Janis 3-25; Nelson 2-24; Backman 2-15; Crockett 2-13; White 2-12; Cobb 1-30; Quarless 1-17; Pinkard 1-12; Spears 1-6; Lacy 1-3. Pit. - Murphy 4-61, 1 TD; Brown 4-24; Phillips 3-47, 1 TD; Wheaton 3-42; Coates 2-60; Bell 2-16; Bryant 1-12; Miller 1-11; Archer 1-8; Johnson 1-7; Heyward-Bey 1-5; Heard

Preseason Game #4 Buffalo 43, Pittsburgh 19 Aug. 29, 2015 Ralph Wilson Stadium (68,004)

ORCHARD PARK, N.Y. – Neither the Steelers' offense or defense could get going as Pittsburgh lost to the Buffalo Bills, 43-19, at Ralph Wilson Stadium.

On the Bills' first drive of the game, RB Fred Jackson rushed three times for 43 yards, including a one-yard touchdown run to cap of the drive to give Buffalo a 7-0 lead.

Pittsburgh responded on its next drive by going 80 yards in five plays. **RB DeAngelo Williams** scored on a one-yard run and scored the two-point conversion to give the Steelers an 8-7 advantage.

On the Bills' ensuing drive, QB EJ Manuel threw a 67-yard touchdown pass to TE Charles Clay to give the Bills a 13-8 lead.

The Steelers would respond with 11 straight points, as **K Garrett Hartley** connected on a 28-yard field goal and **QB Landry Jones** threw a 39-yard touchdown pass to **WR Martavis Bryant**. It would be the last points scored by Pittsburgh.

With 35 seconds left in the half, Bills' RB Ricky Seale scored on a one-yard run. And as time expired, K Dan Carpenter connected on a 52-yard field goal to give the Bills a 23-19 halftime lead.

Buffalo scored three second-half touchdowns. QB Tyrod Taylor scored on a 20-yard run early in the third quarter. Manuel threw a 37-yard touchdown to WR Tobias Palmer. And QB Matt Simms threw a 14-yard touchdown to TE Chris Gragg for the final points of the game.

GAME SUMMARY

STEELERS (1-3)	11	8	0	0	19
Buffalo (2-1)	13	10	13	7	43

TEAM	Q	TIME	PLAY	DRIVE	SCORE
BUF	1	12:24	Jackson 1 yd. run (Carpenter kick)	3-43; 1:05	0-7
PIT	1	10:41	D. Williams 1 yd. run (D. Williams run)	5-80; 1:43	8-7
BUF	1	8:42	Clay 67 yd. pass from Manuel (Run failed)	3-80; 1:59	8-13
PIT	1	5:20	Hartley 28 yd. FG	7-70; 3:22	11-13
PIT	2	5:36	Bryant 39 yd. pass from Jones (Jones-Coates pass)	4-57; 2:16	19-13
BUF	2	0:35	Seale 1 yd. run (Carpenter kick)	11-80; 5:01	19-20
BUF	2	0:00	Carpenter 52 yd. FG	2-8; 0:09	19-23
BUF	3	9:09	Taylor 20 yd. run (Kick failed)	10-78; 5:51	19-29

TEAM STATISTICS

	Steelers	Bills
1st Downs	11	27
3rd Downs	3-11 (27%)	11-14 (79%)
4th Downs	0-1 (0%)	0-1 (0%)
Total Net Yard	ls 229	542
Plays-Avg.	43-5.3	70-7.7
Rushing Yard	s 43	156
Rush AttAvg	. 19-2.3	35-4.5
Passing Yards	s 186	286
AttCompInt	t. 21-13-0	33-30-0
Sacks By	2-9	3-27
Punts-Avg.	6-54.5	1-57.0
Penalties	5-35	6-85
Fumbles-Lost	: 1-0	1-0
Time of Poss.	21:10	38:50

INDIVIDUAL STATISTICS

RUSHING: Pit. - Harris 10-20; D. Williams 3-15, 1 TD; Archer 2-9; Vick 1-1; Chisholm 1-0; Bell 2-(-2). Buf. - Jackson 5-48, 1 TD; Wood 8-31; Hill 7-28; Seale 11-25, 1 TD; Taylor 1-20, 1 TD; Cassel 1-6; Simms 2-(-2).

PASSING: Pit. - Jones 12-7-0, 77,1 TD; Vick 5-4-0, 106; Roethlisberger 4-2-0, 30. **Buf. -** Taylor 13-12-0, 122; Manuel 8-7-0, 170, 2 TDs; Cassel 7-6-0, 38; Simms 5-5-0, 65, 1 TD.

RECEIVING: Pit. - Bryant 3-138, 1 TD; James 3-12; Nix 2-7; Wheaton 1-20; Phillips 1-16; D. Williams 1-10; Archer 1-6; Murphy 1-4. **Buf.** - Easley 6-42; Gragg 4-69, 1 TD; Gray 4-54; Davis 4-24; Palmer 3-59, 1 TD; Goodwin 3-48; Clay 2-69, 1 TD; Mulligan 2-12; Hill 1-12; Lewis 1-6.

Preseason Game #5 Carolina 23, Pittsburgh 6 Sept. 3, 2015 Heinz Field (42,153)

PITTSBURGH – The Steelers ended their 2015 preseason with a 23-6 loss at Heinz Field to the Carolina Panthers.

After a scoreless first quarter, Carolina scored 17 secondquarter points to take a 17-0 lead into halftime.

K Graham Gano connected on a 23-yard field goal to start the scoring. RB Jordan Todman scored on a 49-yard run. And QB Joe Webb threw a 23-yard touchdown to WR Marcus Lucas.

The Steelers got a splash play on special teams from **FB Roosevelt Nix** on Carolina's first possession of the second half. Nix's blocked punt set the Steelers up at the Panthers' 30-yard line. Newly acquired **K Josh Scobee** made a 27-yard field goal to cut the lead 17-3.

But Pittsburgh's offense could not get going, which allowed Carolina to increase its lead. Gano connected on a 23-yarder and 27-yarder to give the Panthers a 23-3 advantage midway through the fourth quarter.

Scobee made a 27-yard field goal in the fourth quarter to cut the lead 23-6, but it would be the closest the Steelers would get.

GAME SUMMARY

Panthers (3-1)	0	17	3	3	23
STEELERS (1-4)	0	0	3	3	6

TEAM	Q	TIME	PLAY	DRIVE SCORE
CAR	2	11:47	Gano 23 yd. FG	13-60; 7:17 0-3
CAR	2	7:56	Todman 49 yd. run (Gano kick)	6-74; 2:53 0-10
CAR	2	0:05	Lucas 23 yd. pass from Webb (Gano kick)	10-80; 1:37 0-17
PIT	3	7:53	Scobee 27 yd. FG	8-21; 4:00 3-17
CAR	3	3:12	Gano 23 yd. FG	12-75; 4:41 3-20
CAR	4	11:40	Gano 27 yd. FG	9-62; 5:04 3-23
PIT	4	7:21	Scobee 27 yd. FG	8-71; 4:19 6-23

TEAM STATISTICS INDIVIDUAL STATISTICS

	Panthers	Steelers	RUSHING: Car Todman 5-72, 1 TD;
1st Downs	25	10	Artis-Payne 12-67; Wegher 17-64; Whit-
3rd Downs	5-12 (42%)	1-11 (9%)	taker 3-18; Webb 1-6; Tolbert 1-(-1). Pit.
4th Downs	0-0 (0%)	1-1 (100%)	- Harris 12-29; Johnson 4-8; Archer 3-7;
Total Net Yard	s 454	191	Bryant 1-6; Vick 2-5; Jones 1-2.
Plays-Avg.	69-6.6	44-4.3	PASSING: Car Webb 22-17-0, 193,
Rushing Yards	s 226	57	1 TD; Anderson 7-4-0, 35. Pit Jones
Rush AttAvg	. 40-5.7	23-2.5	11-9-0, 147; Vick 5-3-0, 24.
Passing Yards	228	134	RECEIVING: Car Bersin 4-29; Tod-
AttCompInt	. 29-21-0	16-12-0	man 4-16; Norwood 2-40; Lucas 2-32,
Sacks By	5-37	0-0	1 TD; Brown 2-32; Funchess 2-22; Wil-
Punts-Avg.	4-32.8	6-49.8	liams 1-22; Simonson 1-10; Brown 1-9;
Penalties	5-48	3-15	Byrd 1-9; Dickson 1-7. Pit West 3-57;
Fumbles-Lost	2-0	0-0	Coates 2-55; Harris 2-14; Archer 2-11;
Time of Poss.	36:02	23:58	Phillips 1-16; Bryant 1-10; Murphy 1-8.

Game #1 New England 28, Pittsburgh 21 Sept. 10, 2015 Gillette Stadium (66,829)

FOXBOROUGH, Mass. – QB Tom Brady's four touchdown passes lifted the Patriots to a 28-21 victory over the Steelers at Gillette Stadium in the 2015 NFL Kickoff Game.

Pittsburgh marched into New England territory on its opening drive but **K Josh Scobee**'s 44-yard field goal went wide right.

After a scoreless first quarter, Brady connected with TE Rob Gronkowski on a 16-yard touchdown to give New England a 7-0 advantage early in the second quarter.

On the Steelers' following drive, Scobee missed again, this time from 46 yards out. Brady then connected with Gronkowski from six yards out to give New England a 14-0 lead.

Scobee made a 44-yard field goal right before halftime and the Steelers trailed 14-3 at the break.

Brady threw a one-yard touchdown to TE Scott Chandler on the Patriots' first drive of the second half to extend their lead to 21-3. Pittsburgh scored on its ensuing drive, a one-yard run by **FB Will Johnson** and then a two-point conversion, to cut the lead 21-11.

Scobee's 24-yard field goal in the fourth quarter cut the Patriots lead to 21-14. But New England capitalized again on their ensuing drive. Brady threw a one-yard touchdown to Gronkowski to give the Patriots a 28-14 lead.

QB Ben Roethlisberger threw an 11-yard touchdown to **WR Antonio Brown** with only two seconds left in the game to give Pittsburgh its final points.

GAME SUMMARY

STEELERS (0-1)	0	3	8	10	21
Patriots (1-0)	0	14	7	7	28

Q	TIME	PLAY	DRIVE	SCORE
2	11:11	Gronkowski 16 yd. pass from Brady (Gostkowski kick)	13-90; 7:03	0-7
2	4:01	Gronkowski 6 yd. pass from Brady (Gostkowski kick)	9-64; 4:37	0-14
2	0:03	Scobee 44 yd. FG	11-57; 3:58	3-14
3	10:37	Chandler 1 yd. pass from Brady (Gostkowski kick)	9-80; 4:23	3-21
3	6:43	Johnson 1 yd. run (Roethlisberger-Wheaton pass)	7-80; 3:54	11-21
4	11:39	Scobee 24 yd. FG	13-67; 7:36	14-21
4	9:20	Gronkowski 1 yd. pass from Brady (Gostkowski kick)	7-79; 2:19	14-28
4	0:02	Brown 11 yd. pass from Roethlisberger (Scobee kick)	12-70; 2:57	21-28
	2 2 2 3 3 4 4	2 11:11 2 4:01 2 0:03 3 10:37 3 6:43 4 11:39 4 9:20	2 4:01 Gronkowski 6 yd. pass from Brady (Gostkowski kick) 2 0:03 Scobee 44 yd. FG 3 10:37 Chandler 1 yd. pass from Brady (Gostkowski kick) 3 6:43 Johnson 1 yd. run (Roethlisberger-Wheaton pass) 4 11:39 Scobee 24 yd. FG 4 9:20 Gronkowski 1 yd. pass from Brady (Gostkowski kick)	2 11:11 Gronkowski 16 yd. pass from Brady (Gostkowski kick) 13-90; 7:03 2 4:01 Gronkowski 6 yd. pass from Brady (Gostkowski kick) 9-64; 4:37 2 0:03 Scobee 44 yd. FG 11-57; 3:58 3 10:37 Chandler 1 yd. pass from Brady (Gostkowski kick) 9-80; 4:23 3 6:43 Johnson 1 yd. run (Roethlisberger-Wheaton pass) 7-80; 3:54 4 11:39 Scobee 24 yd. FG 13-67; 7:36 4 9:20 Gronkowski 1 yd. pass from Brady (Gostkowski kick) 7-79; 2:19

TEAM STATISTICS

	Steelers	Patriots			
1st Downs	23	26			
3rd Downs	7-15 (47%)	7-11 (64%)			
4th Downs	2-2 (100%)	0-0 (0%)			
Total Net Yard	ds 464	361			
Plays-Avg.	66-7.0	58-6.2			
Rushing Yard	l s 134	80			
Rush AttAvg	g. 25-5.4	24-3.3			
Passing Yard	s 330	281			
AttCompIn	t. 38-26-1	32-25-0			
Sacks By	2-7	3-21			
Punts-Avg.	2-43.5	4-47.8			
Penalties	8-77	7-64			
Fumbles-Los	t 0-0	1-0			
Time of Poss	. 32:05	27:55			

INDIVIDUAL STATISTICS

RUSHING: Pit. - D. Williams 21-127; Johnson 4-7, 1 TD. **N.E.** - Lewis 15-69; Edelman 1-9; Bolden 5-1; Brady 3-1.

PASSING: Pit. - Roethlisberger 38-26-1, 351, 1 TD. **N.E.** - Brady 32-25-0, 288, 4 TDs.

RECEIVING: Pit. - Brown 9-133, 1 TD; Miller 8-84; Heyward-Bey 4-58; Wheaton 3-55; Murphy 1-16; D. Williams 1-5. **N.E.** - Edelman 11-97; Gronkowski 5-94, 3 TDs; Lewis 4-51; Amendola 2-24; Bolden 1-12; Dobson 1-9; Chandler 1-1, 1 TD.

Game #2 Pittsburgh 43, San Francisco 18 Sept. 20, 2015 Heinz Field (66,472)

PITTSBURGH - QB Ben Roethlisberger threw three touchdowns and RB DeAngelo Williams rushed for three touchdowns as the Steelers beat the 49ers, 43-18, in the 2015 home opener in front of a record-setting crowd (66,472) at Heinz Field.

Roethlisberger threw a two-yard score to TE Heath Miller late in the first quarter, and then threw a two-point conversion to WR Antonio Brown to give Pittsburgh an 8-0 lead. San Francisco K Phil Dawson connected on a 47-yard field goal early in the second quarter to cut the lead 8-3, but it would be the closest the 49ers would get the rest of the game.

The Steelers scored three straight touchdowns, the first of which was a Williams two-yard run. Roethlisberger then connected with WR Darrius Heyward-Bey for a 35-yard touchdown. Williams scored on a nother two-yard run to give Pittsburgh a 29-3 lead at halftime.

QB Colin Kaepernick threw a 14-yard touchdown to WR Anguan Boldin early in the fourth quarter to cut the lead to 29-10, but Williams scored his third rushing touchdown of the game on the Steelers' ensuing drive to make it 36-10.

Kaepernick threw a 75-yard touchdown to WR Torrey Smith on the 49ers next drive, but it was countered by a Roethlisberger seven-yard touchdown pass to Brown.

Pittsburgh's offense finished a perfect 5-for-5 in the red zone, and the Steelers' defense recorded five sacks. LB Ryan Shazier led the team with 15 tackles.

GAME SUMMARY

8

3

21

0

0

15

14

18

43

TEAM	Q	TIME	PLAY	DRIVE	SCORE
PIT	1	4:20	Miller 2 yd. pass from Roethlisberger (Pass to Brown)	8-83; 3:19	8-0
SF	2	10:27	Dawson 47 yd. FG	17-58; 8:53	8-3
PIT	2	8:07	D. Williams 2 yd. run (Pass to Miller)	7-80; 2:20	16-3
PIT	2	5:45	Heyward-Bey 35 yd. pass from Roethlisberger (Kick failed)	1-35; 0:07	22-3
PIT	2	1:58	D. Williams 2 yd. run (Scobee kick)	6-42; 2:42	29-3
SF	4	13:16	Boldin 14 yd. pass from Kaepernick (Dawson kick)	6-64; 1:51	29-10
PIT	4	10:25	D. Williams 1 yd. run (Scobee kick)	6-80; 2:51	36-10
SF	4	9:43	Smith 75 yd. pass from Kaepernick (Pass to Smith)	2-80; 0:42	36-18
PIT	4	7:43	Brown 7 yd. pass from Roethlisberger (Scobee kick)	5-80; 2:00	43-18

TEAM STATISTICS 49ers Steelers 27 21 1st Downs 7-17 (41%) 6-10 (60%) 3rd Downs 3-5 (60%) 0-0 (0%) 4th Downs **Total Net Yards** 409 453 52-8.7 Plays-Avg. 82-5.0 **Rushing Yards** 111 84 Rush Att.-Avg. 31-3.6 25-3.4 **Passing Yards** 298 369 **Att.-Comp.-Int.** 46-33-0 27-21-0 Sacks By 0-0 5-37 Punts-Avg. 4-42.8 3-47.3 **Penalties** 7-46 7-58 **Fumbles-Lost** 0-0 2-1 23:01 Time of Poss. 36:59

INDIVIDUAL STATISTICS

RUSHING: S.F. - Kaepernick 9-51; Hyde 13-43; Davis 7-14; Hayne 2-3. Pit. - D. Williams 20-77, 3 TDs; Todman 1-11; Roethlisberger 1-(-1); Vick 3-(-3).

PASSING: S.F. - Kaepernick 46-33-0, 335, 2 TDs. Pit. - Roethlisberger 27-21-0, 369, 3 TDs.

RECEIVING: S.F. - Smith 6-120, 1 TD; Boldin 6-60, 1 TD; Davis 5-62; Patton 4-25; Hyde 4-18; White 2-18; Celek 2-10; Davis 2-4; Bell 1-11; Miller 1-7. Pit. - Brown 9-195, 1 TD; Heyward-Bey 4-77, 1 TD; D. Williams 4-15; Wheaton 2-67; Miller 2-15, 1 TD.

Game #3 Pittsburgh 12, St. Louis 6 Sept. 27, 2015 **Edward Jones Dome (52,433)**

ST. LOUIS - The Steelers' defense stopped the Rams' fourth-and-five attempt late in the fourth guarter to give Pittsburgh a 12-6 win at St. Louis.

K Josh Scobee connected on a 21-yard field goal on the Steelers' first drive of the game to give Pittsburgh an early 3-0 lead. RB Le'Veon Bell scored on a one-yard run early in the second quarter to give the Steelers a 9-0 lead.

St. Louis K Greg Zuerlein made a 49-yard field goal prior to halftime. Pittsburgh led 9-3 at the break.

After a scoreless third quarter, Zuerlein made a 27-yard field goal midway through the fourth quarter to cut the lead to 9-6.

The Rams forced the Steelers to punt on Pittsburgh's next drive. St. Louis then took over on its own 17-yard line. But on the first play of the drive, S Will Allen picked off QB Nick Foles. Scobee capped off the drive with a 41-yard field goal to give the Steelers the decisive 12-6 victory.

Pittsburgh's defense held the Rams to 2-of-10 on thirddown conversions, and the Steelers' defense limited St. Louis to 71 rushing yards.

GAME SUMMARY

STEELERS (2-1)	3	6	0	3	12
Rams (1-2)	0	3	0	3	6

TEAM	Q	TIME	PLAY	DRIVE S	CORE
PIT	1	7:18	Scobee 21 yd. FG	13-77; 7:42	3-0
PIT	2	13:00	Bell 1 yd. run (Pass failed)	12-92; 6:03	9-0
STL	2	2:05	Zuerlein 49 yd. FG	9-50; 4:47	9-3
STL	4	5:38	Zuerlein 27 yd. FG	7-62; 4:06	9-6
PIT	4	1:56	Scobee 41 yd. FG	4-8; 0:55	12-6

TEAM STATISTICS

	Steelers	Rams
1st Downs	17	12
3rd Downs	6-12 (50%)	2-10 (20%)
4th Downs	0-0 (0%)	0-2 (0%)
Total Net Yards	s 259	258
Plays-Avg.	57-4.5	49-5.3
Rushing Yards	62	71
Rush AttAvg.	22-2.8	18-3.9
Passing Yards	197	187
AttCompInt.	. 30-25-1	29-19-1
Sacks By	2-10	5-33
Punts-Avg.	4-49.0	4-42.5
Penalties	4-63	7-47
Fumbles-Lost	1-0	0-0
Time of Poss.	32:19	27:41

INDIVIDUAL STATISTICS

RUSHING: Pit. - Bell 19-62, 1 TD: D. Williams 1-2: Vick 2-(-2). STL. - Givens 1-24; Mason 9-16; Cunningham 1-12; Foles 1-10; Gur-

PASSING: Pit. - Roethlisberger 24-20-1, 192; Vick 6-5-0, 38. STL. - Foles 28-19-1. 197: Hekker 1-0-0.

RECEIVING: Pit. - Brown 11-108; Bell 7-70; Heyward-Bey 3-19; Miller 2-17; Wheaton 2-16. STL. - Britt 7-102; Austin 5-38; Cunningham 2-18; Kendricks 2-12; Mason 1-15; Cook 1-7; Gurley 1-5.

49ers (1-1)

STEELERS (1-1)

Game #4 Baltimore 23, Pittsburgh 20 (OT) Oct. 1, 2015 Heinz Field (66,929)

PITTSBURGH – K Justin Tucker connected on a gamewinning 52-yard field goal in overtime to give the Ravens a 23-20 victory over the Steelers on Thursday Night Football.

The Steelers scored the first points of the game midway through the first quarter on **K Josh Scobee**'s 45-yard field goal. Baltimore WR Michael Campanaro scored on a nine-yard run late in the first quarter to give the Ravens a 7-3 advantage.

Pittsburgh scored 10 points in the final 1:37 of the first half, as **RB Le'Veon Bell** scored on an 11-yard run, and Scobee made a 36-yard field goal to give the team a 13-7 lead heading into halftime. Bell finished the game with 129 rushing yards.

QB Mike Vick threw a nine-yard touchdown to **WR Darrius Heyward-Bey** on Pittsburgh's first drive of the second half to give the team a 20-7 lead. But it would be the last points Pittsburgh would score.

QB Joe Flacco threw a 15-yard touchdown to WR Kamar Aiken to cut the lead, 20-14. Tucker made a 40-yard field goal early in the fourth quarter to cut the lead to just three points, 20-17.

With three seconds remaining in regulation, Tucker connected on a 42-yarder to tie the game and force overtime, when he made the game winner.

Pittsburgh's defense had five sacks for the second time on the season.

GAME SUMMARY

Ravens (1-3)	7	0	7	6	3	23
STEELERS (2-2)	3	10	7	0	0	20

TEAM	Q	TIME	PLAY	DRIVE	SCORE
PIT	1	7:41	Scobee 45 yd. FG	8-52; 4:59	3-0
BAL	1	0:25	Campanaro 9 yd. run (Tucker kick)	12-75; 7:16	3-7
PIT	2	1:37	Bell 11 yd. run (Scobee kick)	8-67; 3:09	10-7
PIT	2	0:00	Scobee 36 yd. FG	5-27; 0:39	13-7
PIT	3	10:41	Heyward-Bey 9 yd. pass from Vick (Scobee kick)	6-26; 4:08	20-7
BAL	3	7:27	Aiken 15 yd. pass from Flacco (Tucker kick)	6-80; 3:14	20-14
BAL	4	10:14	Tucker 40 yd. FG	12-38; 6:58	20-17
BAL	4	0:03	Tucker 42 yd. FG	7-45; 0:58	20-20
BAL	5	5:08	Tucker 52 yd. FG	8-32; 4:33	23-20

TEAM STATISTICS

	Ravens	Steelers
1st Downs	21	17
3rd Downs	6-17 (35%)	2-13 (15%)
4th Downs	1-4 (25%)	0-2 (0%)
Total Net Yard	ds 356	263
Plays-Avg.	78-4.6	63-4.2
Rushing Yard	s 191	167
Rush AttAvg	39-4 .9	33-5.1
Passing Yard	s 165	96
AttCompIn	t. 34-21-1	26-19-0
Sacks By	4-28	5-21
Punts-Avg.	4-51.0	6-39.8
Penalties	4-30	4-20
Fumbles-Los	t 3-1	2-0
Time of Poss	. 37:43	32:09

INDIVIDUAL STATISTICS

RUSHING: Bal. - Forsett 27-150; Allen 5-19; Taliaferro 3-13; Campanaro 1-9, 1 TD; Flacco 3-0. Pit. - Bell 22-129, 1 TD; Vick 9-33; D. Williams 2-5.

PASSING: Bal. - Flacco 33-20-1, 189, 1 TD; Koch 1-1-0, -3. **Pit.** - Vick 26-19-0. 124. 1 TD.

RECEIVING: Bal. - Aiken 5-77, 1 TD; Smith 4-24; Boyle 3-12; Williams 2-17; Campanaro 2-16; Brown 2-9; Waller 1-17; Taliaferro 1-11; Juszczyk 1-3. Pit. - Bell 7-21; Brown 5-42; Heward-Bey 4-31, 1 TD; Wheaton 1-18; Coates 1-11; Miller 1-1.

Game #5 Pittsburgh 24, San Diego 20 Oct. 12, 2015 Qualcomm Stadium (67,658)

SAN DIEGO – RB Le'Veon Bell took a direct snap and scored on a one-yard run as time expired to lift the Steelers to a 24-20 victory on Monday Night Football.

San Diego scored on its first drive of the game, going 84 yards on five plays. QB Philip Rivers capped off the drive with a 12-yard pass to TE Antonio Gates to give the Chargers a 7-0 lead.

Late in the second quarter, Steelers' **K Chris Boswell** connected on a 47-yard field goal to cut the lead to 7-3 at halftime.

Pittsburgh got a splash play on defense late in the third quarter when **CB Antwon Blake** picked off Rivers and returned the football 70 yards for a touchdown to give the Steelers a 10-7 lead.

The Chargers tied the game 10-10 on their ensuing drive thanks to a 40-yard field goal by K Josh Lambo. On San Diego's next drive, Rivers connected with Gates again, this time for an 11-yard touchdown to give the Chargers a 17-10 advantage.

On the first play of the Steelers' ensuing drive, QB Mike Vick threw a 72-yard touchdown pass to WR Markus Wheaton to tie the game, 17-17.

Lambo made a 54-yard field goal with 2:56 left in the game. Vick then led the Steelers on a 12-play, 80-yard game-winning drive. On the drive, Vick had a 24-yard run, and he threw a 16-yard pass to **TE Heath Miller** that put the Steelers at the one-yard line.

GAME SUMMARY

STEELERS (3-2)	0	3	7	14	24
Chargers (2-3)	7	0	0	13	20

TEAM	Q	TIME	PLAY	DRIVE	SCORE
SD	1	9:50	Gates 12 yd. pass from Rivers (Lambo kick)	5-84; 2:22	0-7
PIT	2	4:24	Boswell 47 yd. FG	9-47; 5:38	3-7
PIT	3	3:21	Blake 70 yd. interception return (Boswell kick)		10-7
SD	4	14:49	Lambo 40 yd. FG	8-58; 3:32	10-10
SD	4	8:02	Gates 11 yd. pass from Rivers (Lambo kick)	8-60; 5:50	10-17
PIT	4	7:42	Wheaton 72 yd. pass from Vick (Boswell kick)	1-72; 0:20	17-17
SD	4	2:56	Lambo 54 yd. FG	12-44; 4:46	17-20
PIT	4	0:00	Bell 1 yd. run (Boswell kick)	12-80; 2:56	24-20

TEAM STATISTICS

	Steelers	Chargers
1st Downs	14	24
3rd Downs	5-14 (36%)	4-14 (29%)
4th Downs	0-0 (0%)	0-0 (0%)
Total Net Yard	ds 349	406
Plays-Avg.	56-6.2	69-5.9
Rushing Yard	s 155	52
Rush AttAvg	j. 27-5.7	19-2.7
Passing Yard	s 194	354
AttCompIn	t. 26-13-1	48-35-1
Sacks By	2-11	3-9
Punts-Avg.	8-40.3	5-53.4
Penalties	8-86	7-54
Fumbles-Los	t 0-0	1-1
Time of Poss	. 26:17	33:43

INDIVIDUAL STATISTICS

RUSHING: Pit. - Bell 21-111, 1 TD; Vick 1-24; D. Williams 5-20. **s.D.** - Gordon 15-42; Woodhead 4-10.

PASSING: Pit. - Vick 26-13-1, 203, 1 TD. **S.D.** - Rivers 48-35-1, 265, 2 TDs.

RECEIVING: Pit. - Bell 4-16; Miller 3-46; Brown 3-45; Heyward-Bey 2-24; Wheaton 1-72, 1 TD. **S.D.** - Gates 9-92, 2 TDs; Gordon 7-52; Allen 6-57; Woodhead 5-66; Green 5-50; Floyd 3-48.

Game #6 Pittsburgh 25, Arizona 13 Oct. 18, 2015 Heinz Field (63,846)

PITTSBURGH – QB Landry Jones connected with **WR Martavis Bryant** for an 88-yard touchdown to secure the 25-13 victory for the Steelers.

Arizona scored early in the first quarter as QB Carson Palmer found WR Michael Floyd for a three-yard touchdown. Pittsburgh got on the board midway through the second quarter as **K Chris Boswell** connected on a 47-yard field goal to cut the lead 7-3.

Cardinals' K Chandler Catanzaro made a 31-yard field goal with less than one minute to go to give Arizona a 10-3 lead at halftime.

Boswell made a 48-yard field goal on Pittsburgh's first drive of the second half to cut the lead 10-6. On Arizona's ensuing possession, **LB James Harrison** forced a fumble on Cardinals' WR John Brown that was recovered by **S Mike Mitchell**.

Jones came into the game for an injured **Mike Vick**. On Jones' first career completion, he threw an eight-yard touchdown to Bryant to give the Steelers a 12-10 advantage. Boswell added a 51-yard field goal midway through the third quarter to give Pittsburgh a 15-10 lead.

Catanzaro connected on a 39-yard field goal early in the fourth quarter, but Boswell made his fourth field goal of the game, from 28-yards out, to extend the Steelers lead to 18-13.

Arizona drove to the Steelers' 20-yard line but Palmer's pass was picked off by Mitchell in the endzone. Two plays later, Jones hit Bryant for the game-clinching touchdown.

GAME SUMMARY

Cardinals (4-2)	7	3	0	3	13
STEELERS (4-2)	0	3	12	10	25

TEAM	Q	TIME	PLAY	DRIVE	SCORE
ARZ	1	8:17	Floyd 3 yd. pass from Palmer (Catanzaro kick)	6-47; 2:57	0-7
PIT	2	6:06	Boswell 47 yd. FG	5-34; 3:12	3-7
ARZ	2	0:47	Catanzaro 31 yd. FG	13-68; 5:19	3-10
PIT	3	11:14	Boswell 48 yd. FG	7-31; 3:46	6-10
PIT	3	8:45	Bryant 8 yd. pass from Jones (Pass failed)	4-32; 1:36	12-10
PIT	3	2:32	Boswell 51 yd. FG	7-26; 3:28	15-10
ARZ	4	14:56	Catanzaro 39 yd. FG	6-61; 2:36	15-13
PIT	4	7:19	Boswell 28 yd. FG	13-68; 7:37	18-13
PIT	4	1:58	Bryant 88 yd. pass from Jones (Boswell kick)	2-90; 0:22	25-13

TEAM STATISTICS

	Cardinals	Steelers
1st Downs	21	14
3rd Downs	5-12 (42%)	3-12 (25%)
4th Downs	0-1 (0%)	0-0 (0%)
Total Net Yard	s 469	310
Plays-Avg.	66-7.1	53-5.8
Rushing Yards	5 5	141
Rush AttAvg	20-2.8	32-4.4
Passing Yards	414	169
AttCompInt	. 45-29-2	20-11-0
Sacks By	1-5	1-7
Punts-Avg.	3-43.0	5-47.6
Penalties	9-111	6-48
Fumbles-Lost	3-1	0-0
Time of Poss.	31:09	28:51

INDIVIDUAL STATISTICS

RUSHING: Ariz. - C. Johnson 14-40; D. Johnson 3-9; Ellington 1-7; Palmer 2-(-1). **Pit.** - Bell 24-88; Vick 5-47; Bryant 1-8; D. Williams 1-(-1); L. Jones 1-(-1).

PASSING: Ariz. - Palmer 45-29-2, 421, 1 TD. **Pit.** - L. Jones 12-8-0; 168. 2 TDs: Vick 8-3-0. 6.

RECEIVING: Ariz. - Jo. Brown 10-196; Fitzgerald 8-93; Floyd 5-50, 1 TD; Ellington 2-47; Niklas 1-13; Fells 1-9; D. Johnson 1-8; C. Johnson 1-5. **Pit.** - Bryant 6-137, 2 TDs; Brown 3-24; Wheaton 1-8; Miller 1-5.

Game #7 Kansas City 23, Pittsburgh 13 Oct. 25, 2015 Arrowhead Stadium (76,365)

KANSAS CITY – QB Alex Smith threw a six-yard touchdown to WR Chris Conley late in the fourth quarter to seal the 23-13 victory for the Chiefs at Arrowhead Stadium.

Kansas City scored on its opening drive when K Cairo Santos connected on a 30-yard field goal. Pittsburgh tied the game 3-3 on its ensuing drive on **K Chris Boswell**'s 24-yard field goal.

Santos made a 22-yarder on the Chiefs' next drive to give Kansas City a 6-3 lead. The Chiefs stopped the Steelers on Pittsburgh's fourth-and-one attempt and took over at their own 32-yard line. Santos then connected on a 27-yard field goal with one minute left to give Kansas City a 9-3 lead heaiding into halftime.

Midway through the third quarter, **QB Landry Jones** was picked off by Chiefs' S Eric Berry. On the Chiefs' ensuing drive, RB Charcandrick West scored on a one-yard run to give Kansas City a 16-3 advantage.

Jones led the Steelers on a six-play, 77-yard drive on Pittsburgh's next possession that he capped off with a 19-yard touchdown pass to WR Martavis Bryant. Boswell made a 36-yard field goal early in the fourth quarter to cut the lead to 16-13.

But on the Chiefs' next drive, Smith led the team 84 yards on eight plays that he capped off with the six-yard touchdown to Conley.

GAME SUMMARY

STEELERS (4-3)	3	0	7	3	13
Chiefs (2-5)	3	6	7	7	23

Q	TIME	PLAY	DRIVE SC	ORE
1	8:47	Santos 30 yd. FG	10-48; 4:08	0-3
1	0:59	Boswell 24 yd. FG	14-61; 7:48	3-3
2	8:55	Santos 22 yd. FG	13-77; 7:04	3-6
2	1:00	Santos 27 yd. FG	8-59; 3:41	3-9
3	4:23	West 1 yd. run (Santos kick)	9-53; 5:22	-16
3	1:40	Bryant 19 yd. pass from Jones (Boswell kick)	6-77; 2:43	0-16
4	10:17	Boswell 36 yd. FG	7-54; 3:56 13	3-16
4	5:13	Conley 6 yd. pass from Smith (Santos kick)	8-84; 5:04 13	3-23
	1 1 2 2 3 3 4	1 8:47 1 0:59 2 8:55 2 1:00 3 4:23 3 1:40 4 10:17	1 8:47 Santos 30 yd. FG 1 0:59 Boswell 24 yd. FG 2 8:55 Santos 22 yd. FG 2 1:00 Santos 27 yd. FG 3 4:23 West 1 yd. run (Santos kick) 3 1:40 Bryant 19 yd. pass from Jones (Boswell kick) 4 10:17 Boswell 36 yd. FG	1 8:47 Santos 30 yd. FG 10.48; 4:08 1 1 0:59 Boswell 24 yd. FG 14-61; 7:48 1 2 8:55 Santos 22 yd. FG 13-77; 7:04 2 1:00 Santos 27 yd. FG 8-59; 3:41 3 4:23 West 1 yd. run (Santos kick) 9-53; 5:22 3 3 1:40 Bryant 19 yd. pass from Jones (Boswell kick) 6-77; 2:43 11 4 10:17 Boswell 36 yd. FG 7-54; 3:56 17

TEAM STATISTICS

	Steelers	Chiefs
1st Downs	18	18
3rd Downs 2	10 (20%)	9-16 (56%)
4th Downs	1-2 (50%)	0-0 (0%)
Total Net Yards	339	377
Plays-Avg.	55-6.2	63-6.0
Rushing Yards	147	138
Rush AttAvg.	24-6.1	29-4.8
Passing Yards	192	239
AttCompInt.	26-19-2	32-21-0
Sacks By	2-12	2-17
Punts-Avg.	2-45.5	3-54.7
Penalties	1-5	6-66
Fumbles-Lost	1-1	0-0
Time of Poss.	27:34	32:26

INDIVIDUAL STATISTICS

RUSHING: Pit. - Bell 17-121; Bryant 1-13; D. Williams 4-9; Brown 1-6; L. Jones 1-(-2). **K.C.** - West 22-110, 1 TD; Thomas 1-13; Ware 2-8; Smith 3-5; Davis 1-2.

PASSING: Pit. - L. Jones 29-16-2, 209, 1 TD. **K.C.** - Smith 32-21-0, 251, 1 TD.

RECEIVING: Pit. - Brown 6-124; Bell 4-16; Bryant 3-45, 1 TD; Wheaton 2-16; D. Williams 1-8. **K.C.** - Conley 6-63, 1 TD; Kelce 5-73; Wilson 3-71; West 2-19; Thomas 2-12; Avant 2-11; O'Shaughnessy 1-2.

Game #8 Cincinnati 16, Pittsburgh 10 Nov. 1, 2015 Heinz Field (64,750)

PITTSBURGH – With less than three minutes remaining in the game, QB Andy Dalton threw a go-ahead nine-yard touchdown to WR A.J. Green, and K Mike Nugent made a 44-yard field goal to seal the 16-10 victory for the Bengals.

The Steelers scored on their opening drive, going 80 yards in 12 plays. **QB Ben Roethlisberger**, who returned to the starting lineup after missing the previous four games due to a knee injury, capped off the drive with a one-yard touchdown pass to **WR Antonio Brown**. Pittsburgh's offense would struggle to move the football the remainder of the game.

On the Bengals' ensuing drive, Nugent connected on a 44-yard field goal to cut the lead to 7-3. Nugent added a 45-yard field goal on the first play of the second quarter to cut the lead to 7-6, which was the halftime score.

Midway through the third quarter, K Chris Boswell connected on a 32-yard field goal to extend Pittsburgh's lead to 10-6. But it would be the final points for Pittsburgh on the afternoon.

Both defenses forced turnovers, but neither offense could capitalize until S Shawn Williams picked off Roethlisberger at the Pittsburgh 45-yard line. Dalton then led the Bengals on a six-play, 45-yard drive that he capped off with the goahead score to Green.

Pittsburgh took over but Roethlisberger threw an interception to S Reggie Nelson on the team's first play. Nugent then made his 44-yard field goal to seal the win.

The Steelers had one last chance to win the game. Roethlisberger led the team to the Bengals' 16-yard line, but his final pass was thrown out of the end zone.

GAME SUMMARY

STEELERS (4-4)		-4) 7	0	3	0	10	
TEAM	Q	TIME	PLAY			DRIVE	SCORE
PIT	1	7:46	Brown 1 yd. pass from	Roethlisberger ((Boswell kick)	12-80; 7:14	7-0

	×	1 1141	I LAI	DIVIAL A	
PIT	1	7:46	Brown 1 yd. pass from Roethlisberger (Boswell kick)	12-80; 7:14	7-0
CIN	1	2:50	Nugent 44 yd. FG	10-54; 4:56	7-3
CIN	2	14:55	Nugent 45 yd. FG	5-12; 1:46	7-6
PIT	3	6:27	Boswell 32 yd. FG	9-78; 4:16	10-6
CIN	4	2:57	Green 9 yd. pass from Dalton (Nugent kick)	6-45; 2:37	10-13
CIN	4	1:47	Nugent 44 yd. FG	4-0; 0:57	10-16

TEAM STATISTICS INDI

	Bengals	Steelers
1st Downs	16	21
3rd Downs 4	-15 (27%)	3-11 (27%)
4th Downs	0-0 (0%)	0-0 (0%)
Total Net Yards	296	356
Plays-Avg.	64-4.6	67-5.3
Rushing Yards	78	116
Rush AttAvg.	23-3.4	19-6.1
Passing Yards	218	240
AttCompInt.	38-23-2	45-28-3
Sacks By	3-13	3-22
Punts-Avg.	4-34.0	6-35.5
Penalties	10-94	10-91
Fumbles-Lost	2-0	0-0
Time of Poss.	29:51	30:09

INDIVIDUAL STATISTICS

10

16

RUSHING: Cin. - Hill 15-60; Bernard 1-12; Dalton 6-4; Jones 1-2. **Pit.** - D. Williams 9-71; Bell 10-45.

PASSING: Cin. - Dalton 38-23-2, 231, 1 TD. **Pit.** - Roethlisberger 45-28-3, 262, 1 TD.

RECEIVING: Cin. - Green 11-118, 1 TD; Eifert 4-39; Bernard 2-22; Jones 2-12; Sanu 2-10; Hewitt 1-22; Hill 1-8. **Pit. -** Miller 10-105; Brown 6-47, 1 TD; Bryant 4-49; D. Williams 4-39; Bell 2-13; Wheaton 1-5; Spaeth 1-4.

Game #9 Pittsburgh 38, Oakland 35 Nov. 8, 2015 Heinz Field (65,520)

PITTSBURGH – K Chris Boswell made a game-winning 18-yard field goal with two seconds remaining to give Pittsburgh a 38-35 victory over the Raiders at Heinz Field.

QB Derek Carr connected with WR Michael Crabtree for a 22-yard touchdown on Oakland's first drive. Boswell connected on a 34-yard field goal on the Steelers' ensuing drive to cut the lead 7-3. Pittsburgh would take an 11-7 lead on **RB DeAngelo Williams**' three-yard touchdown run.

Carr threw a 15-yard touchdown to WR Amari Cooper midway through the second quarter. Williams added another three-yard touchdown run, and Boswell made a 38-yard field goal to give Pittsburgh a 21-14 lead at halftime. Oakland would tie the game 21-21 on Carr's one-yard touchdown pass to TE Clive Walford midway through the third guarter.

QB Ben Roethlisberger threw a 14-yard touchdown to WR Martavis Bryant early in the fourth quarter to give the Steelers a 28-21 lead. On the next kickoff, FB Roosevelt Nix forced a fumble that was recovered by LB Anthony Chickillo. Roethlisberger then threw a four-yard touchdown to TE Jesse James to give the Steelers a 35-21 lead.

Oakland tied the game after two touchdowns, one on a 19-yard run by FB Jamize Olalwale and the other on Carr's 38-yard pass to Crabtree.

On Pittsburgh's final drive, **QB Landry Jones**, filling in for the injured Roethlisberger, connected with **WR Antonio Brown** for a 57-yard pass play to set up Boswell's gamewinning kick. Brown set single-game team records in receptions (17), receiving yards (284) and scrimmage yards (306).

GAME SUMMARY

Raiders (4-4)	7	7	7	14	35
STEELERS (5-4)	3	18	0	17	38

IEAW	Q		PLAY	DKIVE	SCORE
OAK	1	12:10	Crabtree 22 yd. pass from Carr (Janikowski kick)	3-66; 0:43	0-7
PIT	1	4:40	Boswell 34 yd. FG	9-43; 4:15	3-7
PIT	2	13:57	D. Williams 3 yd. run (Pass to Williams)	6-83; 2:39	11-7
OAK	2	6:05	Cooper 15 yd. pass from Carr (Janikowski kick)	7-40; 3:47	11-14
PIT	2	1:56	D. Williams 3 yd. run (Boswell kick)	9-78; 4:09	18-14
PIT	2	0:29	Boswell 38 yd. FG	5-39; 0:30	21-14
OAK	3	7:02	Walford 1 yd. pass from Carr (Janikowski kick)	9-90; 4:29	21-21
PIT	4	12:13	Bryant 14 yd. pass from Roethlisberger (Boswell kick)	9-91; 4:00	28-21
PIT	4	11:24	James 4 yd. pass from Roethlisberger (Boswell kick)	2-6; 0:41	35-21
OAK	4	9:32	Olawale 19 yd. run (Janikowski kick)	4-60; 1:52	35-28
OAK	4	1:15	Crabtree 38 yd. pass from Carr (Janikowski kick)	7-69; 1:00	35-35
PIT	4	0:02	Boswell 18 yd. FG	7-79; 1:13	38-35

TEAM STATISTICS

	Oakland	Steelers
1st Downs	24	27
3rd Downs	6-14 (43%)	6-17 (35%)
4th Downs	0-0 (0%)	1-2 (50%)
Total Net Yard	s 440	597
Plays-Avg.	69-6.4	81-7.4
Rushing Yard	s 139	195
Rush AttAvg	. 25-5.6	30-6.5
Passing Yards	301	402
AttCompInt	t. 44-24-1	50-28-1
Sacks By	1-11	0-0
Punts-Avg.	7-39.6	5-41.6
Penalties	3-21	5-42
Fumbles-Lost	5-3	1-1
Time of Poss.	27:56	32:04

INDIVIDUAL STATISTICS

RUSHING: Oak. - Murray 17-96; Reece 3-21; Olawale 1-19, 1 TD; Carr 2-3; Jones 2-0. **Pit.** - D. Williams 27-170, 2 TDs; Brown 2-22; Todman 1-3.

PASSING: Oak. - Carr 44-24-1, 301, 4 TDs. **Pit.** - Roethlisberger 44-24-1, 334, 2 TDs; L. Jones 6-4-0 79

RECEIVING: Oak. - Crabtree 7-108, 2 TDs; Cooper 7-88, 1 TD; Roberts 3-73; Rivera 2-16; Murray 2-(-1); Smith 1-10; Jones 1-6; Walford 1-1, 1 TD. **Pit.** - Brown 17-284; Miller 3-32; Bryant 3-31, 1 TD; D.Williams 2-55; James 2-13, 1 TD; Wheaton 1-(-2).

Bengals (7-0)

Game #10 Pittsburgh 30, Cleveland 9 Nov. 15, 2015 Heinz Field (64,402)

PITTSBURGH – The Steelers defeated the Cleveland Browns 30-9 at Heinz Field. The win marked the 12th straight home victory vs. Cleveland, the second-longest active home winning streak against a single opponent in the NFL.

QB Ben Roethlisberger entered the game in the first quarter after **QB Landry Jones** left the game due to an ankle injury.

Roethlisberger threw for 379 yards and three touchdowns. The 379 passing yards are the most in NFL history for a quarterback that did not start the game.

K Chris Boswell connected on a 24-yard field goal to give the Steelers a 3-0 lead. Browns' K Travis Coons tied the game with his 23-yard field goal. Boswell made a 34-yarder near the end of the first quarter to give Pittsburgh a 6-3 advantage.

With less than four minutes to go in the second quarter, Roethlisberger threw a four-yard touchown to WR Antonio Brown. The Steelers' defense forced a turnovers on the Browns' next drive. Roethlisberger then threw a 32-yard touchdown pass to WR Martavis Bryant to give the Steelers a 21-3 lead at halftime.

Boswell made a 25-yard field goal midway through the third quarter to extend Pittsburgh's lead to 24-3. Cleveland scored its lone touchdown of the game on QB Johnny Manziel's seven-yard pass to TE Gary Barnidge.

On Pittsburgh's ensuing drive, Roethlisberger threw a 56-yard touchdown to Brown to lift the Steelers to a 30-9 victory over the Browns.

The Steelers' defense had a season-high six sacks and held the Browns to just 15 rushing yards.

GAME SUMMARY

Browns (2-8)	3	0	0	6	9
STEELERS (6-4)	6	15	3	6	30

TEAM	Q	TIME	PLAY	DRIVE	SCORE
PIT	1	10:59	Boswell 24 yd. FG	4-6; 1:27	3-0
CLE	1	8:06	Coons 23 yd. FG	7-67; 2:53	3-3
PIT	1	4:45	Boswell 34 yd. FG	9-64; 3:21	6-3
PIT	2	3:27	Brown 4 yd. pass from Roethlisberger (Pass to Brown)	8-92; 3:49	14-3
PIT	2	0:37	Bryant 32 yd. pass from Roethlisberger (Boswell kick)	2-47; 0:28	21-3
PIT	3	8:33	Boswell 25 yd. FG	6-80; 1:38	24-3
CLE	4	12:28	Barnidge 7 yd. pass from Manziel (Kick failed)	2-11; 0:46	24-9
PIT	4	9:02	Brown 56 vd. pass from Roethlisberger (Kick failed)	7-80: 3:21	30-9

TEAM STATISTICS

	Browns	Steelers
1st Downs	20	22
3rd Downs	5-13 (38%)	3-10 (30%)
4th Downs	1-3 (33%)	0-1 (0%)
Total Net Yard	ds 342	459
Plays-Avg.	65-5.3	59-7.8
Rushing Yard	s 15	60
Rush AttAvg	J. 14-1.1	21-2.9
Passing Yard	s 327	399
AttCompIn	t. 45-33-1	37-25-1
Sacks By	1-3	6-45
Punts-Avg.	4-40.0	1-42.0
Penalties	12-188	5-50
Fumbles-Los	t 2-2	3-1
Time of Poss	32:43	27:17

INDIVIDUAL STATISTICS

RUSHING: Cle. - Manziel 3-17; Johnson, Jr. 4-10; Crowell 6-(-5); Benjamin 1-(-7). **Pit. -** D. Williams 17-54; Todman 2-8; Roethlisberger 2-(-2).

PASSING: Cle. - Manziel 45-33-1, 372, 1 TD. **Pit.** - Roethlisberger 33-22-1, 379, 3 TDs; L. Jones 4-3-0, 23.

RECEIVING: Cle. - Benjamin 7-113; Hawkins 7-69; Hartline 6-77; Barnidge 6-65, 1 TD; Johnson, Jr. 4-18; Gabriel 2-26; Crowell 1-4. **Pit.** - Brown 10-139, 2 TDs; Bryant 6-178, 1 TD; Miller 4-40; Wheaton 2-18; D. Williams 1-15; Nix 1-10; James 1-2.

Game #11 Seattle 39, Pittsburgh 30 Nov. 29, 2015 CenturyLink Field (69,055)

SEATTLE – The Seahawks scored 19 fourth-quarter points to beat the Steelers 39-30 at CenturyLink Field.

K Chris Boswell connected on a 44-yard field goal midway through the first quarter to give the Steelers an early 3-0 lead. Seattle took a 7-3 lead on QB Russell Wilson's 16-yard touchdown pass to WR Doug Baldwin. Wilson would throw for five touchdowns in the game, three of them to Baldwin.

WR Martavis Bryant gave Pittsburgh a 10-7 advantage on his 11-yard touchdown run. On Seattle's next drive, Wilson threw a 12-yard touchdown to WR Jermaine Kearse to give the Seahawks a 14-10 lead. RB DeAngelo Williams scored on a six-yard run, and the Steelers executed a two-point conversion with less than one minute remaining in the first half. Pittsburgh led 18-14 at the break.

Boswell made a 25-yard field goal on the Steelers' first drive of the second half to extend Pittsburgh's lead to 21-14. On the Steelers' next possession, **QB Ben Roethlisberger** was picked off by DL Ahtyba Rubin. Two plays later, RB Thomas Rawls scored on a one-yard run to cut the Steelers' lead to 21-20.

On Pittsburgh's first drive of the fourth quarter, Roethlisberger was picked off by CB Richard Sherman. Wilson threw a nine-yard touchdown pass to Kearse to give Seattle a 26-21 lead. Roethlisberger found **WR Markus Wheaton** for a 69-yard touchdown on the Steelers' next possession to give Pittsburgh a 27-26 advantage.

Wilson connected with Baldwin for a 30-yard touchdown to give Seattle a 32-27 lead. Pittsburgh cut the lead to 32-30 on Boswell's 22-yard field goal. But on Seattle's next possession, Wilson threw an 80-yard touchdown pass to Baldwin to seal the victory.

GAME SUMMARY

STEELERS (6-5) 3 15 3 9 30 Seahawks (6-5) 0 14 6 19 39

IEAM	Q	IIME	PLAY	DRIVE	SCORE
PIT	1	5:32	Boswell 44 yd. FG	12-58; 5:40	3-0
SEA	2	12:18	Baldwin 16 yd. pass from Wilson (Hauschka kick)	6-24; 2:27	3-7
PIT	2	8:39	Bryant 11 yd. run (Boswell kick)	7-49; 3:39	10-7
SEA	2	2:10	Kearse 12 yd. pass from Wilson (Hauschka kick)	11-85; 6:29	10-14
PIT	2	0:56	D. Williams 6 yd. run (Pass to James)	8-80; 1:14	18-14
PIT	3	5:51	Boswell 25 yd. FG	11-78; 6:58	21-14
SEA	3	3:00	Rawls 1 yd. run (Kick blocked)	2-37; 0:36	21-20
SEA	4	12:17	Kearse 9 yd. pass from Wilson (Pass failed)	4-39; 1:48	21-26
PIT	4	11:40	Wheaton 69 yd. pass from Roethlisberger (Pass failed)	3-80; 0:37	27-26
SEA	4	8:12	Baldwin 30 yd. pass from Wilson (Run failed)	6-73; 3:28	27-32
PIT	4	3:00	Boswell 22 yd. FG	14-71; 5:12	30-32
SEA	4	2:01	Baldwin 80 yd. pass from Wilson (Hauschka kick)	3-80; 0:59	30-39

TICS TEAM STATISTICS

	Steelers	Seahawks
1st Downs	26	21
3rd Downs 5	-11 (45%)	7-13 (54%)
4th Downs	0-1 (0%)	0-0 (0%)
Total Net Yards	538	436
Plays-Avg.	75-7.2	59-7.4
Rushing Yards	58	100
Rush AttAvg.	14-4.1	27-3.7
Passing Yards	480	336
AttCompInt.	59-37-4	30-21-0
Sacks By	2-9	2-10
Punts-Avg.	2-39.5	6-42.5
Penalties	6-65	8-76
Fumbles-Lost	1-0	2-0
Time of Poss.	32:00	28:00

INDIVIDUAL STATISTICS

RUSHING: Pit. - D. Williams 8-29, 1 TD; Roethlisberger 5-18; Bryant 1-11, 1 TD. Sea. - Rawls 21-81; 1 TD; Wilson 4-14; Jackson 1-4; Coleman 1-1.

PASSING: Pit. - Roethlisberger 55-36-2, 456, 1 TD; L. Jones 4-1-2, 34. **Sea.** - Wilson 30-21-0, 345, 5 TDs.

RECEIVING: Pit. - Wheaton 9-201, 1 TD; D. Williams 7-81; Brown 6-51; Bryant 5-69; Miller 5-45; Johnson 2-16; James 1-8; Nix 1-6; Spaeth 1-6. **Sea.** - Baldwin 6-145, 3 TDs; Graham 4-75; Kearse 4-47, 2 TDs; Lockett 3-38; Jackson 2-7; Smith 1-21; Willson 1-12.

Game #12 Pittsburgh 45, Indianapolis 10 Dec. 6, 2015 Heinz Field (58,701)

PITTSBURGH - WR Antonio Brown's 71-yard punt return for a touchdown capped off an explosive performance by the Steelers, as the team beat the Colts 45-10 on Sunday Night Football.

The game started with three combined turnovers in the first three minutes. K Adam Vinatieri connected on a 35-yarder to give the Colts the early 3-0 lead. K Chris Boswell made two field goals (29 and 51 yards) to give Pittsburgh a 6-3 lead at the end of the first quarter.

The Colts took a 10-6 lead on QB Matt Hasselbeck's nineyard touchdown pass to RB Frank Gore, but it would be the last points Indianapolis would score.

QB Ben Roethlisberger found Brown for a seven-yard touchdown to give the Steelers the lead for good, 14-10. Roethlisberger and WR Markus Wheaton connected on a five-yard touchdown to give Pittsburgh a 21-10 advantage at halftime.

On the Steelers' first possession of the second half, Roethlisberger threw a 68-yard touchdown to WR Martavis Bryant to extend the lead to 28-10. Roethlisberger and Brown connected again, this time in the fourth quarter on a five-yard touchdown to give the Steelers a 35-10 lead.

Boswell made a 42-yard field goal midway through the fourth quarter to extend Pittsburgh's lead to 38-10. Brown sealed the victory with his punt return for a touchdown.

Brown became the first player in team history to have two receiving touchdowns and one punt return for a touchdown in the same game.

GAME SUMMARY

Colts (6-6)	3	7	0	0	10
STEELERS (7-5)	6	15	7	17	45

TEAM	Q	TIME	PLAY	DRIVE	SCORE
IND	1	10:19	Vinatieri 35 yd. FG	4-8; 1:59	3-0
PIT	1	5:27	Boswell 29 yd. FG	10-69; 4:52	3-3
PIT	1	3:15	Boswell 51 yd. FG	4-5; 0:49	6-3
IND	2	8:26	Gore 9 yd. pass from Hasselbeck (Vinatieri kick)	4-46; 2:28	6-10
PIT	2	4:04	Brown 7 yd. pass from Roethlisberger (Pass to Johnson)	10-80; 4:22	14-10
PIT	2	0:10	Wheaton 5 yd. pass from Roethlisberger (Boswell kick)	8-60; 1:38	21-10
PIT	3	12:35	Bryant 68 yd. pass from Roethlisberger (Boswell kick)	3-75; 1:23	28-10
PIT	4	14:11	Brown 5 yd. pass from Roethlisberger (Boswell kick)	10-85; 4:23	35-10
PIT	4	6:29	Boswell 42 yd. FG	11-54; 6:24	38-10
PIT	4	4:01	Brown 71 vd. punt return (Boswell kick)		45-10

TEAM STATISTICS

	Colts	Steelers			
1st Downs	11	24			
3rd Downs 3	3-14 (21%)	8-13 (62%)			
4th Downs	1-3 (33%)	0-0 (0%)			
Total Net Yards	240	522			
Plays-Avg.	57-4.2	71-7.4			
Rushing Yards	54	158			
Rush AttAvg.	18-3.0	32-4.9			
Passing Yards	186	364			
AttCompInt.	34-20-2	39-24-0			
Sacks By	0-0	5-34			
Punts-Avg.	5-42.2	1-37.0			
Penalties	5-30	4-48			
Fumbles-Lost	1-1	4-2			
Time of Poss.	27:10	32:50			

INDIVIDUAL STATISTICS

RUSHING: Ind. - Gore 13-45; Herron 2-8; Hasselbeck 2-1; Tipton 1-0. Pit. - D. Williams 26-134; Roethlisberger 1-13; Toussaint 4-12; L. Jones 1-(-1).

PASSING: Ind. - Hasselbeck 26-16-2, 169, 1 TD; Whitehurst 8-4-0, 51. Pit. - Roethlisberger 39-24-0, 364. 4 TDs.

RECEIVING: Ind. - Fleener 4-20; Gore 3-49, 1 TD; Hilton 3-36; Herron 3-16; Johnson 2-44; Whalen 2-9; Moncrief 1-33; Tipton 1-7; Allen 1-6. Pit. - Brown 8-118, 1 TD; D. Williams 5-31; Bryant 4-114, 1 TD; Wheaton 3-50, 1 TD; James 3-30; Heyward-Bey 1-21.

Game #13 Pittsburgh 33, Cincinnati 20 Dec. 13, 2015 Paul Brown Stadium (65,564)

CINCINNATI - The Steelers' defense had three interceptions to help secure a 33-20 victory against the Bengals at Paul Brown Stadium.

Pittsburgh scored on its opening drive of the game as RB DeAngelo Williams scored on a one-yard run to give the Steelers a 7-0 lead. Cincinnati drove to the Pittsburgh four-yard line on its opening drive, but QB Andy Dalton was picked off by DE Stephon Tuitt. Dalton would leave the game due to a right thumb injury.

On the Steelers' ensuing drive, K Chris Boswell made a 42-yard field goal to give the Steelers a 10-0 lead. Boswell connected from 47-yards out midway through the second

quarter to give Pittsburgh a 13-0 advantage.

QB A.J. McCarron connected with WR A.J. Green for a 66yard touchdown to cut the lead to 13-7, but it would be the closest Cincinnati would get for the remainder of the game. Boswell made a 45-yard field goal late in the second quarter, and the Steelers led 16-7 at halftime.

On the Bengals' opening drive of the second half, CB William Gay picked off McCarron and returned the interception 23 yards for a touchdown to give Pittsburgh a 23-7 lead. K Mike Nugent's 27-yard field goal early in the third quarter cut the lead to 23-10. Boswell added a 31-yard field goal early in the fourth quarter to extend the Steelers' lead to 26-7.

Nugent made a 27-yard field goal early in the fourth quarter to cut the lead to 26-13. **S Robert Golden**'s interception of McCarron set up Williams' second rushing touchdown of the game to give the Steelers a 33-13 advantage. Cincinnati got a late touchdown when McCarron threw a five-yard pass to HB Rex Burkhead.

GAME SUMMARY

STEELERS (8-5)	7	9	7	10	33
Bengals (10-3)	0	7	3	10	20

TEAM	Q	TIME	PLAY	DRIVE	SCORE
PIT	1	9:23	D. Williams 1 yd. run (Boswell kick)	11-80; 5:37	7-0
PIT	2	12:33	Boswell 42 yd. FG	13-66; 7:27	10-0
PIT	2	7:00	Boswell 47 yd. FG	8-27; 3:46	13-0
CIN	2	6:23	Green 66 yd. pass from McCarron (Nugent kick)	2-80; 0:37	13-7
PIT	2	0:22	Boswell 45 yd. FG	6-27; 0:42	16-7
PIT	3	14:10	Gay 23 yd. interception return (Boswell kick)		23-7
CIN	3	10:10	Nugent 46 yd. FG	9-40; 4:00	23-10
PIT	4	14:56	Boswell 31 yd. FG	12-64; 7:04	26-10
CIN	4	10:06	Nugent 27 yd. FG	10-71; 4:50	26-13
PIT	4	3:49	D. Williams 1 yd. run	4-16; 1:25	33-13
CIN	4	1:03	Burkhead 5 yd. pass from McCarron (Nugent kick)	10-80; 2:46	33-20

TEAM STATISTICS

	Steelers	Bengals
1st Downs	22	22
3rd Downs	8-14 (57%)	3-8 (38%)
4th Downs	0-0 (0%)	0-0 (0%)
Total Net Yard	ds 354	385
Plays-Avg.	69-5.1	56-6.9
Rushing Yard	s 84	64
Rush AttAvg	y. 28-3.0	16-4.0
Passing Yard	s 270	321
AttCompIn	t. 39-30-1	37-25-3
Sacks By	3-18	2-12
Punts-Avg.	2-49.0	2-48.0
Penalties	5-82	4-27
Fumbles-Los	t 0-0	0-0
Time of Poss	35:47	24:13

INDIVIDUAL STATISTICS

RUSHING: Pit. - D. Williams 23-76, 2 TDs; Roethlisberger 1-6; Miller 1-2; Bryant 1-1; Jones 2-(-1). Cin. - Bernard 6-40; Hill 7-16; Mc-Carron 3-8.

PASSING: Pit. - Roethlisberger 39-30-1, 282. Cin. - McCarron 32-22-2, 280, 2 TDs; Dalton 5-3-1, 59. RECEIVING: Pit. - Miller 10-66; Brown 7-87; Bryant 7-49; Wheaton 4-65; D. Williams 2-15. Cin. - Green 6-132, 1 TD; Jones 6-61; Bernard 3-27; Eifert 2-42; Kroft 2-31; Sanu

2-24; Hill 2-8; Hewitt 1-9; Burkhead

www.steelers.com

Game #14 Pittsburgh 34, Denver 27 Dec. 20, 2015 Heinz Field (67,234)

PITTSBURGH – The Steelers overcame a 17-point deficit to beat the Broncos 34-27 in front of a record-setting crowd in the regular-season finale at Heinz Field. The 17-point comeback marked the largest comeback since October 5, 1997, when the Steelers trailed the Baltimore Ravens by 21 points and came back to win 42-34.

Pittsburgh's defense came up with a turnover on the Broncos' first drive, as **S Will Allen** forced a fumble that was recovered by **S Mike Mitchell**. Two plays later, **RB DeAngelo Williams** scored on a two-yard run to give Pittsburgh the early 7-0 lead. But it would be all Broncos for the remainder of the half.

QB Brock Osweiler threw three touchdowns and rushed for another as he led the team to 27 first-half points. Osweiler connected with WR Demaryius Thomas for an 18-yard touchdown to tie the game 7-7. Osweiler then threw a 61-yard touchdown to WR Emmanuel Sanders to make it 14-7. Osweiler scored on a seven yard run to make it 20-7.

K Chris Boswell made a 24-yard field goal midway through the second quarter to cut the lead to 20-10, but Osweiler threw a six-yard touchdown on Denver's ensuing drive to give the team a 27-10 lead. Boswell's 41-yard field goal late in the second quarter made it 27-13 at halftime.

The Steelers' defense shut down the Broncos in the second half, and **QB Ben Roethlisberger** threw three second-half touchdowns, two to **WR Antonio Brown** and one to **WR Markus Wheaton** to give Pittsburgh the 34-27 victory.

GAME SUMMARY

13

0

0

27

14

STEE	LE	RS (9-	·5)	7	6	7	14	34
TEAM	Q	TIME	PLAY				DRIVE S	SCORE
PIT	1	10:16	D. Willian	ns 2 yd. ru	ın (Boswell kic	k)	2-21; 0:53	7-0
DEN	1	4:41	Thomas 18	yd. pass fr	om Osweiler (Mcl	Manus kick)	12-85; 5:35	7-7
DEN	1	3:08	Sanders 6	l yd. pass fr	om Osweiler (Mcl	Manus kick)	1-61; 0:08	7-14
DEN	2	11:30	Osweiler	7 yd. run	(Kick failed)		10-50; 4:52	7-20
PIT	2	7:33	Boswell 2	24 yd. FG			12-73; 3:57	10-20
DEN	2	1:56	Thomas 6	yd. pass fro	m Osweiler (McM	anus kick)	10-80; 5:37	10-27
PIT	2	0:04	Boswell 4	11 yd. FG			10-51; 1:52	13-27
PIT	3	7:16	Brown 9 yo	I. pass from	Roethlisberger (E	Boswell kick)	7-58; 3:17	20-27
PIT	4	12:34	Wheaton 9	vd. pass fro	om Roethlisberge	r (Boswell kick)	5-60; 2:17	27-27

Brown 23 yd. pass from Roethlisberger (Boswell kick)

TEAM STATISTICS

Broncos (10-4)

	Broncos	Steelers
1st Downs	20	28
3rd Downs 9	-17 (53%)	7-15 (47%)
4th Downs	0-2 (0%)	0-0 (0%)
Total Net Yards	385	377
Plays-Avg.	71-5.4	75-5.0
Rushing Yards	104	23
Rush AttAvg.	25-4.2	17-1.4
Passing Yards	281	354
AttCompInt.	44-21-1	55-40-2
Sacks By	3-26	2-15
Punts-Avg.	6-43.0	6-38.7
Penalties	12-127	9-63
Fumbles-Lost	3-1	0-0
Time of Poss.	28:44	31:16

INDIVIDUAL STATISTICS

RUSHING: Den. - Hillman 14-48; Sanders 1-24; Osweiler 5-19, 1 TD; Anderson 4-14; Siemian 1-(-1). **Pit. -** D. Williams 14-26; Roethlisberger 3-(-3).

PASSING: Den. - Osweiler 44-21-1, 296, 3 TDs. **Pit.** - Roethlisberger 55-40-2, 380, 3 TDs.

RECEIVING: Den. - Sanders 10-181, 1 TD; Thomas 5-61, 2 TDs; Norwood 2-29; Daniels 2-14; Anderson 1-6; Davis 1-5. **Pit. -** Brown 16-189, 2 TDs; Bryant 10-87; Wheaton 6-62, 1 TD; D. Williams 5-30; Miller 3-12.

Game #15 Baltimore 20, Pittsburgh 17 Dec. 27, 2015

M&T Bank Stadium (71,261)

BALTIMORE – The Ravens stopped the Steelers on a fourth-down attempt late in the fourth quarter to seal the 20-17 victory at M&T Bank Stadium.

Baltimore scored on its first drive of the game as QB Ryan Mallett threw an eight-yard touchdown to WR Chris Matthews. Pittsburgh cut into the lead early in the second quarter on **K Chris Boswell**'s 34-yard field goal.

Ravens' K Justin Tucker made two second quarter field goals, one from 37 yards and one from 50 yards, to give Baltimore a 13-3 lead at halftime.

RB DeAngelo Williams scored on a one-yard run early in the fourth quarter to cut the lead to 13-10. Early in the fourth quarter, RB Javorius Allen extended the Ravens' lead to 20-10 on his three-yard touchdown run.

Midway through the fourth quarter, Williams scored his second touchdown of the game on a two-yard run. The Steelers' defense forced the Ravens to punt on their next possession.

Pittsburgh took over at its own 20-yard line. On fourthand-15, **QB Ben Roethlisberger**'s pass to **WR Markus Wheaton** fell incomplete, securing victory for the Ravens.

GAME SUMMARY

STEELERS (9-6)	0	3	7	7	17
Ravens (5-10)	7	6	0	7	20

TEAN	I Q	TIME	PLAY	DRIVE S	CORE
BAL	1	3:53	Matthews 8 yd. pass from Mallett (Tucker kick)	15-75; 7:07	0-7
PIT	2	14:48	Boswell 34 yd. FG	10-64; 4:05	3-7
BAL	2	10:01	Tucker 37 yd. FG	11-61; 4:47	3-10
BAL	2	1:17	Tucker 50 yd. FG	7-24; 3:21	3-13
PIT	3	11:18	D. Williams 1 yd. run (Boswell kick)	6-79; 3:01	10-13
BAL	4	10:35	Allen 3 yd. run (Tucker kick)	5-58; 2:20	10-20
PIT	4	6:33	D. Williams 2 yd. run (Boswell kick)	8-80; 4:02	17-20

TEAM STATISTICS

	Steelers	Ravens
1st Downs	21	22
3rd Downs	2-8 (25%)	9-18 (50%)
4th Downs	0-2 (0%)	0-0 (0%)
Total Net Yards	308	386
Plays-Avg.	57-5.3	73-5.3
Rushing Yards	110	121
Rush AttAvg.	20-5.5	31-3.9
Passing Yards	198	265
AttCompInt.	34-22-2	41-28-0
Sacks By	1-9	3-22
Punts-Avg.	3-43.7	6-39.0
Penalties	3-25	12-121
Fumbles-Lost	2-1	0-0
Time of Poss.	25:40	34:20

INDIVIDUAL STATISTICS

RUSHING: Pit. - D. Williams 17-100, 2 TDs; Toussaint 2-6; Bryant 1-4. **Bal. -** Allen 17-77, 1 TD; West 14-44.

PASSING: Pit. - Roethlisberger 43-24-2, 220. **Bal. -** Mallett 41-28-0, 274, 1 TD.

RECEIVING: Pit. - Brown 7-61; D. Williams 6-53; Miller 5-49; Wheaton 3-41; Heyward-Bey 1-10; Bryant 1-6; James 1-3. Roethlisberger 1-(-3). Den. - Aiken 8-66; Juszczyk 5-55; Allen 5-35; Butler 3-38; Matthews 3-19, 1 TD; Givens 2-45; M. Williams 2-16.

Game #17 Pittsburgh 28, Cleveland 12 Jan. 3, 2016 FirstEnergy Stadium (66,693)

CLEVELAND, Ohio - The Steelers beat the Browns, 28-12, at FirstEnergy Stadium to secure the team's 10th postseason berth since 2000.

The Steelers scored first as QB Ben Roethlisberger threw a two-yard touchdown pass to TE Heath Miller to give Pittsburgh a 7-0 lead. Browns' K Travis Coons connected on two field goals (29 and 38 yards) to cut Pittsburgh's lead to 7-6.

On Pittsburgh's next possession, Roethlisberger threw a 17-yard touchdown pass to WR Antonio Brown to extend the Steelers' lead to 14-6. Brown totaled 187 receiving yards on 13 receptions in the game.

Coons made a 33-yard field goal with no time left on the clock, and Pittsburgh led 14-9 at halftime.

K Chris Boswell made a 39-yard field goal early in the third quarter to give Pittsburgh a 17-9 advantage. Coons connected from 29 yards out to get the Browns within five points, 17-12.

Pittsburgh's defense though would shut out the Browns for the remainder of the game. Roethlisberger hit WR Markus Wheaton for an eight-yard touchdown, and Boswell connected from 21 yards out to give the Steelers the 28-12 victory. Roethlisberger finished the game with 349 passing yards and three touchdowns.

The Steelers recorded a season-high seven sacks in the game and forced four turnovers.

GAME SUMMARY

STEELERS (10-6)	7	7	3	11	28
Browns (3-13)	3	6	0	3	12

TEAM	Q	TIME	PLAY	DRIVE	SCORE
PIT	1	7:06	Miller 2 yd. pass from Roethlisberger (Boswell kick)	8-70; 4:18	7-0
CLE	1	1:11	Coons 29 yd. FG	6-13; 2:10	7-3
CLE	2	1:56	Coons 39 yd. FG	11-31; 5:18	7-6
PIT	2	0:58	Brown 17 yd. pass from Roethlisberger (Boswell kick)	6-80; 0:58	14-6
CLE	2	0:00	Coons 33 yd. FG	9-65; 0:58	14-9
PIT	3	9:39	Boswell 39 yd. FG	7-74; 2:33	17-9
CLE	4	14:53	Coons 29 yd. FG	17-62; 9:46	17-12
PIT	4	10:43	Wheaton 8 yd. pass from Roethlisberger (Pass to Toussai	int) 1-8; 0:06	25-12
PIT	4	7:40	Boswell 21 yd. FG	6-25; 2:57	28-12

TEAM STATISTICS

	Steelers	Browns
1st Downs	16	22
3rd Downs	2-8 (25%)	4-16 (25%)
4th Downs	0-0 (0%)	1-4 (25%)
Total Net Yards	379	263
Plays-Avg.	55-6.9	76-3.5
Rushing Yards	30	86
Rush AttAvg.	19-1.6	23-3.7
Passing Yards	349	177
AttCompInt.	36-24-2	46-24-2
Sacks By	7-63	0-0
Punts-Avg.	3-52.0	3-47.7
Penalties	9-45	8-47
Fumbles-Lost	1-1	3-2
Time of Poss.	26:03	33:57

INDIVIDUAL STATISTICS

RUSHING: Pit. - Toussaint 12-24; D. Williams 5-8; Roethlisberger 2-(-2). Cle. - Crowell 15-53, Davis 3-22; Johnson, Jr. 4-11; Benjamin 1-0.

PASSING: Pit. - Roethlisberger 36-24-2, 349, 3 TDs. Cle. - Davis 46-24-2, 240.

RECEIVING: Pit. - Brown 13-187, 1 TD; Wheaton 3-57, 1 TD; Miller 3-18, 1 TD; Heyward-Bey 2-74; D. Williams 2-13; Bryant 1-0. Cle. - Barnidge 8-66; Jennings 6-45; Benjamin 5-53; Johnson, Jr. 4-34; Pryor 1-42.

AFC Wild Card Game Pittsburgh 18, Cincinnati 16 Jan. 9, 2016 Paul Brown Stadium (63,257)

CINCINNATI, Ohio - K Chris Boswell connected on a game-winning 35-yard field goal with 14 seconds remaining in the game to beat the Bengals, 18-16, in the AFC Wild Card Game at Paul Brown Stadium.

Pittsburgh led 15-0 after three quarters, thanks to three Boswell field goals and a 10-yard touchdown pass from QB Ben Roethlisberger to WR Martavis Bryant.

The Steelers defense also forced three turnovers (one interception and two fumbles) in the first three guarters to help give Pittsburgh the 15-point advantage.

On the final play of the third quarter, Roethlisberger injured his shoulder, and he was taken to the locker room to be evaluated. On Cincinnati's ensuing possession, RB Jeremy Hill scored on a one-yard run to cut the lead to 15-7.

After a Steelers' punt, the Bengals marched into Steelers' territory where K Mike Nugent made a 36-yard field goal to cut Pittsburgh's lead to 15-10.

Shortly after the two-minute warning, Cincinnati took a 16-15 lead when QB AJ McCarron threw a 25-yard touchdown pass to WR A.J. Green. On Pittsburgh's ensuing drive, QB **Landry Jones**, filling in for Roethlisberger, was picked off by LB Vontaze Burfict.

LB Ryan Shazier though would force a fumble on Hill, which was recovered by CB Ross Cockrell, giving the Steelers one more chance. Roethlisberger came back into the game and led the team on a nine-play, 74-yard drive that was capped off by Boswell's game-winning 35-yarder.

GAME SUMMARY

STEELERS (11-6)	0	6	9	3	18
Bengals (12-5)	0	0	0	16	16

TEAM	Q	TIME	PLAY	DRIVE	SCORE
PIT	2	2:27	Boswell 39 yd. FG	6-20; 2:30	3-0
PIT	2	0:33	Boswell 30 yd. FG	9-63; 1:16	6-0
PIT	3	10:09	Boswell 34 yd. FG	5-47; 2:04	9-0
PIT	3	5:02	Bryant 10 yd. pass from Roethlisberger (Pass failed)	6-82; 3:29	15-0
CIN	4	13:57	Hill 1 yd. run (Nugent kick)	3-46; 0:50	15-7
CIN	4	5:12	Nugent 36 yd. FG	13-70; 5:59	15-10
CIN	4	1:50	Green 25 yd. pass from McCarron (Run failed)	7-45; 1:38	15-16
CIN	4	0:14	Boswell 35 yd. FG	9-74; 1:09	18-16

TEAM STATISTICS

	Steelers	Bengals
1st Downs	21	19
3rd Downs	2-13 (15%)	5-15 (33%)
4th Downs	1-1 (100%)	1-1 (100%)
Total Net Yard	ds 369	279
Plays-Avg.	69-5.3	68-4.1
Rushing Yard	s 167	91
Rush AttAvg	j. 29-5.8	24-3.8
Passing Yard	s 202	188
AttCompIn	t. 36-20-1	41-23-1
Sacks By	3-24	4-38
Punts-Avg.	7-41.9	6-42.5
Penalties	10-142	8-79
Fumbles-Los	t 2-1	5-3
Time of Poss	30:37	29:23

INDIVIDUAL STATISTICS

RUSHING: Pit. - Todman 11-65; Toussaint 17-58; Bryant 1-44. Cin. - Hill 12-50, 1 TD; Bernard 6-28; McCarron 5-9; Burkhead 1-4.

PASSING: Pit. - Roethlisberger 31-18-0, 229, 1 TD; Jones 5-2-1, 11. Cin. - McCarron 41-23-1, 212, 1 TD.

RECEIVING: Pit. - Brown 7-119; Bryant 5-29, 1 TD; Toussaint 4-60; Wheaton 2-23; Miller 2-9. Cin. - Green 5-71, 1 TD; Eifert 5-58; Jones 4-32; Hill 3-27; Sanu 3-17; Bernard 2-2; Burkhead 1-5.

AFC Divisional Playoff Denver 23, Pittsburgh 16 Jan. 17, 2016

Sports Authority Field at Mile High (79,956)

DENVER – The Broncos beat the Steelers 23-16 in the 2015 AFC Divisional Playoff at Sports Authority Field at Mile High.

Denver K Brandon McManus connected on two first quarter field goals to give the Broncos an early 6-0 lead. Pittsburgh took a 7-6 lead late in the first quarter on **RB Fitzgerald Toussaint**'s one-yard touchdown run.

K Chris Boswell made a 43-yard field goal early in the second quarter to extend the Steelers' lead to 10-6. McManus' 51-yard field goal as time expired in the first half cut Pittsburgh's lead to 10-9 at the break.

Teams exchanged field goals in the third quarter, and the Steelers led 13-12 heading into the final period. Pittsburgh traveled to Denver's 34-yard line early in the fourth quarter, but CB Bradley Roby forced a fumble on Toussaint that was recovered by DE DeMarcus Ware.

QB Peyton Manning then led Denver on a 13-play drive that was capped off by RB C.J. Anderson's one-yard run. After a successful two-point conversion, Denver led 20-13.

The Broncos held the Steelers on fourth down. McManus made a 45-yard field goal to extend Denver's lead to 23-13. Boswell made a 47-yard field goal with 19 seconds remaining in the game to cut the lead to 23-16 but Pittsburgh's onside kick attempt was recovered by Denver, ending the game.

GAME SUMMARY

STEELERS (11-7)	7	3	3	3	16
Broncos (13-4)	6	3	3	11	23

TEAM	Q	TIME	PLAY	DRIVE	SCORE
DEN	1	11:21	McManus 28 yd. FG	5-20; 1:57	0-3
DEN	1	3:40	McManus 41 yd. FG	4-8; 1:26	0-6
PIT	1	1:22	Toussaint 1 yd. run (Boswell kick)	5-80; 2:18	7-6
PIT	2	10:19	Boswell 43 yd. FG	7-60; 3:53	10-6
DEN	2	0:00	McManus 51 yd. FG	11-62; 3:14	10-9
PIT	3	9:32	Boswell 28 yd. FG	8-69; 2:19	13-9
DEN	3	2:45	McManus 41 yd. FG	7-30; 3:08	13-12
DEN	4	3:00	Anderson 1 yd. run (Pass to Thomas)	13-65; 6:52	13-20
DEN	4	0:53	McManus 45 yd. FG	4-3; 0:56	13-23
PIT	4	0:19	Boswell 47 yd. FG	4-51; 0:34	16-23

TEAM STATISTICS

	Steelers	Broncos
1st Downs	16	19
3rd Downs 2-	-12 (17%)	3-15 (20%)
4th Downs	0-2 (0%)	0-1 (0%)
Total Net Yards	396	324
Plays-Avg.	59-6.7	71-4.6
Rushing Yards	85	109
Rush AttAvg.	19-4.5	33-3.3
Passing Yards	311	215
AttCompInt.	37-24-0	37-21-0
Sacks By	1-7	3-28
Punts-Avg.	6-39.7	6-47.0
Penalties	5-38	4-49
Fumbles-Lost	2-1	1-0
Time of Poss.	28:27	31:33

INDIVIDUAL STATISTICS

RUSHING: Pit. - Bryant 2-40; Toussaint 12-39, 1 TD; Todman 5-6. **Den. -** Anderson 15-72, 1 TD; Hillman 16-38; Manning 2-(-1).

PASSING: Pit. - Roethlisberger 37-24-0, 339. **Den. -** Manning 37-21-0, 222.

RECEIVING: Pit. - Bryant 9-154; Wheaton 5-30; Toussaint 3-2; Heyward-Bey 2-64; Coates 2-61; James 1-22; Miller 1-5; Spaeth 1-1. Den. - Sanders 5-85; Thomas 4-40; Fowler 2-35; Latimer 2-18; Green 2-14; Anderson 2-11; Daniels 2-10; Norwood 1-10; Caldwell 1-(-1).



Steelers 2015 Attendance

Steelers Home Attendance

The Steelers drew 517,854 fans to their eight home games during the 2015 season, averaging 64,731 per home game, both new team records. Since Heinz Field opened in 2001, the Steelers have averaged at least 57,000 fans per game each season.

Pittsburgh had a season-high 67,234 fans in Week 14 versus Denver.

The Steelers have sold out 341 straight regular-season games at home, dating back to Nov. 5, 1972 versus Cincinnati

Below are the Steelers' all-time home attendance figures since 1970:

since 19			
<u>Year</u>	Games	Total Attendance	Avg.
		318,698	
1971	7	323,812	46,259
1972	7	340,549	48,650
1973	8	377,351	47,169
1974	7	325,457	46,494
1975	7	341,205	48,744
		330,620	
1977	7	337,156	48,165
		380,258	
		391,931	
		424,106	
		420,964	
		208,890	
1983	8	462,587	57,823
1984	8	447,288	55,911
1985	8	436,069	54,509
1986	8	414,937	51,867
		353,402	
1988	8	396,044	49,506
		383,494	
1990	8	434,769	54,346
1991	8	406,935	50,867
1992	8	427,782	53,410
		440,927	
		461,272	
		455,913	
		466,944	
1997	8	462,532	57,817
1998	8	464,619	58,077
		416,618	
		440,428	
2001***	8	499,191	62,399
2002	8	490,274	61,284
2003	8	477,584	59,698
		507,385	
		507,434	
		499,461	
		496,675	
		503,125	
		507,882+	
2010	8	504,669	63,084
2011	8	504,279	63,035
		489,135	
		458,489	
2014	8	497,811	62,226
2015	8	517,854	64,731+
^ Plave	a tour home a	names due to plavers' strike	2

- * Played four home games due to players' strike.
- ** Played seven home games due to players' strike.
- *** Inaugural season at Heinz Field.
- + Team Record

Breakdown Of 2015 Attendance

The Steelers drew an average of 64,731 fans to each home game in 2015. It marked the 22nd time in the last 23 seasons and the 16th consecutive season that the Steelers have averaged more than 55,000 fans at each home game.

The Steelers continued to be one of the most popular road teams in 2015. Pittsburgh drew 535,858 fans on the road, an average of 66,982 fans per game.

Steelers 2015 Regular-Season Attendance Numbers

	<u>Home</u>	<u>Road</u>
1.	San Francisco (66,472)	New England (66,829)
2.	Baltimore (66,929)	St. Louis (52,433)
3.	Arizona (63,846)	San Diego (67,658)
4.	Cincinnati (64,750)	Kansas City (76,365)
5.	Oakland (65,520)	Seattle (69,055)
6.	Cleveland (64,402)	Cincinnati (65,564)
7.	Indianapolis (58,701)	Baltimore (71,261)
8.	Denver (67,234)	Cleveland (66,693)

Top 10 Home Crowds In Steelers History

The Steelers set the single-game home attendance record (67,234) this season against the Denver Broncos in Week 14.

The Steelers overall attendance record at Three Rivers Stadium was 61,545 during the 1994 AFC Championship Game (Jan. 15, 1995) versus the San Diego Chargers. Pittsburgh's top regular-season attendance figure at Three Rivers was 60,808 on Dec. 18, 1994, versus the Cleveland Browns.

	<u>Date</u>	Opponent	Attendance
1.	Dec. 20, 2015	Denver	67,234
2.	Oct. 1, 2015	Baltimore	66,929
3.	Jan. 23, 2011	New York Jets*	66,662
4.	Sept. 20, 2015	San Francisco	66,472
5.	Oct. 25, 2009	Minnesota	65,597
6.	Nov. 8, 2015	Oakland	65,520
7.	Nov. 15, 2009	Cincinnati	65,392
8.	Jan. 18, 2009	Baltimore*	65,350
9.	Jan. 23, 2005	New England*	65,242
10.	Oct. 17, 2010	Cleveland	65,168

^{*} Playoff Game

					* _	Divisio	on Char	npion	·		·		# -	Wild Card						
	AF	CCENTR	AL DIVI	SION	14	5-2	3-4	1-6	4-3	12	5-7	6-6	5-7	6-6	10	8-2	6-4	7-3	2-8	
					15	6-2	4-4	1-7	5-3	13	6-7	7-6	5-8	6-7	11	8-3	6-5	7-4	2-9	
		19	080		16	7-2	4-5	1-8	6-3	14	7-7	7-7	5-9	6-8	12	9-3	7-5	8-4	2-10	
Wk	CIN	CLE*		PIT						15	7-8	8-7	5-10	7-8	13	10-3	8-5	9-4	3-10	
1	0-1	0-1	0-1	1-0			<u>19</u>	83		16	7-9	8-8	5-11	7-9	14	11-3	9-5	9-5	4-10	
2	0-2	0-2	1-1	2-0	Wk	CIN	CLE	HOU	PIT*						15	11-4	9-6	10-5	4-11	
3	1-2	1-2	2-1	2-1	1	0-1	0-1	0-1	0-1			<u>19</u>	<u>986</u>		16	12-4	10-6	10-6	5-11	
4	1-3	2-2	3-1	3-1	2	0-2	1-1	0-2	1-1	Wk	CIN	CLE*	HOU	PIT						
5	1-4	2-3	3-2	4-1	3	0-3	2-1	0-3	2-1	1	0-1	0-1	1-0	0-1			<u>19</u>	89		
6	2-4	3-3	3-3	4-2	4	1-3	3-1	0-4	2-2	2	1-1	1-1	1-1	0-2	Wk	CIN	CLE*	HOU#	PIT#	
7	3-4	4-3	4-3	4-3	5	1-4	3-2	0-5	3-2	3	2-1	1-2	1-2	0-3	1	0-1	1-0	0-1	0-1	
8	3-5	5-3	5-3	4-4	6	1-5	4-2	0-6	4-2	4	2-2	2-2	1-3	1-3	2	1-1	2-0	1-1	0-2	
9	3-6	6-3	6-3	5-4	7	1-6	4-3	0-7	5-2	5	3-2	3-2	1-4	1-4	3	2-1	2-1	1-1	0-2	
10	3-7	7-3	7-3	6-4	8	2-6	4-4	0-8	6-2	6	4-2	4-2	1-5	1-5	4	3-1	3-1	2-2	2-2	
11	3-8	7-4	8-4	7-4	9	3-6	5-4	0-9	7-2	7	5-2	4-3	1-6	1-6	5	4-1	3-2	2-3	2-3	
12	3-9	8-4	8-4	7-5	10	4-6	5-5	0-10	8-2	8	5-3	5-3	1-7	2-6	6	4-2	3-3	3-3	3-3	
13	4-9	9-4	8-5	8-5	11	4-7	6-5	1-10	9-2	9	6-3	6-3	1-8	3-6	7	4-3	4-3	4-3	3-4	
14	5-9	10-4	9-5	8-6	12	5-7	7-5	1-11	9-3	10	6-4	7-3	2-4	3-7	8	5-3	5-3	4-4	4-4	
15	6-9	10-5	10-5	9-6	13	5-8	8-5	1-12	9-4	11	7-4	7-4	2-9	4-7	9	5-4	6-3	5-4	4-5	
16	6-10	11-5	11-5	9-7	14	6-8	8-6	1-13	9-5	12	8-4	8-4	3-9	4-8	10	5-5	7-3	6-4	4-6	
					15	7-8	8-7	2-13	10-5	13	8-5	9-4	3-10	4-9	11	6-5	7-3-1	7-4	5-6	
			<u> 181</u>		16	7-9	9-7	2-14	10-6	14	9-5	10-4	3-11	5-9	12	6-6	7-4-1	7-5	6-6	
Wk			HOU	PIT						15	9-5	11-4	4-11	6-9	13	7-6	7-5-1	8-5	6-7	
1	1-0	0-1	1-0	0-1			<u>19</u>			16	10-6	12-4	5-11	6-10	14	7-7	7-6-1	9-5	7-7	
2	2-0	0-2	2-0	0-2	Wk	CIN	CLE		PIT*						15	8-7	8-6-1	9-6	8-7	
3	2-1	1-2	2-1	1-2	1	0-1	0-1	0-1	0-1	100	OIN		9 <u>87</u>	DIT	16	8-8	9-6-1	9-7	9-7	
4	3-1	2-2	2-2	2-2	2	0-2	0-2	0-2	1-1	Wk	CIN		HOU#	PIT			10	00		
5	3-2	2-3	3-2	3-2	3	0-3	0-3	0-3	2-1	1	1-0	0-1	1-0	1-0	18/1	OIN!*	<u>19</u>		DIT	
6	4-2	2-4	4-2	4-2	4	0-4	1-3	0-4	2-2	2	1-1	1-1	1-1	1-1	Wk	CIN*		HOU#	PIT	
7	5-2	3-4	4-3	4-3	5	0-5 1-5	1-4	0-5	3-2					Player Strike)	1	1-0	1-0	0-1	0-1	
8 9	5-3 6-3	4-4 4-5	4-4 4-5	5-3 5-4	6	1-5 1-6	1-5 1-6	0-6 0-7	3-3 4-3	5	1-2 2-2	2-1 2-2	2-1 3-1	2-1 2-2	3	2-0 3-0	1-1 1-2	0-2 1-2	1-1 1-2	
10	0-3 7-3	4-5 4-6	4-5 5-5	5-4 5-5	8	2-6	1-0 1-7	0-7	4-3 4-4	6	2-2	3-2	3-1	2-2 3-2	4	3-0 3-1	1-2	2-2	1-3	
11	8-3	5-6	5-6	6-5	9	3-6	1-8	0-0	5-4	7	2-3	3-2 4-2	3-2 4-2	3-2 4-2	5	3-1 4-1	2-3	2-2	2-3	
12	9-3	5-7	5-7	7-5	10	3-7	2-8	0-7	6-4	8	2-4	4-2	5-2	4-3	6	4-1	2-3	3-3	3-3	
13	10-3	5-8	5-8	8-5	11	4-7	2-9	1-10	6-5	9	2-6	5-3	5-3	5-3	7	5-2	2-4	4-3	3-4	
14	10-3	5-6	6-8	8-6	12	4-8	3-9	2-10	6-6	10	3-6	6-3	6-3	5-4	8	5-3	2-6	4-4	4-4	
15	11-4	5-10	6-9	8-7	13	5-8	4-9	2-10	7-6	11	3-7	7-3	6-4	6-4	9	5-4	2-7	4-5	5-4	
16	12-4	5-11	7-9	8-8	14	6-8	4-10	3-11	7-7	12	3-8	7-4	6-5	6-5	10	6-4	2-8	5-5	5-5	
10	12 1	5 11	, ,	0 0	15	7-8	4-11	3-12	8-7	13	4-8	7-5	7-5	7-5	11	6-5	2-9	6-5	6-5	
		19	82		16	8-8	5-11	3-13	9-7	14	4-9	8-5	7-6	8-5	12	7-5	2-10	6-6	6-6	
Wk	CIN+	CLE+		PIT+	10	0 0	0 11	0 10	, ,	15	4-10	9-5	8-6	8-6	13	7-6	2-11	7-6	7-6	
1	1-0	1-0	0-1	1-0			19	85		16	4-11	10-5	9-6	8-7	14	7-7	3-11	8-6	8-6	
2	1-1	1-1	1-1	2-0	Wk	CIN	CLE*	HOU	PIT						15	8-7	3-12	8-7	9-6	
3				Player Strike)	1	0-1	0-1	1-0	1-0			19	988		16	9-7	3-13	9-7	9-7	
4			•	Player Strike)	2	0-2	1-1	1-1	1-1	Wk	CIN*		HOU#	PIT			0			
5			•	Player Strike)	3	0-3	1-2	1-2	2-1	1	1-0	1-0	1-0	1-0			19	91		
6				Player Strike)	4	1-3	2-2	1-3	2-2	2	2-0	1-1	2-0	1-1	Wk	CIN		HOU*	PIT	
7				Player Strike)	5	1-4	3-2	1-4	2-3	3	3-0	2-1	2-1	1-2	1	0-1	0-1	1-0	1-0	
8				Player Strike)	6	2-4	4-2	1-5	2-4	4	4-0	2-2	3-1	1-3	2	0-2	1-1	2-0	1-1	
9				Player Strike)	7	2-5	4-3	2-5	3-4	5	5-0	3-2	3-2	1-4	3	0-3	2-1	3-0	2-1	
10	2-1	2-1	1-2	3-0	8	3-5	4-4	3-5	3-5	6	6-0	3-3	4-2	1-5	4	0-4	2-2	3-1	2-2	
11	3-1	2-2	1-3	3-1	9	4-5	4-5	4-5	4-5	7	6-1	4-3	5-2	1-6	5	0-5	2-3	4-1	3-2	
12	4-1	2-3	1-4	4-1	10	5-5	4-6	4-6	5-5	8	7-1	5-3	5-3	2-6	6	0-6	2-4	5-1	3-3	
13	5-1	2-4	1-5	4-2	11	5-6	5-6	4-7	6-5	9	7-2	6-3	6-3	2-7	7	0-7	3-4	6-1	3-4	

					*	_	Divisi	on Ch	ampion		1 700	20	. 5)			# — \	Wild Card	1					
8	0-8	4-4	7-1	3-5	Т	6	0-6	5-1	1-5	4-:	2	3	1-2	2-1	3-0		1-2	ī		200	10		
9	1-8	4-4	7-1	3-6		7	0-7	6-1	1-6			4	1-3	3-1			2-2	Wk	CIN	CLE BAL#		FN*	PIT
10	1-9	4-6	8-2	4-6		8	0-8	6-2	1-7			5	1-4	3-2			3-2			0-1 1-0			0-1
11	1-10	4-7	9-2	4-7		9	1-8	7-2	1-8			6	1-5	3-3			4-2	2	0-1	1-1 2-0			Bye
12	1-11	5-7	9-3	5-7		10	2-8	8-2	1-9	7-		7	1-6	3-4	5-2	3-4	5-2	3	0-2	2-1 2-1			0-2
13	2-11	6-7	9-4	5-8		11	2-9	8-3	1-10	8-	3	8	1-7	4-4	5-3	4-4	6-2	4	0-3	2-2 3-1	2-2	2-1	0-3
14	2-12	6-8	10-4	5-9		12	2-10	9-3	1-11	9-	3	9	2-7	4-5	6-3	4-5	6-3	5	0-4	2-3 4-1	2-3	3-1	1-3
15	2-13	6-9	11-4	6-9		13	2-11	9-4	1-12		3	10	3-7	4-6	7-3	5-5	7-3	6	0-5	2-4 5-1	2-4	4-1	2-3
16	3-13	6-10	11-5	7-9		14	2-12	10-4	1-13			11	3-8	4-6-1	8-3		8-3	7	0-6	2-5 5-2		5-1	3-3
						15	2-13	10-5	1-14			12		4-7-1			8-4	8	1-6	2-6 5-3		6-1	4-3
10/1-	OIN		99 <u>2</u>	DIT*		16	3-13	11-5	2-14	12-	4	13			9-4		9-4	9	2-6	2-7 5-4		7-1	5-3
Wk 1	CIN 1-0	CLE 0-1	HUU# 0-1	PIT*					1995			14		5-8-1 6-8-1	9-5 10-5		10-4 11-4	10	2-7 2-8	2-8 6-4 3-8 7-4	,	8-1 8-2	5-4 5-5
2	2-0	0-1	1-1	1-0 2-0		Wk	CIN	CLE		JAX	PIT*	16		6-9-1	11-5		11-4	12		3-9 8-4		0-2 9-2	5-6
3	2-1	1-2	2-1	3-0		1	1-0	0-1	1-0	0-1	1-0	10	, ,	0 7 1	11.0	0.0	11.0			3-10 9-4		9-3	6-6
4	2-2	1-3	3-1	3-1		2	2-0	1-1	1-1	0-2	2-0				1998					3-11 Bye			7-6
5	2-3	2-3	4-1	3-2		3	2-1	1-2	1-2	0-3	2-1	Wk	CIN	BAL		TEN	PIT			3-12 10-4	7-7 1		7-7
6	2-4	3-3	4-2	4-2		4	2-2	2-2	2-2	0-4	2-2	1	0-1	0-1	1-0	1-0	1-0	16	4-11	3-13 11-4	7-8 1	2-3	8-7
7	2-5	4-3	5-2	5-2		5	2-3	2-3	2-3	1-4	3-2	2	1-1	1-1	2-0	1-1	2-0	17	4-12	Bye 12-4	7-9 1	3-3	9-7
8	3-5	4-4	5-3	6-2		6	2-4	2-4	2-4	2-4	3-3	3	1-2	1-2			2-1						
9	4-5	5-4	5-4	6-3		7	3-4	2-5	2-5	2-5	3-4	4	1-3	2-2			3-1		011	200			DIT*
10	4-6	5-5	6-4	7-3		8	3-5 3-6	3-5	3-5	3-5	4-4	5	2-3	2-3			3-2	Wk		CLE BAL#			PIT*
11	4-7	5-6	6-5 7-5	8-3		9 10	3-0 4-6	4-5 4-6	4-5 4-6	3-6 3-7	5-4 6-4	6 7	2-4 2-5	2-4 2-5			4-2 5-2	1	1-0	0-1 1-0 1-1 1-1	1-0		0-1
12 13	4-8 4-9	6-6 7-6	7-5 8-5	9-3 10-3		11	4-0 4-7	4-0 4-7	4-0	3-8	0-4 7-4	8	2-5	2-3			5-2 5-3	3	2-0 2-1	2-1 2-1			Bye 1-1
14	4-10	7-0 7-7	8-6	10-3		12	5-7	5-7	5-7	3-9	8-4	9	2-7	3-6			6-3	4	2-2		2-1	,	2-1
15	5-10	7-8	9-6	10-5		13	5-8	5-8	5-8	3-10	9-4	10	2-8	3-7			6-4	5	3-2	3-2 3-2		1-3	3-1
16	5-11	7-9	10-6	11-5		14	6-8	5-9	5-9	3-11	10-4	11	2-9	4-7			7-4	6		4-2 3-3	,	2-3	4-1
						15	6-9	6-9	6-9	3-12	11-4	12	2-10	5-7	9-3	6-6	7-5	7	4-3	Bye 4-3	2-4	2-4	5-1
			993			16	7-9	7-9	7-9	4-12	11-5	13	2-11	5-8	10-3	7-6	7-6	8	Вуе	4-3 5-3	2-5	3-4	5-2
Wk	CIN		HOU*	PIT#									2-12	5-9			7-7	9	4-4	4-4 6-3		3-5	6-2
1	0-1	1-0	0-1	0-1		\A/I.	OIN		<u>1996</u>	1.6.37.11	DIT*		3-12	5-10			7-8	10	4-5	5-4 6-4		4-5	7-2
2	0-2	2-0	1-1	0-2		Wk 1	0-1	BAL 1-0	HOU . 0-1	1-0	PIT* 0-1	16	3-13	6-10	11-5	8-8	7-9	11	4-6	6-4 7-4 6-5 8-4		4-6 5-6	8-2 9-2
3 4	0-3 0-4	3-0 3-1	1-2 1-3	1-2 2-2		2	0-1	1-0	1-1	1-0	1-1				1999			12	4-7 4-8	6-6 Bye			9-2 10-2
5	0-4	3-1	1-3	3-2			1-2	1-2	2-1	1-2		Wk	CIN	CLE		X* TEN#	PIT			6-7 8-5			
6	0-6	4-2	2-4	4-2		4	1-3	2-2	2-2	1-3	3-1	1				-0 1-0				6-8 9-5			
7	0-7	5-2	3-4	4-3		5	1-4	2-3	3-2	2-3	4-1	2				2-0 2-0		16	5-10	7-8 9-6	6-9	7-8	12-3
8	0-8	5-3	4-4	5-3		6	1-5	2-4	4-2	2-4	5-1	3	0-3	0-3	1-2	2-1 3-0	2-1	17	6-10	7-9 10-6	6-10	7-9	13-3
9	0-9	5-4	5-4	6-3		7	1-6	2-5	5-2	3-4	5-2	4				3-1							
10	0-10	5-5	6-4	6-4		8	2-6	3-5	5-3	3-5	6-2	5				I-1 4-1			į	AFC NORTH	DIVISIO	<u>N</u>	
11	1-10	5-6	7-4	6-5		9	3-6	3-6	5-4	3-6	7-2	6				5-1 Bye				000			
12	1-11	6-6	8-4	7-5		10	4-6 4-7	3-7	6-4 4 E	4-6	7-3					ye 5-1		10/12	DΛI	200	_	DI	IT*
13 14	1-12 2-12	6-7 6-8	9-4 10-4	8-5 8-6		11 12	4-7 5-7	3-8 3-9	6-5 6-6	4-7 5-7	8-3 9-3				3-5	5-1 6-1 7-1 6-2	-	Wk 1	BAL 0-1		CLE# 0-1		IT*)-1
15	3-12	7-8	11-4	8-7		13	5-8	4-9	7-6	6-7	9-4				3-6			2	0-2		1-1)-2
16	3-13	7-9	12-4	9-7		14	6-8	4-10	7-7		10-4				4-6			3	Bye		2-1		ye
	0.0						7-8	4-11	7-8		10-5				4-7 10			4	1-2		2-2		I-2
		19	994					4-12	8-8		10-6					-1 9-3		5	2-2		2-3		1-3
Wk	CIN	CLE#	HOU	PIT*								14	4-10	2-12	6-7 12	2-1 10-3	5-8	6	2-3	3 0-6	2-4	2	2-3
1	0-1	1-0	0-1	0-1					<u> 1997</u>							3-1 11-3		7	3-3	,	3-4		3-3
2	0-2	1-1	0-2	1-1		Wk				TEN						3-2 12-3		8	3-4		4-4		1-3
3	0-3	2-1	0-3	2-1			1-0	0-1		1-0	0-1	17	4-12	Вуе	8-8 14	I-2 13-3	6-10	9	3-5		4-5		5-3
4	0-4	3-1	1-3	2-2		2	1-1	1-1	2-0	1-1	1-1							10	4-5	5 1-8	Bye	5-3	i- I
5	0-5	4-1	1-4	3-2	I							I						1					

									(1900	-20	13)								
					* —	Divisio	n Cham	npion					# —	Wild Card					
11	4-6	1-9	5-5	5-4-1	6	2-3	5-1	2-3	3-2			200	าย		1.	0.4	0.11	F 0	10.0
12	5-6	1-10	6-5	6-4-1	7	2-4	5-2	2-4	4-2	Wk	BAL#	CIN	CLE	PIT*	14	9-4	2-11	5-8	10-3
13	6-6	1-11	6-6	7-4-1	8	2-5	6-2	2-5	5-2	1	1-0	0-1	0-1	1-0	15	10-4	3-11	5-9	10-4
										1					16	11-4	4-11	5-10	11-4
14	6-7	1-12	7-6	7-5-1	9	2-6	7-2	3-5	6-2	2	Bye	0-2	0-2	2-0	17	12-4	4-12	5-11	12-4
15	7-7	1-13	7-7	8-5-1	10	2-7	Вуе	3-6	7-2	3	2-0	0-3	0-3	2-1					
16	7-8	2-13	8-7	9-5-1	11	3-7	7-3	4-6	7-3	4	2-1	0-4	1-3	3-1					
17	7-9	2-14	9-7	10-5-1	12	3-8	8-3	4-7	7-4	5	2-2	0-5	Bye	4-1			201	11	
					13	4-8	9-3	4-8	7-5	6	2-3	0-6	2-3	Bye	Wk	BAL*	CIN	CLE	PIT#
		200	<u>)3</u>		14	4-9	10-3	4-9	8-5	7	3-3	0-7	2-4	5-1	1	1-0	1-0	0-1	0-1
Wk	BAL*	CIN	CLE	PIT	15	5-9	11-3	5-9	9-5	8	4-3	0-8	3-4	5-2	2	1-1	1-1	1-1	1-1
1	0-1	0-1	0-1	1-0	16	6-9	11-4	5-10	10-5	9	5-3	1-8	3-5	6-2	3	2-1	1-2	2-1	2-1
2	1-1	0-2	0-2	1-1	17	6-10	11-5	6-10	11-5	10	6-3	Bye	3-6	6-3	4	3-1	2-2	2-2	2-2
3	2-1	0-3	1-2	2-1						11	6-4	1-8-1	4-6	7-3	5	Bye	3-2		3-2
4	2-2	1-3	1-3	2-2			200)6		12	7-4	1-9-1	4-7	8-3	_	•	3-2 4-2	Bye	
5	Bye	1-4	2-3	2-3	Wk	BAL*	CIN	CLE	PIT	13	8-4	1-10-1	4-8	9-3	6	4-1		2-3	4-2
6	3-2	Bye	3-3	2-4	1	1-0	1-0	0-1	1-0	14	9-4	1-11-1	4-9	10-3	7	4-2	Bye	3-3	5-2
7	3-3	2-4	3-4	Bye	2	2-0	2-0	0-2	1-1	15	9-5	2-11-1	4-10	11-3	8	5-2	5-2	3-4	6-2
8	4-3	3-4	3-5	2-5	3	3-0	3-0	0-3	1-2	16	10-5	3-11-1	4-11	11-4	9	6-2	6-2	3-5	6-3
9	5-3	3-4		2-6	4	4-0	3-0	1-3		17		4-11-1	4-11		10	6-3	6-3	3-6	7-3
		3-5 4-5	Bye						Bye	17	11-3	4-11-1	4-12	12-4	11	7-3	6-4	4-6	Bye
10	5-4		3-6	3-6	5	4-1	Bye	1-4	1-3			200	20		12	8-3	7-4	4-7	8-3
11	5-5	5-5	4-6	3-7	6	4-2	3-2	Bye	2-3	100	DAL #	200		DIT	13	9-3	7-5	4-8	9-3
12	6-5	6-5	4-7	4-7	7	Bye	4-2	1-5	2-4	Wk	BAL#	CIN*	CLE	PIT	14	10-3	7-6	4-9	10-3
13	7-5	7-5	4-8	4-8	8	5-2	4-3	2-5	2-5	1	1-0	0-1	0-1	1-0	15	10-4	8-6	4-10	10-4
14	8-5	7-6	4-9	5-8	9	6-2	4-4	2-6	2-6	2	2-0	1-1	0-2	1-1	16	11-4	9-6	4-11	11-4
15	8-6	8-6	4-10	5-9	10	7-2	4-5	3-6	3-6	3	3-0	2-1	0-3	1-2	17	12-4	9-7	4-12	12-4
16	9-6	8-7	4-11	6-9	11	8-2	5-5	3-7	4-6	4	3-1	3-1	0-4	2-2					
17	10-6	8-8	5-11	6-10	12	9-2	6-5	3-8	4-7	5	3-2	4-1	1-4	3-2			201	12	
					13	9-3	7-5	4-8	5-7	6	3-3	4-2	1-5	4-2	Wk	BAL*	CIN#	CLE	PIT
		<u>200</u>			14	10-3	8-5	4-9	6-7	7	Bye	5-2	1-6	5-2	1	1-0	0-1	0-1	0-1
Wk	BAL	CIN	CLE	PIT*	15	11-3	8-6	4-10	7-7	8	4-3	Bye	1-7	Bye	2	1-1	1-1	0-2	1-1
1	0-1	0-1	1-0	1-0	16	12-3	8-7	4-11	7-8	9	4-4	6-2	Bye	6-2	3	2-1	2-1	0-3	1-2
2	1-1	1-1	1-1	1-1	17	13-3	8-8	4-12	8-8	10	5-4	7-2	1-8	6-3	4	3-1	3-1	0-4	Bye
3	2-1	1-2	1-2	2-1						11	5-5	7-3	1-9	6-4	5	4-1	3-2	0-5	2-2
4	2-2	1-3	2-2	3-1			200	<u>)7</u>		12	6-5	8-3	1-10	6-5	6	5-1	3-3	1-5	2-3
5	3-2	Bye	2-3	4-1	Wk	BAL	CIN	CLE	PIT*	13	6-6	9-3	1-11	6-6	7	5-2	3-4	1-6	3-3
6	Bye	1-4	3-3	5-1	1	0-1	1-0	0-1	1-0	14	7-6	9-4	2-11	6-7	8	Bye	Bye	2-6	4-3
7	4-2	2-4	3-4	Bye	2	1-1	1-1	1-1	2-0	15	8-6	9-5	3-11	7-7	9	6-2	3-5	2-7	5-3
8	4-3	2-5	Bye	6-1	3	2-1	1-2	1-2	3-0	16	8-7	10-5	4-11	8-7	10	7-2	4-5		
9	5-3	3-5	3-5	7-1	4	2-2	1-3	2-2	3-1	17	9-7	10-6	5-11	9-7				Bye	6-3
10	6-3	4-5	3-6	8-1	5	3-2	Bye	2-3	4-1						11	8-2	5-5	2-8	6-4
11	7-3	4-6	3-7	9-1	6	4-2	1-4	3-3	Bye			<u>20</u>	10		12	9-2	6-5	3-8	6-5
12	7-4	5-6	3-8	10-1	7	4-3	2-4	Bye	4-2	Wk	BAL#	CIN	CLE	PIT*	13	9-3	7-5	4-8	7-5
13	7-5	6-6	3-9	11-1	8	Bye	2-5	4-3	5-2	1	1-0	0-1	0-1	1-0	14	9-4	7-6	5-8	7-6
14	7 3		3-10	12-1	9	4-4	2-6	5-3	6-2	2	1-1	1-1	0-2	2-0	15	9-5	8-6	5-9	7-7
14	8-5	6-1																E 10	7-8
15	8-5 9-6	6-7													16	10-5	9-6	5-10	
15 14	8-6	6-8	3-11	13-1	10	4-5	3-6	5-4	7-2	3	2-1	2-1	0-3	3-0	16 17	10-5 10-6	9-6 10-6	5-10 5-11	8-8
16	8-6 8-7	6-8 7-8	3-11 3-12	13-1 14-1	10 11	4-5 4-6	3-6 3-7	5-4 6-4	7-2 7-3	3 4	2-1 3-1	2-1 2-2	0-3 1-3	3-0 3-1			10-6	5-11	8-8
	8-6	6-8	3-11	13-1	10 11 12	4-5 4-6 4-7	3-6 3-7 4-7	5-4 6-4 7-4	7-2 7-3 8-3	3 4 5	2-1 3-1 4-1	2-1 2-2 2-3	0-3 1-3 1-4	3-0 3-1 Bye		10-6	10-6 <u>201</u>	5-11 1 <u>3</u>	8-8
16	8-6 8-7	6-8 7-8 8-8	3-11 3-12 4-12	13-1 14-1	10 11 12 13	4-5 4-6 4-7 4-8	3-6 3-7 4-7 4-8	5-4 6-4 7-4 7-5	7-2 7-3 8-3 9-3	3 4 5 6	2-1 3-1 4-1 4-2	2-1 2-2 2-3 Bye	0-3 1-3 1-4 1-5	3-0 3-1 Bye 4-1		10-6 BAL	10-6	5-11 13 CLE	8-8
16 17	8-6 8-7 9-7	6-8 7-8 8-8	3-11 3-12 4-12	13-1 14-1 15-1	10 11 12 13 14	4-5 4-6 4-7 4-8 4-9	3-6 3-7 4-7 4-8 5-8	5-4 6-4 7-4 7-5 8-5	7-2 7-3 8-3 9-3 9-4	3 4 5 6 7	2-1 3-1 4-1 4-2 5-2	2-1 2-2 2-3 Bye 2-4	0-3 1-3 1-4 1-5 2-5	3-0 3-1 Bye 4-1 5-1	17	10-6	10-6 <u>201</u>	5-11 1 <u>3</u>	
16 17 Wk	8-6 8-7 9-7	6-8 7-8 8-8 200 CIN*	3-11 3-12 4-12 05 CLE	13-1 14-1 15-1 PIT#	10 11 12 13 14 15	4-5 4-6 4-7 4-8 4-9 4-10	3-6 3-7 4-7 4-8 5-8 5-9	5-4 6-4 7-4 7-5 8-5 9-5	7-2 7-3 8-3 9-3 9-4 9-5	3 4 5 6 7 8	2-1 3-1 4-1 4-2 5-2 Bye	2-1 2-2 2-3 Bye 2-4 2-5	0-3 1-3 1-4 1-5 2-5 Bye	3-0 3-1 Bye 4-1 5-1 5-2	17 Wk	10-6 BAL	10-6 <u>201</u> CIN*	5-11 13 CLE	PIT
16 17 Wk 1	8-6 8-7 9-7 BAL 0-1	6-8 7-8 8-8 200 CIN* 1-0	3-11 3-12 4-12 05 CLE 0-1	13-1 14-1 15-1 PIT# 1-0	10 11 12 13 14 15 16	4-5 4-6 4-7 4-8 4-9 4-10 4-11	3-6 3-7 4-7 4-8 5-8 5-9 6-9	5-4 6-4 7-4 7-5 8-5 9-5 9-6	7-2 7-3 8-3 9-3 9-4 9-5 10-5	3 4 5 6 7 8 9	2-1 3-1 4-1 4-2 5-2 Bye 6-2	2-1 2-2 2-3 Bye 2-4 2-5 2-6	0-3 1-3 1-4 1-5 2-5 Bye 3-5	3-0 3-1 Bye 4-1 5-1 5-2 6-2	17 Wk 1	10-6 BAL 0-1	10-6 201 CIN* 0-1	5-11 13 CLE 0-1	PIT 0-1
16 17 Wk 1 2	8-6 8-7 9-7 BAL 0-1 0-2	6-8 7-8 8-8 200 CIN* 1-0 2-0	3-11 3-12 4-12 05 CLE 0-1 1-1	13-1 14-1 15-1 PIT# 1-0 2-0	10 11 12 13 14 15	4-5 4-6 4-7 4-8 4-9 4-10	3-6 3-7 4-7 4-8 5-8 5-9	5-4 6-4 7-4 7-5 8-5 9-5	7-2 7-3 8-3 9-3 9-4 9-5	3 4 5 6 7 8 9	2-1 3-1 4-1 4-2 5-2 Bye 6-2 6-3	2-1 2-2 2-3 Bye 2-4 2-5 2-6 2-7	0-3 1-3 1-4 1-5 2-5 Bye 3-5 3-6	3-0 3-1 Bye 4-1 5-1 5-2 6-2 6-3	17 Wk 1 2	10-6 BAL 0-1 1-1	10-6 201 CIN* 0-1 1-1	5-11 13 CLE 0-1 0-2	PIT 0-1 0-2
16 17 Wk 1 2 3	8-6 8-7 9-7 BAL 0-1 0-2 Bye	6-8 7-8 8-8 200 CIN* 1-0 2-0 3-0	3-11 3-12 4-12 05 CLE 0-1 1-1 1-2	13-1 14-1 15-1 PIT# 1-0 2-0 2-1	10 11 12 13 14 15 16	4-5 4-6 4-7 4-8 4-9 4-10 4-11	3-6 3-7 4-7 4-8 5-8 5-9 6-9	5-4 6-4 7-4 7-5 8-5 9-5 9-6	7-2 7-3 8-3 9-3 9-4 9-5 10-5	3 4 5 6 7 8 9 10	2-1 3-1 4-1 4-2 5-2 Bye 6-2 6-3 7-3	2-1 2-2 2-3 Bye 2-4 2-5 2-6 2-7 2-8	0-3 1-3 1-4 1-5 2-5 Bye 3-5 3-6 3-7	3-0 3-1 Bye 4-1 5-1 5-2 6-2 6-3 7-3	17 Wk 1 2 3	10-6 BAL 0-1 1-1 2-1	10-6 201 CIN* 0-1 1-1 2-1	5-11 I3 CLE 0-1 0-2 1-2	PIT 0-1 0-2 0-3
16 17 Wk 1 2	8-6 8-7 9-7 BAL 0-1 0-2	6-8 7-8 8-8 200 CIN* 1-0 2-0	3-11 3-12 4-12 05 CLE 0-1 1-1	13-1 14-1 15-1 PIT# 1-0 2-0	10 11 12 13 14 15 16	4-5 4-6 4-7 4-8 4-9 4-10 4-11	3-6 3-7 4-7 4-8 5-8 5-9 6-9	5-4 6-4 7-4 7-5 8-5 9-5 9-6	7-2 7-3 8-3 9-3 9-4 9-5 10-5	3 4 5 6 7 8 9	2-1 3-1 4-1 4-2 5-2 Bye 6-2 6-3	2-1 2-2 2-3 Bye 2-4 2-5 2-6 2-7	0-3 1-3 1-4 1-5 2-5 Bye 3-5 3-6	3-0 3-1 Bye 4-1 5-1 5-2 6-2 6-3	17 Wk 1 2 3 4	10-6 BAL 0-1 1-1 2-1 2-2	201 CIN* 0-1 1-1 2-1 2-2	5-11 I3 CLE 0-1 0-2 1-2 2-2	PIT 0-1 0-2 0-3 0-4

					(1980-	2015)
					* — Division Champion	# — Wild Card
7	3-4	5-2	3-4	2-4		
8	Bye	6-2	3-5	2-5		
9	3-5	6-3	4-5	2-6		
10	4-5	6-4	Bye	3-6		
11	4-6	7-4	4-6	4-6		
12	5-6	Bye	4-7	5-6		
13	6-6	8-4	4-8	5-7		
14	4-6	9-4	4-9	5-8		
15	8-6	9-5	4-10	6-8		
16	8-7	10-5	4-11	7-8		
17	8-8	11-5	4-12	8-8		
		20	14			
Wk	BAL#	CIN#	CLE	PIT*		
1	0-1	1-0	0-1	1-0		
2	1-1	2-0	1-1	1-1		
3	2-1	3-0	1-2	2-1		
4	3-1	Bye	Bye	2-2		
5	3-2	3-1	2-2	3-2		
6	4-2	3-1-1	3-2	3-3		
7	5-2	3-2-1	3-3	4-3		
8	5-3	4-2-1	4-3	5-3		
9	5-4	5-2-1	5-3	6-3		
10	6-4	5-3-1	6-3	6-4		
11	Bye	6-3-1	6-4	7-4		
12	7-4	7-3-1	7-4	Bye		
13	7-5	8-3-1	7-5	7-5		
14	8-5	8-4-1	7-6	8-5		
15	9-5	9-4-1	7-7	9-5		
16		10-4-1	7-8	10-5		
17	10-6	10-5-1	7-9	11-5		
	D.4.1	201		DIT#		
Wk	BAL	CIN*	CLE	PIT#		
1	0-1	1-0	0-1	0-1		
2	0-2	2-0	1-1	1-1		
3	0-3	3-0	1-2	2-1		
4 5	1-3 1-4	4-0 5-0	1-3 2-3	2-2 3-2		
6	1-4	6-0	2-3 2-4	3-2 4-2		
7	1-6		2-4 2-5	4-2		
8	2-6	Bye 7-0	2-5	4-3 4-4		
9	Bye	8-0	2-7	5-4		
10	2-7	8-1	2-8	6-4		
11	3-7	8-2	Bye	Вуе		
12	4-7	9-2	2-9	6-5		
13	4-8	10-2	2-10	7-5		
14	4-9	10-3	3-10	8-5		
15	4-10	11-3	3-11	9-5		
16	5-10	11-4	3-12	9-6		
17	5-11	12-4	3-13	10-6		
					The state of the s	

STEELERS NFL RANKINGS (1970-2015)

	Total	OFFENSE Rushing	Passing	Total	DEFENSE Rushing	Passing	TURNOVERS Ratio (ranking)
1970	20	12	18	14	12	17	-10
1971	17	13	14t	18	5	26	+7
1972	13	2	22	8	6	10	+22
1973	11	8	15	4	5	5	+15
1974	8	2	21	1	6	1	+7
1975	7	2	14	4	8	4	+2
1976	9	1	22	1	1	6	+15
1977	4	7	5	7	5	12	-5
1978	8t	14	12	3	2	12	+11
1979	1	2	2	2	4	10	-10
1980	6	15	6	12	7	22	-2
1981	11	5	13	22	8	26	-5
1982	8	8	17	17	1	23	0
1983	22	4	27	3	7	5	+2
1984	8	6t	15	5	4	15	+2 (11)
1985	13	13	13	6	12	2	-1
1986	20	7	24	18	15	18	-3 (16)
1987	25	5	28	13	4	23	+11 (4t)
1988	15	6	21	28	14	27	-6 (22t)
1989	28	18	28	19	19t	16	+11 (3t)
1990	22	13	25	1	11	1	+10 (5)
1991	20	17	18	22	11	26	0 (11t)
1992	9	4	21	13	17t	8	+11 (2)
1993	7	6	13	3	3	15	+11 (3t)
1994	13	1	23	2	7	3	+14 (1)
1995	6	12	8	3	2	6	0 (14t)
1996	15	2	27	2	3	5	+7 (7t)
1997	6	1	23	6	1	18	+1 (14)
1998	25	7	29	12	13	18	-3 (18)
1999	22	10	26	11	26	4	+3 (12t)
2000	18	4	29	7	12	9	+14 (6)
2001	3	1	21	1	1	4	+7 (9t)
2002	4	9	7	3	1	20	0 (15t)
2003	22	31	14	9	12	11	-3 (21)
2004	16	2	28	1	1	4	+11 (5t)
2005	15	5	24	4	3	16	+7 (9t)
2006	7	10	9	9	3	20	-8 (27t)
2007	17	3	22	1	3	3	+3 (12)
2008	22	23	17	1	2	1	+4 (11t)
2009	7	19	9	5	3	16	-3 (20)
2010	14	11	14	2	1	12	+17 (2)
2011	12	14	10	1	8	1	-13 (28t)

STEELERS NFL RANKINGS (1970-2015)

	Total	OFFENSE Rushing	Passing	Total	DEFENSE Rushing	Passing	TURNOVERS Ratio (ranking)
2012	21	26	14	1	2	1	-10 (24t)
2013	20	27t	12	13	21	9	-4 (20t)
2014	2	16	2	18	6	27	0 (16t)
2015	3	16	3	21	5	30	+2 (16)

Steelers In Domes Since 1970 (33-29)

Astrodome	Kingdome	Silverdome	Metrodome	Superdome	*Lucas Oil Stadium
1970 W (7-3)	1981 L (24-21)	1983 L (45-3)	1993 W (45-17)	1981 W (20-6)	1984 L (17-16)
1971 L (29-3)	1982 L (16-0)	1989 W (22-3)	2005 W (18-3)	1984 L (27-24)	1991 W (21-3)
1972 W (9-3)	1983 W (27-21)	1998 L (19-16/OT)	Record: 3-2	1990 W (9-6)	2005 L (26-7) and ^W (21-18)
1973 W (36-7)	1986 L (30-0)	Record:1-2		2002 L (32-29)	2011 W (23-20)
1974 W (13-7)	1993 L (16-6)			2010 L (20-10)	Record: 3-2
1975 W (32-9)	1994 L (30-13)			Record: 2-3	
1976 W (21-0)	Record: 1-5				
1977 L (27-10)					
1978 W (13-3)					
1979 L (20-17)					
1980 L (6-0)					
1981 L (21-20)					
1982 W (24-10)					
1983 W (40-28)					
1984 L (23-20/OT)					
1985 W (30-7)					
1986 W (22-16/OT)					
1987 L (24-16)					
1988 W (37-24)					
1989 L (27-0) and ^	W (26-23/OT)				
1990 L (34-14)					
1991 L (31-6)					
1992 W (29-24)					
1993 L (23-3)					
1994 W (12-9/OT)					
1995 W (34-17)					

Georgia Dome	**Edward Jones Dome	Ford Field	Reliant Stadium	Univ. of Phx. Stadium	AT&T Stadium
1996 W (20-17)	2007 W (41-24)	+2005 W (21-10)	2005 W (27-7)	2007 L (21-14)	#2010 L (31-25)
2006 L (41-38/OT)	2015 W (12-6)	2009 W (28-20)	2011 L (17-10)	2011 W (32-20)	2012 L (27-24/OT)
2014 W (27-20)	Record: 2-0	Record: 2-0	Record: 1-1	Record: 1-1	Record: 0-2

Record: 2-1

1996 L (23-13) Record: 16-12

#Super Bowl XLV vs. Green Bay

^{*}The Colts formerly played at the RCA Dome (1984-2008), which was originally named the Hoosier Dome (switched names in 1994).

^{**}The Edward Jones Dome was formerly the TWA Dome and the Dome at America's Center (switched names in 2002).

[^]Playoff Game

⁺Super Bowl XL vs. Seattle

STEELERS RUSHING COMBINATIONS (1969-2015)

<u>Year</u> 2015	Player DeAngelo William	Att.	Yds. 907	Avg. 4.5	TD	Long 55	<u>Year</u> 1993	Player Leroy Thompson	Att.	Yds. 763	Avg. 3.7	TD 3	Long 36
2013	Le'Veon Bell	113	556	4.5 4.9	3	42	1993	Barry Foster	177	703	4.0	8	38
	Total	313	1,463	4.5 4.7	14	55		Total	382	1,474	3.8	11	38
2014	Le'Veon Bell	290	1,361	4.7	8	81	1992	Barry Foster	390	1,690	4.3	11	69
	LeGarrette Blour		266	4.1	2	50		Leroy Thompson	35	157	4.5	1	25
	Total	355	1,627	4.6	10	81		Total	425	1,847	4.3	12	69
2013	Le'Veon Bell	244	860	3.5	8	43	1991	Merril Hoge	165	610	3.7	2	24
	Jonathan Dwyer	49	197	4.0	0	30		Barry Foster	96	488	5.1	1	56t
	Total	293	1,057	3.6	8	43		Total	261	1,098	4.2	3	56t
2012	Jonathan Dwyer		623	4.0	2	34	1990	Merril Hoge	203	772	3.8	7	41t
	Isaac Redman	110	410	3.7	2	28		Tim Worley	109	418	3.8	0	38
	Total	266	1,033	3.9	4	34	4000	Total	312	1,190	3.8	7	41t
2011	Rashard Mendenha		928	4.1	9	68	1989	Tim Worley	195	770	3.9	5	38
	Isaac Redman	110	479	4.4	3	27		Merril Hoge	186	621	3.3	8	31
0040	Total	338	1,407	4.2	12	68	4000	Total	381 170	1,391 705	3.7	13	38 20
2010	Rashard Mendenha		1,273	3.9	13	50t	1988	Merril Hoge	170 87	705 409	4.1	3 0	33
	Isaac Redman	52 376	247	4.8	0	23		Warren Williams Total	257	1,114	4.7 4.3	3	33
2009	Total Rashard Mendenha		1,520 1,108	4.0 4.6	13 7	50t 60	1987	Earnest Jackson	180	696	3.9	1	39
2009	Willie Parker	98	389	4.0	0	34	1901	Frank Pollard	128	536	4.2	3	33
	Total	340	1,497	4.4	7	60		Total	308	1,232	4.0	4	39
2008	Willie Parker	210	791	3.8	5	34t	1986	Earnest Jackson	216	910	4.2	5	31
2000	Mewelde Moore	140	588	4.2	5	32t	1000	Walter Abercrombie		877	4.1	6	38t
	Total	350	1,379	3.9	10	34t		Total	430	1,787	4.2	11	38t
2007	Willie Parker	321	1,316	4.1	2	32	1985	Frank Pollard	233	991	4.3	3	56
	Najeh Davenport		499	4.7	5	45		Walter Abercrombie	227	851	3.8	7	32t
	Total	428	1,815	4.2	7	45		Total	460	1,842	4.0	10	56
2006	Willie Parker	337	1,494	4.4	13	76	1984	Frank Pollard	213	851	4.0	6	52
	Najeh Davenport	60	221	3.7	1	48		Walter Abercrombie	145	610	4.2	1	31
	Total	397	1,715	4.3	14	76		Total	358	1,461	4.1	7	52
2005	Willie Parker	255	1,202	4.7	4	80t	1983	Franco Harris	279	1,007	3.6	5	19
	Jerome Bettis	110	368	3.3	9	39		Frank Pollard	135	608	4.5	4	32
	Total	365	1,570	4.3	13	80t		Total	414	1,615	3.9	9	32
2004	Jerome Bettis	250	941	3.8	13	29	1982	Franco Harris	140	604	4.3	2	21
	Duce Staley	192	830	4.3	1	38		Frank Pollard	62	238	3.8	2	18
0000	Total	442	1,771	4.0	14	38	4004	Total	202 242	842 987	4.2 4.1	4	21 50
2003	Jerome Bettis	246	811	3.3	7 2	21 22	1981	Franco Harris Frank Pollard	123	570	4.1 4.6	8 2	29
	Amos Zereoue Total	132 378	433 1,244	3.3 3.3	9	22 22		Total	365	1, 557	4.0 4.3	10	50
2002	Amos Zereoue	193	762	3.3 3.9	4	42	1980	Franco Harris	208	789	3.8	4	26
2002	Jerome Bettis	187	666	3.6	9	41t	1300	Rocky Bleier	78	340	4.4	1	19
	Total	380	1,428	3.8	13	42		Total	286	1,129	3.9	5	26
2001	Jerome Bettis	225	1,072	4.8	4	48	1979	Franco Harris	267	1,186	4.4	11	71t
	Kordell Stewart	96	537	5.6	5	48t		Sidney Thornton	118	585	5.0	6	75
	Total	321	1,609	5.0	9	48t		Total	385	1,771	4.6	17	75
2000	Jerome Bettis	355	1,341	3.8	8	30	1978	Franco Harris	310	1,082	3.5	8	37
	Kordell Stewart	78	436	5.6	7	45t		Rocky Bleier	165	633	3.8	5	24
	Total	433	1,777	4.1	15	45t		Total	475	1,715	3.6	13	37
1999	Jerome Bettis	299	1,091	3.6	7	35	1977	Franco Harris	300	1,162	3.9	11	61t
	Richard Huntley	93	567	6.1	5	52		Rocky Bleier	135	465	3.4	4	16
	Total	392	1,658	4.2	12	52		Total	435	1,627	3.7	15	61t
1998	Jerome Bettis	316	1,185	3.8	3	42	1976	Franco Harris	289	1,128	3.9	14	30
	Kordell Stewart	81	406	5.0	2	56		Rocky Bleier	220	1,036	4.7	5	28
400=	Total	397	1,591	4.1	5	56	4075	Total	509	2,164	4.3	19	30
1997	Jerome Bettis	375	1,665	4.4	7	34	1975	Franco Harris	262	1,006	3.8	10	36
	Kordell Stewart	88	476	5.4	11	74t		Rocky Bleier	140	528	3.8	2	17 26
4006	Total	463	2,141	4.6	18	74t	1974	Total	402 208	1,534	3.8 4.8	12	36 54
1996	Jerome Bettis	320 97	1,431 509	4.5 5.2	11 1	50t 27	13/4	Franco Harris Rocky Bleier	88	1,006 373	4.0 4.2	5 2	18
	Erric Pegram Total	97 417		5.2 4.6	12	27 50t		Total	296	1,379	4.2 4.6	7	54
1995	Erric Pegram	213	1,940 813	4.6 3.8	5	38	1973	Franco Harris	188	698	3.7	3	35
1333	Bam Morris	148	559	3.8	9	30t	1313	Preston Pearson	132	554	4.2	2	47
	Total	361	1,372	3.8	14	38		Total	320	1,252	3.9	5	47
1994	Barry Foster	216	851	3. 6 3.9	5	29t	1972	Franco Harris	188	1,055	5.6	10	75t
100-7	Bam Morris	198	836	4.2	7	20		Frenchy Fuqua	150	665	4.4	4	47
	Total	414	1,687	4.1	12	29t		Total	338	1,720	5.1	14	75t
			1,001	711		201				-,		• •	. ••

Year	Player	Att.	Yds.	Avg.	TD	Long
1971	Frenchy Fuqua	155	625	4.0	4	30
	Preston Pearson	131	605	4.6	2	27
	Total	286	1,230	4.3	6	30
1970	Frenchy Fuqua	138	691	5.0	7	85
	Preston Pearson	173	503	2.9	2	30
	Total	311	1,194	3.8	9	85
1969	Dick Hoak	151	531	3.5	2	13
	Earl Gros	116	343	3.0	4	16
	Total	267	874	3.3	6	16

STEELERS RECEIVING COMBINATIONS (1969-2015)

<u>Year</u> 2015	Player Antonio Brown	Rec. 136	Yds. 1,834	Avg. 13.5	TD 10	Long	<u>Year</u> 1994	Player John L. Williams	Rec.	Yds. 378	Avg. 7.4	TD	Long
2015	Heath Miller	60	1,034 535	8.9	2	59 27	1994	Eric Green	51 46	618	13.4	2 4	23 46
	Total	196	2,369	12.1	12	59		Total	97	996	10.3	6	46 46
2014	Antonio Brown	129	1,698	13.2	13	63t	1993	Eric Green	63	942	15.0	5	71t
2017	Le'Veon Bell	83	854	10.2	3	38	1330	Dwight Stone	41	587	14.3	2	44
	Total	212	2,552	12.0	16	63t		Total	104	1,529	14.7	7	71t
2013	Antonio Brown	110	1,499	13.6	8	56	1992	Jeff Graham	49	711	14.5	1	51
	Emmanuel Sanders	67	740	11.0	6	55t		Barry Foster	36	344	9.6	Ö	42
	Total	177	2,239	12.6	14	55t		Total	85	1,055	12.4	1	51
2012	Heath Miller	71	816	11.5	8	43	1991	Louis Lipps	55	671	12.2	2	35
	Antonio Brown	66	787	11.9	5	60t		Merril Hoge	49	379	7.7	2	25
	Total	137	1,603	11.7	13	60t		Total	104	1,050	10.1	3	35
2011	Mike Wallace	72	1,193	16.6	8	95t	1990	Louis Lipps	50	682	13.6	3	37
	Antonio Brown	69	1,108	16.1	2	79t		Merril Hoge	40	342	8.6	3	27
	Total	141	2,301	16.3	10	95t		Total	90	1,024	11.4	6	37
2010	Mike Wallace	60	1,257	21.0	10	56t	1989	Louis Lipps	50	944	18.9	5	79t
	Hines Ward	59	755	12.8	5	43		Rodney Carter	38	267	7.0	3	22t
	Total	119	2,012	16.9	15	56t		Total	88	1,211	13.7	8	79t
2009	Hines Ward	95	1,167	12.3	6	54	1988	Louis Lipps	50	973	19.5	5	89t
	Santonio Holmes	79	1,248	15.8	5	57		Merril Hoge	50	487	9.7	3	40
2000	Total	174	2,415	13.9	11	57	4007	Total	100	1,460	14.6	8	89t
2008	Hines Ward Santonio Holmes	81 55	1,043 821	12.9 14.9	7 5	49 48	1987	John Stallworth Walter Abercrombie	41 24	521 209	12.7 8.7	2 0	45 24
	Total	136	1,864	13.7	12	40 49		Total	65	730	11.2	2	45
2007	Hines Ward	71	732	10.3	7	25	1986	Walter Abercrombie	47	395	8.4	2	43 27
2001	Santonio Holmes	52	942	18.1	8	83	1300	Louis Lipps	38	590	15.5	2	48
	Total	123	1,674	13.6	15	83		Total	85	985	11.6	4	48
2006	Hines Ward	74	975	13.2	6	70t	1985	John Stallworth	75	937	12.5	5	41
	Santonio Holmes	49	824	16.8	2	67t		Louis Lipps	59	1,134	19.2	12	51
	Total	123	1,799	14.6	8	70t		Total	134	2,071	15.5	17	51
2005	Hines Ward	69	975	14.1	11	85t	1984	John Stallworth	80	1,395	17.4	11	51
	Antwaan Randle El	35	558	15.9	1	63t		Louis Lipps	45	860	19.1	9	80t
	Total	104	1,533	14.7	12	85t		Total	125	2,255	18.0	20	80t
2004	Hines Ward	80	1,004	12.6	4	58	1983	Calvin Sweeney	39	577	14.8	5	42
	Antwaan Randle El	43	601	14.0	3	39		Bennie Cunningham	35	442	12.6	3	25
	Total	123	1,605	13.0	7	58		Total	74	1,019	13.8	8	42
2003	Hines Ward	95	1,163	12.2	10	50	1982	Franco Harris	31	249	8.0	0	20
	Plaxico Burress	60	860	14.3	4	47		John Stallworth	27	441	16.3	7	74t
0000	Total	155	2,023	13.1	14	50	4004	Total	58	690	11.9	7	74t
2002	Hines Ward	112 78	1,329 1,325	11.9	12 7	72t 62t	1981	John Stallworth	63 41	1,098 574	17.4	5 3	55 30
	Plaxico Burress	190		17.0 13.9	19	72t		Bennie Cunningham Total			14.0 16.1	ა 8	55
2001	Total Hines Ward	94	2,654 1,003	10.7	4	34	1980	Lynn Swann	104 44	1,672 710	16.1	o 7	68t
2001	Plaxico Burress	66	1,003	15.3	6	43	1300	Jim Smith	37	711	19.2	9	45t
	Total	160	2,011	15.3	10	43		Total	81	1,421	17.5	16	68t
2000	Hines Ward	48	672	14.0	4	77t	1979	John Stallworth	70	1,183	16.9	8	65t
	Bobby Shaw	40	672	16.8	4	45t		Lynn Swann	41	808	19.7	5	65
	Total	88	1,344	15.3	8	77t		Total	111	1,991	17.9	13	65t
1999	Troy Edwards	61	714	11.7	5	41	1978	Lynn Swann	61	880	14.4	11	62
	Hines Ward	61	638	10.5	7	42		John Stallworth	41	798	19.5	9	70
	Total	122	1,352	11.1	12	42		Total	102	1,678	16.5	20	70
1998	Courtney Hawkins	66	751	11.4	1	53	1977	Lynn Swann	50	789	15.8	7	47
	Charles Johnson	65	815	12.5	7	55t		John Stallworth	44	784	17.8	7	49t
	Total	131	1,566	11.9	8	55t		Total	94	1,573	16.7	14	49t
1997	Yancey Thigpen	79	1,398	17.7	7	69t	1976	Lynn Swann	28	516	18.4	3	47
	Charles Johnson	46	568	12.3	2	49		Rocky Bleier	24	294	12.3	0	32
1055	Total	125	1,966	15.7	9	69t	40	Total	52	810	15.6	3	47
1996	Andre Hastings	72	739	10.3	6	38	1975	Lynn Swann	49	781	15.9	11	43t
	Charles Johnson	60	1,008	16.8	3	70t		Franco Harris	28	214	7.6	1	44t
4005	Total	132	1,747	13.2	9	70t	4074	Total	77	995 365	12.9	12	44t
1995	Yancey Thigpen	85 48	1,307 502	15.4 10.5	5 1	43 36	1974	Frank Lewis Franco Harris	30 23	365 200	12.2 8.7	4 1	31t 31t
	Andre Hastings Total	133	1, 809	10.5 13.6	1 6	43		Total	23 53	565	0.7 10.7	5	31t
	ı Ulai	133	1,003	13.0	U	43		I Olai	JJ	303	10.7	J	311

Year	Player	Rec.	Yds.	Avg.	TD	Long
1973	Ron Shanklin	30	711	23.7	10	67
	Frank Lewis	23	409	17.8	3	53t
	Total	53	1,120	21.1	13	67
1972	Ron Shanklin	38	669	17.6	3	57t
	Frank Lewis	27	391	14.5	5	52
	Total	65	1,060	16.3	8	57t
1971	Ron Shanklin	49	652	13.3	6	42
	Frenchy Fuqua	49	427	8.7	1	40
	Total	98	1,079	11.0	7	42
1970	Ron Shanklin	30	691	23.0	4	81
	Dave Smith	30	458	15.3	2	87
	Total	60	1,149	19.2	6	87
1969	Roy Jefferson	67	1,079	16.1	9	63
	J.R. Wilson	20	373	18.7	0	52
	Total	87	1,452	16.7	9	63

QBs STARTING RECORDS REGULAR SEASON (1969-2015)

Year	Player	Record
1969	Terry Hanratty	0-5
1970	Terry Hanratty	2-4
	Terry Bradshaw	3-5
1971	Terry Hanratty	1-0
	Terry Bradshaw	5-8
1972	Terry Bradshaw	11-3
1973	Terry Hanratty	2-2
	Terry Bradshaw	
	Joe Gilliam	
1974	Terry Hanratty	
	Terry Bradshaw	
	Joe Gilliam	
1975	Terry Bradshaw	
	Terry Bradshaw	
	Miles IZmessale	C 0
1977	Terry Bradshaw	9-5
1978	Terry Bradshaw	14-2
1979	Terry Bradshaw	12-4
	Terry Bradshaw	
	Cliff Stoudt	0.1
1981	Terry Bradshaw	8-6
1001	Mark Malone	n-2
1982	Terry Bradshaw	6-3
	Terry Bradshaw	
1000	Cliff Stoudt	
1984	David Woodley	3-4
	Mark Malone	
1985	David Woodley	4-2
	Mark Malone	
	Scott Campbell	
1986	Mark Malone	
	Bubby Brister	
1987	Mark Malone	6-6
	Steve Bono	
1988	Bubby Brister	4-9
1989	Bubby Brister	8-6
	Todd Blackledge	1-1
1990	Bubby Brister	9-7
1991	Bubby Brister	5-3
	Neil O'Donnell	
1992	Neil O'Donnell	9-3
	Bubby Brister	2-2
1993	Neil O'Donnell	9-6
	Mike Tomczak	
1994	Neil O'Donnell	10-4
	Mike Tomczak	2-0
1995	Neil O'Donnell	
	Mike Tomczak	
	Mike Tomczak	
	Jim Miller	0-1
1997	Kordell Stewart	
	Kordell Stewart	
	Kordell Stewart	
	Mike Tomczak	

Year	Player	Record
2000	Kordell Stewart	7-4
	Kent Graham	2-3
2001	Kordell Stewart	13-3
2002	Tommy Maddox	8-3-1
	Kordell Stewart	
2003	Tommy Maddox	6-10
	Ben Roethlisberger	
	Tommy Maddox	
2005	Ben Roethlisberger	9-3
	Charlie Batch	
	Tommy Maddox	0-2
2006	Ben Roethlisberger	
	Charlie Batch	
2007	Ben Roethlisberger	10-5
	Charlie Batch	
2008	Ben Roethlisberger	
2009	Ben Roethlisberger	9-6
	. Dennis Dixon	
2010	Ben Roethlisberger	9-3
	.Dennis Dixon	
	.Charlie Batch	1-1
2011	Ben Roethlisberger	11-4
	Charlie Batch	
2012	Ben Roethlisberger	7-6
	.Charlie Batch	
	.Byron Leftwich	0-1
2013	Ben Roethlisberger	8-8
2014	Ben Roethlisberger	11-5
2015	Ben Roethlisberger	7-4
	Mike Vick	
	Landry Jones	
	-	

Ben Roethlisberger (2004-15)	113-56
Terry Bradshaw (1970-83)	
Kordell Stewart (1995-02)	45-29
Neil O'Donnell (1990-95)	39-22
Bubby Brister (1986-92)	28-29
Mark Malone (1981-87)	
Tommy Maddox (2002-05)	
Mike Tomczak (1993-99)	
Cliff Stoudt (1977-83)	
David Woodley (1984-85)	
Mike Kruczek (1976-79)	
Charlie Batch (2002-12)	
Terry Hanratty (1969-75)	
Joe Gilliam (1972-75)	
Mike Vick (2015)	
Dennis Dixon (2008-11)	
Steve Bono (1987-88)	
Kent Graham (2000)	2-3
Todd Blackledge (1988-89)	
Landry Jones (2013-15)	1-1
Byron Leftwich (2008, 2010-12)	
Jim Miller (1995-96)	
Scott Campbell (1984-86)	
. , ,	

STEELERS CAREER TOTAL YARDS FROM SCRIMMAGE LEADERS

Rank	Player	Tot. Yds.	Rush.	Rec.
1.	Franco Harris (1972-83)			
2.	Hines Ward (1998-11)			
3.	Jerome Bettis (1996-05)	11,377	10,571	806
4.	John Stallworth (1974-87)	8,834	111	8,723
5.	Antonio Brown (2010-15)	7,203	110	7,093
6.	Heath Miller (2005-15)			
7.	Louis Lipps (1984-91)	6,406	388	6,018
8.	Willie Parker (2004-09)			
9.	Lynn Swann (1974-82)	5,534	72	5,462
10.	Dick Hoak (1961-70)	5,417	3,965	1,452
11.	John Henry Johnson (1960-65)	5,195	4,381	814
12.	Merril Hoge (1987-93)	5,169	3,115	2,054
13.	Rocky Bleier (1968, 1971-80)	5,159	3,865	1,294
14.	Elbie Nickel (1947-57)			
15.	Ray Mathews (1951-59)	4,976	1,057	3,919
16.	Frank Pollard (1980-88)			
17.	Barry Foster (1990-94)	4,747	3,943	804
18.	Buddy Dial (1959-63)	4,737	14	4,723
19.	Walter Abercrombie (1982-87)	4,696	3,343	1,353
20.	Fran Rogel (1950-57)	4,358	3,271	1,087

ACTIVE CAREER YARDS FROM SCRIMMAGE LEADERS

Rank	Player	Tot. Yds.	Rush.	Rec.
1.	Antonio Brown (2010-15)	7,203	110	7,093
2.	Heath Miller (2005-15)			
3.	Le'Veon Bell (2013-15)			
4.	Markus Wheaton (2013-15)			
5	Martavis Bryant (2014-15)	,		,

STEELERS ALL-TIME PASSING LEADERS

Rank		Att.		Yards				Rtg.
1.	Ben Roethlisberger (2004-15)	5,423	3,476	42,995	64.1	272	147	94.0
2.	Terry Bradshaw (1970-83)	3,901	2,025	27,989	51.9	212	210	70.9
3.	Kordell Stewart (1995-02)	2,107	1,190	13,328	56.5	70	72	72.3
4.	Neil O'Donnell (1990-95)							
5.	Bubby Brister (1986-92)	1,477	776	10,104	52.5	51	57	69.8
6.	Bobby Layne (1958-62)							
7.	Jim Finks (1949-55)	1,382	661	8,622	47.8	55	88	54.7
8.	Mark Malone (1980-87)	1,374	690	8,582	50.2	54	68	62.4
9.	Tommy Maddox (2001-05)	1,036	603	7,139	58.2	42	40	76.7
10.	Mike Tomczak (1993-99)	973	546	6,649	56.1	37	43	71.6
11.	Ed Brown (1962-65)	736	339	5,821	46.1	38	50	62.3
12.	Bill Nelsen (1963-67)							
13.	Dick Shiner (1968-69)	513	245	3,278	47.8	25	27	62.8
14.	Cliff Stoudt (1977-83)	479	244	3,217	50.9	14	28	57.9
15.	David Woodley (1984-85)	339	179	2,630	52.8	14	21	66.4
16.	Kent Nix (1967-69)							
17.	Terry Hanratty (1969-75)	417	159	2,478	38.1	24	34	43.8
18.	Earl Morrall (1957-58)	335	155	2,175	46.3	12	19	56.0
19.	Joe Gilliam (1972-75)	331	147	2,103	44.4	9	17	53.2
20.	Charlie Batch (2002-12)							

ACTIVE PASSING LEADERS

Rank	Player	Att.	Comp.	Yards	Pct.	TDs	Int.	Rtg.
1.	Ben Roethlisberger (2004-15)	5,423	3,476	42,995	64.1	272	147	94.0
	Landry Jones (2013-15)							
3.	Mike Vick (2015)	66	40	371	60.6	2	1	79.8

STEELERS ALL-TIME RUSHING LEADERS

				_	
<u>Rank</u>	Player		Yds.		
1.	Franco Harris (1972-83)				
2.	Jerome Bettis (1996-05)	2,683	10,571	3.9	78
3.	Willie Parker (2004-09)				
4.	John Henry Johnson (1960-65)				
5.	Frank Pollard (1980-88)	953	3,989	4.2	20
6.	Dick Hoak (1961-70)				
7.	Barry Foster (1990-94)	915	3,943	4.3	26
8.	Rocky Bleier (1968, 1971-80)	928	3,865	4.2	23
9.	Rashard Mendenhall (2008-12)	864	3,549	4.1	29
10.	Walter Abercrombie (1982-87)				
11.	Fran Rogel (1950-57)	900	3,271	3.6	17
12.	Merril Hoge (1987-93)				
13.	John Fuqua (1970-76)				
14.	Le'Veon Bell (2013-15)	647	2,777	4.3	19
15.	Tom Tracy (1958-63)				
16.	Kordell Stewart (1995-02)	496	2,561	5.2	35
17.	Terry Bradshaw (1970-83)	444	2,257	5.1	32
18.	Preston Pearson (1970-74)	573	2,243	3.9	8
19.	Lynn Chandnois (1950-56)	593	1,934	3.3	16
20.	Earnest Jackson (1986-88)	470	1,921	4.1	9

ACTIVE RUSHING LEADERS

<u>Rank</u>	Player	Att.	Yds.	Avg.	<u>TDs</u>
1.	Le'Veon Bell (2013-15)	647	2,777	4.3	19
2.	Ben Roethlisberger (2004-15)				
3.	DeAngelo Williams (2015)	200	907	4.5	11

STEELERS ALL-TIME RECEIVING LEADERS

Rank	Player	No.	Yds.	Avg.	TDs
1.	Hines Ward (1998-11)	1,000			
2.	Heath Miller (2005-15)	592	6,569	11.1	45
3.	John Stallworth (1974-87)	537	8,723	16.2	63
4.	Antonio Brown (2010-15)	526	7,093	13.5	38
5.	Louis Lipps (1984-91)	358	6,018	16.8	39
6.	Lynn Swann (1974-82)	336	5,462	16.3	51
7.	Elbie Nickel (1947-57)	329	5,131	15.6	37
8.	Franco Harris (1972-83)	306	2,284	7.5	9
9.	Plaxico Burress (2000-04, 2012-13)	264	4,206	15.9	23
10.	Charles Johnson (1994-98)	247	3,400	13.8	15
11.	Merril Hoge (1987-93)	241	2,054	8.5	13
12.	Mike Wallace (2009-12)	235	4,042	17.2	32
	Santonio Holmes (2006-09)	235	3,835	16.3	20
14.	Ray Mathews (1951-59)	230	3,919	17.0	34
15.	Yancey Thigpen (1992-97)	222	3,651	16.4	21
16.	Buddy Dial (1959-63)	219	4,723	21.6	42
17.	Bennie Cunningham (1976-85)	202	2,879	14.3	20
18.	Roy Jefferson (1965-69)	199	3,671	18.4	29
19.	Eric Green (1990-94)				
20.	Antwaan Randle El (2002-05, 2010)				

ACTIVE RECEIVING LEADERS

Rank	Player	No.	Yds.	Avg.	<u>TDs</u>
1.	Heath Miller (2005-15)	592	6,569	11.1	45
2.					
3.	Le'Veon Bell (2013-15)				
4.	Markus Wheaton (2013-15)				
5.					

STEELERS ALL-TIME SCORING LEADERS

Rank	Player	TDs	PATs	FGs	Pts
1.	Gary Anderson (1982-94)	0	416	309	1,343
2.	Jeff Reed (2002-10)				
3.	Roy Gerelà (1971-78)	0	293	146	731
4.	Franco Harris (1972-83)	100	0	0	600
5.	Shaun Suisham (2010-15)	0	173	124	545
6.	Hines Ward (1998-11)	86	**5	0	526
7.	Jerome Bettis (1996-05)	80	**1	0	482
8.	Norm Johnson (1995-98)				
9.	John Stallworth (1974-87)				
10.	Kris Brown (1999-01)				
11.	Lynn Swann (1974-82)				
12.	Mike Clark (1964-67)	0	116	57	287
13.	Lou Michaels (1961-63)				
14.	Heath Miller (2005-15)				
	Louis Lipps (1984-91)				
16.	Antonio Brown (2010-15)				
17.	Ray Mathews (1951-59)				
18.	Buddy Dial (1959-63)				
19.	Kordell Stewart (1995-02)				
20.	Elbie Nickel (1947-57)				
	,				

^{**2-}pt. Conversion

ACTIVE SCORING LEADERS

Rank	Player	TDs	PATs	FGs	Pts Pts
1.	Shaun Suisham (2010-15)	0	173	124	545
	Heath Miller (2005-15)				
3.	Antonio Brown (2010-15)	43	**3	0	264
4.	Le'Veon Bell (2013-15)	22	0	0	132
5.	Chris Boswell (2015)	0	26	29	113

^{**2-}pt. Conversion

[@] Includes one safety

STEELERS ALL-TIME INTERCEPTION LEADERS

Rank	Player	Int.	Yds.	Avg.	TDs
1.	Mel Blount (1970-83)	57.	736 .	12.9	2
2.	Jack Butler (1951-59)	52.	827 .	15.9	4
3.	Donnie Shell (1974-87)	51.	490 .	9.6	2
4.	Rod Woodson (1987-96)	38.	779 .	20.5	5
5.	Dwayne Woodruff (1979-90)				
6.	Mike Wagner (1971-80)				
7.	Troy Polamalu (2003-14)				
	Darren Perry (1992-98)				
	Jack Ham (1971-82)				
10.	Jack Lambert (1974-84)				

ACTIVE INTERCEPTION LEADERS

Rank	Player	Int.	Yds.	Avg.	<u>TDs</u>
1.	Lawrence Timmons (2007-15)	10	200	20.0	1
2.	William Gay (2007-2011, 2013-15)				
3.	James Harrison (2002, 2004-12, 2014-15)				
-	Cortez Allen (2011-15)				

STEELERS ALL-TIME SACK LEADERS

Rank	Player	QB Sacks
1.	Jason Gildon (1994-03)	77.0
2.	James Harrison (2002, 2004-12, 2014-15)	
3.	L.C. Greenwood (1969-81)	73.5
4.	Joe Greene (1969-81)	
5.	Joey Porter (1999-06)	60.0
6.	Keith Willis (1982-91)	59.0
7.	LaMarr Woodley (2007-13)	57.0
8.	Greg Lloyd (1988-97)	53.5
9.	Dwight White (1971-80)	46.0
10.	Aaron Smith (1999-11)	44.0
11.	Ernie Holmes (1972-77)	40.0
12.	Kevin Greene (1993-95)	
13.	Gary Dunn (1976-87)	35.0
14.	Lawrence Timmons (2007-15)	
15.	Clark Haggans (2000-07)	32.5
16.	Steve Furness (1972-80)	
17.	Chad Brown (1993-96, 2006)	31.0
	Mike Merriweather (1982-87)	
19.	Brett Keisel (2002-14)	
	James Farrior (2002-11)	

ACTIVE SACK LEADERS

Rank	Player	QB Sacks
1.	James Harrison (2002, 2004-12, 2014-15)	74.5
2.	Lawrence Timmons (2007-15)	33.0
3.	Cameron Heyward (2011-15)	

STEELERS ALL-TIME FUMBLE RECOVERY LEADERS

Rank	Player	Fum. Rec.	TDs
1.	Ernie Stautner (1950-63)	23	0
2.	Jack Ham (1971-82)		
3.	Donnie Shell (1974-87)		
4.	John Reger (1955-63)		
5.	Jack Lambert (1974-84)		
6.	Carnell Lake (1989-98)		
•	Greg Lloyd (1988-97)		
	Joe Greene (1969-81)		
9.	Robin Cole (1977-87)		
٠.	L.C. Greenwood (1969-81)		

ACTIVE FUMBLE RECOVERY LEADERS

Rank	Player	Fum. Rec.	TDs
1.	James Harrison (2002, 2004-12, 2014-15)	7	1
	Lawrence Timmons (2007-15)	7	0
3.	Arthur Moats (2014-15)		0



2015 Final Rosters

- → Depth Chart/Final Rosters
- **♦** Roster Moves
- → How the 2015 Steelers Were Built



2015 PITTSBURGH STEELERS DEPTH CHART

OFFENSE

WR	0.4	ANTONIO DEOMNI (E 40, 404, 6)	10	Martavia Drugat (6.4.244.2)	11	Commis Costos (6.1.212 D)
WK	84	ANTONIO BROWN (5-10, 181, 6)	10	Martavis Bryant (6-4, 211, 2)	<u>14</u>	Sammie Coates (6-1, 212, R)
LT	78	ALEJANDRO VILLANUEVA (6-9, 320, 1)	79	Byron Stingily (6-5, 318, 5)		
LG	73	RAMON FOSTER (6-5, 328, 7)	74	Chris Hubbard (6-4, 295, 2)	64	Doug Legursky (6-1, 323, 7)
С	72	CODY WALLACE (6-4, 296, 6)	74	Chris Hubbard (6-4, 295, 2)	64	Doug Legursky (6-1, 323, 7)
RG	66	DAVID DECASTRO (6-5, 316, 4)	74	Chris Hubbard (6-4, 295, 2)	64	Doug Legursky (6-1, 323, 7)
RT	77	MARCUS GILBERT (6-6, 330, 5)	79	Byron Stingily (6-5, 318, 5)		
TE	83	HEATH MILLER (6-5, 256, 11)	89	Matt Spaeth (6-7, 262, 9)	81	<u>Jesse James (6-7, 261, R)</u>
RB	34	DEANGELO WILLIAMS (5-9, 207, 10)	30	Jordan Todman (5-9, 203, 4)	33	Fitzgerald Toussaint (5-9, 204, 2)
FB	46	WILL JOHNSON (6-2, 240, 4)				
QB	7	BEN ROETHLISBERGER (6-5, 240, 12)	3	Landry Jones (6-4, 225, 3)	2	Mike Vick (6-0, 210, 15)
WR	11	MARKUS WHEATON (5-11, 189, 3)	88	Darrius Heyward-Bey (6-2, 210, 7)		

DEFENSE

LDE	97	CAMERON HEYWARD (6-5, 295, 5)	93	Cam Thomas (6-4, 335, 6)		
NT	90	STEVE MCLENDON (6-3, 310, 6)	62	Daniel McCullers (6-7, 352, 2)		
RDE	91	STEPHON TUITT (6-6, 303, 2)	<u>96</u>	L.T. Walton (6-5, 305, R)		
LOLB	<u>48</u>	BUD DUPREE (6-4, 269, R)	55	Arthur Moats (6-0, 246, 6)	<u>56</u>	Anthony Chickillo (6-3, 255, R)
LILB	50	RYAN SHAZIER (6-1, 230, 2)	51	Sean Spence (5-11, 231, 4)	57	Terence Garvin (6-2, 222, 3)
RILB	94	LAWRENCE TIMMONS (6-1, 234, 9)	98	Vince Williams (6-1, 233, 3)	54	L.J. Fort (6-0, 232, 2)
ROLB	95	JARVIS JONES (6-3, 248, 3)	92	James Harrison (6-0, 242, 13)	<u>56</u>	Anthony Chickillo (6-3, 255, R)
LCB	22	WILLIAM GAY (5-10, 187, 9)	25	Brandon Boykin (5-10, 182, 4)	<u>24</u>	Doran Grant (5-10, 200, R)
FS	23	MIKE MITCHELL (6-1, 221, 7)	21	Robert Golden (5-11, 202, 4)		
SS	20	WILL ALLEN (6-1, 202, 12)	29	Shamarko Thomas (5-9, 205, 3)	35	Ross Ventrone (5-8, 198, 3)
RCB	41	ANTWON BLAKE (5-9, 198, 4)	31	Ross Cockrell (6-0, 191, 2)	<u>24</u>	Doran Grant (5-10, 200, R)

SPECIAL TEAMS

Р	4	JORDAN BERRY (6-5, 195, 1)			
K	9	CHRIS BOSWELL (6-2, 185, 1)			
LS	60	GREG WARREN (6-3, 252, 11)			
Н	4	JORDAN BERRY (6-5, 195, 1)			
KR	11	MARKUS WHEATON (5-11, 189, 3)	33	Fitzgerald Toussaint (5-9, 204, 2)	
PR	84	ANTONIO BROWN (5-10, 181, 6)	11	Markus Wheaton (5-11, 189, 3)	

Rookie

Anthony Chickillo	(Chick-ill-oh)
Bud Dupree	(Dew-pree)
Ramon Foster	(Ruh-moan)
Doran Grant	(Duran)
Ben Roethlisberger	(Roth-lis-ber-ger)
Ryan Shazier	(Shay-zier)
Matt Spaeth	(Spayth)
Byron Stingily	(Sting-lee)
Shamarko Thomas	(Shuh-mar-ko)
Jordan Todman	(Todd-mun)
Fitzgerald Toussaint	(Too-saunt)
Stephon Tuitt	(Steff-on)

PITTSBURGH STEELERS 2015 ALPHABETICAL ROSTER

		PITTS	SBL	JRC	SH STE	EEL	ER:	S 2015 ALPHAI	BETICAL ROSTER		
NO	NAME	POS		WT		AGE		COLLEGE	BIRTHPLACE	HOW ACQ	2015 GP/GS
20	Allen, Will	S	6-1		06/17/82	33	12	Ohio State	Dayton, OH	FA '13	13/13
4	Berry, Jordan	Р	6-5		03/18/91	24	1	Eastern Kentucky	Essendon, Victoria, Australia	FA '15	16/0
41	Blake, Antwon	CB	5-9		08/09/90	25	4	UTEP	Houston, TX	W '13 (JAX)	16/16
9	Boswell, Chris	K			03/16/91	24	1	Rice	Fort Worth, TX	FA '15	12/0
25	Boykin, Brandon	CB			07/13/90	25	4	Georgia	Fayetteville, GA	T '15 (PHI)	16/1
84	Brown, Antonio	WR			07/10/88	27	6	Central Michigan	Miami, FL	D6b '10	16/16
10	Bryant, Martavis	WR			12/20/91	24	2	Clemson	Calhoun Falls, SC	D4 '14	11/5
56	Chickillo, Anthony	LB	6-3		12/10/92	23	R	Miami (FL)	Tampa, Florida	D6b '15	7/0
14	Coates, Sammie	WR	6-1		03/31/93	22	R	Auburn	Leroy, AL	D3 '15	6/0
31	Cockrell, Ross	CB	6-0		08/06/91	24	2	Duke	Waxhaw, NC	FA '15	15/7
66	DeCastro, David	G	6-5		01/11/90	26	4	Stanford	Bellevue, WA	D1 '12	16/16
48 54	Dupree, Bud Fort, L.J.	LB LB	6-4 6-0	269	02/12/93 01/03/90	22 26	R 2	Kentucky Northern Iowa	Macon, GA	D1 '15 FA' 15	16/5 0/0
73	Fort, L.J. Foster, Ramon	G	6-5			30	7	Tennessee	Granite City, IL	FA 15	16/16
	Garvin, Terence	LB	6-2		01/07/86	25	3		Henning, TN	FA '13	12/0
57 22	Gay, William	CB			01/01/91 01/01/85	31	9	West Virginia Louisville	Baltimore, MD Tallahassee, FL	FA 13	16/16
77	Gilbert, Marcus	OT	6-6		02/15/88	27	5	Florida	Fort Lauderdale, FL	D2 '11	16/16
21	Golden, Robert	S	5-11		09/13/90	25	4	Arizona	Fresno, CA	FA '12	16/3
24	Grant, Doran	CB			11/30/92	23	R	Ohio State	Akron, OH	D4 '15	3/0
92	Harrison, James	LB	6-0		05/04/78	37	13	Kent State	Akron, OH	FA '14	15/1
97	Heyward, Cameron	DE	6-5		05/06/89	26	5	Ohio State	Pittsburgh, PA	D1 '11	16/16
88	Heyward-Bey, Darrius	WR			02/26/87	28	7	Maryland	Silver Spring, MD	UFA '14 (IND)	16/4
74	Hubbard, Chris	C/G	6-4		04/23/91	24	2	UAB	Columbus, GA	FA '13	9/0
81	James, Jesse	TE	6-7		06/04/94	21	R	Penn State	Glassport, PA	D5 '15	8/2
46	Johnson, Will	FB			11/14/89	26	4	West Virginia	Dayton, OH	FA '12	16/4
95	Jones, Jarvis	LB	6-3		10/13/89	26	3	Georgia	Lumpkin, GA	D1 '13	15/15
3	Jones, Landry	QB	6-4		04/04/89	26	3	Oklahoma	Artesia, NM	D4b '13	7/2
64	Legursky, Doug	C/G	6-1		06/09/86	29	7	Marshall	Beckley, WV	FA '15	11/0
62	McCullers, Daniel	DT	6-7		08/11/92	23	2	Tennessee	Raleigh, NC	D6b '14	12/0
90	McLendon, Steve	DT	6-3		01/03/86	30	6	Troy	Ozark, AL	FA '09	16/9
83	Miller, Heath	TE	6-5		10/22/82	33	11	Virginia	Swords Creek, VA	D1 '05	15/15
23	Mitchell, Mike	S	6-1		06/10/87	28	7	Ohio	Fort Thomas, KY	UFA '14 (CAR)	16/16
55	Moats, Arthur	LB	6-0		03/14/88	27	6	James Madison	Portsmouth, VA	UFA '14 (BUF)	16/11
7	Roethlisberger, Ben	QB	6-5		03/02/82	33	12	Miami (OH)	Cory Rawson, OH	D1 '04	12/11
50	Shazier, Ryan	LB	6-1	230		23	2	Ohio State	Fort Lauderdale, FL	D1 '14	12/12
89	Spaeth, Matt	TE	6-7		11/24/83	32	9	Minnesota	St. Michael, MN	FA '13	13/7
51	Spence, Sean	LB		231		25	4	Miami (FL)	Miami, FL	D3 '12	15/4
79	Stingily, Byron	OT	6-5	318	09/09/88	27	5	Louisville	Country Club Hills, IL	FA '15	0/0
93	Thomas, Cam	DE	6-4	335	12/12/86	29	6	North Carolina	Cheraw, SC	UFA '14 (SD)	16/1
29	Thomas, Shamarko	S	5-9	205	02/23/91	24	3	Syracuse	Virginia Beach, VA	D4a '13	15/0
94	Timmons, Lawrence	LB	6-1	234	05/14/86	29	9	Florida State	Florence, SC	D1 '07	16/16
30	Todman, Jordan	RB	5-9	203	02/24/90	25	4	Connecticut	North Dartmouth, MA	FA '15	11/0
33	Toussaint, Fitzgerald	RB	5-9	204	05/04/90	25	2	Michigan	Youngstown, OH	FA' 15	5/0
91	Tuitt, Stephon	DE	6-6	303	05/23/93	22	2	Notre Dame	Miami, FL	D2 '14	14/14
35	Ventrone, Ross	S	5-8		09/27/86	29	3	Villanova	Bridgeville, PA	FA' 15	6/0
2	Vick, Mike	QB	6-0	210	06/26/80	35	15	Virginia Tech	Newport News, VA	FA '15	5/3
78	Villanueva, Alejandro	OT	6-9	320	09/22/88	27	1	Army	Meridian, MS	FA '14	16/10
72	Wallace, Cody	C/G	6-4		11/26/84	31	6	Texas A&M	Cuero, TX	FA '13	16/16
96	Walton, L.T.	DE	6-5	305	03/31/92	23	R	Central Michigan	Clinton Township, MI	D6a '15	6/0
60	Warren, Greg	LS	6-3	252	10/18/81	34	11	North Carolina	Goldsboro, NC	FA '05	16/0
11	Wheaton, Markus	WR	5-11		02/07/91	24	3	Oregon State	Chandler, AZ	D3 '13	16/8
34	Williams, DeAngelo	RB	5-9	207	04/25/83	32	10	Memphis	Wynne, AR	FA '15	16/10
98	Williams, Vince	LB	6-1	233	12/27/89	26	3	Florida State	Davenport, FL	D6b '13	16/0
PRAC	CTICE SQUAD (10)										
37	Dangerfield, Jordan	S			12/25/90	25	1	Towson	Elmont, NY	FA' 15	0/0
67	Finney, B.J.	C/G	6-4		10/26/91	24	R	Kansas State	Wichita, KS	FA '15	0/0
71	Feiler, Matt	OT	6-6	330	07/07/92	23	1	Bloomsburg	Strasburg, PA	FA' 15	0/0
38	Frey, Isaiah	CB	6-0		04/06/90	25	3	Nevada	Roseville, CA	FA' 15	0/0
85	Grimble, Xavier	TE	6-4		09/22/92	23	1	USC	Las Vegas, NV	FA' 15	0/0
99	Lyons, Caushaud	DE	6-5		01/03/93	23	R	Tusculum	Atlanta, GA	FA '15	0/0
44	Neal, Rajion	RB	5-11		03/28/92	23	1	Tennessee	Fayetteville, GA	FA '15	0/0
16	Murphy, Tyler	WR/QB	6-2		01/12/92	24	R	Boston College	Wethersfield, CT	FA' 15	2/0
19	Phillips, Shakim	WR	6-2		03/19/92	23	R	Boston College	Paterson, NJ	FA' 15	0/0
40	Toure, Abou	RB	6-2	235	02/24/91	24	R	Tennessee-Martin	Framingham, MA	FA' 15	0/0
		D === -									
	RVE/INJURED; DESIGNATE						_				
53	Pouncey, Maurkice	С	6-4	304	07/24/89	26	6	Florida	Lakeland, FL	D1 '10	0/0
DECE	DVE/DUD LICT (4)										
	RVE/PUP LIST (1)	ОТ	6.7	210	02/40/00	O.F.		Ohio Ctoto	Formall DA	D0 140	0/0
76	Adams, Mike	OT	6-7	310	03/10/90	25	4	Ohio State	Farrell, PA	D2 '12	0/0
pre	ERVE/INJURED LIST (15)										
KLOL	Allen, Cortez	СВ	6-1	197	10/29/88	27	5	The Citadel	Ocala, FL	D4 '11	1/0
	Beachum, Kelvin	T/G	6-3	303		26	4	SMU	Mexia, TX	D7d '12	6/6
	Bell, Le'Veon	RB	6-1		02/18/92	23	3	Michigan State	Reynoldsburg, OH	D2 '13	6/6
	Blanchflower, Rob	TE	6-4		06/08/90	25	1	Massachusetts	Leominster, MA	D7 '14	0/0
	Geathers, Clifton	DE	6-8		12/11/87	28	6	South Carolina	Georgetown, SC	FA '14	0/0
	Golson, Senguez	CB	5-9		07/07/93	22	R	Ole Miss	Pascagoula, MS	D2 '15	0/0
	Gradkowski, Bruce	QB	6-1		01/27/83	33	10	Toledo	Pittsburgh, PA	UFA '13 (CIN)	0/0
	Hatchie, Micah	G	6-4		05/15/92	23	R	Washington	Haleiwa, HI	FA '15	0/0
	Nelson, David	WR	6-5		11/07/86	29	6	Florida	Wichita Falls, TX	FA '15	0/0
	Nix, Roosevelt	FB	5-11			23	1	Kent State	Reynoldsburg, OH	FA '15	15/3
	Palmer, Kelvin	OT	6-4		10/23/90	25	1	Baylor	Dallas, TX	FA '15	0/0
	Rogers, Eli	WR			12/23/92	23	R	Louisville	Miami, FL	FA '15	0/0
	Suisham, Shaun	K	6-0		12/29/81	34	11	Bowling Green	Wallaceburg, Ontario, Canada	FA '10	0/0
	Van Dyk, Mitchell	OT	6-7		01/02/91	25	1	Portland State	Paso Robles, CA	FA '15	0/0
	Zumwalt, Jordan	LB	6-4		10/13/91	24	2	UCLA	La Habra, CA	D6a '14	0/0

Experience Includes 2015 Season Number of Players on Active Roster: 53

Head Coach: Assistant Coaches: Mike Tomlin

Mike 10mlin

John Mitchell (Asst. Head Coach/Defensive Line); Todd Haley (Offensive Coordinator); Keith Butler (Defensive

Coordinator); Danny Smith (Special Teams Coordinator); James Daniel (Tight Ends); Randy Fichtner (Quarterbacks);

Carnell Lake (Defensive Backs); Richard Mann (Wide Receivers); Mike Munchak (Offensive Line); Jerry Olsavsky (Inside

Linebackers); Joey Porter (Outside Linebackers); James Saxon (Running Backs); Shaun Sarrett (Offensive Asst.); Steve

Meyer (Coaching Asst.); Garrett Giemont (Conditioning Coordinator); Marcel Pastoor (Conditioning Asst.)

PITTSBURGH STEELERS 2015 NUMERICAL ROSTER

PITTSBURGH STEELERS 2015 NUMERICAL ROSTER											
NO	NAME	POS	HT	WT	DOB	AGE	EXP	COLLEGE	BIRTHPLACE	HOW ACQ	2015 GP/GS
2	Mike Vick	QB	6-0	210	06/26/80	35	15	Virginia Tech	Newport News, VA	FA '15	5/3
3	Landry Jones	QB	6-4		04/04/89	26	3	Oklahoma	Artesia, NM	D4b '13	7/2
4	Jordan Berry	P	6-5		03/18/91	24	1	Eastern Kentucky	Essendon, Victoria, Australia	FA '15	16/0
7	Ben Roethlisberger	QB	6-5		03/02/82	33	12	Miami (OH)	Cory Rawson, OH	D1 '04	12/11
9	Chris Boswell	K	6-2		03/16/91	24	1	Rice	Fort Worth, TX	FA '15	12/0
10	Martavis Bryant	WR	6-4		12/20/91	24	2	Clemson	Calhoun Falls, SC	D4 '14	11/5
11	Markus Wheaton	WR			02/07/91	24	3	Oregon State	Chandler, AZ	D3 '13	16/8
14	Sammie Coates	WR	6-1		03/31/93	22	R	Auburn	Leroy, AL	D3 '15	6/0
20	Will Allen	S	6-1	202		33	12	Ohio State	Dayton, OH	FA '13	13/13
21	Robert Golden	S	5-11		09/13/90	25	4	Arizona	Fresno, CA	FA '12	16/3
22	William Gay	СВ	5-10		01/01/85	31	9	Louisville	Tallahassee, FL	FA '13	16/16
23	Mike Mitchell	S	6-1	221		28	7	Ohio	Fort Thomas, KY	UFA '14 (CAR)	16/16
24	Doran Grant	CB			11/30/92	23	R	Ohio State		D4 '15	3/0
		CB							Akron, OH		
25	Brandon Boykin		5-10		07/13/90	25	4	Georgia	Fayetteville, GA	T '15 (PHI)	16/1
29	Shamarko Thomas	S	5-9		02/23/91	24	3	Syracuse	Virginia Beach, VA	D4a '13	15/0
30	Jordan Todman	RB	5-9		02/24/90	25	4	Connecticut	North Dartmouth, MA	FA '15	11/0
31	Ross Cockrell	CB	6-0	191		24	2	Duke	Waxhaw, NC	FA '15	15/7
33	Fitzgerald Toussaint	RB	5-9		05/04/90	25	2	Michigan	Youngstown, OH	FA' 15	5/0
34	DeAngelo Williams	RB	5-9		04/25/83	32	10	Memphis	Wynne, AR	FA '15	16/10
35	Ross Ventrone	S	5-8		09/27/86	29	3	Villanova	Bridgeville, PA	FA' 15	6/0
41	Antwon Blake	CB	5-9		08/09/90	25	4	UTEP	Houston, TX	W '13 (JAX)	16/16
46	Will Johnson	FB	6-2		11/14/89	26	4	West Virginia	Dayton, OH	FA '12	16/4
48	Bud Dupree	LB	6-4	269	02/12/93	22	R	Kentucky	Macon, GA	D1 '15	16/5
50	Ryan Shazier	LB	6-1		09/06/92	23	2	Ohio State	Fort Lauderdale, FL	D1 '14	12/12
51	Sean Spence	LB	5-11	231	06/07/90	25	4	Miami (FL)	Miami, FL	D3 '12	15/4
54	L.J. Fort	LB	6-0	232	01/03/90	26	2	Northern Iowa	Granite City, IL	FA' 15	0/0
55	Arthur Moats	LB	6-0	246	03/14/88	27	6	James Madison	Portsmouth, VA	UFA '14 (BUF)	16/11
56	Anthony Chickillo	LB	6-3	255	12/10/92	23	R	Miami (FL)	Tampa, Florida	D6b '15	7/0
57	Terence Garvin	LB	6-2		01/01/91	25	3	West Virginia	Baltimore, MD	FA '13	12/0
60	Greg Warren	LS	6-3		10/18/81	34	11	North Carolina	Goldsboro, NC	FA '05	16/0
62	Daniel McCullers	DT	6-7		08/11/92	23	2	Tennessee	Raleigh, NC	D6b '14	12/0
64	Doug Legursky	C/G	6-1		06/09/86	29	7	Marshall	Beckley, WV	FA '15	11/0
66	David DeCastro	G G	6-5		01/11/90	26	4	Stanford	Bellevue, WA	D1 '12	16/16
72	Cody Wallace	C/G	6-4		11/26/84	31	6	Texas A&M	Cuero, TX	FA '13	16/16
								Tennessee		FA 13	
73	Ramon Foster	G	6-5		01/07/86	30	7		Henning, TN		16/16
74	Chris Hubbard	C/G	6-4		04/23/91	24	2	UAB	Columbus, GA	FA '13	9/0
77	Marcus Gilbert	OT OT	6-6		02/15/88	27	5	Florida	Fort Lauderdale, FL Meridian, MS	D2 '11	16/16 16/10
78	Alejandro Villanueva	OT	6-9		09/22/88	27	1	Army Louisville		FA '14 FA '15	0/0
79	Byron Stingily		6-5		09/09/88	27	5		Country Club Hills, IL		
81	Jesse James	TE	6-7		06/04/94	21	R	Penn State	Glassport, PA	D5 '15	8/2
83	Heath Miller	TE	6-5		10/22/82	33	11	Virginia	Swords Creek, VA	D1 '05	15/15
84	Antonio Brown	WR	5-10			27	6	Central Michigan	Miami, FL	D6b '10	16/16
88	Darrius Heyward-Bey	WR	6-2		02/26/87	28	7	Maryland	Silver Spring, MD	UFA '14 (IND)	16/4
89	Matt Spaeth	TE	6-7		11/24/83	32	9	Minnesota	St. Michael, MN	FA '13	13/7
90	Steve McLendon	DT	6-3	310	01/03/86	30	6	Troy	Ozark, AL	FA '09	16/9
91	Stephon Tuitt	DE	6-6	303	05/23/93	22	2	Notre Dame	Miami, FL	D2 '14	14/14
92	James Harrison	LB	6-0	242	05/04/78	37	13	Kent State	Akron, OH	FA '14	15/1
93	Cam Thomas	DE	6-4	335	12/12/86	29	6	North Carolina	Cheraw, SC	UFA '14 (SD)	16/1
94	Lawrence Timmons	LB	6-1	234	05/14/86	29	9	Florida State	Florence, SC	D1 '07	16/16
95	Jarvis Jones	LB	6-3		10/13/89	26	3	Georgia	Lumpkin, GA	D1 '13	15/15
96	L.T. Walton	DE	6-5		03/31/92	23	R	Central Michigan	Clinton Township, MI	D6a '15	6/0
97	Cameron Heyward	DE	6-5		05/06/89	26	5	Ohio State	Pittsburgh, PA	D1 '11	16/16
98	Vince Williams	LB	6-1	233		26	3	Florida State	Davenport, FL	D6b '13	16/0
50	VIIICE VVIIII ATTIS	LD	0 1	200	12/21/00	20	0	rionda otate	Davenport, 1 E	D0D 10	10/0
DD AC	TICE SQUAD (10)										
16	Tyler Murphy	WR/QB	6-2	242	01/12/92	24	R	Boston College	Wethersfield, CT	FA' 15	2/0
		WR	6-2			23		Boston College			
19	Shakim Phillips				03/19/92		R	•	Paterson, NJ	FA' 15	0/0
37	Jordan Dangerfield	S			12/25/90	25	1	Towson	Elmont, NY	FA' 15	0/0
38	Isaiah Frey	CB	6-0		04/06/90	25	3	Nevada	Roseville, CA	FA' 15	0/0
40	Abou Toure	RB	6-2		02/24/91	24	R	Tennessee-Martin	Framingham, MA	FA' 15	0/0
44	Rajion Neal	RB			03/28/92	23	1	Tennessee	Fayetteville, GA	FA '15	0/0
67	B.J. Finney	C/G			10/26/91	24	R	Kansas State	Wichita, KS	FA '15	0/0
71	Matt Feiler	OT	6-6		07/07/92	23	1	Bloomsburg	Strasburg, PA	FA' 15	0/0
85	Xavier Grimble	TE	6-4		09/22/92	23	1	USC	Las Vegas, NV	FA' 15	0/0
99	Caushaud Lyons	DE	6-5	284	01/03/93	23	R	Tusculum	Atlanta, GA	FA '15	0/0
	RVE/INJURED; DESIGNATE						_				
53	Maurkice Pouncey	С	6-4	304	07/24/89	26	6	Florida	Lakeland, FL	D1 '10	0/0
DECE	DVE/DUD LIGT (4)										
	RVE/PUP LIST (1) Mike Adams	ОТ	6.7	210	02/40/00	25	4	Ohio State	Formall DA	D2 '12	0/0
76	WIKE Adams	OI	6-7	310	03/10/90	25	4	Onio State	Farrell, PA	D2 12	0/0
PEC	ERVE/INJURED LIST (15)										
KLSL	Cortez Allen	СВ	6-1	107	10/29/88	27	5	The Citadel	Ocala, FL	D4 '11	1/0
	Kelvin Beachum	T/G	6-3		06/08/89	26	4	SMU	Mexia, TX	D7d '12	6/6
	Le'Veon Bell	RB	6-1		02/18/92	23	3	Michigan State	Reynoldsburg, OH	D2 '13	6/6
	Rob Blanchflower	TE	6-4		06/08/90	25	1	Massachusetts	Leominster, MA	D7 '14	0/0
	Clifton Geathers	DE	6-8		12/11/87	28	6	South Carolina	Georgetown, SC	D7 14 FA '14	0/0
	Senguez Golson	CB			07/07/93			Ole Miss	•		0/0
			5-9			22	R		Pascagoula, MS	D2 '15	
	Bruce Gradkowski	QB	6-1		01/27/83	33	10	Toledo	Pittsburgh, PA	UFA '13 (CIN)	0/0
	Micah Hatchie	G	6-4		05/15/92	23	R	Washington	Haleiwa, HI	FA '15	0/0
	David Nelson	WR	6-5		11/07/86	29	6	Florida	Wichita Falls, TX	FA '15	0/0
	Roosevelt Nix	FB	5-11		03/30/92	23	1	Kent State	Reynoldsburg, OH	FA '15	15/3
	Kelvin Palmer	OT	6-4		10/23/90	25	1	Baylor	Dallas, TX	FA '15	0/0
	Eli Rogers	WR			12/23/92	23	R	Louisville	Miami, FL	FA '15	0/0
	Shaun Suisham	K	6-0		12/29/81	34	11	Bowling Green	Wallaceburg, Ontario, Canada	FA '10	0/0
	Mitchell Van Dyk	OT	6-7		01/02/91	25	1	Portland State	Paso Robles, CA	FA '15	0/0
	Jordan Zumwalt	LB	6-4	235	10/13/91	24	2	UCLA	La Habra, CA	D6a '14	0/0
						_		In-livel 0045 O			

Experience Includes 2015 Season Number of Players on Active Roster: 53

Head Coach: Assistant Coaches:

John Mitchell (Asst. Head Coach/Defensive Line); Todd Haley (Offensive Coordinator); Keith Butler (Defensive Coordinator); Danny Smith (Special Teams Coordinator); James Daniel (Tight Ends); Randy Fichtner (Quarterbacks); Carnell Lake (Defensive Backs); Richard Mann (Wide Receivers); Mike Munchak (Offensive Line); Jerry Olsavsky (Inside Linebackers); Joep Porter (Outside Linebackers); James Saxon (Running Backs); Shaun Sarrett (Offensive Asst.); Steve Meyer (Coaching Asst.); Garrett Giemont (Conditioning Coordinator); Marcel Pastoor (Conditioning Asst.)

PITTSBURGH STEELERS 2015 POSITIONAL ROSTER

OFFENSE (26)

							,	JEFE	NSE (20)			
	0	NAME	POS	HT	WT	DOB	AGE	EXP	COLLEGE	BIRTHPLACE	HOW ACQ	2015 GP/GS
2		TERBACKS (3)	OB	6.0	210	06/26/80	25	15	Virginia Tooh	Nowport Nove VA	EA '15	5/3
3		Mike Vick Landry Jones	QB QB		225	04/04/89	35 26	15 3	Virginia Tech Oklahoma	Newport News, VA Artesia, NM	FA '15 D4b '13	5/3 7/2
7		Ben Roethlisberger	QB	6-5		03/02/82	33	12	Miami (OH)	Cory Rawson, OH	D1 '04	12/11
		ING BACKS (4)							,			
3		Jordan Todman	RB	5-9		02/24/90	25	4	Connecticut	North Dartmouth, MA	FA '15	11/0
3		Fitzgerald Toussaint DeAngelo Williams	RB RB	5-9 5-9	204 207	05/04/90 04/25/83	25 32	2 10	Michigan Memphis	Youngstown, OH Wynne, AR	FA' 15 FA '15	5/0 16/10
4		Will Johnson	FB	6-2		11/14/89	26	4	West Virginia	Dayton, OH	FA 13	16/4
		RECEIVERS (5)	-							,,		
1		Martavis Bryant	WR	6-4		12/20/91	24	2	Clemson	Calhoun Falls, SC	D4 '14	11/5
1		Markus Wheaton	WR			02/07/91	24	3	Oregon State	Chandler, AZ	D3 '13	16/8
1. 8.		Sammie Coates	WR			03/31/93	22 27	R	Auburn	Leroy, AL	D3 '15	6/0
8		Antonio Brown Darrius Heyward-Bey	WR WR		210	07/10/88 02/26/87	28	6 7	Central Michigan Maryland	Miami, FL Silver Spring, MD	D6b '10 UFA '14 (IND)	16/16 16/4
		ENDS (3)	****	02	210	02/20/01	20	,	Waryland	City of Opining, Wild	017(14(1145)	10/4
8		Jesse James	TE	6-7	261	06/04/94	21	R	Penn State	Glassport, PA	D5 '15	8/2
8		Heath Miller	TE			10/22/82	33	11	Virginia	Swords Creek, VA	D1 '05	15/15
8		Matt Spaeth	TE	6-7	262	11/24/83	32	9	Minnesota	St. Michael, MN	FA '13	13/7
6		NSIVE LINEMEN (8) Doug Legursky	C/G	6-1	323	06/09/86	29	7	Marshall	Beckley, WV	FA '15	11/0
6		David DeCastro	G	6-5		01/11/90	26	4	Stanford	Bellevue, WA	D1 '12	16/16
7		Cody Wallace	C/G	6-4		11/26/84	31	6	Texas A&M	Cuero, TX	FA '13	16/16
7		Ramon Foster	G	6-5		01/07/86	30	7	Tennessee	Henning, TN	FA '09	16/16
7		Chris Hubbard	C/G	6-4		04/23/91	24	2	UAB	Columbus, GA	FA '13	9/0
7		Marcus Gilbert Alejandro Villanueva	OT OT	6-6 6-9	330 320	02/15/88 09/22/88	27 27	5 1	Florida Army	Fort Lauderdale, FL Meridian, MS	D2 '11 FA '14	16/16 16/10
7		Byron Stingily	OT	6-5		09/09/88	27	5	Louisville	Country Club Hills, IL	FA '15	0/0
		ALISTS (3)						-				
4		Jordan Berry	P	6-5	195	03/18/91	24	1	Eastern Kentucky	Essendon, Victoria, Australia	FA '15	16/0
9		Chris Boswell	K	6-2	185	03/16/91	24	1	Rice	Fort Worth, TX	FA '15	12/0
6	0	Greg Warren	LS	6-3	252	10/18/81	34	11	North Carolina	Goldsboro, NC	FA '05	16/0
							1	DEFE	NSE (27)			
		NSIVE LINEMEN (6)										
6		Daniel McCullers	DT	6-7		08/11/92	23	2	Tennessee	Raleigh, NC	D6b '14	12/0
9		Steve McLendon	DT	6-3		01/03/86	30	6	Troy	Ozark, AL	FA '09	16/9
9:		Stephon Tuitt Cam Thomas	DE DE	6-6 6-4	303 335	05/23/93 12/12/86	22 29	2 6	Notre Dame North Carolina	Miami, FL Cheraw, SC	D2 '14 UFA '14 (SD)	14/14 16/1
9		L.T. Walton	DE	6-5	305	03/31/92	23	R	Central Michigan	Clinton Township, MI	D6a '15	6/0
9		Cameron Heyward	DE	6-5		05/06/89	26	5	Ohio State	Pittsburgh, PA	D1 '11	16/16
Ĺ	INEB	ACKERS (11)										
4		Bud Dupree	LB	6-4		02/12/93	22	R	Kentucky	Macon, GA	D1 '15	16/5
5		Ryan Shazier	LB	6-1		09/06/92	23	2	Ohio State	Fort Lauderdale, FL	D1 '14	12/12
5		Sean Spence	LB	5-11			25	4	Miami (FL)	Miami, FL	D3 '12	15/4
5 5		L.J. Fort Arthur Moats	LB LB	6-0 6-0	232	01/03/90 03/14/88	26 27	2 6	Northern Iowa James Madison	Granite City, IL Portsmouth, VA	FA' 15 UFA '14 (BUF)	0/0 16/11
5		Anthony Chickillo	LB	6-3		12/10/92	23	R	Miami (FL)	Tampa, Florida	D6b '15	7/0
5		Terence Garvin	LB	6-2		01/01/91	25	3	West Virginia	Baltimore, MD	FA '13	12/0
9:	2	James Harrison	LB	6-0	242	05/04/78	37	13	Kent State	Akron, OH	FA '14	15/1
9		Lawrence Timmons	LB	6-1		05/14/86	29	9	Florida State	Florence, SC	D1 '07	16/16
9		Jarvis Jones	LB	6-3		10/13/89	26	3	Georgia	Lumpkin, GA	D1 '13	15/15
9		Vince Williams	LB	6-1	233	12/27/89	26	3	Florida State	Davenport, FL	D6b '13	16/0
2		NSIVE BACKS (10) Will Allen	S	6-1	202	06/17/82	33	12	Ohio State	Dayton, OH	FA '13	13/13
2		Robert Golden	S			09/13/90	25	4	Arizona	Fresno, CA	FA '12	16/3
2		William Gay	CB	5-10		01/01/85	31	9	Louisville	Tallahassee, FL	FA '13	16/16
2		Mike Mitchell	S	6-1		06/10/87	28	7	Ohio	Fort Thomas, KY	UFA '14 (CAR)	16/16
2		Doran Grant	CB			11/30/92	23	R	Ohio State	Akron, OH	D4 '15	3/0
2		Brandon Boykin Shamarko Thomas	CB S			07/13/90 02/23/91	25 24	4	Georgia Syracuse	Fayetteville, GA Virginia Beach, VA	T '15 (PHI) D4a '13	16/1 15/0
3		Ross Cockrell	СВ	6-0	191	08/06/91	24	2	Duke	Waxhaw, NC	FA '15	15/7
3		Ross Ventrone	S	5-8	198	09/27/86	29	3	Villanova	Bridgeville, PA	FA' 15	6/0
4	1	Antwon Blake	CB	5-9	198	08/09/90	25	4	UTEP	Houston, TX	W '13 (JAX)	16/16
	DAC.	TICE SQUAD (10)										
1		Tyler Murphy	WR/OB	6-2	213	01/12/92	24	R	Boston College	Wethersfield, CT	FA' 15	2/0
1		Shakim Phillips	WR			03/19/92	23	R	Boston College	Paterson, NJ	FA' 15	0/0
3		Jordan Dangerfield	S			12/25/90	25	1	Towson	Elmont, NY	FA' 15	0/0
3		Isaiah Frey	CB	6-0		04/06/90	25	3	Nevada	Roseville, CA	FA' 15	0/0
4		Abou Toure Rajion Neal	RB RB	6-2 5-11	235 220	02/24/91 03/28/92	24 23	R 1	Tennessee-Martin Tennessee	Framingham, MA Fayetteville, GA	FA' 15 FA '15	0/0 0/0
6		B.J. Finney	C/G	6-4		10/26/91	24	R	Kansas State	Wichita, KS	FA 15	0/0
7		Matt Feiler	OT	6-6	330	07/07/92	23	1	Bloomsburg	Strasburg, PA	FA' 15	0/0
8		Xavier Grimble	TE	6-4	261	09/22/92	23	1	USC	Las Vegas, NV	FA' 15	0/0
9	9	Caushaud Lyons	DE	6-5	284	01/03/93	23	R	Tusculum	Atlanta, GA	FA '15	0/0
R 5:		RVE/INJURED; DESIGN Maurkice Pouncey	NATED FO			N (1) 07/24/89	26	6	Florida	Lakeland, FL	D1 '10	0/0
_	FCF	•										
7		RVE/PUP LIST (1) Mike Adams	ОТ	6-7	310	03/10/90	25	4	Ohio State	Farrell, PA	D2 '12	0/0
R	ESE	RVE/INJURED LIST (1	5)									
		Cortez Allen	CB	6-1		10/29/88	27	5	The Citadel	Ocala, FL	D4 '11	1/0
		Kelvin Beachum	T/G	6-3	303		26	4	SMU Mishings Ctata	Mexia, TX	D7d '12	6/6
		Le'Veon Bell Rob Blanchflower	RB TE	6-1 6-4		02/18/92 06/08/90	23 25	3 1	Michigan State Massachusetts	Reynoldsburg, OH Leominster, MA	D2 '13 D7 '14	6/6 0/0
		Clifton Geathers	DE	6-8		12/11/87	28	6	South Carolina	Georgetown, SC	FA '14	0/0
		Senquez Golson	CB	5-9	176	07/07/93	22	R	Ole Miss	Pascagoula, MS	D2 '15	0/0
		Bruce Gradkowski	QB	6-1		01/27/83	33	10	Toledo	Pittsburgh, PA	UFA '13 (CIN)	0/0
		Micah Hatchie	G WP	6-4		05/15/92	23 29	R	Washington	Haleiwa, HI Wichita Falls, TY	FA '15	0/0
		David Nelson Roosevelt Nix	WR FB	6-5 5-11		11/07/86 03/30/92	29	6 1	Florida Kent State	Wichita Falls, TX Reynoldsburg, OH	FA '15 FA '15	0/0 15/3
		Kelvin Palmer	OT	6-4		10/23/90	25 25	1	Baylor	Dallas, TX	FA 15	0/0
		Eli Rogers	WR		187	12/23/92	23	Ŕ	Louisville	Miami, FL	FA '15	0/0
		Shaun Suisham	K	6-0		12/29/81	34	11	Bowling Green	Wallaceburg, Ontario, Canada	FA '10	0/0
		Mitchell Van Dyk Jordan Zumwalt	OT LB	6-7 6-4		01/02/91 10/13/91	25 24	1	Portland State UCLA	Paso Robles, CA La Habra, CA	FA '15 D6a '14	0/0 0/0
		ooruan ZuillWall	LD	0-4	233	10/13/91	24	2	UULA	La Habia, OA	DUA 14	0/0
							_					

Experience Includes 2015 Season Number of Players on Active Roster: 53

Head Coach: Assistant Coaches:

Number of Players on Active Roster: 53

Mike Tomlin
John Mitchell (Asst. Head Coach/Defensive Line); Todd Haley (Offensive Coordinator); Keith Butler (Defensive
Coordinator); Danny Smith (Special Teams Coordinator); James Daniel (Tight Ends); Randy Fichtner (Quarerbacks);
Carnell Lake (Defensive Backs); Richard Mann (Wide Receivers); Mike Munchak (Offensive Line); Jerry Olsavsky
(Inside Linebackers); Joey Porter (Outside Linebackers); James Saxon (Running Backs); Shaun Sarrett (Offensive
Asst.); Steve Meyer (Coaching Asst.); Garrett Giemont (Conditioning Coordinator); Marcel Pastoor (Conditioning Asst.)

PITTSBURGH STEELERS 2015 ROSTER BY EXPERIENCE											
NO 15th	NAME YEAR (1)	POS	нт	WT	DOB	AGE	EXP	COLLEGE	BIRTHPLACE	HOW ACQ	2015 GP/GS
2 13th `	Mike Vick YEAR (1)	QB	6-0	210	06/26/80	35	15	Virginia Tech	Newport News, VA	FA '15	5/3
92	James Harrison YEAR (2)	LB	6-0	242	05/04/78	37	13	Kent State	Akron, OH	FA '14	15/1
7	Ben Roethlisberger Will Allen	QB S	6-5 6-1		03/02/82 06/17/82	33 33	12 12	Miami (OH) Ohio State	Cory Rawson, OH Dayton, OH	D1 '04 FA '13	12/11 13/13
11th ` 60	YEAR (2) Greg Warren	LS	6-3		10/18/81	34	11	North Carolina	Goldsboro, NC	FA '05	16/0
83 10th `	Heath Miller YEAR (1)	TE	6-5	256	10/22/82	33	11	Virginia	Swords Creek, VA	D1 '05	15/15
	DeAngelo Williams EAR (3)	RB	5-9		04/25/83	32	10	Memphis	Wynne, AR	FA '15	16/10
22 89	William Gay Matt Spaeth	CB TE	6-7	262	01/01/85 11/24/83	31 32	9	Louisville Minnesota	Tallahassee, FL St. Michael, MN	FA '13 FA '13	16/16 13/7
	Lawrence Timmons EAR (4)	LB	6-1	234		29	9	Florida State	Florence, SC	D1 '07	16/16
23 64	Mike Mitchell Doug Legursky	S C/G	6-1 6-1	323	06/10/87 06/09/86	28 29	7 7	Ohio Marshall	Fort Thomas, KY Beckley, WV	UFA '14 (CAR) FA '15	16/16 11/0
73 88	Ramon Foster Darrius Heyward-Bey	G WR	6-5 6-2		01/07/86 02/26/87	30 28	7 7	Tennessee Maryland	Henning, TN Silver Spring, MD	FA '09 UFA '14 (IND)	16/16 16/4
6th Y	EAR (5) Arthur Moats	LB	6-0	246	03/14/88	27	6	James Madison	Portsmouth, VA	UFA '14 (BUF)	16/11
72 84	Cody Wallace Antonio Brown	C/G WR	6-4 5-10		11/26/84 07/10/88	31 27	6 6	Texas A&M Central Michigan	Cuero, TX Miami, FL	FA '13 D6b '10	16/16 16/16
90	Steve McLendon	DT	6-3	310	01/03/86	30	6	Troy	Ozark, AL	FA '09	16/9
93 5th Y	Cam Thomas EAR (3)	DE	6-4			29	6	North Carolina	Cheraw, SC	UFA '14 (SD)	16/1
77 79	Marcus Gilbert Byron Stingily	OT OT	6-6 6-5		02/15/88 09/09/88	27 27	5 5	Florida Louisville	Fort Lauderdale, FL Country Club Hills, IL	D2 '11 FA '15	16/16 0/0
97	Cameron Heyward	DE	6-5		05/06/89	26	5	Ohio State	Pittsburgh, PA	D1 '11	16/16
4th Y	EAR (7) Robert Golden	S			09/13/90	25	4	Arizona	Fresno, CA	FA '12	16/3
25 30	Brandon Boykin Jordan Todman	CB RB	5-10 5-9		07/13/90 02/24/90	25 25	4 4	Georgia Connecticut	Fayetteville, GA North Dartmouth, MA	T '15 (PHI) FA '15	16/1 11/0
41	Antwon Blake	CB	5-9	198	08/09/90	25	4	UTEP	Houston, TX	W '13 (JAX)	16/16
46 51	Will Johnson Sean Spence	FB LB	6-2 5-11		11/14/89 06/07/90	26 25	4	West Virginia Miami (FL)	Dayton, OH Miami, FL	FA '12 D3 '12	16/4 15/4
66	David DeCastro	G	6-5	316	01/11/90	26	4	Stanford	Bellevue, WA	D1 '12	16/16
3	EAR (7) Landry Jones	QB	6-4	225	04/04/89	26	3	Oklahoma	Artesia, NM	D4b '13	7/2
11 29	Markus Wheaton Shamarko Thomas	WR S	5-11 5-9		02/07/91 02/23/91	24 24	3	Oregon State Syracuse	Chandler, AZ Virginia Beach, VA	D3 '13 D4a '13	16/8 15/0
35	Ross Ventrone	S	5-8	198	09/27/86	29	3	Villanova	Bridgeville, PA	FA' 15	6/0
57 95	Terence Garvin Jarvis Jones	LB LB	6-2 6-3		01/01/91 10/13/89	25 26	3	West Virginia Georgia	Baltimore, MD Lumpkin, GA	FA '13 D1 '13	12/0 15/15
98 2nd V	Vince Williams 'EAR (8)	LB	6-1	233	12/27/89	26	3	Florida State	Davenport, FL	D6b '13	16/0
10	Martavis Bryant	WR	6-4		12/20/91	24	2	Clemson	Calhoun Falls, SC	D4 '14	11/5
31 33	Ross Cockrell Fitzgerald Toussaint	CB RB	6-0 5-9		08/06/91 05/04/90	24 25	2	Duke Michigan	Waxhaw, NC Youngstown, OH	FA '15 FA' 15	15/7 5/0
50	Ryan Shazier	LB	6-1	230	09/06/92	23	2	Ohio State	Fort Lauderdale, FL	D1 '14	12/12
54 62	L.J. Fort Daniel McCullers	LB DT	6-0 6-7		01/03/90 08/11/92	26 23	2	Northern Iowa Tennessee	Granite City, IL Raleigh, NC	FA' 15 D6b '14	0/0 12/0
74 91	Chris Hubbard Stephon Tuitt	C/G DE	6-4 6-6		04/23/91 05/23/93	24 22	2	UAB Notre Dame	Columbus, GA Miami, FL	FA '13 D2 '14	9/0 14/14
1st Y	EAR (3)	Р									
4 9	Jordan Berry Chris Boswell	K	6-5 6-2	185	03/18/91 03/16/91	24 24	1	Eastern Kentucky Rice	Essendon, Victoria, Australia Fort Worth, TX	FA '15 FA '15	16/0 12/0
78 ROOH	Alejandro Villanueva KIES (6)	OT	6-9	320	09/22/88	27	1	Army	Meridian, MS	FA '14	16/10
14	Sammie Coates	WR	6-1		03/31/93	22	R	Auburn	Leroy, AL	D3 '15	6/0
24 48	Doran Grant Bud Dupree	CB LB			11/30/92 02/12/93	23 22	R R	Ohio State Kentucky	Akron, OH Macon, GA	D4 '15 D1 '15	3/0 16/5
56 81	Anthony Chickillo Jesse James	LB TE	6-3 6-7	255	12/10/92 06/04/94	23 21	R R	Miami (FL) Penn State	Tampa, Florida Glassport, PA	D6b '15 D5 '15	7/0 8/2
96	L.T. Walton	DE	6-5			23	R	Central Michigan	Clinton Township, MI	D6a '15	6/0
PRAC	CTICE SQUAD (10)										
16 19	Tyler Murphy Shakim Phillips	WR/QB WR	6-2 6-2		01/12/92 03/19/92	24 23	R R	Boston College Boston College	Wethersfield, CT Paterson, NJ	FA' 15 FA' 15	2/0 0/0
37	Jordan Dangerfield	S	5-11	199	12/25/90	25	1	Towson	Elmont, NY	FA' 15	0/0
38 40	Isaiah Frey Abou Toure	CB RB	6-0 6-2		04/06/90 02/24/91	25 24	3 R	Nevada Tennessee-Martin	Roseville, CA Framingham, MA	FA' 15 FA' 15	0/0 0/0
44	Rajion Neal	RB	5-11	220	03/28/92	23	1	Tennessee	Fayetteville, GA	FA '15	0/0
67 71	B.J. Finney Matt Feiler	C/G OT	6-4 6-6		10/26/91 07/07/92	24 23	R 1	Kansas State Bloomsburg	Wichita, KS Strasburg, PA	FA '15 FA' 15	0/0 0/0
85 99	Xavier Grimble Caushaud Lyons	TE DE	6-4 6-5		09/22/92 01/03/93	23 23	1 R	USC Tusculum	Las Vegas, NV Atlanta, GA	FA' 15 FA '15	0/0 0/0
	RVE/INJURED; DESIGNAT					20		rusculum	Attanta, GA	17/ 10	0/0
53	Maurkice Pouncey	C			07/24/89	26	6	Florida	Lakeland, FL	D1 '10	0/0
RESE	RVE/PUP LIST (1) Mike Adams	ОТ	6-7	310	03/10/90	25	4	Ohio State	Farrell, PA	D2 '12	0/0
	ERVE/INJURED LIST (15)										
	Cortez Allen Kelvin Beachum	CB T/G	6-1 6-3		10/29/88 06/08/89	27 26	5 4	The Citadel SMU	Ocala, FL Mexia, TX	D4 '11 D7d '12	1/0 6/6
	Le'Veon Bell	RB	6-1	225	02/18/92	23	3	Michigan State	Reynoldsburg, OH	D2 '13	6/6
	Rob Blanchflower Clifton Geathers	TE DE	6-4 6-8		06/08/90 12/11/87	25 28	1 6	Massachusetts South Carolina	Leominster, MA Georgetown, SC	D7 '14 FA '14	0/0 0/0
	Senquez Golson	CB	5-9	176	07/07/93	22	R	Ole Miss	Pascagoula, MS	D2 '15	0/0
	Bruce Gradkowski Micah Hatchie	QB G	6-1 6-4		01/27/83 05/15/92	33 23	10 R	Toledo Washington	Pittsburgh, PA Haleiwa, HI	UFA '13 (CIN) FA '15	0/0 0/0
	David Nelson Roosevelt Nix	WR FB	6-5	217	11/07/86 03/30/92	29 23	6 1	Florida Kent State	Wichita Falls, TX Reynoldsburg, OH	FA '15 FA '15	0/0 15/3
	Kelvin Palmer	OT	6-4	302	10/23/90	25	1	Baylor	Dallas, TX	FA '15	0/0
	Eli Rogers Shaun Suisham	WR K	5-10 6-0		12/23/92 12/29/81	23 34	R 11	Louisville Bowling Green	Miami, FL Wallaceburg, Ontario, Canada	FA '15 FA '10	0/0 0/0
	Mitchell Van Dyk	OT	6-7	313	01/02/91	25	1	Portland State	Paso Robles, CA	FA '15	0/0
	Jordan Zumwalt	LB	6-4	∠35	10/13/91	24	2	UCLA	La Habra, CA	D6a '14	0/0

Experience Includes 2015 Season Number of Players on Active Roster: 53

Head Coach: Mike Tomlin
Assistant Coaches: John Mitchell

Nulli

Mike Tomlin
John Mitchell (Asst. Head Coach/Defensive Line); Todd Haley (Offensive Coordinator); Keith Butler (Defensive
Coordinator); Danny Smith (Special Teams Coordinator); James Daniel (Tight Ends); Randy Fichtner (Quarterbacks);
Carnell Lake (Defensive Backs); Richard Mann (Wide Receivers); Mike Munchak (Offensive Line); Jery Olsavsky (Inside
Linebackers); Joey Porter (Outside Linebackers); James Saxon (Running Backs); Shaun Sarrett (Offensive Asst.); Steve
Meyer (Coaching Asst.); Garrett Giemont (Conditioning Coordinator); Marcel Pastoor (Conditioning Asst.)

2015 ROSTER MOVES

Date	Pos.	Name	Transaction	Date	Pos.	Name	Transaction
1/5/15	TE	Rob Blanchflower	Signed Reserve/Future Contract	5/12/15	WR	Shakim Phillips	Signed Contract (RFA)
1/5/15	CB	Kevin Fogg	Signed Reserve/Future Contract	5/14/15	TE	Jesse James	Signed Rookie Contract
1/5/15	WR	C.J. Goodwin	Signed Reserve/Future Contract	5/14/15	LB	Bud Dupree	Signed Rookie Contract
1/5/15	DE	Ethan Hemer	Signed Reserve/Future Contract	5/15/15	WR	Sammie Coates	Signed Rookie Contract
1/5/15	LB	Howard Jones	Signed Reserve/Future Contract	5/19/15		Devin Gardner	Claimed off Waivers (from New England)
1/5/15	DE	Joe Kruger	Signed Reserve/Future Contract	5/19/15	WR	L'Damian Washington	Released
1/5/15	OT	Alejandro Villanueva	Signed Reserve/Future Contract	5/30/15	S	Gerod Holliman	Signed Rookie Contract
1/8/15	S	Jordan Dangerfield	Signed Reserve/Future Contract	6/17/15	G	Collin Rahrig	Signed Contract
1/8/15	WR	L'Damian Washington	Signed Reserve/Future Contract	6/17/15	OT	Micah Hatchie	Waived/Injured
1/9/15	LB	Terence Garvin	Signed New Contract (one-year)	7/16/15	DE	Cameron Heyward	Signed New Contract (six-years)
1/9/15	WR	Brelan Chancellor	Signed Reserve/Future Contract	7/24/15	S	Jordan Dangerfield	Released
1/9/15	DE	Matt Conrath		7/24/15	OT		Signed Contract
			Signed Reserve/Future Contract			Kelvin Palmer	
1/9/15	S	Alden Darby	Signed Reserve/Future Contract	7/25/15	OT	Mike Adams	PUP List
1/9/15	TE	Michael Egnew	Signed Reserve/Future Contract	7/25/15	QB	Bruce Gradkowski	PUP List
1/9/15	LB	Roosevelt Nix	Signed Reserve/Future Contract	7/25/15	CB	Senquez Golson	PUP List
1/12/15	C/G	Chris Hubbard	Signed New Contract (one-year)	7/25/15	LB	Shawn Lemon	PUP List
1/13/15	S	Isaiah Lewis	Signed Reserve/Future Contract	7/25/15	С	Maurkice Pouncey	PUP List
1/15/15	OT	Mitchell Van Dyk	Signed Reserve/Future Contract	7/29/15	LB	Shawn Lemon	Released
1/20/15	LB	Shawn Lemon	Signed Reserve/Future Contract	7/29/15	S	Jordan Sullen	Signed Contract
							3
1/23/15	P	Brad Wing	Signed New Contract (one-year)	8/1/15	СВ	Brandon Boykin	Trade (from Phil., 5th round, 2016)
1/27/15	Р	Richie Leone	Signed Reserve/Future Contract	8/2/15	RB	Jawon Chisholm	Signed Contract
1/30/15	S	lan Wild	Signed Reserve/Future Contract	8/2/15	RB	Ross Scheuerman	Waived/Injured
2/4/15	LS	Greg Warren	Signed New Contract (one-year)	8/2/15	TE	Michael Egnew	Released
3/2/15	WR	Lance Moore	Released	8/3/15	С	Maurkice Pouncey	Activated from Pup List
3/6/15	QB	Tajh Boyd	Signed Reserve/Future Contract	8/5/15	WR	Eli Rogers	Waived/Injured
3/9/15	LB	Arthur Moats	Signed New Contract (three-years)	8/5/15	WR	Kenzel Doe	Signed Contract
3/9/15	TE	Matt Spaeth	Signed New Contract (two-years)	8/6/15	TE	Rob Blanchflower	Waived/Injured
3/9/15	DE	Brett Keisel	Released	8/6/15	TE	Ray Hamilton	Claimed off Waivers (from Dallas)
3/13/15	QB	Ben Roethlisberger	Signed Contract Extension (five-years)	8/7/15	DE	Clifton Geathers	Reserve/Injured List
3/13/15	RB	DeAngelo Williams	Signed Contract (two-years)	8/7/15	DT	Joe Okafor	Signed Contract
3/22/15	LB	James Harrison	Signed New Contract (two-years)	8/8/15	S	Isaiah Lewis	Waived/Injured
3/26/15	WR	Darrius Heyward-Bey	Signed New Contract (one-year)	8/8/15	S	Jordan Dangerfield	Signed Contract
4/1/15	DE	Clifton Geathers	Signed New Contract (one-year)	8/11/15		Devin Gardner	Waived/Injured
4/2/15	LB			8/11/15			•
		Shayon Green	Signed Contract		K	Garrett Hartley	Signed Contract
4/3/15	CB	Antwon Blake	Signed Restricted Free Agent Tender	8/12/15	K	Shaun Suisham	Reserve/Injured List
4/10/15	S	Troy Polamalu	Retired	8/12/15	RB	Cameron Stingily	Waived/Injured
4/13/15	S	Will Allen	Signed New Contract (one-year)	8/12/15	RB	Braylon Heard	Signed Contract
4/14/15	Р	Jordan Berry	Signed New Contract	8/12/15	WR	David Nelson	Signed Contract
4/17/15	LS	Brandon Hartson	Claimed off Waivers (from Kansas City)	8/16/15	QB	Bruce Gradkowski	Activated from Pup List
4/20/15	FB	Will Johnson	Signed Restricted Free Agent Tender	8/18/15	QB	Tajh Boyd	Released
4/29/15	S	Robert Golden	Signed Restricted Free Agent Tender	8/18/15	WR	Jarrod West	Signed Contract
4/30/15	LB	Bud Dupree	Drafted	8/19/15	LB	Jordan Zumwalt	Waived/Injured
5/1/15	CB	Senquez Golson	Drafted	8/19/15	LB	L.J. Fort	Claimed off Waivers (from New England)
5/1/15	WR	Sammie Coates	Drafted	8/25/15	WR	David Nelson	Reserve/Injured List
5/2/15	CB	Doran Grant	Drafted	8/25/15	C/G	Doug Legursky	Signed Contract
5/2/15	TE	Jesse James	Drafted	8/25/15	QB	Bruce Gradkowski	Reserve/Injured List
5/2/15	DE	L.T. Walton	Drafted	8/25/15	QB	Mike Vick	Signed Contract
5/2/15	LB	Anthony Chickillo	Drafted	8/31/15	K	Josh Scobee	Trade (from Jax., 6th round, 2016)
5/2/15	S	Gerod Holliman	Drafted	8/31/15	OT	Mike Adams	Reserve/PUP List
5/2/15	TE	Cameron Clear	Agreed To Terms (RFA)	8/31/15	CB	Senquez Golson	Reserve/Injured List
5/2/15	DT	Nigel Crawford-Kinney	Agreed To Terms (RFA)	8/31/15	K_	Garrett Hartley	Reserve/Injured List
5/2/15	DE	Niko Davis	Agreed To Terms (RFA)	8/31/15	TE	Cameron Clear	Waived/Injured
5/2/15	G	Miles Dieffenbach	Agreed To Terms (RFA)	8/31/15	DE	Niko Davis	Waived/Injured
5/2/15	С	Reese Dismukes	Agreed To Terms (RFA)	8/31/15	TE	Ray Hamilton	Waived/Injured
5/2/15	C/G	B.J. Finney	Agreed To Terms (RFA)	8/31/15	G	Miles Dieffenbach	Released
5/2/15		Tyler Murphy	Agreed To Terms (RFA)	8/31/15	WR	Kenzel Doe	Released
5/2/15	DE	Bradon Prate	Agreed To Terms (RFA)	8/31/15	WR	C.J. Goodwin	Released
5/2/15	G	Collin Rahrig	Agreed To Terms (RFA)	8/31/15	RB	Braylon Heard	Released
5/2/15	WR	Eli Rogers	Agreed To Terms (RFA)	8/31/15	DE	Joe Kruger	Released
5/2/15	RB	Ross Scheuerman	Agreed To Terms (RFA)	8/31/15	DT	Joe Okafor	Released
5/2/15	OT	Kevin Whimpey	Agreed To Terms (RFA)	8/31/15	G	Collin Rahrig	Released
5/4/15	OT	Micah Hatchie	Agreed To Terms (RFA)	8/31/15	S	Jordan Sullen	Released
5/8/15	G	Collin Rahrig	Designated As A Tryout Player	8/31/15	OT	Kevin Whimpey	Released
5/8/15	DE	L.T. Walton	Signed Rookie Contract	8/31/15	S	Ian Wild	Released
5/9/15	WR	Brelan Chancellor	Released	9/4/15	P	Brad Wing	Trade (to N.Y. Giants, 7th round, 2016)
						•	
5/9/15	LS	Brandon Hartson	Released	9/5/15	RB	Le'Veon Bell	Reserve/Suspended
5/11/15	DE	Bradon Prate	Released	9/5/15	WR	Martavis Bryant	Reserve/Suspended
5/11/15	Р	Richie Leone	Released	9/5/15	OT	Mitchell Van Dyk	Waived/Injured
5/11/15	DT	Nigel Crawford-Kinney	Released	9/5/15	OT	Kelvin Palmer	Waived/Injured
5/11/15	CB	Doran Grant	Signed Rookie Contract	9/5/15	RB	Jawon Chisholm	Released
5/11/15	LB	Anthony Chickillo	Signed Rookie Contract	9/5/15	RB	Josh Harris	Released
5/11/15	RB	Cameron Stingily	Signed Contract (RFA)	9/5/15	DE	Matt Conrath	Released
5/11/15	DT	Mike Thornton	Signed Contract (RFA)	9/5/15	DE	Ethan Hemer	Released
5/12/15	CB	Senquez Golson	Signed Contract (NYA) Signed Rookie Contract	9/5/15	DT	Mike Thornton	Released
O, 12, 10	00	3311qu02 3013011	Signod (Noonio Oomidaat	010110	<i>-</i> 1	mile monitori	1.0.0000

2015 ROSTER MOVES

Added to Active Roster Signed to Practice Squad Added to Active Roster

Signed to Practice Squad

Released

9/5/15	S	Jordan Dangerfield	Released	12/28/15	LB	L.J. Fort
9/5/15	S	Alden Darby	Released	12/29/15	S	Ross Ventrone
9/5/15	S	Gerod Holliman	Released	1/1/16	S	Ross Ventrone
9/5/15	Č	Reese Dismukes	Released	1/1/16		Jacoby Jones
9/5/15	C/G	B.J. Finney	Released	1/5/16	RB	Abou Toure
9/5/15	C/G	Doug Legursky	Released	1/0/10	ואט	Abou Toulo
9/5/15	CB	Kevin Fogg	Released			
	CB					
9/5/15		B.W. Webb	Released			
9/5/15	LB	L.J. Fort	Released			
9/5/15	LB	Shayon Green	Released			
9/5/15	LB	Howard Jones	Released			
9/5/15	WR	Shakim Phillips	Released			
9/5/15	WR	Jarrod West	Released			
9/5/15	CB	Ross Cockrell	Signed Contract			
9/6/15	CB	Doran Grant	Released			
9/6/15	RB	Jordan Todman	Signed Contract			
9/6/15	LB	Anthony Chickillo	Released			
9/6/15	DE	Caushaud Lyons	Claimed off Waivers (from Tampa Bay)			
9/6/15	RB	Dominique Brown	Signed to Practice Squad			
9/6/15	S	Jordan Dangerfield	Signed to Practice Squad			
9/6/15	С	Reese Dismukes	Signed to Practice Squad			
9/6/15	OL	Antonio Johnson	Signed to Practice Squad			
9/6/15	LB	L.J. Fort	Signed to Practice Squad			
9/6/15	LB	Shayon Green	Signed to Practice Squad			
9/6/15	DE	Ethan Hemer	Signed to Practice Squad			
9/6/15	WR	Shakim Phillips	Signed to Practice Squad			
9/6/15	WR	Jarrod West	Signed to Practice Squad			
			•			
9/6/15	TE	Harold Spears	Signed to Practice Squad			
9/6/15	C	Maurkice Pouncey	Reserve/Injured; Designated For Return			
9/6/15	C/G	Doug Legursky	Signed Contract			
9/7/15	RB	Dominique Brown	Released from Practice Squad			
9/7/15	OL	Antonio Johnson	Released from Practice Squad			
9/7/15	WR	Jarrod West	Released from Practice Squad			
9/7/15	TE	Harold Spears	Released from Practice Squad			
9/7/15	С	Reese Dismukes	Released from Practice Squad			
9/7/15	S	Shayon Green	Released from Practice Squad			
9/7/15	DE	Ethan Hemer	Released from Practice Squad			
9/7/15	WR	Isaiah Burse	Signed to Practice Squad			
9/7/15	OT	Matt Feiler	Signed to Practice Squad			
9/7/15	TE	Xavier Grimble	Signed to Practice Squad			
9/7/15	RB	Fitzgerald Toussaint	Signed to Practice Squad			
9/7/15	С	Barrett Jones	Signed to Practice Squad			
9/7/15	СВ	Doran Grant	Signed to Practice Squad			
9/7/15	LB	Anthony Chickillo	Signed to Practice Squad			
9/21/15	RB	Le'Veon Bell	Suspension Lifted			
9/23/15	RB	Le'Veon Bell	Activated To 53-Man Roster			
9/23/15		Tyler Murphy	Released			
9/24/15	WR	Isaiah Burse	Released			
9/24/15		Tyler Murphy				
			Signed to Practice Squad			
9/29/15	C	Barrett Jones	Released			
9/29/15	C/G	B.J. Finney	Signed to Practice Squad			
9/30/15	DE	Caushaud Lyons	Released			
9/30/15	LB	Anthony Chickillo	Signed to Active Roster from Practice Squad			
10/2/15	DE	Caushaud Lyons	Signed to Practice Squad			
10/3/15	K	Josh Scobee	Released			
10/3/15	K	Chris Boswell	Signed Contract			
10/6/15	WR	Martavis Bryant	Suspension Lifted			
10/13/15	S	Ross Ventrone	Released			
10/13/15	WR	Martavis Bryant	Activated To 53-Man Roster			
10/19/15	T/G	Kelvin Beachum	Reserve/Injured List			
10/19/15	OT	Byron Stingily	Signed Contract			
10/24/15	WR/QB	Tyler Murphy	Added to Active Roster			
10/24/15	CB	Cortez Allen	Reserve/Injured List			
10/27/15	CB	Isaiah Frey	Signed to Practice Squad			
11/2/15	RB	Le'Veon Bell	Reserve/Injured List			
11/2/15	RB	Isaiah Pead	Signed Contract			
11/4/15		Tyler Murphy	Released			
11/4/15	CB	Doran Grant	Added to Active Roster			
11/5/15		Jacoby Jones	Claimed off Waivers (from San Diego)			
11/5/15		Dri Archer	Released			
11/5/15		Tyler Murphy	Signed to Practice Squad			
11/3/15	RB	Fitzgerald Toussaint	Promoted to 53-man roster			
11/27/15	RB	Isaiah Pead	Released			
12/1/15	RB	Rajion Neal	Signed to Practice Squad			
12/1/15	FB	Roosevelt Nix				
12/20/10	י ט	I VOOGEACIÍ IAIY	Reserve/Injured List			

HOW THE 2015 STEELERS WERE BUILT									
Year-Record (Finish)		Draft Choices (23)			Free Agents (24) Unrestricted Free Ag Waivers (1) Trade (1)	gents (4)			
2004: 15-1 (1st AFC North)	QB	Ben Roethlisberger	(#1)						
2005: 11-5 (2 nd AFC North)	TE	Heath Miller	(#1)	LS	Greg Warren	FA			
2007: 10-6 (1st AFC North)	LB	Lawrence Timmons	(#1)						
2009: 9-7 (3 rd AFC North)				G DT	Ramon Foster Steve McLendon	FA FA			
2010: 12-4 (T-1st AFC North)	WR	Antonio Brown	(#6b)						
2011: 12-4 (T-1st AFC North)	DE OT	Cameron Heyward Marcus Gilbert	(#1) (#2)						
2012: 8-8 (3 rd AFC North)	G LB	David DeCastro Sean Spence	(#1) (#3)	FB S	Will Johnson Robert Golden	FA FA			
2013: 8-8 (2 nd AFC North)	LB WR S QB LB	Jarvis Jones Markus Wheaton Shamarko Thomas Landry Jones Vince Williams	(#1) (#3) (#4a) (#4b) (#6b)	CB S C/G CB LB TE C/G	William Gay Will Allen Cody Wallace Antwon Blake Terence Garvin Matt Spaeth Chris Hubbard	FA FA W (JAX) FA FA			
2014: 11-5 (1 st AFC North)	LB DE WR DT	Ryan Shazier Stephon Tuitt Martavis Bryant Daniel McCullers	(#1) (#2) (#4) (#6b)	OT S DE LB LB WR	Alejandro Villanueva Mike Mitchell Cam Thomas James Harrison Arthur Moats Darrius Heyward-Bey	FA UFA (CAR) UFA (SD) FA UFA (BUF) UFA (IND)			
2015: 10-6 (2 nd AFC North)	LB WR CB TE DE LB	Bud Dupree Sammie Coates Doran Grant Jesse James L.T. Walton Anthony Chickillo	(#1) (#3) (#4) (#5) (#6a) (#6b)	RB P CB QB C/G LB CB K RB OT RB S	DeAngelo Williams Jordan Berry Ross Cockrell Mike Vick Doug Legursky L.J. Fort Brandon Boykin Chris Boswell Jordan Todman Byron Stingily Fitzgerald Toussaint Ross Ventrone	FA FA FA T (PHI) FA			



2015 Steelers

→ Updated Bios / Supplemental Bios







76 MIKE ADAMS

Placed on the team's Reserve/PUP List due to a back injury on August 31, 2015.

ADAMS' CAREER TOTALS

 Year
 Team
 GP
 GS

 2015
 Pittsburgh
 RESERVE/PUP LIST

 NFL TOTALS
 41
 20

ADAMS' CAREER POSTSEASON TOTALS

 Year
 Team
 GP
 GS

 2015
 Pittsburgh
 RESERVE/PUP LIST

 NFL TOTALS
 1
 0

28 CORTEZ ALLEN

Inactive Weeks 2-6 due to a knee injury...placed on the team's Reserve/Injured List due to a knee injury on October 24, 2015.

 9/10 at New England: Saw action on defense and on special teams in his fifth career season opener...finished third on the team with six tackles.

		ALLEN'S GAME-BY-GAME STATISTICS										
Date	Opponent	GP	GS	T	ΑT	TOT	Sacks	Yds	Int/Yds	PD	FF	FR
9/10	at New England	1	0	3	3	6	0.0	0.0	0/0	0	0	0
9/20	SAN FRANCISCO					ll ll	NACTIVE					
9/27	at St. Louis					ll ll	NACTIVE					
10/1 BALTIMORE INACTIVE												
10/12	at San Diego					ll ll	NACTIVE					
10/18	ARIZONA					ll.	NACTIVE					
10/24 – Sea	ison				F	RESERV	/E/INJURE	D LIST				
SEASON T	OTALS	1	0	3	3	6	0.0	0.0	0/0	0	0	0
NFL TOTAL	_S	56	18	133	22	155	0.0	0.0	6/76	34	3	2

Career Special Teams Tackles (18): 8 in '11, 8 in '12 and 2 in '13.

Additional Statistics: Has registered one touchdown, 40-yard interception return at Green Bay on 12/22/13.

ALLEN'S CAREER TOTALS POSTSFASON

Year	Team	GP	GS	Т	ΑT	TOT	Sacks	Yds	Int/Yds	PD	FF	FR
2015	Pittsburgh					RESERV	E/INJURE	D LIST				
NFL TO	TALS	0	0	0	0	0	0.0	0.0	0/0	0	0	0

20 WILL ALLEN

Set career-highs in sacks (4.0) and pass breakups (8) during the regular season...totaled one special teams tackle 9/20 vs. San Francisco...inactive due to a left ankle injury 10/18 vs. Arizona, 10/25 at Kansas City and 11/1 vs. Cincinnati.

- 9/10 at New England: Started at SS for the first time in an opening game as a Steeler...led the team with eight tackles...recorded his first career sack, taking down QB Tom Brady for a seven-yard loss...left the game in the fourth quarter to be evaluated for concussion like symptoms and did not return.
- 9/27 at St. Louis: Picked off QB Nick Foles in the fourth quarter...marked his seventh career interception...tied for the team lead with seven tackles.
- 10/12 at San Diego: Left the game in the first quarter with a left ankle injury and did not return.
- 11/8 vs. Oakland: Returned to the starting lineup after missing three games due to an ankle injury...led the team with a season-high three pass breakups.
- 11/15 vs. Cleveland: Led the team with 11 tackles...forced a fumble in the second quarter that was recovered by LB Jarvis Jones.
- 12/6 vs. Indianapolis: Sacked QB Matt Hasselbeck in the first quarter.
- 12/13 at Cincinnati: Recorded his third sack of the season, taking down QB A.J. McCarron.
- 12/20 vs. Denver: Made his 50th career start...forced a fumble on the Broncos' first drive...marked his fifth career forced fumble and his second of the season, a career high.
- 1/3 at Cleveland: Sacked QB Austin Davis, his fourth sack of the season...became the sixth Steelers' defensive back to post at least four sacks in a single season since sacks became an official statistic in 1982.
- AFC Wild Card Game 1/9 at Cincinnati: Made his first career postseason start.





					ALL	.en's (SAME-BY	'-GAME	STATIST	CS		
Date	Opponent	GP	GS	T	ΑT	TOT	Sacks	Yds	Int/Yds	PD	FF	FR
9/10	at New England	1	1	8	0	8	1.0	7.0	0/0	0	0	0
9/20	SAN FRANCISCO	1	1	3	2	5	0.0	0.0	0/0	0	0	0
9/27	at St. Louis	1	1	4	3	7	0.0	0.0	1/20	1	0	0
10/1	BALTIMORE	1	1	8	0	8	0.0	0.0	0/0	1	0	0
10/12	at San Diego	1	1	2	0	2	0.0	0.0	0/0	0	0	0
10/18	ARIZONA					II	NACTIVE					
10/25	at Kansas City					ll.	NACTIVE					
11/1	CINCINNATI	INACTIVE										
11/8	OAKLAND	1	1	4	3	7	0.0	0.0	0/0	3	0	0
11/15	CLEVELAND	1	1	9	2	11	0.0	0.0	0/0	0	1	0
11/29	at Seattle	1	1	1	3	4	0.0	0.0	0/0	0	0	0
12/6	INDIANAPOLIS	1	1	2	1	3	1.0	5.0	0/0	0	0	0
12/13	at Cincinnati	1	1	5	0	5	1.0	8.0	0/0	0	0	0
12/20	DENVER	1	1	5	1	6	0.0	0.0	0/0	2	1	0
12/27	at Baltimore	1	1	3	3	6	0.0	0.0	0/0	0	0	0
1/3	at Cleveland	1	1	7	0	7	1.0	9.0	0/0	1	0	0
SEASON	TOTALS	13	13	61	18	79	4.0	29.0	1/20	8	2	0
STEELER	S TOTALS	87	24	132	50	182	4.0	29.0	2/47	14	5	1
NFL TOTA	ALS	176	52	286	102	388	4.0	29.0	7/86	25	5	3

Career Special Teams Tackles (97): 8 in '04, 13 in '05, 4 in '06, 15 in '07, 21 in '08, 2 in '09, 12 in '10, 9 in '11, 4 in '12, 2 in '13, 6 in '14 and 1 in '15.

Additional Statistics: Forced two fumbles on special teams (one in '04 and one in '08)...recovered three fumbles on special teams (2 in '07 and one in '10).

DOOTS												
1/9	SEASON at Cincinnati	1	1	3	0	3	0.0	0.0	0/0	0	0	0
1/17	at Denver	1	1	6	ő	6	0.0	0.0	0/0	1	Ö	0
POSTS	SEASON TOTALS	2	2	9	0	9	0.0	0.0	0/0	1	0	0
						ALL	EN'S CA POSTS	REER T	-			
Year	Team	GP	GS	Т	ΑT	TOT	Sacks	Yds	Int/Yds	PD	FF	FR
2015	Pittsburgh	2	2	9	0	9	0.0	0.0	0/0	1	0	0
STEEL	ERS TOTALS	6	2	9	0	9	0.0	0.0	0/0	1	0	0
NFL TO	DTALS	8	2	9	2	11	0.0	0.0	0/0	1	0	0

68 KELVIN BEACHUM

Placed on the team's Reserve/Injured List due to a left knee injury on October 19, 2015.

- 9/10 at New England: Started his third straight season-opening game on the offensive line...was part of an offensive line that helped block for the Steelers to have a 300-yard passer, 100-yard rusher and 100-yard receiver.
- 9/20 vs. San Francisco: Was part of an offensive line that did not allow a sack...blocked for an offense that gained 453 net yards.
- 10/18 vs. Arizona: Left the game in the second quarter with a left knee injury and did not return.

BEACHUM'S CAREER TOTALS

Year	Team	GP	GS
2015	Pittsburgh	6	6
NFL TOT	ALS	44	39

BEACHUM'S CAREER POSTSEASON TOTALS

Year	Team	GP GS
2015	Pittsburgh	RESERVE/INJURED LIST
NFL TO	TALS	1 1

26 LE'VEON BELL

Placed on the team's Reserve/Injured List due to a right knee injury on November 2, 2015...activated to the team's 53-man roster on September 23, 2015...suspension lifted on September 21, 2015...placed on the team's Reserve/Suspended List on September 4, 2015.

- 9/27 at St. Louis: Totaled 132 scrimmage yards (62 rushing and 70 receiving)...scored on a one-yard run...marked his 20th career touchdown.
- **10/1 vs. Baltimore:** Rushed for 129 yards, and recorded 21 receiving yards...surpassed Barry Foster for the sixth-most rushing yards in team history...surpassed Walter Abercrombie for the seventh-most receptions by a running back in team history.
- 10/12 at San Diego: Totaled 127 yards from scrimmage, his fourth straight regular-season game that he has played in with at least 100 yards from scrimmage...totaled 105 yards from scrimmage in the first half, the third time he recorded 100-yards from scrimmage in the first half of a game...set a career high with 89 rushing yards in the first half...became the first Steeler with at least 85 rushing yards in the first half of a game since Isaac Redman (11/4/12)...surpassed Rashard Mendenhall for the fifth-most rushing yards by a Steeler in his first three seasons with the team...tied Barry Sanders (494) for the most yards from scrimmage in a player's first three Monday Night Football games...tied Dick Hoak for the sixth-most receptions by a Steelers' running back...surpassed Abercrombie for the sixth-most receiving yards by a running back in team history.





- 10/18 vs. Arizona: Totaled a game-high 88 rushing yards on 24 carries...surpassed John Henry Johnson for the fourth-most rushing yards by
 a Steelers running back in his first three seasons with the team.
- 10/25 at Kansas City: Recorded his eighth career 100-yard game, rushing for 121 yards with a long of 42 yards...extending his consecutive games streak with at least a 20-yard run to five games...eclipsed the 50-yard rushing mark in the first half for the 11th time in his career...totaled 137 scrimmage yards, the 21st game of his career with at least 100 scrimmage yards...reached 500 rushing yards for the third straight season, becoming the first Steeler to do so since Mendenhall (2009-11)...joined Jerome Bettis as the second player in franchise history to record at least 4,000 yards from scrimmage in their first three seasons with the team...tied Fran Rogel for the fifth-most receptions by a running back in team history.
- 11/1 vs. Cincinnati: Left the game in the second quarter due to a right knee injury and did not return...prior to his injury, he surpassed Franco Harris for the third-most rushing yards by a Steeler in his first three seasons with the team...took over sole possession of fifth place on the team's all-time receptions chart by a running back.

BELL'S GAME-BY-GAME STATISTICS

			RU	JSHING	;		RECEIVING							
Date	Opponent	GP	GS	Att	Yds	Avg	Lg	TD	No	Yds	Avg	Lg	TD	
9/10	at New England					RE	SERVE/S	SUSPENDED	LIST					
9/20	SAN FRANCISCO	О				RE	SERVE/S	SUSPENDED	LIST					
9/27	at St. Louis	1	1	19	62	3.3	23	1	7	70	10.0	20	0	
10/1	BALTIMORE	1	1	22	129	5.9	22	1	7	21	3.0	9	0	
10/12	at San Diego	1	1	21	111	5.3	32	1	4	16	4.0	9	0	
10/18	ARIZONA	1	1	24	88	3.7	22	0	0	0	0.0	0	0	
10/25	at Kansas City	1	1	17	121	7.1	42	0	4	16	4.0	7	0	
11/1	CINCINNATI	1	1	10	45	4.5	7	0	2	13	6.5	8	0	
11/2 - Seas	on	RESERVE/INJURED LIST												
SEASON TO	6	113	556	4.9	42	3	24	136	5.7	20	0			
NFL TOTAL	_S	35	35	647	2,777	4.3	81	19	152	1,389	9.1	48	3	

BELL'S GAME-BY-GAME STATISTICS POSTSEASON

		RECEIVING											
Year	Team	GP	GS	Att	Yds	Avg	Lg	TD	No	Yds	Avg	Lg	TD
2015	Pittsburgh						RESERVE	/INJURED LIST					
NEL TOT	ΔIS	0	0	0	0	0.0	0	0	0	0	0.0	0	0

4 JORDAN BERRY

Tied the Steelers' single regular-season record with a 39.1 net punting average (Daniel Sepulveda, 2010)...47.5% (28-of-59) of his punts during the regular season landed inside the opponent's 20-yard line, the best percentage of punts landed inside the opponent's 20-yard line by a Steeler since the statistic was first tracked in 1976...his 28 punts downed inside the 20-yard line are tied for the fifth-most in a single regular-season in team history since the statistic was first tracked in 1976...recorded his first career special teams tackle 10/25 at Kanas City.

- 9/10 at New England: Made his NFL debut.
- 10/12 at San Diego: Had a career-best six punts downed inside the Chargers' 20-yard line...marked the first time a Steelers' punter had six punts downed inside the opponent's 20-yard line since October 15, 2000 (Josh Miller).
- 10/19 vs. Arizona: Connected on a career-long 79-yard punt.

BERRY'S GAME-BY-GAME STATISTICS

Date	Opponent	GP	No	Yds	Avg	Ret	Yds	Net	TB	In 20	Lg	Blk
9/10	at New England	1	2	87	43.5	1	1	43.0	0	0	50	0
9/20	SAN FRANCISCO	1	3	142	47.3	2	11	43.7	0	2	62	0
9/27	at St. Louis	1	4	196	49.0	3	32	41.0	0	2	57	0
10/1	BALTIMORE	1	6	239	39.8	1	14	37.5	0	2	51	0
10/12	at San Diego	1	8	322	40.3	2	5	39.6	0	6	56	0
10/18	ARIZONA	1	5	238	47.6	2	23	39.0	1	1	79	0
10/25	at Kansas City	1	2	91	45.5	1	25	33.0	0	1	48	0
11/1	CINCINNATI	1	6	213	35.5	3	38	29.2	0	3	46	0
11/8	OAKLAND	1	5	208	41.6	1	1	41.4	0	3	51	0
11/15	CLEVELAND	1	1	42	42.0	0	0	42.0	0	0	42	0
11/29	at Seattle	1	2	79	39.5	0	0	39.5	0	1	43	0
12/6	INDIANAPOLIS	1	1	37	37.0	0	0	37.0	0	0	37	0
12/13	at Cincinnati	1	2	98	49.0	0	0	49.0	0	1	53	0
12/20	DENVER	1	6	232	38.7	1	4	38.0	0	4	44	0
12/27	at Baltimore	1	3	131	43.7	1	-1	44.0	0	1	46	0
1/3	at Cleveland	1	3	156	52.0	1	12	41.3	1	1	57	0
SEASON T	OTALS	16	59	2,511	42.6	19	165	39.1	2	28	79	0

Career Special Teams Tackles (1): 1 in '15.





POSTS	EASON											
1/9	at Cincinnati	1	7	293	41.9	2	34	37.0	0	3	47	0
1/17	at Denver	1	6	238	39.7	1	42	29.3	1	1	52	0
POSTS	EASON TOTALS	2	13	531	40.9	3	76	33.5	1	4	52	0

BERRY'S GAME-BY-GAME STATISTICS POSTSEASON

						Орр						
Year	Team	GP	No	Yds	Avg	Ret	Yds	Net	TB	In 20	Lg	Blk
2015	Pittsburgh	2	13	531	40.9	3	76	33.5	1	4	52	0
NFL TO	TALS	2	13	531	40.9	3	76	33.5	1	4	52	0

41 ANTWON BLAKE

Totaled a career-high 74 tackles and 11 pass breakups in the regular-season...recorded three special teams tackles (one, 9/10 at New England, 9/20 vs. San Francisco and 12/6 vs. Indianapolis) during the regular-season.

- 9/10 at New England: Started his first career season opener at CB...totaled three tackles on defense.
- 9/20 vs. San Francisco: Led the defensive backs with 10 tackles.
- **10/12 at San Diego:** Picked off QB Philip Rivers and returned the football 70 yards for a touchdown, his first career pick-six...marked the Steelers' longest interception return since Brett Keisel (79, 9/26/10 at Tampa Bay).
- 10/18 vs. Arizona: Led the team with a career-high 12 tackles.
- 10/25 at Kansas City: Left the game in the second quarter to be evaluated for a possible concussion...passed all NFL Concussion protocol and returned in the third quarter.
- 11/1 vs. Cincinnati: Tied for the team lead with eight tackles...picked off Andy Dalton for his second interception of the season, and returned the football 42 yards...his two interceptions are a single-season career high.
- 11/8 vs. Oakland: Led the team with nine tackles...forced his first fumble of the season.
- 12/27 at Baltimore: Left the game at halftime due to a back injury and did not return.
- 1/3 at Cleveland: Registered his first career sack, taking down QB Austin Davis for a 10-yard loss.
- AFC Wild Card Game 1/9 at Cincinnati: Recorded his first career postseason interception and returned it 35 yards...marked the first
 interception by a Steeler in the postseason since the 2010 postseason (Ryan Clark).

		BLAKE'S GAME-BY-GAME STATISTICS											
Date	Opponent	GP	GS	T	ΑT	TOT	Sacks	Yds	Int/Yds	PD	FF	FR	
9/10	at New England	1	1	2	1	3	0.0	0.0	0/0	0	0	0	
9/20	SAN FRANCISCO	1	1	10	0	10	0.0	0.0	0/0	1	0	0	
9/27	at St. Louis	1	1	1	1	2	0.0	0.0	0/0	0	0	0	
10/1	BALTIMORE	1	1	4	4	8	0.0	0.0	0/0	2	0	0	
10/12	at San Diego	1	1	2	1	3	0.0	0.0	1/70t	1	0	0	
10/18	ARIZONA	1	1	10	2	12	0.0	0.0	0/0	1	0	0	
10/25	at Kansas City	1	1	2	0	2	0.0	0.0	0/0	1	0	0	
11/1	CINCINNATI	1	1	8	0	8	0.0	0.0	1/42	1	0	0	
11/8	OAKLAND	1	1	8	1	9	0.0	0.0	0/0	2	1	0	
11/15	CLEVELAND	1	1	1	0	1	0.0	0.0	0/0	0	0	0	
11/29	at Seattle	1	1	2	1	3	0.0	0.0	0/0	0	0	0	
12/6	INDIANAPOLIS	1	1	0	1	1	0.0	0.0	0/0	0	0	0	
12/13	at Cincinnati	1	1	5	0	5	0.0	0.0	0/0	0	0	0	
12/20	DENVER	1	1	3	0	3	0.0	0.0	0/0	0	0	0	
12/27	at Baltimore	1	1	0	0	0	0.0	0.0	0/0	0	0	0	
1/3	at Cleveland	1	1	4	0	4	1.0	10.0	0/0	2	0	0	
SEASON T	OTALS	16	16	62	12	74	1.0	10.0	2/112	11	1	0	
STEELERS	TOTALS	46	17	93	16	109	1.0	10.0	3/112	18	2	1	
NFL TOTAL	_S	62	17	93	16	109	1.0	10.0	3/112	18	2	1	

Career Special Teams Tackles (34): 13 in '12, 11 in '13, 7 in '14 and 3 in '15.

Additional Statistics: Recorded his first career special teams fumble recovery on 12/2/12 at Buffalo...recorded his first reception, a 25-yarder from S Robert Golden on a fake punt on 9/7/14 vs. Cleveland...recorded his first career defensive touchdown, a 70-yard interception return on 10/12/15 at San Diego.

POSTS	SEASON											
1/9	at Cincinnati	1	1	1	0	1	0.0	0.0	1/35	1	0	0
1/17	at Denver	1	1	1	0	1	0.0	0.0	0/0	0	0	0
POSTS	SEASON TOTALS	2	2	2	0	2	0.0	0.0	1/35	1	0	0
						BLA	KE'S CA POSTS	REER T				
Year	Team	GP	GS	T	ΑT	TOT	Sacks	Yds	Int/Yds	PD	FF	FR
2015	Pittsburgh	2	2	2	0	2	0.0	0.0	1/35	1	0	0
NFL TO	OTALS	3	2	2	0	2	0.0	0.0	1/35	1	0	0



SCORING

2015 Steelers Updated Bios



9 CHRIS BOSWELL

Named AFC Special Teams Player of the Month (December/January)...set a Steelers' record for most field goals made by a rookie/first-year player in a single regular season with 29, which are also tied for the fifth-most field goals made in a single regular-season in team history...set the team record for most points (113) by a rookie/first-year player in a single regular season...his 90.6 field goal percentage ranks first among rookie/first-year players in team history (min. 10 attempts) and is tied for fourth on the team's all-time single regular season field goal percentage list...recorded two special teams tackles (one, 11/29 at Seattle and 12/6 vs. Indianapolis) during the regular season...tied a team record for the most field goals in a single postseason (7) and became the second player in team history (Gary Anderson) to record multiple three field goal goals in a single postseason...signed with the Steelers on October 3, 2015.

- 10/12 at San Diego: Made his NFL debut...connected on a 47-yarder for his only attempt of the game...was a perfect 3-for-3 on PATs.
- 10/18 vs. Arizona: Named AFC Special Teams Player of the Week...made all four of his field goal attempts (47, 48, 51 and 28)...his 51-yarder was a career long...became the first Steelers kicker since Shaun Suisham to make four field goals in a game (10/20/13 vs. Baltimore).
- 11/8 vs. Oakland: Connected on 3-of-4 field goals, including a game-winning 18-yarder with two seconds remaining in the game...marked his first career game-winning kick.
- 12/6 vs. Indianapolis: Converted three-of-four attempts...tied his career long with a 51-yard make.
- 12/13 at Cincinnati: Made all four attempts (42, 47, 45 and 31), matching a single-game career high in made field goals.
- 12/20 vs. Denver: Totaled at least 10 points for the sixth straight game, tying a franchise record held by Gary Anderson (1985).
- 1/3 at Cleveland: Became the seventh kicker in team history to record 110 points in a single season.
- AFC Wild Card Game 1/9 at Cincinnati: Made his postseason debut and converted all four attempts (39, 30, 34 and 35)...kicked a game-winning 35-yard with 14 seconds remaining in the game...tied a Steelers' postseason record for most field goals made in a game...set the record for the most field goals made by a rookie/first-year player in a playoff game...became the sixth kicker in team history to record at least 10 points in a playoff game.
- AFC Divisional Playoff 1/17 at Denver: Converted all three attempts (43, 28 and 47)...became the sixth kicker in team history to reach 20 points in a single postseason and the ninth rookie/first-year kicker in NFL history to accomplish that feat...his seven field goals made in a single postseason are tied for the most in a single postseason in Steelers' history and are the second-most in NFL history by a rookie/first-year player...his 22 postseason points are the ninth-most in NFL history by a rookie/first-year kicker.

BOSWELL'S GAME-BY-GAME STATISTICS

Date	Opponent	G	FG	FGA	Pct.	Lg	Blk	ΧP	XPA	Pct.	Blk	Pts
9/10 – 10/1							WITH A					
10/12	at San Diego	1	1	1	100.0	47	0	3	3	100.0	0	6
10/18	ARIZONA	1	4	4	100.0	51	0	1	1	100.0	0	13
10/25	at Kansas City	1	2	2	100.0	36	0	1	1	100.0	0	7
11/1	CINCINNATI	1	1	1	100.0	32	0	1	1	100.0	0	4
11/8	OAKLAND	1	3	4	75.0	38	0	3	3	100.0	0	12
11/15	CLEVELAND	1	3	3	100.0	34	0	1	2	50.0	0	10
11/29	at Seattle	1	3	3	100.0	44	0	1	1	100.0	0	10
12/6	INDIANAPOLIS	1	3	4	75.0	51	0	4	4	100.0	0	13
12/13	at Cincinnati	1	4	4	100.0	47	0	3	3	100.0	0	15
12/20	DENVER	1	2	2	100.0	41	0	4	4	100.0	0	10
12/27	at Baltimore	1	1	1	100.0	34	0	2	2	100.0	0	5
1/3	at Cleveland	1	2	3	66.7	39	0	2	2	100.0	0	8
SEASON TO	OTALS	12	29	32	90.6	51	0	26	27	96.3	0	113
FIFI D COA	1.0											
FIELD GOA		1-19	D-4	20-29	Pct.	30-39	Pct.	40-49	Pct	t. 50+	Pct.	
9/10 – 10/1	Opponent	1-19	Pct.	20-28	PCI.		WITH A		PC	i. 30+	PCI.	
10/12	at Can Diago	0-0	0.0	0-0	0.0	0-0	0.0	1-1	100.	0 0-0	0.0	
10/12	at San Diego ARIZONA	0-0	0.0	1-1		0-0	0.0	2-2	100.		100.0	
10/16				1-1		1-1		0-0	0.0			
10/25	at Kansas City CINCINNATI	0-0 0-0	0.0	0-0		1-1 1-1	100.0 100.0	0-0	0.0		0.0	
11/1	OAKLAND	0-0 1-1	100.0	0-0		2-2	100.0	0-0			0.0	
11/8	CLEVELAND	0-0	0.0	2-2		2-2 1-1	100.0		0.		0.0	
								0-0	0.			
11/29	at Seattle	0-0	0.0	2-2		0-0	0.0	1-1	100.		0.0	
12/6	INDIANAPOLIS	0-0	0.0	1-1		0-0	0.0	1-2	50.		100.0	
12/13	at Cincinnati	0-0	0.0	0-0		1-1	100.0	3-3	100.		0.0	
12/20	DENVER	0-0	100.0	1-1		0-0	0.0	1-1	100.		0.0	
12/27	at Baltimore	0-0	100.0	0-0		1-1	100.0	0-0	0.		0.0	
1/3	at Cleveland	0-0	0.0	1-1		1-1	100.0	0-1	0.		0.0	
SEASON TO	OTALS	1-1	100.0	9-9	100.0	8-8	100.0	9-12	75.	0 2-2	100.0	

Career Special Teams Tackles (2): 2 in '15.

Additional Statistics: Has one career game-winning field goal (18 yards, 11/8/15 vs. Oakland) in the regular season and one in the postseason (1/9 at Cincinnati).





SCORING	3											
POSTSE	ASON											
1/9	at Cincinnati	1	4	4	100.0	39	0	0	0	0.0	0	12
1/17	at Denver	1	3	3	100.0	47	0	1	1	100.0	0	10
POSTSE	ASON TOTALS	2	7	7	100.0	47	0	1	1	100.0	0	22
FIELD G	OALS											
POSTSE	ASON											
1/9	at Cincinnati	0-0	0.0	0-0	0.0	4-4	100.0	0-0	0.0	0-0	0.0	
1/17	at Denver	0-0	0.0	1-1	100.0	0-0	0.0	2-2	100.0	0-0	0.0	
POSTSE	ASON TOTALS	0-0	0.0	1-1	100.0	4-4	100.0	2-2	100.0	0-0	0.0	

BOSWELL'S GAME-BY-GAME STATISTICS POSTSEASON

SCORING	3											
Year	Team	G	FG	FGA	Pct.	Lg	Blk	XΡ	XPA	Pct.	Blk	Pts
2015	Pittsburgh	2	7	7	100.0	47	0	1	1	100.0	0	22
NFL TOT	ALS	2	7	7	100.0	47	0	1	1	100.0	0	22
FIELD GO	DALS											
Year	Team	1-19	Pct.	20-29	Pct.	30-39	Pct.	40-49	Pct.	. 50+	Pct.	
2015	Pittsburgh	0-0	0.0	1-1	100.0	4-4	100.0	2-2	100.0	0-0	0.0	
SEASON	TOTALS	0-0	0.0	1-1	100.0	4-4	100.0	2-2	100.0	0-0	0.0	

25 BRANDON BOYKIN

Recorded four special teams tackles (one, 9/27 at St. Louis, 11/1 vs. Cincinnati, 11/8 vs. Oakland and 11/29 at Seattle).

- 9/10 at New England: Saw action on special teams in his Steelers' debut.
- 9/20 vs. San Francisco: Totaled his first tackle and pass breakup as a Steeler.
- 12/6 vs. Indianapolis: Picked off QB Matt Hasselbeck in the first quarter...marked his eighth career interception and first as a Steeler.
- 12/27 at Baltimore: Sacked QB Ryan Mallett, his first sack as a Steeler.
- 1/3 at Cleveland: Started his first game as a Steeler...recovered his first career fumble on special teams that was forced by LB Anthony Chickillo...also forced his first fumble on defense as a Steeler and the fifth forced fumble on defense in his career.

BOYKIN'S GAME-BY-GAME STATISTICS													
Date	Opponent	GP	GS	Т	ΑT	TOT	Sacks	Yds	Int/Yds	PD	FF	FR	
9/10	at New England	1	0	0	0	0	0.0	0.0	0/0	0	0	0	
9/20	SAN FRANCISCO	1	0	1	0	1	0.0	0.0	0/0	1	0	0	
9/27	at St. Louis	1	0	0	0	0	0.0	0.0	0/0	0	0	0	
10/1	BALTIMORE	1	0	0	0	0	0.0	0.0	0/0	0	0	0	
10/12	at San Diego	1	0	0	0	0	0.0	0.0	0/0	0	0	0	
10/18	ARIZONA	1	0	0	0	0	0.0	0.0	0/0	0	0	0	
10/25	at Kansas City	1	0	2	0	2	0.0	0.0	0/0	0	0	0	
11/1	CINCINNATI	1	0	0	0	0	0.0	0.0	0/0	0	0	0	
11/8	OAKLAND	1	0	0	0	0	0.0	0.0	0/0	0	0	0	
11/15	CLEVELAND	1	0	0	0	0	0.0	0.0	0/0	0	0	0	
11/29	at Seattle	1	0	0	0	0	0.0	0.0	0/0	0	0	0	
12/6	INDIANAPOLIS	1	0	0	0	0	0.0	0.0	1/1	2	0	0	
12/13	at Cincinnati	1	0	3	1	4	0.0	0.0	0/0	0	0	0	
12/20	DENVER	1	0	2	0	2	0.0	0.0	0/0	1	0	0	
12/27	at Baltimore	1	0	4	4	8	1.0	9.0	0/0	1	0	0	
1/3	at Cleveland	1	1	4	0	4	0.0	0.0	0/0	0	1	0	
SEASON TO		16	1	16	5	21	1.0	9.0	1/1	5	1	0	
STEELERS		16	1	16	5	21	1.0	9.0	1/1	5	1	0	
NFL TOTAL	_S	64	7	116	15	131	2.0	22.0	8/137	37	5	0	

 $\textbf{Career Special Teams Tackles (12):} \ 5 \ \text{in '12}, \ 2 \ \text{in '13}, \ 1 \ \text{in '14} \ \text{and} \ 4 \ \text{in '15}.$

Additional Statistics: Has registered one touchdown, a 54-yard interception return 12/22/13 vs. Chicago...recovered his first career fumble on special teams 1/3 at Cleveland.

POSTSE	ASON											
1/9	at Cincinnati	1	0	2	0	2	0.0	0.0	0/0	0	0	0
1/17	at Denver	1	1	4	0	4	0.0	0.0	0/0	1	0	0
POSTSE	ASON TOTALS	2	1	6	0	6	0.0	0.0	0/0	1	0	0





BOYKIN'S CAREER TOTALS POSTSEASON

Year	Team	GP	GS	T	AT	TOT	Sacks	Yds	Int/Yds	PD	FF	FR
2015	Pittsburgh	2	1	6	0	6	0.0	0.0	0/0	1	0	0
STEEL	ERS TOTALS	2	1	6	0	6	0.0	0.0	0/0	1	0	0
NFL TO	OTALS	3	2	6	0	6	0.0	0.0	0/0	1	0	0

84 ANTONIO BROWN

Has started 36 straight regular-season games, the third-longest active streak among wide receivers...has recorded at least one reception in 84 consecutive regular-season games in which he has played (90, including the postseason), dating back to October 3, 2010...set single-season franchise records in receptions (136) and receiving yards (1,834)...added 10 receiving touchdowns...his 136 receptions are tied for the second-most in NFL history in any single season (Julio Jones, 2015)...recorded at least 125 receptions for the second straight season, a new franchise record, and he became the first player in NFL history with at least 125 receptions in two straight seasons...set the NFL record by registering 262 receptions in any two consecutive seasons...set the NFL record for most receptions in any three consecutive seasons (375)...set the single-season team record by recording at least 10 receptions in five games, and he increased his franchise record for career games with at least 10 receptions to 10 games...his 1,834 receiving yards are the fourth-most in NFL history in any single season...set the franchise record for most 100-yard games in a single season (9)...became the first player in NFL history to record four games with at least 180 receiving yards in any single regular season...became the first player in team history to record 1,000 receiving yards in the first nine games of a season...is the only player in franchise history to record at least 1,600 yards in back-to-back seasons and is the second player in NFL history to record at least 1,600 yards in back-to-back seasons (Calvin Johnson)...registered the second-most receiving yards by an NFL player in any three consecutive seasons (5,031)...recorded the third-most receiving yards by an NFL player in any two consecutive seasons in NFL history (3,531)...with 10 receiving touchdowns on the year, became the second player in team history (Ward) to record at least 10 receiving touchdowns in back-to-back seasons...set a franchise record for the most touchdown catches in consecutive seasons with 23...totaled 1,862 scrimmage yards on the season, the fourth-most scrimmage vards by a wide receiver in NFL history in any single season and the third-most in a single season in team history...became the first player in NFL history to post 1,700 yards from scrimmage in back-to-back seasons...is one of only three players in team history (Rod Woodson and Antwaan Randle EI) to record 1,500 career punt return yards...became the first player in team history and 10th player in NFL history to tally 6,000 receiving yards and 1,500 punt return yards in his career...is tied for the most punt returns for touchdowns in team history (Randle El) with four...became the fourth Steelers player to reach 9,750 combined yards in their career...became the first player in NFL history to record two games with 15 or more receptions in the same season and is one of four players to record multiple games with at least 15 receptions in NFL history...set a team record for fewest games played (72) to reach 400 career receptions, which is also tied for the third-fewest games (Kellen Winslow) to reach 400 career receptions in NFL history...set a team record by recording 500 receptions in just 84 games, which is also the second-fewest games to reach 500 career receptions in NFL history...is one of only four players in team history to record 500 career receptions...is one of only three players (Hines Ward and John Stallworth) to record 6,500 receiving yards as a Steeler...set team records for receptions (27) and receiving yards (423) in a two-game span (Weeks 9-10)...became the fourth player in NFL history to record at least 27 receptions in a two-game span...recorded at least seven receptions in 14 straight regular-season games, an NFL record (streak ended 10/1 vs. Baltimore)...recorded at least five receptions and 50 receiving yards in 35 straight regularseason games, an NFL record (streak ended 10/1 vs. Baltimore)...recorded at least five receptions and 70 receiving yards in 21 straight regular-season games, an NFL record (streak ended 10/1 vs. Baltimore).

- 9/10 at New England: Recorded a team-high nine receptions for a game-high 133 yards with one receiving touchdown...moved into a tie with Roy Jefferson (29) for the 10th most receiving touchdowns in team history...marked his second-straight season opener with at least 100 receiving yards...also became the fourth Steeler since 1960 to record at least 100 receiving yards in back-to-back season openers...with 133 yards from scrimmage, he moved into ninth place on the team's all-time scrimmage yards list...with one punt return, he moved into a tie with Theo Bell for the third-most punt returns in team history.
- 9/20 vs. San Francisco: Recorded game highs in receptions (9) and receiving yards (195) with one receiving touchdown...recorded two receptions of 50 or more yards (59 and 56) in the same game for the first time in his career...surpassed Lynn Swann for the fifth-most receiving yards in team history...for the first time in his career, he recorded 100-yard games in each of the first two games of a season...is the third Steeler since 1960 to record three straight 100-yard games...surpassed 100 yards in the first half for the fourth time in his career...has recorded at least one receiving touchdown in four straight regular-season games, which ties for the longest streak of his career...moved into sole possession of 10th place on the team's all-time receiving touchdowns list with his 30th career touchdown reception...with 195 yards from scrimmage, he moved into eighth place in team history.
- 9/27 at St. Louis: Had game highs in receptions (11) and receiving yards (108)...has recorded four straight 100-yard games during the regular season, the longest streak of his career...is the third player in team history to have 100 receiving yards in four straight games (Mike Wallace and Jimmy Orr)...recorded 100-yard games in each of the first three games to start the season for the first time in his career...is the first NFL player since Wallace in 2011 to record at least 100 receiving yards in each of a season's first three games...is the 12th player to record 400 receiving yards in the first three games of a season since 1960, and the first since Wes Welker in 2011...his 436 receiving yards on the season are the fourth-most by an NFL player in the first three games of a season since 1960.
- 10/1 vs. Baltimore: Surpassed his own franchise record for the most receptions by a Steeler in the fourth four games of a season with a new mark of 34.
- 10/25 at Kansas City: Made his 50th career start...totaled a game-high 124 receiving yards...is only the third player in team history to record at least 20 100-yard games (Ward and John Stallworth)...surpassed 6,000 scrimmage yards, becoming the eighth player in team history to reach 6,000 yards from scrimmage.
- 11/1 vs. Cincinnati: Caught a one-yard touchdown on the opening drive of the game...marked his second straight game against the Bengals with at least one receiving touchdown.
- 11/8 vs. Oakland: Named Castrol Edge Clutch Performer of the Week...set single-game team records and set career highs in receptions (17), receiving yards (284) and scrimmage yards (306)...at the time his 17 receptions are tied for the fifth-most in a single game in NFL history since 1960... at the time his 284 receiving yards are the seventh-most in a single-game in NFL history since 1960...at the time his 306 scrimmage yards are the seventh-most in a single-game in NFL history since 1960...three of his receptions went for 40+ yards (59, 57 and 41)...his 57-





yard reception helped set up a game-winning field goal by K Chris Boswell...surpassed Louis Lipps for the fourth-most receiving yards in team history...recorded 1,000 receiving yards for the third straight season and for the fourth time in his career...moved into sixth place on the team's all-time scrimmage yards list...set franchise records and career highs for receptions (10) and receiving yards (180) in the first half of a game...recorded 86 receiving yards in the first quarter, the second-most receiving yards in the first quarter in a single game for his career...recorded 22 rushing yards, including a career-long 16-yard rush...added one special teams tackle.

- 11/15 vs. Cleveland: Recorded a game-high 10 receptions for 139 yards with two touchdowns...marked the second time in his career that he recorded at least 10 receptions in back-to-back-games (10/26-11/2 in 2014)...marked his third straight game with at least 100 receiving yards vs. Cleveland...surpassed Heath Miller for the third-most receiving yards in team history...moved into ninth place on the team's all-time touchdown receptions list...became the fifth player in team history with 6,500 scrimmage yards, and surpassed Lipps for the fifth-most scrimmage yards in team history.
- 12/6 vs. Indianapolis: Earned AFC Special Teams Player of the Week honors...totaled game highs in receptions (8), receiving yards (118) and receiving touchdowns (2)...added a 71-yard punt return for a touchdown...became the first player in team history to record two receiving touchdowns and a punt return for a touchdown in the same game...moved into sole possession of eighth place on the team's all-time receiving touchdowns list.
- 12/13 at Cincinnati: Led the team with 87 receiving yards on seven receptions.
- 12/20 vs. Denver: Named AFC Offensive Player of the Week...named Castrol Edge Clutch Performer of the Week...totaled game highs in receptions (16) and receiving yards (189)...added two receiving touchdowns...marked his ninth-multi touchdown catch game, which is tied for the third-most in team history...moved into a tie for seventh place on the team's receiving touchdowns list and a tie for ninth place on the team's total touchdown list (42).
- 12/27 at Baltimore: Led the team in receptions (7) and receiving yards (61).
- 1/3 at Cleveland: Led all receivers in receptions (13) and receiving yards (187), with one receiving touchdown...marked his 25th career 100-yard game to become just the third player in team history with 25 career 100-yard games...moved into seventh place on the team's all-time receiving touchdowns list (38), and moved into a tie for eighth place on the team's all-time touchdowns list (43)...totaled 10 receptions for 150 yards in the first half...marked the second time of his career and second time on the season that he recorded 10 receptions in the first half, which is also a franchise record for receptions in the first half...marked the third time on the season that he recorded 100 yards in the first half and the sixth time in his career that he accomplished that feat...became the second player in NFL history (Calvin Johnson) to record at least 150 receiving yards in the first half of a game twice in a single season.
- AFC Wild Card Game 1/9 at Cincinnati: Led all players with game-highs of seven catches for 119 yards (playoff high)...added a playoff career long 60-yard reception...became the 11th player in Steelers' history to record 20 receptions in a postseason career...has caught at least five passes in three straight playoff games, the fourth player to accomplish that feat in team history...tied Yancey Thigpen for the ninth-most postseason receptions in team history...recorded his second career 100-yard game in the postseason, and second straight 100-yard postseason game, the fourth Steeler to record two straight 100-yard postseason games...surpassed Plaxico Burress for the seventh-most receiving yards in team playoff history...left the game in the fourth quarter with a concussion and did not return.
- AFC Divisional Playoff 1/17 at Denver: Inactive due to a concussion.

					BRC	WN'S G	AME-BY	-GAME ST	ATISTICS				
			REC	EIVING						RUS	HING		
Date	Opponent	GP	GS	Rec	Yds	Avg	Lg	TD	No	Yds	Avg	Lg	TD
9/10	at New England	1	1	9	133	14.8	37	1	0	0	0.0	Ö	0
9/20	SAN FRANCISCO	1	1	9	195	21.7	59	1	0	0	0.0	0	0
9/27	at St. Louis	1	1	11	108	9.8	19	0	0	0	0.0	0	0
10/1	BALTIMORE	1	1	5	42	8.4	17	0	0	0	0.0	0	0
10/12	at San Diego	1	1	3	45	15.0	39	0	0	0	0.0	0	0
10/18	ARIZONA	1	1	3	24	8.0	23	0	0	0	0.0	0	0
10/25	at Kansas City	1	1	6	124	20.7	41	0	1	6	6.0	6	0
11/1	CINCINNATI	1	1	6	47	7.8	17	1	0	0	0.0	0	0
11/8	OAKLAND	1	1	17	284	16.7	59	0	2	22	11.0	16	0
11/15	CLEVELAND	1	1	10	139	13.9	56t	2	0	0	0.0	0	0
11/29	at Seattle	1	1	6	51	8.5	15	0	0	0	0.0	0	0
12/6	INDIANAPOLIS	1	1	8	118	14.8	48	2	0	0	0.0	0	0
12/13	at Cincinnati	1	1	7	87	12.4	26	0	0	0	0.0	0	0
12/20	DENVER	1	1	16	189	11.8	23t	2	0	0	0.0	0	0
12/27	at Baltimore	1	1	7	61	8.7	27	0	0	0	0.0	0	0
1/3	at Cleveland	1	1	13	187	14.4	27	1	0	0	0.0	0	0
SEASON 7	TOTALS	16	16	136	1,834	13.5	59	10	3	28	9.3	16	0
NFL TOTA	NFL TOTALS 8			526	7,093	13.5	79t	38	28	110	3.9	16	0
POSTSEA	SON												
1/9	at Cincinnati	1	1	7	119	17.0	60	0	0	0	0.0	0	0
1/17	at Denver						INA	ACTIVE					
POSTSEA	SON TOTALS	1	1	7	119	17.0	60	0	0	0	0.0	0	0





				PUNT I	RETURN	S			KICK	(OFF RE	TURNS	
Date	Opponent	No	FC	Yds	Avg	Lg	TD	No	Yds	Avg	Lg	TD
9/10	at New England	1	2	3	3.0	3	0	0	0	0.0	Ö	0
9/20	SAN FRANCISCO	1	1	16	16.0	16	0	0	0	0.0	0	0
9/27	at St. Louis	0	3	0	0.0	0	0	0	0	0.0	0	0
10/1	BALTIMORE	3	1	51	17.0	29	0	0	0	0.0	0	0
10/12	at San Diego	5	0	27	5.4	10	0	0	0	0.0	0	0
10/18	ARIZONA	1	1	8	8.0	8	0	0	0	0.0	0	0
10/25	at Kansas City	1	2	2	2.0	2	0	0	0	0.0	0	0
11/1	CINCINNATI	0	1	0	0.0	0	0	0	0	0.0	0	0
11/8	OAKLAND	1	0	0	0.0	0	0	0	0	0.0	0	0
11/15	CLEVELAND	0	0	0	0.0	0	0	0	0	0.0	0	0
11/29	at Seattle	0	0	0	0.0	0	0	0	0	0.0	0	0
12/6	INDIANAPOLIS	2	0	74	37.0	71t	1	0	0	0.0	0	0
12/13	at Cincinnati	2	0	3	1.5	4	0	0	0	0.0	0	0
12/20	DENVER	3	1	23	7.7	13	0	0	0	0.0	0	0
12/27	at Baltimore	1	0	0	0.0	0	0	0	0	0.0	0	0
1/3	at Cleveland	1	1	5	5.0	5	0	0	0	0.0	0	0
SEASON		22	13	212	9.6	71t	1	0	0	0.0	0	0
NFL TOTA	ALS	160	87	1,558	9.7	71t	4	46	1,150	25.0	89t	1

Career Special Teams Tackles (3): 2 in '10, 1 in '14 and 1 in '15.

Additional Statistics: Completed a three-yard touchdown pass to WR Lance Moore on 10/20/14 vs. Houston.

1/9	at Cincinnati	2	2	8	4.0	6	0		0	0	0.0	0	0
1/17 POSTS	at Denver SEASON TOTALS	2	2	8	4.0	6	0 0	ACTIVE	0	0	0.0	0	0
						BROW		REER TOTA EASON	LS				
				RI	ECEIVIN	IG				R	USHING		
Year	Team	GP	GS	Rec	Yds	Avg	Lg	TD	No	Yds	Avg	Lg	TD
2015	Pittsburgh	1	1	7	119	17.0	60	0	0	0	0.0	Ö	0
NFL TO	DTALS	6	2	26	396	15.2	60	0	1	18	18.0	18	0
		Pl	JNT RE	TURNS					K	ICKOFF	RETUR	NS	
Year	Team	No	FC	Yds	Avg	Lg	TD		No	Yds	Avg	Lg	TD
2015	Pittsburgh	2	2	8	4.0	6	0		0	0	0.0	Ö	0
NFL TO	DTALS	8	5	29	3.6	12	0		12	257	21.4	38	0

10 MARTAVIS BRYANT

Recorded single-season career highs in receptions (50) and receiving yards (765)...set a Steelers' record by recording 14 total touchdowns in his first 16 career games...activated to the team's 53-man roster on October 13, 2015...suspension lifted on October 6, 2015...placed on the team's Reserve/Suspended List on September 4, 2015.

- 10/18 vs. Arizona: Led the team in receptions (6), receiving yards (137) and receiving touchdowns (2)...marked his third-career 100-yard game during the regular season and his third career multi-touchdown game during the regular season...his first touchdown was an eight-yarder and his second was an 88-yarder, which is tied as the eighth-longest pass play in team history...has 10 receiving touchdowns in his first 11 regular-season games (only four players in NFL history had more touchdowns in their first 11 games)...is the second player in NFL history with two touchdowns off at least 88 yards in each of his first two NFL seasons...became the 10th player in Steelers history to have 10 or more touchdown receptions in his first two seasons with the team.
- 10/25 at Kansas City: Totaled 45 receiving yards, including a 19-yard touchdown...has recorded at least one receiving touchdown in his last three games played...now has 11 receiving touchdowns in his first 12 career games, becoming the sixth player in NFL history with 11 or more touchdown catches in a player's first 12 career games.
- 11/8 vs. Oakland: Caught a 14-yard touchdown pass in the fourth quarter to give Pittsburgh a 28-21 lead.
- 11/15 vs. Cleveland: Totaled a career-high 178 receiving yards on six receptions...marked his fourth career 100-yard game...had three receptions of at least 30 yards, including a 32-yard touchdown in the second quarter...his 145 receiving yards set a career-mark for most in receiving yards in the first half of a game...his 13 touchdowns in his first two seasons with the team are tied for the fourth-most in Steelers' history.
- 11/29 at Seattle: Recorded 69 receiving yards...reached the 1,000-yard career receiving mark on his 51st career reception, the third-fewest among active players...added an 11-yard touchdown run, his first career rushing touchdown...became the first Steelers' WR since Hines Ward in 2004 to record a rushing touchdown.
- 12/6 vs. Indianapolis: Recorded his fifth career 100-yard game, registering 114 yards on four receptions...recorded a 68-yard touchdown...has scored a touchdown in four straight games, matching a career-long streak (2014, Weeks 7-10).
- 12/20 vs. Denver: Set a career-high with 10 receptions.
- AFC Wild Card Game 1/9 at Cincinnati: Caught a 10-yard touchdown pass...has recorded at least one touchdown pass in his first two postseason games...recorded a 44-yard run in the third guarter, a career playoff long.



NFL TOTALS

2015 Steelers Updated Bios



• AFC Divisional Playoff 1/17 at Denver: Led all players with personal single-game postseason bests in receptions (9), receiving yards (154) and yards from scrimmage (194)...set a Steelers' single-game postseason record with 194 scrimmage yards and became just the third Steelers' wide receiver to reach 150 scrimmage yards in a postseason game...his 154 receiving yards were the third-most in a single postseason game in Steelers' history, and his nine receptions are tied for the seventh-most in a single game in Steelers' postseason history...added a 40-yard run in the first quarter, his second consecutive postseason game with a run of at least 40 yards...became the first wide receiver in NFL history to have a 40-yard run in two straight playoff games...became the first Steeler since Merril Hoge (1989 postseason) to record a run of at least 40 yards in two straight playoff games.

BRYANT'S	CAME	-RY-GAME	: STATIS	POITS
DIVIDID	GAIVIE	"DI"GAIVIE	SIAIR	31163

			RFC	EIVING		ANTOC	AIVIL-D	I-OAME OTAT	01100	RUS	HING		
9/10 9/20 9/27 10/1 10/12	Opponent at New England SAN FRANCISCO at St. Louis BALTIMORE at San Diego	GP)	GS	Rec	Yds	RESE RESE RESE	RVE/SUS RVE/SUS RVE/SUS	TD SPENDED LIST SPENDED LIST SPENDED LIST SPENDED LIST TO 53-MAN ROS	No TER	Yds	Avg	Lg	TD
10/18	ARIZONA	1	0	6	137	22.8	88t	2	1	8	8.0	8	0
10/25	at Kansas City	1	1	3	45	15.0	19t	1	1	13	13.0	13	0
11/1	CINCINNATI	1	0	4	49	12.3	21	0	0	0	0.0	0	0
11/8	OAKLAND	1	1	3	31	10.3	15	1	0	0	0.0	0	0
11/15	CLEVELAND	1	0	6	178	29.7	64	1	0	0	0.0	0	0
11/29	at Seattle	1	0	5	69	13.8	40	0	1	11	11.0	11t	1
12/6	INDIANAPOLIS	1	0	4	114	28.5	68t	1	0	0	0.0	0	0
12/13	at Cincinnati	1	1	7	49	7.0	18	0	1	1	1.0	1	0
12/20	DENVER	1	1	10	87	8.7	15	0	0	0	0.0	0	0
12/27	at Baltimore	1	1	1	6	6.0	6	0	1	4	4.0	4	0
1/3	at Cleveland	1	0	1	0	0.0	0	0	0	0	0.0	0	0
	N TOTALS	11	5	50	765	15.3	88t	6	5	37	7.4	13	1
NFL TO	TALS	21	8	76	1,314	17.3	94t	14	8	49	6.1	13	1
POSTS	EASON												
1/9	at Cincinnati	1	1	5	29	5.8	10t	1	1	44	44.0	44	0
1/17	at Denver	1	1	9	154	17.1	52	0	2	40	40.0	40	0
POSTS	EASON TOTALS	2	2	14	183	13.1	52	1	3	84	28.0	44	0
						BRYAI		REER TOTALS	6				
				р	ECEIVIN	ıc	PUS18	EASON		Di	USHING		
Year	Team	GP	GS	Rec	Yds	_	1	TD	N.			۱	TD
Year 2015	Pittsburgh	GP 2	GS 2	Rec 14	183	Avg 13.1	Lg 52	טו 1	No 3	Yds 84	Avg 28.0	Lg 44	ل اا
2010	riusburgn			14	103	13.1	52	I	3	04	Z0.U	44	U

12.8

22.5





56 ANTHONY CHICKILLO

Recorded six special teams tackles (two, 1/3 at Cleveland, and one, 10/25 at Kanas City, 11/8 vs. Oakland, 11/15 vs. Cleveland and 12/6 vs. Indianapolis)...added to the Steelers' active roster from the team's practice squad on September 30, 2015...inactive 10/1 vs. Baltimore, 10/12 at San Diego, 11/29 at Seattle, 12/13 at Cincinnati, 12/20 vs. Denver and 12/27 at Baltimore.

- 10/18 vs. Arizona: Made his NFL debut.
- 11/8 vs. Oakland: Recovered his first career fumble on special teams that was forced by FB Roosevelt Nix...the Steelers scored on their
 ensuing drive to take a 35-21 lead.
- 1/3 at Cleveland: Forced his first career fumble on special teams that was recovered by CB Brandon Boykin.

	CHICKILLO'S GAME-BY-GAME STATISTICS											
Date	Opponent	GP	GS	Т	ΑT	TOT	Sacks	Yds	Int/Yds	PD	FF	FR
9/10	at New England					PRACT	ICE SQU	IAD				
9/20	SAN FRANCISCO)				PRACT	ICE SQU	IAD				
9/27	at St. Louis					PRACT	ICE SQU	IAD				
10/1	BALTIMORE					INA	ACTIVE					
10/12	at San Diego					INA	ACTIVE					
10/18	ARIZONA	1	0	0	0	0	0.0	0.0	0/0	0	0	0
10/25	at Kansas City	1	0	0	0	0	0.0	0.0	0/0	0	0	0
11/1	CINCINNATI	1	0	0	0	0	0.0	0.0	0/0	0	0	0
11/8	OAKLAND	1	0	0	0	0	0.0	0.0	0/0	0	0	0
11/15	CLEVELAND	1	0	0	0	0	0.0	0.0	0/0	0	0	0
11/29	at Seattle					INA	ACTIVE					
12/6	INDIANAPOLIS	1	0	0	0	0	0.0	0.0	0/0	0	0	0
12/13	at Cincinnati					INA	ACTIVE					
12/20	DENVER					INA	ACTIVE					
12/27	at Baltimore					INA	ACTIVE					
1/3	at Cleveland	1	0	0	0	0	0.0	0.0	0/0	0	0	0
SEASON TO	OTALS	7	0	0	0	0	0.0	0.0	0/0	0	0	0

Career Special Teams Tackles (6): 6 in '15.

Additional Statistics: Recovered his first career fumble on special teams 11/8 vs. Oakland...forced his first career fumble on special teams 1/3 at Cleveland.

POSTS	SEASON											
1/9	at Cincinnati	1	0	0	0	0	0.0	0.0	0/0	0	0	0
1/17	at Denver	1	0	0	0	0	0.0	0.0	0/0	0	0	0
POSTS	SEASON TOTALS	2	0	0	0	0	0.0	0.0	0/0	0	0	0
						СНІСК	ILLO'S C	AREER	TOTALS			
							POSTS	SEASON	l			
Year	Team	GP	GS	T	ΑT	TOT	Sacks	Yds	Int/Yds	PD	FF	FR
2015	Pittsburgh	2	0	0	0	0	0.0	0.0	0/0	0	0	0
NFL TO	OTALS	2	0	0	0	0	0.0	0.0	0/0	0	0	0





14 SAMMIE COATES

Inactive 9/10 at New England, 9/20 vs. San Francisco, 11/29 at Seattle, 12/6 vs. Indianapolis, 12/13 at Cincinnati, 12/20 vs. Denver, 12/27 at Baltimore and 1/3 at Cleveland during the regular season and inactive in the postseason 1/9 at Cincinnati...dressed but did not play 10/25 at Kansas City and 11/1 vs. Cincinnati.

- 10/1 vs. Baltimore: Recorded his first career reception for 11 yards.
- AFC Divisional Playoff 1/17 at Denver: Made his postseason debut, recording 61 receiving yards on two receptions with a long of 37 yards.

					CO	ATES' G	AME-BY	-GAME STATI	STICS				
			REC	EIVING						RUS	HING		
Date	Opponent	GP	GS	Rec	Yds	Avg	Lg	TD	No	Yds	Avg	Lg	TD
9/10	at New England					·		CTIVE			·	ŭ	
9/20	SAN FRANCISCO)					IN/	CTIVE					
9/27	at St. Louis	1	0	0	0	0.0	0	0	0	0	0.0	0	0
10/1	BALTIMORE	1	0	1	11	11.0	11	0	0	0	0.0	0	0
10/12	at San Diego	1	0	0	0	0.0	0	0	0	0	0.0	0	0
10/18	ARIZONA	1	0	0	0	0.0	0	0	0	0	0.0	0	0
10/25	at Kansas City						DID I	NOT PLAY					
11/1	CINCINNATI						DID I	NOT PLAY					
11/8	OAKLAND	1	0	0	0	0.0	0	0	0	0	0.0	0	0
11/15	CLEVELAND	1	0	0	0	0.0	0	0	0	0	0.0	0	0
11/29	at Seattle						IN/	ACTIVE					
12/6	INDIANAPOLIS						IN/	ACTIVE					
12/13	at Cincinnati						IN/	ACTIVE					
12/20	DENVER						IN/	ACTIVE					
12/27	at Baltimore						IN/	ACTIVE					
1/3	at Cleveland						IN/	ACTIVE					
SEASON	TOTALS	6	0	1	11	11.0	11	0	0	0	0.0	0	0
POSTSE	ASON												
1/9	at Cincinnati						IN/	CTIVE					
1/17	at Denver	1	0	2	61	30.5	37	0	0	0	0.0	0	0
POSTSE	ASON TOTALS	1	0	2	61	30.5	37	0	0	0	0.0	0	0
						COAT	ES' CAF	EER TOTALS					
						••••	POSTS						
				RF	CEIVIN	IG	. 00.0	L710011		PI	JSHING		
Year	Team	GP	GS	Rec	Yds	Avg	Lg	TD	No	Yds	Avg	Lg	TD
2015	Pittsburgh	1	0	2	61	30.5	37	0	0	0	0.0	0	0
NFL TOT		1	Ö	2	61	30.5	37	Ö	ŏ	ŏ	0.0	ŏ	0

31 ROSS COCKRELL

Recorded his first career special teams tackle 11/15 vs. Cleveland...inactive 9/10 at New England.

- 9/20 vs. San Francisco: Made his Steelers debut seeing action on defense and on special teams.
- 10/1 vs. Baltimore: Recorded his first career interception and first career fumble recovery...picked off QB Joe Flacco in the second quarter, and recovered a Flacco fumble forced by DE Cameron Heyward in the third quarter.
- 10/12 at San Diego: Made his first career start...tied for the lead among defensive backs with seven tackles.
- 11/1 vs. Oakland: Picked off QB Derek Carr in the fourth quarter, his second career interception.
- 11/29 at Seattle: Forced the first fumble of his career.
- AFC Wild Card Game 1/9 at Cincinnati: Recovered a fumble that was forced by Ryan Shazier late in the fourth quarter...marked his first career postseason fumble recovery.





					COCK	RELL'S	S GAME-	BY-GAN	IE STATIS	STICS		
Date	Opponent	GP	GS	Т	ΑT	TOT	Sacks	Yds	Int/Yds	PD	FF	FR
9/10	at New England						IN.	ACTIVE				
9/20	SAN FRANCISCO	1	0	3	1	4	0.0	0.0	0/0	0	0	0
9/27	at St. Louis	1	0	0	3	3	0.0	0.0	0/0	0	0	0
10/1	BALTIMORE	1	0	0	0	0	0.0	0.0	1/37	1	0	1
10/12	at San Diego	1	1	7	0	7	0.0	0.0	0/0	0	0	0
10/18	ARIZONA	1	1	4	0	4	0.0	0.0	0/0	2	0	0
10/25	at Kansas City	1	0	3	0	3	0.0	0.0	0/0	0	0	0
11/1	CINCINNATI	1	1	4	0	4	0.0	0.0	0/0	1	0	0
11/8	OAKLAND	1	1	2	0	2	0.0	0.0	1/25	2	0	0
11/15	CLEVELAND	1	0	1	0	1	0.0	0.0	0/0	0	0	0
11/29	at Seattle	1	1	3	1	4	0.0	0.0	0/0	0	1	0
12/6	INDIANAPOLIS	1	1	2	0	2	0.0	0.0	0/0	2	0	0
12/13	at Cincinnati	1	0	1	1	2	0.0	0.0	0/0	0	0	0
12/20	DENVER	1	1	3	1	4	0.0	0.0	0/0	0	0	0
12/27	at Baltimore	1	0	0	2	2	0.0	0.0	0/0	2	0	0
1/3	at Cleveland	1	0	0	1	1	0.0	0.0	0/0	1	0	0
SEASON		15	7	33	10	43	0.0	0.0	2/62	11	1	1
STEELER	S TOTALS	15	7	33	10	43	0.0	0.0	2/62	11	1	1
NFL TOTA	LS	22	7	34	10	44	0.0	0.0	2/62	11	1	1
Career Sp	ecial Teams Tackles	(1): 1 i	n '15.									
POSTSEA	SON											
1/9	at Cincinnati	1	0	0	0	0	0.0	0.0	0/0	0	0	1
1/17	at Denver	1	0	1	0	1	0.0	0.0	0/0	0	0	0
POSTSEA	SON TOTALS	2	Ō	1	Ö	1	0.0	0.0	0/0	0	Ö	1
						COCKI		ADEED	TOTALS			
						COCK		EASON				
Year	Геат	GP	GS	т	ΑT	тот	Sacks	Yds	Int/Yds	PD	FF	FR
	Pittsburgh	2	0	1	0	1	0.0	0.0	0/0	0	0	1
NFL TOTA		2	0	1	0	1	0.0	0.0	0/0	0	0	1

66 DAVID DECASTRO

Has started 40 consecutive games, the sixth-longest active consecutive starts streak among NFL guards.

- 9/10 at New England: Started his third straight season-opening game at RG...was part of an offensive line that helped block for the Steelers to have a 300-yard passer, 100-yard rusher and 100-yard receiver.
- 9/20 vs. San Francisco: Was part of an offensive line that did not allow a sack.
- 11/8 vs. Oakland: Blocked for an offense that totaled a season-high 597 yards.
- 12/6 vs. Indianapolis: Was part of an offensive line that did not allow a sack...was part of an offensive line that helped block for an offense that produced at least 450 net yards for the fourth straight regular-season game, tying an NFL record.
- 1/3 at Cleveland: Started his 50th career game.

DECASTRO'S CAREER TOTALS

Year	Team	GP	GS
2015	Pittsburgh	16	16
NFL TOT	ALS	51	50

DECASTRO'S CAREER POSTSEASON TOTALS

Year	l eam	GP	GS
2015	Pittsburgh	2	2
NFL TO	ΓALS	3	3

48 BUD DUPREE

- 9/10 at New England: Made his NFL debut, recording his first career sack on QB Tom Brady in the first quarter...added his first two career tackles.
- 9/20 vs. San Francisco: Recorded his second sack of the season for minus-three yards...became the first Steelers rookie to have sacks in back-to-back games since 2007 (LaMarr Woodley).
- 10/12 at San Diego: Sacked QB Philip Rivers for a four-yard loss.
- 11/1 vs. Cincinnati: Brought down QB Andy Dalton on a sack for zero yards...tied Woodley for the third-most sacks by a Steelers rookie in a single season since sacks became an official statistic in 1982.
- 11/29 at Seattle: Made his first career start.
- 12/13 at Cincinnati: Left the game in the third quarter due to a tailbone injury and did not return.





					DUP	REE'S	GAME-B	Y-GAME	E STATIST	rics		
Date	Opponent	GP	GS	T	ΑT	TOT	Sacks	Yds	Int/Yds	PD	FF	FR
9/10	at New England	1	0	2	0	2	1.0	0.0	0/0	0	0	0
9/20	SAN FRANCISCO	1	0	3	1	4	1.0	3.0	0/0	0	0	0
9/27	at St. Louis	1	0	0	2	2	0.0	0.0	0/0	0	0	0
10/1	BALTIMORE	1	0	2	1	3	0.0	0.0	0/0	0	0	0
10/12	at San Diego	1	0	2	0	2	1.0	4.0	0/0	0	0	0
10/18	ARIZONA	1	0	0	1	1	0.0	0.0	0/0	0	0	0
10/25	at Kansas City	1	0	1	0	1	0.0	0.0	0/0	1	0	0
11/1	CINCINNATI	1	0	1	0	1	1.0	0.0	0/0	0	0	0
11/8	OAKLAND	1	0	0	0	0	0.0	0.0	0/0	0	0	0
11/15	CLEVELAND	1	0	2	1	3	0.0	0.0	0/0	0	0	0
11/29	at Seattle	1	1	1	0	1	0.0	0.0	0/0	0	0	0
12/6	INDIANAPOLIS	1	1	1	0	1	0.0	0.0	0/0	0	0	0
12/13	at Cincinnati	1	1	0	1	1	0.0	0.0	0/0	0	0	0
12/20	DENVER	1	0	0	1	1	0.0	0.0	0/0	0	0	0
12/27	at Baltimore	1	1	0	1	1	0.0	0.0	0/0	0	0	0
1/3	at Cleveland	1	1	2	0	2	0.0	0.0	0/0	0	0	0
SEASO	N TOTALS	16	5	17	9	26	4.0	7.0	0/0	1	0	0
POSTS	EASON											
1/9	at Cincinnati	1	1	2	1	3	0.0	0.0	0/0	0	0	0
1/17	at Denver	1	1	2	1	3	0.0	0.0	0/0	0	0	0
POSTS	EASON TOTALS	2	2	4	2	6	0.0	0.0	0/0	0	0	0
						DUPE	REE'S CA	RFFR 1	OTALS			
						50.1		SEASON				
Year	Team	GP	GS	Т	ΑT	TOT	Sacks	Yds	Int/Yds	PD	FF	FR
2015	Pittsburgh	2	2	4	2	6	0.0	0.0	0/0	0	0	0
NFL TO	TALS	2	2	4	2	6	0.0	0.0	0/0	0	0	0

54 L.J. FORT

Inactive 1/3 at Cleveland during the regular season and inactive in the postseason 1/9 at Cincinnati...signed to the team's active roster from the practice squad on December 28, 2015.

					FO	RT'S G	AME-BY	-GAME S	STATISTI	CS		
Date	Opponent	GP	GS	Т	ΑT	TOT	Sacks	Yds	Int/Yds	PD	FF	FR
9/10	at New England					P	PRACTICE	SQUAD				
9/20	SAN FRANCISCO					P	PRACTICE	SQUAD				
9/27	at St. Louis					P	PRACTICE	SQUAD				
10/1	BALTIMORE					P	PRACTICE	SQUAD				
10/12	at San Diego					P	PRACTICE	SQUAD				
10/18	ARIZONA					P	PRACTICE	SQUAD				
10/25	at Kansas City					P	PRACTICE	SQUAD				
11/1	CINCINNATI					P	PRACTICE	SQUAD				
11/8	OAKLAND					P	PRACTICE	SQUAD				
11/15	CLEVELAND					P	PRACTICE	SQUAD				
11/29	at Seattle					P	PRACTICE	SQUAD				
12/6	INDIANAPOLIS					P	PRACTICE	SQUAD				
12/13	at Cincinnati					P	PRACTICE	SQUAD				
12/20	DENVER					P	PRACTICE	SQUAD				
12/27	at Baltimore					P	PRACTICE	SQUAD				
1/3	at Cleveland						INACT	IVE				
SEASON		0	0	0	0	0	0.0	0.0	0/0	0	0	0
NFL TOTA	ALS	17	1	8	5	13	1.0	1.0	1/10	3	0	0
POSTSEA	NSON											
1/9	at Cincinnati						INACT	IVE				
1/17	at Denver	1	0	0	0	0	0.0	0.0	0/0	0	0	0
POSTSE/	ASON TOTALS	1	Ö	Ö	Ö	Ō	0.0	0.0	0/0	Ö	Ö	Ö
						FOF	RT'S CAR	REER TO	TALS			
							POSTS	SEASON				
Year	Team	GP	GS	T	ΑT	TOT	Sacks	Yds	Int/Yds	PD	FF	FR
	Pittsburgh	1	0	0	0	0	0.0	0.0	0/0	0	0	<u>0</u>
NFL TOTA	ALS	1	0	0	0	0	0.0	0.0	0/0	0	0	0





73 RAMON FOSTER

- 9/10 at New England: Started his fourth straight season-opening game on the offensive line...was part of an offensive line that helped block for the Steelers to have a 300-yard passer, 100-yard rusher and 100-yard receiver.
- 9/20 vs. San Francisco: Was part of an offensive line that did not allow a sack.
- 11/8 vs. Oakland: Blocked for an offense that totaled a season-high 597 yards.
- 12/6 vs. Indianapolis: Was part of an offensive line that did not allow a sack...was part of an offensive line that helped block for an offense that produced at least 450 net yards for the fourth straight regular-season game, tying an NFL record.
- 12/20 vs. Denver: Played in his 100th career game.

FOSTER'S CAREER TOTALS

Year	Team	GP	GS
2015	Pittsburgh	16	16
NFL TOT	ALS	102	87

FOSTER'S CAREER POSTSEASON TOTALS

Year	l eam	GP	GS
2015	Pittsburgh	2	2
NFL TOT	ALS	7	7

57 TERENCE GARVIN

Recorded nine special teams tackles during the regular season (two, 10/18 vs. Arizona and 12/6 vs. Indianapolis, and one, 9/27 at St. Louis, 10/1 vs. Baltimore, 11/29 at Seattle, 12/20 vs. Denver and 12/27 at Baltimore) and two in the postseason (one, 1/9 at Cincinnati and 1/17 at Denver)...inactive Weeks 7-10 due to a knee injury.

			GARVIN'S GAME-BY-GAME STATISTICS												
Date	Opponent	GP	GS	T	ΑT	TOT	Sacks	Yds	Int/Yds	PD	FF	FR			
9/10	at New England	1	0	0	0	0	0.0	0.0	0/0	0	0	0			
9/20	SAN FRANCISCO	1	0	0	0	0	0.0	0.0	0/0	0	0	0			
9/27	at St. Louis	1	0	0	0	0	0.0	0.0	0/0	0	0	0			
10/1	BALTIMORE	1	0	0	0	0	0.0	0.0	0/0	0	0	0			
10/12	at San Diego	1	0	0	0	0	0.0	0.0	0/0	0	0	0			
10/18	ARIZONA	1	0	0	0	0	0.0	0.0	0/0	0	0	0			
10/25	at Kansas City					II.	NACTIVE								
11/1	CINCINNATI			INACTIVE											
11/8	OAKLAND					II.	NACTIVE								
11/15	CLEVELAND					II.	NACTIVE								
11/29	at Seattle	1	0	0	0	0	0.0	0.0	0/0	0	0	0			
12/6	INDIANAPOLIS	1	0	0	0	0	0.0	0.0	0/0	0	0	0			
12/13	at Cincinnati	1	0	0	0	0	0.0	0.0	0/0	0	0	0			
12/20	DENVER	1	0	0	0	0	0.0	0.0	0/0	0	0	0			
12/27	at Baltimore	1	0	0	0	0	0.0	0.0	0/0	0	0	0			
1/3	at Cleveland	1	0	0	0	0	0.0	0.0	0/0	0	0	0			
SEASON TO	DTALS	12	0	0	0	0	0.0	0.0	0/0	0	0	0			
NFL TOTAL	.S	43	1	1	0	1	0.0	0.0	0/0	0	0	0			

Career Special Teams Tackles (33): 9 in '13, 15 in '14 and 9 in '15.

POSTSE	ASON											
1/9	at Cincinnati	1	0	0	0	0	0.0	0.0	0/0	0	0	0
1/17	at Denver	1	0	0	0	0	0.0	0.0	0/0	0	0	0
POSTSE	EASON TOTALS	2	0	0	0	0	0.0	0.0	0/0	0	0	0

GARVIN'S CAREER TOTALS POSTSEASON

Year	Team	GP	GS	T	ΑT	TOT	Sacks	Yds	Int/Yds	PD	FF	FR	
2015	Pittsburgh	2	0	0	0	0	0.0	0.0	0/0	0	0	0	
NFL TO	TALS	3	0	0	0	0	0.0	0.0	0/0	0	0	0	

Postseason Special Teams Tackles (2): 2 in '15.

2015 Steelers Updated Bios



22 WILLIAM GAY

Named a defensive team captain...has played in 144 consecutive regular-season games, the longest active streak among NFL cornerbacks...set an NFL record by scoring a touchdown on five straight interceptions, when he had an interception returned for a score 12/13 at Cincinnati...his five pick-sixes are tied for the most interceptions returned for touchdowns in team history...became the 10th active defender with five or more pick-sixes.

- 10/25 at Kansas City: Left the game in the fourth quarter due to a right shoulder injury and did not return.
- 11/15 vs. Cleveland: Totaled a season-high seven tackles.
- 11/29 at Seattle: Credited with a sack of QB Russell Wilson...joined Deshea Townsend as the only Steelers' cornerbacks with at least five sacks since sacks became an official statistic in 1982.
- 12/6 vs. Indianapolis: Left the game in the fourth quarter to go through NFL Concussion Protocol and did not return.
- 12/13 at Cincinnati: Picked off QB A.J. McCarron and returned it 23 yards for a touchdown, his fifth straight pick-six, establishing an NFL record
- 1/3 at Cleveland: Picked off QB Austin Davis in the fourth quarter.
- AFC Divisional Playoff 1/17 at Denver: Led the team with eight tackles.

		GAY'S GAME-BY-GAME STATISTICS										
Date	Opponent	GP	GS	T	ΑT	TOT	Sacks	Yds	Int/Yds	PD	FF	FR
9/10	at New England	1	1	4	0	4	0.0	0.0	0/0	0	0	0
9/20	SAN FRANCISCO	1	1	3	0	3	0.0	0.0	0/0	1	0	0
9/27	at St. Louis	1	1	3	2	5	0.0	0.0	0/0	0	0	0
10/1	BALTIMORE	1	1	2	0	2	0.0	0.0	0/0	0	0	0
10/12	at San Diego	1	1	1	1	2	0.0	0.0	0/0	0	0	0
10/18	ARIZONA	1	1	3	2	5	0.0	0.0	0/0	1	0	0
10/25	at Kansas City	1	1	1	1	2	0.0	0.0	0/0	0	0	0
11/1	CINCINNATI	1	1	2	1	3	0.0	0.0	0/0	0	0	0
11/8	OAKLAND	1	1	2	0	2	0.0	0.0	0/0	0	0	0
11/15	CLEVELAND	1	1	7	0	7	0.0	0.0	0/0	1	0	0
11/29	at Seattle	1	1	1	2	3	1.0	1.0	0/0	0	0	0
12/6	INDIANAPOLIS	1	1	4	2	6	0.0	0.0	0/0	1	0	0
12/13	at Cincinnati	1	1	1	1	2	0.0	0.0	1/23t	1	0	0
12/20	DENVER	1	1	4	0	4	0.0	0.0	0/0	1	0	0
12/27	at Baltimore	1	1	5	0	5	0.0	0.0	0/0	0	0	0
1/3	at Cleveland	1	1	3	0	3	0.0	0.0	1/7	1	0	0
SEASON T	OTALS	16	16	46	12	58	1.0	1.0	2/30	7	0	0
STEELERS	TOTALS	128	77	376	50	426	5.0	29.0	9/174	89	4	2
NFL TOTAL	_S	144	92	421	65	486	6.0	38.0	11/195	97	7	3

Career Special Teams Tackles (46): 11 in '07, 9 in '08, 5 in '09, 13 in '10, 1 in '11, 2 in '13 and 5 in '14.

Additional Statistics: Has five career pick-sixes, a 21-yarder 11/24/13 at Cleveland, a 33-yarder 10/26/14 vs. Indianapolis, a 28-yarder 11/17/14 at Tennessee, a 52-yarder 12/14/14 at Atlanta and a 23-yarder 12/13/15 at Cincinnati.

POSTS	SEASON											
1/9	at Cincinnati	1	1	4	1	5	0.0	0.0	0/0	0	0	0
1/17	at Denver	1	1	7	1	8	0.0	0.0	0/0	1	0	0
POSTS	SEASON TOTALS	2	2	11	2	13	0.0	0.0	0/0	1	0	0
						GA	Y'S CAR	EER TO	TALS			
							POSTS	SEASON	l			
Year	Team	GP	GS	T	ΑT	TOT	Sacks	Yds	Int/Yds	PD	FF	FR
2015	Pittsburgh	2	2	11	2	13	0.0	0.0	0/0	1	0	0
NFL TO	DTALS	11	6	23	5	28	0.0	0.0	0/0	5	0	1

Postseason Special Teams Tackles (1): 1 in '08.

Additional Statistics: Recovered a fumble on special teams versus San Diego in the AFC Divisional Game on 1/11/09...recovered a fumble and returned it for a touchdown versus the N.Y. Jets in the AFC Championship Game on 1/23/11.





77 MARCUS GILBERT

- 9/10 at New England: Started his fourth straight season-opening game at RT...was part of an offensive line that helped block for the Steelers to have a 300-yard passer, 100-yard rusher and 100-yard receiver.
- 9/20 vs. San Francisco: Was part of an offensive line that did not allow a sack.
- 11/8 vs. Oakland: Blocked for an offense that totaled a season-high 597 yards.
- 12/6 vs. Indianapolis: Was part of an offensive line that did not allow a sack...was part of an offensive line that helped block for an offense that produced at least 450 net yards for the fourth straight regular-season game, tying an NFL record.

GILBERT'S CAREER TOTALS

Year	Team	GP	GS
2015	Pittsburgh	16	16
NFL TOT	ALS	63	62

GILBERT'S CAREER POSTSEASON TOTALS

Year	Team	GP	GS
2015	Pittsburgh	2	2
NFL TO	OTALS	4	4

21 ROBERT GOLDEN

Named special teams captain...recorded four special teams tackles (one, 10/1 vs. Baltimore, 11/29 at Seattle, 12/27 at Baltimore and 1/3 at Cleveland).

- 10/12 at San Diego: Saw action at safety in place of the injured Will Allen.
- 10/18 vs. Arizona: Made his first career start at safety in place of W. Allen...totaled a career-high eight tackles.
- 12/13 at Cincinnati: Picked off QB A.J. McCarron in the fourth quarter, the first interception of his career.

		GOLDEN'S GAME-BY-GAME STATISTICS											
Date	Opponent	GP	GS	T	ΑT	TOT	Sacks	Yds	Int/Yds	PD	FF	FR	
9/10	at New England	1	0	1	1	2	0.0	0.0	0/0	0	0	0	
9/20	SAN FRANCISCO	1	0	0	0	0	0.0	0.0	0/0	0	0	0	
9/27	at St. Louis	1	0	0	0	0	0.0	0.0	0/0	0	0	0	
10/1	BALTIMORE	1	0	1	0	1	0.0	0.0	0/0	0	0	0	
10/12	at San Diego	1	0	3	1	4	0.0	0.0	0/0	1	0	0	
10/18	ARIZONA	1	1	7	1	8	0.0	0.0	0/0	1	0	0	
10/25	at Kansas City	1	1	4	0	4	0.0	0.0	0/0	0	0	0	
11/1	CINCINNATI	1	1	4	1	5	0.0	0.0	0/0	0	0	0	
11/8	OAKLAND	1	0	2	0	2	0.0	0.0	0/0	0	0	0	
11/15	CLEVELAND	1	0	0	0	0	0.0	0.0	0/0	0	0	0	
11/29	at Seattle	1	0	0	0	0	0.0	0.0	0/0	0	0	0	
12/6	INDIANAPOLIS	1	0	0	0	0	0.0	0.0	0/0	0	0	0	
12/13	at Cincinnati	1	0	1	1	2	0.0	0.0	1/27	1	0	0	
12/20	DENVER	1	0	1	0	1	0.0	0.0	0/0	1	0	0	
12/27	at Baltimore	1	0	3	4	7	0.0	0.0	0/0	0	0	0	
1/3	at Cleveland	1	0	0	0	0	0.0	0.0	0/0	0	0	0	
SEASON TO	OTALS	16	3	27	9	36	0.0	0.0	1/27	4	0	0	
NFL TOTAL	.S	63	3	32	10	42	0.0	0.0	1/27	5	0	0	

Special Teams Tackles (31): 3 in '12, 14 in '13, 10 in '14 and 4 in '15.

Additional Statistics: Recorded his first career forced fumble on special teams on 10/27/13 at Oakland...attempted and completed his first career pass, a 25-yarder to CB Antwon Blake on a fake punt 9/7/14 vs. Cleveland...recovered a fumble in the end zone for a touchdown on special teams on 9/21/14 at Carolina.

NFL TO	TALS	3	0	1	0	1	0.0	0.0	0/0	1	0	0
2015	Pittsburgh	2	0	1	0	1	0.0	0.0	0/0	11	0	0
Year	Team	GP	GS	T	ΑT	TOT	Sacks	Yds	Int/Yds	PD	FF	FR
						GOL	DEN'S CA POSTS	REER 1 SEASON				
POSTSE	ASON TOTALS	2	0	1	0	1	0.0	0.0	0/0	1	0	0
1/17	at Denver	1	0	1	0	1	0.0	0.0	0/0	0	0	0
1/9	at Cincinnati	1	0	0	0	0	0.0	0.0	0/0	1	0	0





24 DORAN GRANT

Made his NFL debut 12/13 at Cincinnati...inactive 11/8 vs. Oakland and 11/29 at Seattle...inactive due to a groin injury 1/3 at Cleveland...inactive in the postseason 1/9 at Cincinnati...dressed but did not play 11/15 vs. Cleveland and 12/6 vs. Indianapolis...signed to the Steelers' active roster from the team's practice squad on November 4, 2015.

			GRANT'S GAME-BY-GAME STATISTICS										
Date	Opponent	GP	GS	T	ΑT	TOT	Sacks	Yds	Int/Yds	PD	FF	FR	
9/10	at New England					P	RACTICE	SQUAD					
9/20	SAN FRANCISCO)				P	RACTICE	SQUAD					
9/27	at St. Louis						RACTICE						
10/1	BALTIMORE					P	RACTICE	SQUAD					
10/12	at San Diego					P	RACTICE	SQUAD					
10/18	ARIZONA					P	RACTICE	SQUAD					
10/25	at Kansas City					P	RACTICE	SQUAD					
11/1	CINCINNATI					P	RACTICE	SQUAD					
11/8	OAKLAND						INACT						
11/15	CLEVELAND						DID NOT						
11/29	at Seattle						INACT						
12/6	INDIANAPOLIS						DID NOT						
12/13	at Cincinnati	1	0	0	0	0	0.0	0.0	0/0	0	0	0	
12/20	DENVER	1	0	0	0	0	0.0	0.0	0/0	0	0	0	
12/27	at Baltimore	1	0	0	0	0	0.0	0.0	0/0	0	0	0	
1/3	at Cleveland						INACT	IVE					
SEASON	TOTALS	2	0	0	0	0	0.0	0.0	0/0	0	0	0	
POSTSEA	ASON												
1/9	at Cincinnati						INACT	IVE				_	
1/17	at Denver						INACT	IVE					
POSTSEA	ASON TOTALS	0	0	0	0	0	0.0	0.0	0/0	0	0	0	
						GRA	NT'S CA	RFFR T	OTALS				
						JIVA		EASON					
Year	Team	GP	GS	Т	ΑT	TOT	Sacks	Yds	Int/Yds	PD	FF	FR	
2015	Pittsburgh	0	0	0	0	0	0.0	0.0	0/0	0	0	0	
NFL TOTA	ALS	0	0	0	0	0	0.0	0.0	0/0	0	0	0	

92 JAMES HARRISON

Has the most multi-sack games in Steelers' history (18) since sacks became an official statistic in 1982...inactive due to a knee injury 11/15 vs. Cleveland.

- 10/1 vs. Baltimore: Joined Jason Gildon (77.0) as the just the second player in team history to record 70.0 sacks since sacks became an official statistic in 1982
- 10/18 vs. Arizona: Started his first game of the season in place of injured LB Jarvis Jones...recorded his second sack of the season, taking down QB Carson Palmer for a seven-yard loss...forced the 29th fumble of his career.
- 12/6 vs. Indianapolis: Totaled 3.0 sacks with one forced fumble...marked his sixth career game during the regular season that he recorded at least three sacks in a single game and the first time since he recorded three against Cincinnati on December 4, 2011...became the second Steeler since 1987 to record 30 forced fumbles.
- 1/3 at Cleveland: Picked off QB Austin Davis in the third quarter, his first interception of the season and first since November 17, 2013...totaled a season-high two pass breakups.
- AFC Wild Card Game 1/9 at Cincinnati: Sacked QB AJ McCarron in the first guarter.
- AFC Divisional Playoff 1/17 at Denver: Sacked QB Peyton Manning for a seven-yard loss, increasing his postseason sack total as a Steeler
 to 8.5, the second-most by a Steeler since sacks became an official statistic in 1982...with 2.0 sacks in the postseason, now has three
 postseasons with multiple sacks (2007 and 2010).





					HARR	ISON'S	GAME-	BY-GAN	ME STATIS	TICS		
Date	Opponent	GP	GS	T	ΑT	TOT	Sacks	Yds	Int/Yds	PD	FF	FR
9/10	at New England	1	0	2	2	4	0.0	0.0	0/0	0	0	0
9/20	SAN FRANCISCO	1	0	1	1	2	0.0	0.0	0/0	0	0	0
9/27	at St. Louis	1	0	0	1	1	0.0	0.0	0/0	0	0	0
10/1	BALTIMORE	1	0	5	3	8	1.0	10.0	0/0	0	0	0
10/12	at San Diego	1	0	3	0	3	0.0	0.0	0/0	0	0	0
10/18	ARIZONA	1	1	3	1	4	1.0	7.0	0/0	0	1	0
10/25	at Kansas City	1	0	0	0	0	0.0	0.0	0/0	0	0	0
11/1	CINCINNATI	1	0	1	0	1	0.0	0.0	0/0	1	0	0
11/8	OAKLAND	1	0	1	1	2	0.0	0.0	0/0	0	0	0
11/15	CLEVELAND					II.	NACTIVE					
11/29	at Seattle	1	0	0	0	0	0.0	0.0	0/0	0	0	0
12/6	INDIANAPOLIS	1	0	6	1	7	3.0	21.0	0/0	0	1	0
12/13	at Cincinnati	1	0	1	0	1	0.0	0.0	0/0	0	0	0
12/20	DENVER	1	0	0	0	0	0.0	0.0	0/0	0	0	0
12/27	at Baltimore	1	0	3	2	5	0.0	0.0	0/0	0	0	0
1/3	at Cleveland	1	0	1	1	2	0.0	0.0	1/6	2	0	0
SEASON TO	TALS	15	1	27	13	40	5.0	38.0	1/6	3	2	0
STEELERS 7	TOTALS	157	100	462	173	635	74.5	477.5	6/86	19	30	7
NFL TOTAL	S	172	110	481	187	668	76.5	479.5	7/95	20	30	8

Special Teams Tackles (82): 25 in '04, 18 in '05, 15 in '06, 12 in '07 and 12 in '08.

Additional Statistics: Scored a touchdown on an 18-yard fumble recovery at Buffalo in the 2004 season (1/2/05)...on special teams, blocked a punt at Cleveland (12/24/05), blocked a punt 12/17/06 at Carolina and forced a fumble vs. Baltimore (11/5/07).

POSTS	SEASON											
1/9	at Cincinnati	1	0	3	1	4	1.0	2.0	0/0	0	0	0
1/17	at Denver	1	0	6	1	7	1.0	7.0	0/0	0	0	0
POSTS	SEASON TOTALS	2	0	9	2	11	2.0	9.0	0/0	0	0	0
						HARR	ISON'S C	AREER	TOTALS			
							POSTS	SEASON	l			
Year	Team	GP	GS	T	ΑT	TOT	Sacks	Yds	Int/Yds	PD	FF	FR
2015	Pittsburgh	2	0	9	2	11	2.0	9.0	0/0	0	0	0
STEEL	ERS TOTALS	15	8	37	17	54	8.5	54.0	1/100t	6	0	0
NFL TO	OTALS	16	9	39	17	56	8.5	54.0	1/100t	6	0	0

Career Postseason Special Teams Tackles (11): 5 in '04, 4 in '05 and 2 in '07.

97 CAMERON HEYWARD

Named a defensive team captain...has played in 80 consecutive regular-season games, which is tied for the fifth-longest active games played streak by an NFL defensive end...has recorded at least 5.0 sacks in three straight seasons, becoming the second defensive end (Keith Willis) to record five sacks in three or more consecutive seasons since sacks became an official statistic in 1982...became the seventh Steelers' defensive lineman to record at least 20.0 sacks with the team since sacks became an official statistic in 1982.

- 9/20 vs. San Francisco: Tallied his first sack of the season (seven-yard loss).
- 10/1 vs. Baltimore: Recorded a sack and forced fumble on QB Joe Flacco, with the ball recovered by CB Ross Cockrell...marked his second career forced fumble.
- 10/25 at Kansas City: Sacked QB Alex Smith for a five-yard loss.
- 11/1 vs. Cincinnati: Blocked a field goal in the fourth quarter, the second blocked field goal of his career...marked the first blocked field goal by the Steelers since his block vs. Cincinnati on 12/4/11.
- 11/15 vs. Cleveland: Sacked QB Johnny Manziel for a three-yard loss...has recorded at least a half-sack in six straight games vs. Cleveland.
- 11/29 at Seattle: Recorded his fifth sack of the season and the 20th of his career...blocked an extra point in the third quarter, marking the first blocked PAT by the Steelers since 12/8/13 (Troy Polamalu).
- 12/13 at Cincinnati: Sacked QB A.J. McCarron in the fourth quarter.
- 12/20 vs. Denver: Brought down QB Brock Osweiler for an eight-yard loss...has the sixth-most sacks in team history by a defensive lineman since sacks became an official statistic in 1982.
- AFC Wild Card Game 1/9 at Cincinnati: Recorded a strip sack on QB AJ McCarron in the second quarter, the first sack and forced fumble of his career in the postseason.





					HEYW	/ard's	GAME-	BY-GAM	E STATIS	TICS		
Date	Opponent	GP	GS	T	ΑT	TOT	Sacks	Yds	Int/Yds	PD	FF	FR
9/10	at New England	1	1	1	3	4	0.0	0.0	0/0	0	0	0
9/20	SAN FRANCISCO	1	1	5	0	5	1.0	7.0	0/0	0	0	0
9/27	at St. Louis	1	1	0	1	1	0.0	0.0	0/0	0	0	0
10/1	BALTIMORE	1	1	7	0	7	1.0	0.0	0/0	0	1	0
10/12	at San Diego	1	1	1	0	1	0.0	0.0	0/0	0	0	0
10/18	ARIZONA	1	1	2	0	2	0.0	0.0	0/0	0	0	0
10/25	at Kansas City	1	1	3	1	4	1.0	5.0	0/0	0	0	0
11/1	CINCINNATI	1	1	1	2	3	0.0	0.0	0/0	1	0	0
11/8	OAKLAND	1	1	6	2	8	0.0	0.0	0/0	0	0	0
11/15	CLEVELAND	1	1	2	1	3	1.0	3.0	0/0	0	0	0
11/29	at Seattle	1	1	1	2	3	1.0	8.0	0/0	0	0	0
12/6	INDIANAPOLIS	1	1	1	1	2	0.0	0.0	0/0	0	0	0
12/13	at Cincinnati	1	1	2	0	2	1.0	4.0	0/0	1	0	0
12/20	DENVER	1	1	1	1	2	1.0	8.0	0/0	0	0	0
12/27	at Baltimore	1	1	5	1	6	0.0	0.0	0/0	0	0	0
1/3	at Cleveland	1	1	1	0	1	0.0	0.0	0/0	0	0	0
SEASON TO	OTALS	16	16	39	15	54	7.0	35.0	0/0	2	1	0
NFL TOTAL	.S	80	45	146	59	205	22.0	136.0	0/0	14	2	1

Additional Statistics: Has two blocked field goals, one vs. Cincinnati on 12/4/11 and vs. Cincinnati on 11/1/15...blocked an extra point 11/29/15 at Seattle.

POSTS	SEASON											
1/9	at Cincinnati	1	1	1	0	1	1.0	11.0	0/0	0	1	0
1/17	at Denver	1	1	0	0	0	0.0	0.0	0/0	0	0	0
POSTS	SEASON TOTALS	2	2	1	0	1	1.0	11.0	0/0	0	1	0
						HEYW	ARD'S C	AREER	TOTALS			
							POSTS	SEASON	1			
Year	Team	GP	GS	T	ΑT	TOT	Sacks	Yds	Int/Yds	PD	FF	FR
2015	Pittsburgh	2	2	1	0	1	1.0	11.0	0/0	0	1	0

88 DARRIUS HEYWARD-BEY

NFL TOTALS

Recorded four special teams tackles (one, 10/25 at Kansas City, 11/8 vs. Oakland, 12/6 vs. Indianapolis and 12/20 vs. Denver).

- 9/10 at New England: Totaled four receptions for 58 yards, hauled in a 43-yard reception in the second quarter.
- 9/20 vs. San Francisco: Recorded 77 receiving yards (career-high as a Steeler) on four receptions...recorded a 35-yard touchdown reception, the 13th of his career and first since 10/20/13...added a 41-yard reception, the 10th reception of 40 yards or more in his career.
- 10/1 vs. Baltimore: Scored on a nine-yard touchdown in the third quarter.
- 11/8 vs. Oakland: Left the game in the second quarter due to a left knee injury but returned to action later in the quarter.
- 12/6 vs. Indianapolis: Played in his 100th career game.
- 1/3 at Cleveland: Hauled-in a season-long 66-yard reception.
- AFC Divisional Playoff 1/17 at Denver: Recorded postseason highs in receptions (2), receiving yards (64) and receiving long (58).

HEYWARD-BEY'S GAME-BY-GAME STATISTICS RECEIVING

			REC	EIVING						RUS	HING		
Date	Opponent	GP	GS	Rec	Yds	Avg	Lg	TD	No	Yds	Avg	Lg	TD
9/10	at New England	1	0	4	58	14.5	43	0	0	0	0.0	Ō	0
9/20	SAN FRANCISCO	1	0	4	77	19.3	41	1	0	0	0.0	0	0
9/27	at St. Louis	1	0	3	19	6.3	7	0	0	0	0.0	0	0
10/1	BALTIMORE	1	1	4	31	7.8	12	1	0	0	0.0	0	0
10/12	at San Diego	1	0	2	24	12.0	15	0	0	0	0.0	0	0
10/18	ARIZONA	1	0	0	0	0.0	0	0	0	0	0.0	0	0
10/25	at Kansas City	1	0	0	0	0.0	0	0	0	0	0.0	0	0
11/1	CINCINNATI	1	0	0	0	0.0	0	0	0	0	0.0	0	0
11/8	OAKLAND	1	1	0	0	0.0	0	0	0	0	0.0	0	0
11/15	CLEVELAND	1	0	0	0	0.0	0	0	0	0	0.0	0	0
11/29	at Seattle	1	0	0	0	0.0	0	0	0	0	0.0	0	0
12/6	INDIANAPOLIS	1	0	1	21	21.0	21	0	0	0	0.0	0	0
12/13	at Cincinnati	1	0	0	0	0.0	0	0	0	0	0.0	0	0
12/20	DENVER	1	0	0	0	0.0	0	0	0	0	0.0	0	0
12/27	at Baltimore	1	1	1	10	10.0	10	0	0	0	0.0	0	0
1/3	at Cleveland	1	1	2	74	37.0	66	0	0	0	0.0	0	0
SEASON TO	DTALS	16	4	21	315	15.0	66	2	0	0	0.0	0	0
STEELERS		32	5	24	347	14.5	66	2	0	0	0.0	0	0
NFL TOTAL	.S	104	69	193	2,727	14.1	69t	14	11	109	9.9	30	0

Career Special Teams Tackles (11): 2 in '13, 5 in '14 and 4 in '15.





POSTSE	ASON												
1/9	at Cincinnati	1	1	0	0	0.0	0	0	0	0	0.0	0	0
1/17	at Denver	1	0	2	64	32.0	58	0	0	0	0.0	0	0
POSTSE	ASON TOTALS	2	1	2	64	32.0	58	0	0	0	0.0	0	0

HEYWARD-BEY'S CAREER TOTALS POSTSEASON

				RI	ECEIVIN	IG				R	USHING		
Year	Team	GP	GS	Rec	Yds	Avg	Lg	TD	No	Yds	Avg	Lg	TD
2015	Pittsburgh	2	1	2	64	32.0	58	0	0	0	0.0	Ō	0
NFL TO	OTALS	4	1	3	70	23.3	58	0	0	0	0.0	0	0

Career Postseason Special Teams Tackles (1): 1 in '14.

74 CHRIS HUBBARD

Saw action 10/1 vs. Baltimore, 11/1 vs. Cincinnati, 11/8 vs. Oakland, 11/15 vs. Cleveland, 12/6 vs. Indianapolis, 12/13 at Cincinnati, 12/20 vs. Denver and 12/27 at Baltimore...made his postseason debut 1/17 at Denver...dressed but did not play 10/25 at Kansas City, 11/29 at Seattle and 1/3 at Cleveland during the regular season and during the postseason 1/9 at Cincinnati...inactive Weeks 1-3, 5-6.

HUBBARD'S CAREER TOTALS

Year	Team	GP	GS
2015	Pittsburgh	8	0
NEL TOT	ΔIS	a	

HUBBARD'S CAREER POSTSEASON TOTALS

Year	Team	GP	GS
2015	Pittsburgh	1	0
NFL TOT	ALS	1	0

81 JESSE JAMES

Inactive for the first eight weeks...made his NFL debut 11/8 vs. Oakland...made his first career start 11/15 vs. Cleveland.

- 11/8 vs. Oakland: Recorded two receptions for 13 yards, including a four-yard touchdown in the fourth quarter in his NFL debut.
- 12/6 vs. Indianapolis: Totaled single-game career highs in receptions (3), receiving yards (30) and receiving long (20).
- AFC Divisional Playoff 1/17 at Denver: Recorded his first postseason reception, a 22-yarder.

JAMES' GAME-BY-GAME STATISTICS

	UAINE		IL-D1-C			00		
Date	Opponent	GP	GS	Rec	Yds	Avg	Lg	TD
9/10	at New England			IN	ACTIVE			
9/20	SAN FRANCISCO)		IN	ACTIVE			
9/27	at St. Louis			IN	ACTIVE			
10/1	BALTIMORE			IN	ACTIVE			
10/12	at San Diego			IN	ACTIVE			
10/18	ARIZONA				ACTIVE			
10/25	at Kansas City			IN	ACTIVE			
11/1	CINCINNATI				ACTIVE			
11/8	OAKLAND	1	0	2	13	6.5	9	1
11/15	CLEVELAND	1	1	1	2	2.0	2	0
11/29	at Seattle	1	0	1	8	8.0	8	0
12/6	INDIANAPOLIS	1	1	3	30	10.0	20	0
12/13	at Cincinnati	1	0	0	0	0.0	0	0
12/20	DENVER	1	0	0	0	0.0	0	0
12/27	at Baltimore	1	0	1	3	3.0	3	0
1/3	at Cleveland	1	0	0	0	0.0	0	0
SEASON	TOTALS	8	2	8	56	7.0	20	1
DOOTOEA	001							
POSTSEA								
1/9	at Cincinnati	1	0	0	0	0.0	0	0
1/17	at Denver	1	0	1	22	22.0	22	0
POSTSEA	SON TOTALS	2	0	1	22	22.0	22	0

JAMES' GAME-BY-GAME STATISTICS POSTSEASON

Year	Team	GP	GS	Rec	Yds	Avg	Lg	TD
2015	Pittsburgh	2	0	1	22	22.0	22	0
NFL TO	ALS	2	0	1	22	22.0	22	0





46 WILL JOHNSON

Has played in 47 straight regular-season games, the third-longest active streak among NFL fullbacks...recorded four special teams tackles (two, 10/18 vs. Arizona, and one, 11/1 vs. Cincinnati and 1/3 at Cleveland).

- 9/10 at New England: Scored the team's first touchdown on a one-yard run...marked his first career rushing touchdown and third career overall touchdown.
- 11/29 at Seattle: Tied his single-game career-high with two receptions.
- 12/6 vs. Indianapolis: Caught a two-point conversion from QB Ben Roethlisberger.
- AFC Wild Card Game 1/9 at Cincinnati: Left the game in the first quarter due to a left hamstring injury and did not return.
- AFC Divisional Playoff 1/17 at Denver: Inactive due to a hamstring injury.

JOHNSON'S GAME-BY-GAME STATISTICS

			RL	JSHING					RI	ECEIVIN	G		
Date	Opponent	GP	GS	Att	Yds	Avg	Lg	TD	No	Yds	Avg	Lg	TD
9/10	at New England	1	0	4	7	1.8	6	1	0	0	0.0	Ö	0
9/20	SAN FRANCISCO	1	1	0	0	0.0	0	0	0	0	0.0	0	0
9/27	at St. Louis	1	0	0	0	0.0	0	0	0	0	0.0	0	0
10/1	BALTIMORE	1	0	0	0	0.0	0	0	0	0	0.0	0	0
10/12	at San Diego	1	1	0	0	0.0	0	0	0	0	0.0	0	0
10/18	ARIZONA	1	1	0	0	0.0	0	0	0	0	0.0	0	0
10/25	at Kansas City	1	0	0	0	0.0	0	0	0	0	0.0	0	0
11/1	CINCINNATI	1	0	0	0	0.0	0	0	0	0	0.0	0	0
11/8	OAKLAND	1	0	0	0	0.0	0	0	0	0	0.0	0	0
11/15	CLEVELAND	1	0	0	0	0.0	0	0	0	0	0.0	0	0
11/29	at Seattle	1	1	0	0	0.0	0	0	2	16	8.0	11	0
12/6	INDIANAPOLIS	1	0	0	0	0.0	0	0	0	0	0.0	0	0
12/13	at Cincinnati	1	0	0	0	0.0	0	0	0	0	0.0	0	0
12/20	DENVER	1	0	0	0	0.0	0	0	0	0	0.0	0	0
12/27	at Baltimore	1	0	0	0	0.0	0	0	0	0	0.0	0	0
1/3	at Cleveland	1	0	0	0	0.0	0	0	0	0	0.0	0	0
SEASON T	OTALS	16	4	4	7	1.8	6	1	2	16	8.0	11	0
NFL TOTA	LS	63	21	8	14	1.8	6	1	31	235	7.6	26	2

Career Special Teams Tackles (15): 7 in '13, 4 in '14 and 4 in '15.

POSTSE	ASON												
1/9	at Cincinnati	1	0	0	0	0.0	0	0	0	0	0.0	0	0
1/17	at Denver						INA	ACTIVE					
POSTSE	ASON TOTALS	1	0	0	0	0.0	0	0	0	0	0.0	0	0

JOHNSON'S GAME-BY-GAME STATISTICS POSTSEASON

		RI	ECEIVIN	G									
Year	Team	GP	GS	Att	Yds	Avg	Lg	TD	No	Yds	Avg	Lg	TD
2015	Pittsburgh	1	0	0	0	0.0	Ō	0	0	0	0.	Ō	0
NFL TO	TALS	2	1	1	3	3.0	3	0	0	0	0.0	0	0





95 JARVIS JONES

Totaled two special teams tackles (one, 12/6 vs. Indianapolis and 12/13 at Cincinnati)...inactive due to a hip injury 10/18 vs. Arizona.

- 10/12 at San Diego: Sacked QB Philip Rivers for a seven-yard loss...forced his second career fumble in the second half.
- 11/1 vs. Cincinnati: Split a sack with LB Ryan Shazier.
- 11/8 vs. Oakland: Recovered a fumble in the third quarter, the first of his career.
- 11/15 vs. Cleveland: Split a sack with LB Arthur Moats...recovered a fumble in the second quarter that was forced by S Will Allen.
- 12/6 vs. Indianapolis: Recorded his first career interception, picking off QB Matt Hasselbeck at the goal line.
- AFC Wild Card Game 1/9 at Cincinnati: Recorded a strip sack on QB AJ McCarron, his first career postseason sack and forced fumble.

		JONES' GAME-BY-GAME STATISTICS										
Date	Opponent	GP	GS	T	ΑT	TOT	Sacks	Yds	Int/Yds	PD	FF	FR
9/10	at New England	1	1	0	1	1	0.0	0.0	0/0	0	0	0
9/20	SAN FRANCISCO	1	1	3	2	5	0.0	0.0	0/0	0	0	0
9/27	at St. Louis	1	1	1	1	2	0.0	0.0	0/0	0	0	0
10/1	BALTIMORE	1	1	0	1	1	0.0	0.0	0/0	0	0	0
10/12	at San Diego	1	1	4	1	5	1.0	7.0	0/0	0	1	0
10/18	ARIZONA					ll.	NACTIVE					
10/25	at Kansas City	1	1	1	2	3	0.0	0.0	0/0	0	0	0
11/1	CINCINNATI	1	1	0	2	2	0.5	2.0	0/0	0	0	0
11/8	OAKLAND	1	1	1	0	1	0.0	0.0	0/0	0	0	1
11/15	CLEVELAND	1	1	1	1	2	0.5	3.5	0/0	0	0	1
11/29	at Seattle	1	1	0	1	1	0.0	0.0	0/0	0	0	0
12/6	INDIANAPOLIS	1	1	0	0	0	0.0	0.0	1/5	1	0	0
12/13	at Cincinnati	1	1	0	0	0	0.0	0.0	0/0	0	0	0
12/20	DENVER	1	1	1	1	2	0.0	0.0	0/0	0	0	0
12/27	at Baltimore	1	1	2	0	2	0.0	0.0	0/0	1	0	0
1/3	at Cleveland	1	1	0	0	0	0.0	0.0	0/0	0	0	0
SEASON 1	TOTALS	15	15	14	13	27	2.0	12.5	1/5	2	1	2
NFL TOTA	LS	36	26	57	27	84	5.0	37.5	1/5	8	2	2

POSTSEASON GP GS T AT TOT Sacks Yds Int/Yds PD FF 2 2 5 4 9 1.0 11.0 0/0 1 1	FR C
	FR
PUSISEASUN	
DOCTOFACON	
JONES' CAREER TOTALS	
2 2 5 4 9 1.0 11.0 0/0 1 1	O
	C
1 1 2 2 4 1.0 11.0 0/0 0 1	C
1 1 3 2 5 0.0 0.0 0/0 1 0	_

3 LANDRY JONES

Inactive due to a concussion 9/10 at New England...inactive 9/20 vs. San Francisco and 9/27 at St. Louis...dressed but did not see action in the regular season 10/1 vs. Baltimore, 10/12 at San Diego, 11/1 vs. Cincinnati, 12/20 vs. Denver, 12/27 at Baltimore and 1/3 at Cleveland, and in the postseason 1/17 at Denver.

- 10/18 vs. Arizona: Made his NFL debut, filling in at QB for the injured Mike Vick...completed 8-of-12 passes for 168 yards with two passing touchdowns for a passer rating of 149.3...connected with WR Martavis Bryant for both scores, an eight-yarder and an 88-yarder...the 88-yard touchdown is tied for the eighth-longest pass play in team history.
- 10/25 at Kansas City: Set career highs in attempts (29), completions (16) and passing yards (209).
- 11/8 vs. Oakland: Came in relief of injured QB Ben Roethlisberger...completed 4-of-6 passes for 79 yards, including a 57-yarder to WR Antonio Brown that set up K Chris Boswell's game-winning field goal...marked his first career fourth guarter/overtime game-winning drive.
- 11/15 vs. Cleveland: Earned his first career victory...became the eight Steelers' QB to earn a win in his first career home start since 1970...left the game early in the first quarter due to a left ankle injury and did not return.
- 11/29 at Seattle: Saw action at QB when Roethlisberger was taken to the locker room to go through NFL Concussion Protocol.
- AFC Wild Card Game 1/9 at Cincinnati: Saw action at QB when Roethlisberger left the game to be evaluated for a right shoulder injury.





JONES' GAME-BY-GAME STATISTICS

					•			Yds/	,,,,,,,	.00		Yds		
Date	Opponent	GP	GS	Att	Cmp	Pct.	Yds	Att	TD	Int	Lg	Sk	Lst	Rtg
9/10	at New England	OI-	00	Λιι	Cilip	r Ct.		ACTIVE	יוו	IIIC	Lg	OK.	LSI	ixig
9/20	SAN FRANCISCO)						ACTIVE						
9/27	at St. Louis	,						ACTIVE						
10/1	BALTIMORE							NOT PLA	v					
10/12	at San Diego							NOT PLA						
10/12	ARIZONA	1	0	12	8	75.0	168	14.0	2	0	88t	0	0	149.3
10/10	at Kansas City	1	1	29	16	55.2	209	7.2	1	2	41	2	17	60.8
11/1	CINCINNATI	'	'	29	10	33.2		NOT PLA		2	41	2	17	00.0
11/8	OAKLAND	1	0	6	4	66.7	79	13.7	0	0	57	0	0	109.7
11/15	CLEVELAND	1	1	4	3	75.0	23	5.8	0	0	10	0	0	88.5
11/13	at Seattle	1	0	4	3 1	25.0	34	8.5	0	2	34	0	0	22.9
12/6	INDIANAPOLIS	1	0	0	0	0.0	0	0.0	0	0	0	0	0	0.0
12/0	at Cincinnati	1	0	0	0	0.0	0	0.0	0	0	0	0	0	0.0
12/13	DENVER	ı	U	U	U	0.0	•	NOT PLA		U	U	U	U	0.0
12/20								NOT PLA						
	at Baltimore													
1/3	at Cleveland	•	•		32	E0 0		NOT PLA			004	•	17	77.0
SEASON		6	2 2	55		58.2	513	9.3	3	4	88t	2		77.3
NFL TOTA	ALS	6	2	55	32	58.2	513	9.3	3	4	88t	2	17	77.3
					16	NEO! O	4 DEED	DUGUN	O TOTA					
	_						AKEEK	RUSHIN	GIOIA	L5				
Year	Team	Att	Yds	Avg	Lg	TD								
2015	Pittsburgh	5	-5	-1.0	-1	0								

i cai	i Gaiii	711	ius	~vy	-9	ייי
2015	Pittsburgh	5	-5	-1.0	-1	0
NFL TOT	ALS	5	-5	-1.0	-1	0

POSTSEASON 1/9 at Cincinnati 5 2 40.0 2.2 8.3 1/17 **DID NOT PLAY** at Denver **SEASON TOTALS** 5 2 7 40.0 11 2.2 11 8.3

JONES' CAREER TOTALS

POSTSEASON

								Y as/					Y as	
Year	Team	GP	GS	Att	Cmp	Pct	Yds	Att	TD	Int	Lg	Sk	Lst	Rtg
2015	Pittsburgh	1	0	5	2	40.0	11	2.2	0	1	7	1	11	8.3
NFL TO	TALS	1	0	5	2	40.0	11	2.2	0	1	7	1	11	8.3

JONES' CAREER RUSHING TOTALS POSTSEASON

Year	Team	Att	Yds	Avg	Lg	TD
2015	Pittsburgh	0	0	0.0	Ō	0
NFL TO	OTALS	0	0	0.0	0	0

64 DOUG LEGURSKY

Dressed but did not see action the first five games...made his season debut 10/18 vs. Arizona...saw action in the regular season 10/25 at Kansas City, 11/1 vs. Cincinnati, 11/8 vs. Oakland, 11/15 vs. Cleveland, 11/29 at Seattle, 12/6 vs. Indianapolis, 12/13 at Cincinnati, 12/20 vs. Denver and 12/27 at Baltimore, and in the postseason 1/9 at Cincinnati and 1/17 at Denver.

LEGURSKY'S CAREER TOTALS

Year	Team	GP	GS
2015	Pittsburgh	11	0
NEL TOT	ΔIS	76	30

LEGURSKY'S CAREER POSTSEASON TOTALS

Year	Team	GP	GS
2015	Pittsburgh	2	0
NFL TOT	ALS	6	2





62 DANIEL McCULLERS

Inactive due to a knee injury 9/27 at St. Louis and 10/1 vs. Baltimore...dressed but did not play 11/29 at Seattle...inactive 10/12 at San Diego.

• 12/13 at Cincinnati: Recorded the first half-sack of his career that he split with LB Vince Williams.

					MCCU	LLERS	' GAME-	BY-GAN	ME STATIS	STICS		
Date	Opponent	GP	GS	Т	ΑT	TOT	Sacks	Yds	Int/Yds	PD	FF	FR
9/10	at New England	1	0	1	0	1	0.0	0.0	0/0	0	0	0
9/20	SAN FRANCISCO	1	0	0	1	1	0.0	0.0	0/0	0	0	0
9/27	at St. Louis						NACTIVE					
10/1	BALTIMORE						NACTIVE					
10/12	at San Diego						NACTIVE					
10/18	ARIZONA	1	0	0	0	0	0.0	0.0	0/0	0	0	0
10/25	at Kansas City	1	0	0	1	1	0.0	0.0	0/0	0	0	0
11/1	CINCINNATI	1	0	2	0	2	0.0	0.0	0/0	0	0	0
11/8	OAKLAND	1	0	0	0	0	0.0	0.0	0/0	0	0	0
11/15	CLEVELAND	1	0	0	1	1	0.0	0.0	0/0	0	0	0
11/29	at Seattle						NOT PLA					
12/6	INDIANAPOLIS	1	0	0	0	0	0.0	0.0	0/0	0	0	0
12/13	at Cincinnati	1	0	1	1	2	0.5	3.0	0/0	0	0	0
12/20	DENVER	1	0	0	0	0	0.0	0.0	0/0	0	0	0
12/27	at Baltimore	1	0	0	0	0	0.0	0.0	0/0	0	0	0
1/3	at Cleveland	1	0	0	0	0	0.0	0.0	0/0	0	0	0
SEASON TO		12	0	4	4	8	0.5	3.0	0/0	0	0	0
NFL TOTAL	.S	21	0	5	5	10	0.5	3.0	0/0	0	0	0
POSTSEAS	ON											
1/9	at Cincinnati	1	0	0	0	0	0.0	0.0	0/0	0	0	0
1/17	at Denver	1	0	0	0	0	0.0	0.0	0/0	0	0	0
POSTSEAS	ON TOTALS	2	0	0	0	0	0.0	0.0	0/0	0	0	0
						MCCIII	I EDS' C	ADEED	TOTALS			
						INICCOL		EASON				
Year	Team	GP	GS	Т	ΑT	TOT	Sacks	Yds	Int/Yds	PD	FF	FR
2015	Pittsburgh	2	0	0	0	0	0.0	0.0	0/0	0	0	0
NFL TOTAL	.S	3	0	0	1	1	0.0	0.0	0/0	0	0	0

90 STEVE MCLENDON

• 11/1 vs. Cincinnati: Recorded his first sack of the season, bringing down QB Andy Dalton for a loss of nine yards.

MCLENDON'S GAME-BY-GAME STATISTICS												
Date	Opponent	GP	GS	T	ΑT	TOT	Sacks	Yds	Int/Yds	PD	FF	FR
9/10	at New England	1	1	1	1	2	0.0	0.0	0/0	0	0	0
9/20	SAN FRANCISCO) 1	1	1	0	1	0.0	0.0	0/0	0	0	0
9/27	at St. Louis	1	1	2	0	2	0.0	0.0	0/0	0	0	0
10/1	BALTIMORE	1	1	0	0	0	0.0	0.0	0/0	0	0	0
10/12	at San Diego	1	0	0	0	0	0.0	0.0	0/0	0	0	0
10/18	ARIZONA	1	0	0	0	0	0.0	0.0	0/0	0	0	0
10/25	at Kansas City	1	1	1	0	1	0.0	0.0	0/0	0	0	0
11/1	CINCINNATI	1	1	2	0	2	1.0	9.0	0/0	0	0	0
11/8	OAKLAND	1	0	0	0	0	0.0	0.0	0/0	0	0	0
11/15	CLEVELAND	1	1	1	0	1	0.0	0.0	0/0	0	0	0
11/29	at Seattle	1	0	1	1	2	0.0	0.0	0/0	1	0	0
12/6	INDIANAPOLIS	1	0	0	0	0	0.0	0.0	0/0	0	0	0
12/13	at Cincinnati	1	1	0	0	0	0.0	0.0	0/0	0	0	0
12/20	DENVER	1	0	1	0	1	0.0	0.0	0/0	0	0	0
12/27	at Baltimore	1	1	0	1	1	0.0	0.0	0/0	0	0	0
1/3	at Cleveland	1	0	1	0	1	0.0	0.0	0/0	0	0	0
	N TOTALS	16 79	9 31	11 53	3 23	14	1.0	9.0	0/0	1 2	0 2	0
NFL TO	IALS	19	31	53	23	76	5.0	29.0	0/0	2	2	1
POSTSE	ASON											
1/9	at Cincinnati	1	1	1	0	1	0.0	0.0	0/0	0	0	0
1/17	at Denver	1	0	3	0	3	0.0	0.0	0/0	0	0	0
POSTSE	ASON TOTALS	2	1	4	0	4	0.0	0.0	0/0	0	0	0
						MCLEN			TOTALS			
V	T	OD.	00	-	A T	TOT		SEASON	="	DD.		- FB
Year	Team	GP 2	GS	Ţ	ΑT	TOT	Sacks 0.0	Yds 0.0	Int/Yds 0/0	PD	FF ^	FR
2015 NFL TO	Pittsburgh	4	1	<u>4</u> 8	0 1	<u>4</u> 9	0.0	0.0	0/0	<u>0</u>	0	<u>0</u>
NFL IU	IALO	4	1	ŏ	1	9	0.0	0.0	0/0	U	U	U

2015 Steelers Updated Bios



83 HEATH MILLER

Had his 110 consecutive games played with at least one reception streak (includes postseason) snapped 10/25 at Kansas City...recorded at least one reception in 103 consecutive regular-season games, a streak that was snapped 10/25 at Kansas City...is only the second player in team history to record at least one reception in 100 straight regular-season games (Hines Ward)...is just the second player to record at least 550 receptions as a Steeler and the sixth tight end in NFL history to record 550 receptions during the regular season...has recorded at least 60 receptions in two straight seasons and for the fourth time in his NFL career...has recorded at least 500 receiving yards in nine straight seasons, joining Ward as the only players to have such a streak...inactive due to a rib injury 12/6 vs. Indianapolis.

- 9/10 at New England: Totaled eight receptions for 84 yards...moved into second place on the team's all-time receptions list...moved into sixth place on the team's all-time scrimmage yards list.
- 9/20 vs. San Francisco: Caught a two-yard touchdown, his 44th career touchdown reception, which is the fourth-most in team history.
- 11/1 vs. Cincinnati: Led the team in receptions (10) and receiving yards (105)...tied his single-game career-high with 10 receptions...marked his fourth career 100-yard game...joined Ozzie Newsome and Todd Heap as the third tight end in NFL history to record at least 60 receptions vs. Cincinnati...has now recorded the third-most receiving yards by a tight end in NFL history vs. Cincinnati.
- 11/8 vs. Oakland: Broke a tie with Steve Jordan for sole possession of ninth place on the NFL's all-time receiving yardage list by a tight end.
- 11/29 at Seattle: Caught five passes in the first quarter, the second-most in an opening quarter of a game in his career (six, 10/30/11 vs. New England)...left the game in the second quarter due to injured ribs and did not return.
- 12/13 at Cincinnati: Tied his career high with 10 receptions...became the fourth player in team history with at least three games with 10 or more receptions...recorded a career-best eight receptions in the first half...has now recorded at least 40 receptions in nine straight seasons...totaled 66 receiving yards, his 53rd career game with at least 50 receiving yards...is the third tight end in NFL history to record 70 receptions against Cincinnati, and his 78 career receptions against the Bengals are the second-most receptions by a tight end against the Bengals in NFL history...became the third tight end in NFL history to total 700 receiving yards against the Bengals.
- 1/3 at Cleveland: Caught a two-yard touchdown, his second touchdown of the season and 45th of his career.
- AFC Wild Card Game 1/17 at Denver: With one reception, has now caught a pass in 11 straight postseason games...passed Lynn Swann for the fourth-most postseason receptions in team history...is tied for the fourth-most receiving yards in team postseason history (587).

	N	IILLER	'S GAM	E-BY-G	SAME ST	ATISTIC	CS	
Date	Opponent	GP	GS	Rec	Yds	Avg	Lg	TD
9/10	at New England	1	1	8	84	10.5	18	0
9/20	SAN FRANCISCO	1	1	2	15	7.5	13	1
9/27	at St. Louis	1	1	2	17	8.5	9	0
10/1	BALTIMORE	1	1	1	1	1.0	1	0
10/12	at San Diego	1	1	3	46	15.3	26	0
10/18	ARIZONA	1	1	1	5	5.0	5	0
10/25	at Kansas City	1	1	0	0	0.0	0	0
11/1	CINCINNATI	1	1	10	105	10.5	25	0
11/8	OAKLAND	1	1	3	32	10.7	22	0
11/15	CLEVELAND	1	1	4	40	10.0	27	0
11/29	at Seattle	1	1	5	45	9.0	17	0
12/6	INDIANAPOLIS			IN	IACTIVE			
12/13	at Cincinnati	1	1	10	66	6.6	13	0
12/20	DENVER	1	1	3	12	4.0	5	0
12/27	at Baltimore	1	1	5	49	9.8	20	0
1/3	at Cleveland	1	1	3	18	6.0	11	1
SEASON TO	TALS	15	15	60	535	8.9	27	2
NFL TOTALS	8	168	167	592	6,569	11.1	87t	45

Career Special Teams Tackles (2): 1 in '08 and 1 in '14.

POSTSE	ASON							
1/9	at Cincinnati	1	1	2	9	4.5	5	0
1/17	at Denver	1	1	1	5	5.0	5	0
POSTSE	ASON TOTALS	2	2	3	14	4.7	5	0

MILLER'S CAREER TOTALS POSTSEASON GP GS Year Team Rec Yds Avg TD **Pittsburgh** 2015 14 **NFL TOTALS** 15 15 49 587 12.0





23 MIKE MITCHELL

Has played in 46 straight games, the sixth-longest active games played strea in the NFL for free safeties.

- 9/10 at New England: Forced a fumble in the second half.
- 10/18 vs. Arizona: Picked off his first pass as a Steeler late in the fourth quarter in the end zone...recovered his first fumble as a Steeler.
- 11/1 vs. Cincinnati: Played in his 100th career game...picked off QB Andy Dalton in the fourth quarter...left the game in the fourth quarter to go through the NFL Concussion Protocol and did not return.
- 11/8 vs. Oakland: Forced his second fumble of the season...matched a single-season career high in forced fumbles (2013-14).
- 11/15 vs. Cleveland: Picked off QB Johnny Manziel in the fourth quarter.
- 11/29 at Seattle: Led the team with a season-best eight tackles.
- 12/20 vs. Denver: Recovered a fumble that was forced by Will Allen...marked his second fumble recovery of the season, tying a single-season career high.

		MITCHELL'S GAME-BY-GAME STATISTICS										
Date	Opponent	GP	GS	T	ΑT	TOT	Sacks	Yds	Int/Yds	PD	FF	FR
9/10	at New England	1	1	3	1	4	0.0	0.0	0/0	0	1	0
9/20	SAN FRANCISCO	1	1	4	1	5	0.0	0.0	0/0	1	0	0
9/27	at St. Louis	1	1	4	1	5	0.0	0.0	0/0	0	0	0
10/1	BALTIMORE	1	1	3	2	5	0.0	0.0	0/0	1	0	0
10/12	at San Diego	1	1	7	0	7	0.0	0.0	0/0	0	0	0
10/18	ARIZONA	1	1	2	0	2	0.0	0.0	1/0	1	0	1
10/25	at Kansas City	1	1	6	0	6	0.0	0.0	0/0	0	0	0
11/1	CINCINNATI	1	1	3	2	5	0.0	0.0	1/7	2	0	0
11/8	OAKLAND	1	1	2	2	4	0.0	0.0	0/0	0	1	0
11/15	CLEVELAND	1	1	5	0	5	0.0	0.0	1/9	2	0	0
11/29	at Seattle	1	1	6	2	8	0.0	0.0	0/0	0	0	0
12/6	INDIANAPOLIS	1	1	2	1	3	0.0	0.0	0/0	0	0	0
12/13	at Cincinnati	1	1	1	4	5	0.0	0.0	0/0	0	0	0
12/20	DENVER	1	1	5	1	6	0.0	0.0	0/0	1	0	1
12/27	at Baltimore	1	1	2	3	5	0.0	0.0	0/0	0	0	0
1/3	at Cleveland	1	1	3	2	5	0.0	0.0	0/0	1	0	0
SEASON TO	OTALS	16	16	58	22	80	0.0	0.0	3/16	9	2	2
STEELERS	TOTALS	32	32	113	37	150	0.0	0.0	3/16	12	4	2
NFL TOTAL	.S	108	55	267	103	370	7.0	51.5	9/79	24	7	5

Career Special Teams Tackles (19): 3 in '09, 5 in '10, 3 in '11 and 8 in '12.

Additional Statistics: Recovered a fumble on special teams 9/20/09 at Kansas City.

POSTSE	EASON											
1/9	at Cincinnati	1	1	2	0	2	0.0	0.0	0/0	0	0	0
1/17	at Denver	1	1	1	3	4	0.0	0.0	0/0	1	0	0
POSTSE	A SON TOTALS	2	2	3	3	6	0.0	0.0	0/0	1	Λ	Λ

			MITCHELL'S CAREER TOTALS POSTSEASON										
Year	Team	GP	GS	Т	ΑT	TOT	Sacks	Yds	Int/Yds	PD	FF	FR	
2015	Pittsburgh	2	2	3	3	6	0.0	0.0	0/0	1	0	0	
STEEL	ERS TOTALS	3	3	5	6	11	0.0	0.0	0/0	1	0	0	
NFL TOTALS 4				7	9	16	0.0	0.0	0/0	2	0	0	





55 ARTHUR MOATS

Matched his single-season career high with four sacks...recorded a single-season career-high with two fumble recoveries...added one postseason special teams tackle 1/9 at Cincinnati.

- 9/20 vs. San Francisco: Recorded a half-sack.
- 9/27 at St. Louis: Sacked QB Nick Foles for an eight-yard loss...marked the third time he recorded at least 0.5 sacks in back-to-back games in his career and first time as a Steeler.
- 11/15 vs. Cleveland: Split a sack with LB Jarvis Jones...recovered a fumble on Cleveland's first play of the game.
- 12/6 vs. Indianapolis: Sacked QB Charlie Whitehurst for an eight-yard loss...added his first career pass breakup.
- 1/3 at Cleveland: Recorded one sack and one fumble recovery.
- AFC Divisional Playoff 1/17 at Denver: Left the game in the first quarter due to a pectoral injury and did not return.

		MOATS' GAME-BY-GAME STATISTICS										
Date	Opponent	GP	GS	T	ΑT	TOT	Sacks	Yds	Int/Yds	PD	FF	FR
9/10	at New England	1	1	0	0	0	0.0	0.0	0/0	0	0	0
9/20	SAN FRANCISCO	1	1	2	1	3	0.5	3.0	0/0	0	0	0
9/27	at St. Louis	1	1	1	1	2	1.0	8.0	0/0	0	0	0
10/1	BALTIMORE	1	1	1	1	2	0.0	0.0	0/0	0	0	0
10/12	at San Diego	1	1	1	0	1	0.0	0.0	0/0	0	0	0
10/18	ARIZONA	1	1	2	0	2	0.0	0.0	0/0	0	0	0
10/25	at Kansas City	1	1	3	1	4	0.0	0.0	0/0	0	0	0
11/1	CINCINNATI	1	1	2	1	3	0.0	0.0	0/0	0	0	0
11/8	OAKLAND	1	1	0	0	0	0.0	0.0	0/0	0	0	0
11/15	CLEVELAND	1	1	1	1	2	0.5	3.5	0/0	0	0	1
11/29	at Seattle	1	0	2	2	4	0.0	0.0	0/0	0	0	0
12/6	INDIANAPOLIS	1	0	2	1	3	1.0	8.0	0/0	1	0	0
12/13	at Cincinnati	1	0	0	0	0	0.0	0.0	0/0	0	0	0
12/20	DENVER	1	1	1	0	1	0.0	0.0	0/0	1	0	0
12/27	at Baltimore	1	0	0	2	2	0.0	0.0	0/0	0	0	0
1/3	at Cleveland	1	0	6	0	6	1.0	9.0	0/0	0	0	1
SEASON	TOTALS	16	11	24	11	35	4.0	31.5	0/0	2	0	2
STEELER	S TOTALS	32	20	41	17	58	8.0	51.5	0/0	2	2	3
NFL TOTA	ALS	91	40	99	68	167	13.0	84.0	0/0	2	4	4

Career Special Teams Tackles (32): 10 in '10, 9 in '11, 7 in '12 and 6 in '13.

PU313E	ASUN											
1/9	at Cincinnati	1	0	2	2	4	0.0	0.0	0/0	0	0	0
1/17	at Denver	1	0	0	0	0	0.0	0.0	0/0	0	0	0
POSTSE	ASON TOTALS	2	0	2	2	4	0.0	0.0	0/0	0	0	0

			POSTSEASON									
Year	Team	GP	GS	T	ΑT	TOT	Sacks	Yds	Int/Yds	PD	FF	FR
2015	Pittsburgh	2	0	2	2	4	0.0	0.0	0/0	0	0	0
NFL TOTALS 3 (2	3	5	0.0	0.0	0/0	0	0	0

Postseason Special Teams Tackles (1): 1 in '15.

45 ROOSEVELT NIX

DOCTOFACON

Placed on the team's Reserve/Injured List due to a right foot injury on December 28, 2015...recorded eight special teams tackles (two, 11/8 vs. Oakland, and one, 9/10 at New England, 9/20 vs. San Francisco, 10/12 at San Diego, 10/18 vs. Arizona, 11/1 vs. Cincinnati and 11/15 vs. Cleveland)...placed on the team's Reserve/Injured List due to a right foot injury on December 28, 2015.

MOATS' CAREER TOTALS

- 9/10 at New England: Made his NFL debut, seeing action on special teams.
- 11/1 vs. Cincinnati: Started his first career game.
- 11/8 vs. Oakland: Forced his first career fumble on special teams that was recovered by LB Anthony Chickillo...the Steelers scored on the ensuing drive to take a 35-21 lead.
- 11/15 vs. Cleveland: Caught his first career pass for 10 yards.
- 12/27 at Baltimore: Left the game in the third quarter due to a right foot injury and did not return.





NIX'S GAME-BY-GAME STATISTICS

RUSHING RECEIVING													
Date	Opponent	GP	GS	Att	Yds	Avg	Lg	TD	No	Yds	Avg	Lg	TD
9/10	at New England	1	0	0	0	0.0	Ō	0	0	0	0.0	Ō	0
9/20	SAN FRANCISCO	1	0	0	0	0.0	0	0	0	0	0.0	0	0
9/27	at St. Louis	1	0	0	0	0.0	0	0	0	0	0.0	0	0
10/1	BALTIMORE	1	0	0	0	0.0	0	0	0	0	0.0	0	0
10/12	at San Diego	1	0	0	0	0.0	0	0	0	0	0.0	0	0
10/18	ARIZONA	1	0	0	0	0.0	0	0	0	0	0.0	0	0
10/25	at Kansas City	1	0	0	0	0.0	0	0	0	0	0.0	0	0
11/1	CINCINNATI	1	1	0	0	0.0	0	0	0	0	0.0	0	0
11/8	OAKLAND	1	0	0	0	0.0	0	0	0	0	0.0	0	0
11/15	CLEVELAND	1	1	0	0	0.0	0	0	1	10	10.0	10	0
11/29	at Seattle	1	0	0	0	0.0	0	0	1	6	6.0	6	0
12/6	INDIANAPOLIS	1	1	0	0	0.0	0	0	0	0	0.0	0	0
12/13	at Cincinnati	1	0	0	0	0.0	0	0	0	0	0.0	0	0
12/20	DENVER	1	0	0	0	0.0	0	0	0	0	0.0	0	0
12/27	at Baltimore	1	0	0	0	0.0	0	0	0	0	0.0	0	0
1/3	at Cleveland					RE	SERVE/I	NJURED LIS	T				
SEASON	TOTALS	15	3	0	0	0.0	0	0	2	16	16.0	10	0

Career Special Teams Tackles (8): 8 in '15.

Additional Statistics: Forced his first career fumble on special teams 11/8 vs. Oakland.

NIX'S GAME-BY-GAME STATISTICS POSTSEASON

			Rl	JSHING					R	ECEIVIN	IG		
Date	Team	GP	GS	Att	Yds	Avg	Lg	TD	No	Yds	Avg	Lg	TD
2015	Pittsburgh					RE	SERVE/I	NJURED LIST					
NFL TOT	ALS	0	0	0	0	0.0	0	0	0	0	0.0	0	0

53 MAURKICE POUNCEY

Placed on the team's Reserve/Injured; Designated For Return List on September 6, 2015.

POUNCEY'S CAREER TOTALS

Year Team GP GS

2015 Pittsburgh RESERVE/INJURED; DESIGNATED FOR RETURN

NFL TOTALS 62 62

POUNCEY'S CAREER POSTSEASON TOTALS

Year	ı eam	GP	GS
2015	Pittsburgh	0	0
NFL TOT	ALS	3	3

7 BEN ROETHLISBERGER

Inactive due to a left knee injury 10/1 vs. Baltimore, 10/12 at San Diego, 10/18 vs. Arizona and 10/25 at Kansas City...named offensive team captain...has started the most games at QB in team history (169)...has the most wins in team history (113)...has thrown at least 250 completions in 10 straight seasons to become the eighth quarterback in NFL history to throw at least 250 completions in 10 straight seasons...now has four straight seasons with at least 300 completions, a team record...became the first player in NFL history to record two games with at least 40 completions...became the 16th overall, fifth active and first Steeler to throw for 40,000 yards 11/1 vs. Cincinnati...reached 40,000 passing yards in 163 games, the fifth-fewest games to accomplish that feat...has thrown for at least 3,000 yards in 10 straight seasons to become the sixth player in NFL history to reach 3,000 passing yards in 10 straight seasons...reached 3,500 passing yards for the third straight season, extending his team record...has eclipsed 2,000 passing yards in 12 straight seasons to start his career...has thrown for at least 400 yards in a single game eight time, becoming the sixth NFL quarterback to accomplish that feat since 1960...is the 11th quarterback in NFL history to record 45 career 300-yard games...has thrown at least one touchdown in 38 straight home games that he has played in, the second-longest active streak and fourth-longest streak in NFL history...became the 14th player to throw 270 touchdowns throughout their NFL career...became the 11th player in NFL history to throw at least 150 passing touchdowns at home...has thrown at least 15 touchdowns in each of his first 12 seasons in the league, which are the second-most consecutive seasons to start a career with at least 15 passing touchdowns in five straight seasons, a team record.





- 9/10 at New England: Totaled 351 passing yards, marking his second straight season opener with at least 300 passing yards and the third season opener of his career with at least 300 passing yards...marked his fourth straight 300-yard game against New England.
- 9/20 vs. San Francisco: Threw for 369 yards with three touchdowns for a passer rating of 155.8...has thrown for at least 300 yards in the first two games of a season for the first time in his career...has three straight 300-yard games in the regular season, the fourth such streak of his career...has thrown for at least 300 yards against four straight NFC opponents.
- 9/27 at St. Louis: Completed 20-of-24 passes for 192 yards before leaving the game in the third quarter due to a left knee injury.
- 11/1 vs. Cincinnati: Returned to the starting lineup after missing four games due to a left knee injury...moved into sole possession of 15th place on the NFL's all-time passing touchdowns list...joined Warren Moon as the second quarterback in NFL history to throw at least 30 touchdowns against the Bengals.
- 11/8 vs. Oakland: Threw for 334 yards before leaving the game in the fourth quarter due to a left foot injury...passed Joe Montana for the 14th-most passing yards in NFL history...reached 200 passing yards in the first half for the 24th time in his career...threw for 153 yards in the first quarter, the third-most in an opening quarter in a single game in his career.
- 11/15 vs. Cleveland: Named FedEx Air Player of the Week...did not start the game but entered the game early in the first quarter due to an injury to QB Landry Jones...completed 22-of-33 passes for 379 yards with three touchdowns and one interception...the 379 yards are the most in NFL history for a quarterback that did not start the game...surpassed Kerry Collins for the 13th most passing yards in NFL history.
- 11/29 at Seattle: Totaled 456 passing yards, his eighth career 400-yard game...his 456 yards are a career-high in a regular-season road game and are the third-most in a single-game in his career...his 55 pass attempts are the second-most in a single-game in his career...attempted 19 passes in the first quarter, the second-most attempts in the opening quarter of a game in his career...passed Dave Krieg for sole possession of 14th place for the most passing touchdowns in NFL history...left the game in the fourth quarter to go through NFL Concussion Protocol.
- 12/6 vs. Indianapolis: Named FedEx Air Player of the Week...marked his fourth straight game with at least 300 passing yards, matching a career-long streak and setting a team record...has thrown for at least 350 yards in three straight games, matching a career-long streak...threw at least four touchdowns for the 10th time in his career, extending his franchise record...now has seven regular-season games with at least four touchdown passes and zero interceptions tying Jeff Garcia for the eighth-most such games in the NFL since 1960...threw for at least 200 yards in the first half for the fourth straight game, becoming the first quarterback to accomplish that feat since Dan Fouts in 1981...threw a 68-yard touchdown to WR Martavis Bryant, his 14th career touchdown pass of at least 60 yards, extending his franchise record...has completed a pass of 50 yards or more in four straight games, the first Steeler since Bobby Layne in 1958.
- 12/13 at Cincinnati: Has the most completions (485) and passing yards (5,595) vs. Cincinnati in NFL history.
- 12/20 vs. Denver: Named FedEx Air Player of the Week...totaled 40 completions on 55 attempts...the 40 completions tied a single-game team
 record and the 55 attempts tied for the third-most in a single-game...the 40 completions marked the most in a single game against Denver
 since 1960...has thrown for at least 300 yards in four straight home games, a team record...has thrown for at least 300 yards and two
 touchdowns in four straight home games, a team record, and the longest active streak in the NFL.
- 12/27 at Baltimore: Has the most completions (315) and passing yards (3,845) against the Ravens in NFL history.
- 1/3 at Cleveland: Threw for 349 yards with three touchdowns for a passer rating of 102.7...marked his 45th career 300-yard game and first 300-yard game in Cleveland...became the first quarterback in NFL history to throw for 5,000 yards in their career versus Cleveland...marked his 35th career game during the regular season with at least three touchdown passes...surpassed Bradshaw for the most touchdown passes versus Cleveland in NFL history (35)...registered a passer rating of at least 100.0 for the 70th time in his career (62-7 record as a starter).
- AFC Wild Card Game 1/9 at Cincinnati: Engineered his fourth career postseason fourth quarter/overtime comeback, leading the team on a
 nine-play, 74-yard drive to set up K Chris Boswell's game-winning field goal...threw a 10-yard touchdown to Bryant...joined Bradshaw as the
 team's only two players with at least 3,500 passing yards...left the game in the third quarter due to a right shoulder injury but returned late in
 the fourth quarter.
- AFC Divisional Playoff 1/17 at Denver: Set a single postseason best with 339 passing yards, the third-most in a single postseason game in team history...marked his third career 300-yard game in the postseason, tying Bradshaw for the most in team history...became the first quarterback in team history to record 300 postseason completions...surpassed Bradshaw for the most passing yards in team postseason history.





ROETHLISBERGER'S GAME-BY-GAME STATISTICS

								Yds/					Yds	
Date	Opponent	GP	GS	Att	Cmp	Pct.	Yds	Att	TD	Int	Lg	Sk	Lst	Rtg
9/10	at New England	1	1	38	26	68.4	351	9.2	1	1	43	2	13	95.4
9/20	SAN FRANCISCO	1	1	27	21	77.8	369	13.7	3	0	59	0	0	155.8
9/27	at St. Louis	1	1	24	20	83.3	192	8.0	0	1	20	3	22	82.6
10/1	BALTIMORE						IN	ACTIVE						
10/12	at San Diego						IN	ACTIVE						
10/18	ARIZONA						IN	ACTIVE						
10/25	at Kansas City						IN	ACTIVE						
11/1	CINCINNATI	1	1	45	28	62.2	262	5.8	1	3	25	3	22	57.8
11/8	OAKLAND	1	1	44	24	54.5	334	7.6	2	1	59	1	11	84.8
11/15	CLEVELAND	1	0	33	22	66.7	379	11.5	3	1	64	1	3	123.2
11/29	at Seattle	1	1	55	36	65.5	456	8.3	1	2	69t	2	10	82.1
12/6	INDIANAPOLIS	1	1	39	24	61.5	364	9.3	4	0	68t	0	0	136.4
12/13	at Cincinnati	1	1	39	30	76.9	282	7.2	0	1	31	2	12	85.6
12/20	DENVER	1	1	55	40	72.7	380	6.9	3	2	23t	3	26	94.5
12/27	at Baltimore	1	1	34	24	70.6	220	6.3	0	2	27	3	22	62.7
1/3	at Cleveland	1	1	36	24	66.7	349	9.7	3	2	66	0	0	102.7
SEASON TO	OTALS	12	11	469	319	68.0	3,938	8.4	21	14	69t	20	141	94.5
NFL TOTAL	.S	171	169	5,423	3,476	64.1	42,995	7.9	272	145	95t	439	2,867	94.0

Career Record as a Starter: 113-56 (66.9): 13-0 (100.0) in 2004, 9-3 (75.0) in '05, 7-8 (46.7) in '06, 10-5 (66.7) in '07, 12-4 (75.0) in '08, 9-6 (60.0) in '09, 9-3 (75.0) in '10, 11-4 (73.3) in '11, 7-6 (53.8) in '12, 8-8 (50.0) in '13, 11-5 (68.8) in '14 and 7-4 (63.6) in '15.

ROETHLISBERGER'S C	AREER RUSHING TOTALS
--------------------	----------------------

				r	CEIRL	IODEK	コニス ひ しょ		COORING	JIUIA	LO			
Year	Team	Att	Yds	Avg	Lg	TD								
2015	Pittsburgh	15	29	1.9	13	0								
NFL TO	DTALS	394	1,191	3.0	31	15								
POSTS	EASON													
1/9	at Cincinnati	1	1	31	18	58.1	229	7.4	1	0	60	3	27	92.0
1/17	at Denver	1	1	37	24	64.9	339	9.2	0	0	58	3	28	94.3
SEASC	ON TOTALS	2	2	68	42	61.8	568	8.4	1	0	60	6	55	93.3
					ROI	ETHLIS	BERGER	'S CARE		ALS				
								Yds/					Yds	
Year	Team	GP	GS	Att	Cmp	Pct	Yds	Att	TD	Int	Lg	Sk	Lst	Rtg
2015	Pittsburgh	2	2	68	42	61.8	568	8.4	1	0	60	6	55	93.3
NFL TO	OTALS	17	17	522	321	61.5	4.052	7.8	22	19	65t	47	329	84.6

Career Record as a Starter 11-6 (64.7): 1-1 (.500) in '04, 4-0 (1.000) in '05, 0-1 (.000) in '07, 3-0 (1.000) in '08, 2-1 (.667) in '10, 0-1 (.000) in '11, 0-1 (.000) in '14 and 1-1 (50.0) in '15.

ROETHLISBERGER'S CAREER RUSHING TOTALS POSTSEASON

Year	Team	Att	Yds	Avg	Lg	TD
2015	Pittsburgh	0	0	0.0	Ō	0
NEL TO	PINTO	63	210	3.5	20	- 3

50 RYAN SHAZIER

Inactive Weeks 3-6 due to a right shoulder injury.

- 9/10 at New England: Led the linebackers with seven tackles.
- 9/20 vs. San Francisco: Set a career-high with 15 tackles...added his first career sack, forced fumble and fumble recovery...left the game in the fourth quarter due to a right shoulder injury and did not return.
- 10/25 at Kansas City: Returned to the starting lineup after missing four games due to a right shoulder injury...recorded a half-sack.
- 11/1 vs. Cincinnati: Split a half-sack with LB Jarvis Jones...tied for the team lead with eight tackles.
- 11/8 vs. Oakland: Forced a fumble, his second of the season.
- 11/15 vs. Cleveland: Sacked QB Johnny Manziel in the third quarter.
- 11/29 at Seattle: Left the game in the second quarter due to a concussion and did not return.
- 12/20 vs. Denver: Recorded his first career interception in the fourth quarter.
- 12/27 at Baltimore: Led the team with 13 tackles.
- 1/3 at Cleveland: Split a half-sack with LB Lawrence Timmons.
- AFC Wild Card Game 1/9 at Cincinnati: Led the defense with a single-game playoff high 13 tackles...added his first career postseason forced fumble (finished with two forced fumbles) and his first career postseason fumble recovery.





					SHA	ZIER'S	GAME-B	Y-GAME	STATIS	гics		
Date	Opponent	GP	GS	Т	AT	TOT	Sacks	Yds	Int/Yds	PD	FF	FR
9/10	at New England	1	1	5	2	7	0.0	0.0	0/0	0	0	0
9/20	SAN FRANCISCO	1	1	11	4	15	1.0	17.0	0/0	0	1	1
9/27	at St. Louis					ll ll	NACTIVE					
10/1	BALTIMORE					ll.	NACTIVE					
10/12	at San Diego						NACTIVE					
10/18	ARIZONA						NACTIVE					
10/25	at Kansas City	1	1	3	1	4	0.5	3.5	0/0	0	0	0
11/1	CINCINNATI	1	1	6	2	8	0.5	2.0	0/0	0	0	0
11/8	OAKLAND	1	1	6	1	7	0.0	0.0	0/0	0	1	0
11/15	CLEVELAND	1	1	5	1	6	1.0	9.0	0/0	0	0	0
11/29	at Seattle	1	1	0	1	1	0.0	0.0	0/0	0	0	0
12/6	INDIANAPOLIS	1	1	4	2	6	0.0	0.0	0/0	0	0	0
12/13	at Cincinnati	1	1	3	4	7	0.0	0.0	0/0	1	0	0
12/20	DENVER	1	1	3	3	6	0.0	0.0	1/0	3	0	0
12/27	at Baltimore	1	1	5	8	13	0.0	0.0	0/0	0	0	0
1/3	at Cleveland	1	1	3	4	7	0.5	3.0	0/0	0	0	0
SEASON T		12	12	54	33	87	3.5	34.5	1/0	4	2	1
NFL TOTAL	LS	21	17	77	43	120	3.5	34.5	1/0	5	2	1
Career Spe	cial Teams Tackles	(1): 1 i	n '14.									
POSTSEAS	SON											
1/9	at Cincinnati	1	1	9	4	13	0.0	0.0	0/0	2	2	1
1/17	at Denver	1	1	6	1	7	0.0	0.0	0/0	0	0	0
POSTSEAS	SON TOTALS	2	2	15	5	20	0.0	0.0	0/0	2	2	1
						SHAZ	IER'S CA	REER 1				
Year	Team	GP	GS	Т	ΑT	TOT	Sacks	Yds	Int/Yds	PD	FF	FR
2015	Pittsburgh	2	2	15	5	20	0.0	0.0	0/0	2	2	<u>1</u>
NFL TOTAL	LS	3	2	18	5	23	0.0	0.0	0/0	2	2	1

Career Postseason Special Teams Tackles (1): 1 in '14.





89 MATT SPAETH

Inactive due to a hand injury 10/1 vs. Baltimore...inactive due to a knee injury 11/8 vs. Oakland and 11/15 vs. Cleveland.

	SPAETH'S GAME-BY-GAME STATISTICS												
	Date	Opponent	GP	GS	Rec	Yds	Avg	Lg	TD				
	9/10	at New England	1	1	0	0	0.0	Ō	0				
	9/20	SAN FRANCISCO	1	1	0	0	0.0	0	0				
	9/27	at St. Louis	1	0	0	0	0.0	0	0				
	10/1	BALTIMORE		INACTIVE									
	10/12	at San Diego	1	1	0	0	0.0	0	0				
	10/18	ARIZONA	1	0	0	0	0.0	0	0				
	10/25	at Kansas City	1	0	0	0	0.0	0	0				
	11/1	CINCINNATI	1	1	1	4	4.0	4	0				
	11/8	OAKLAND			IN	ACTIVE							
	11/15	CLEVELAND			IN	ACTIVE							
	11/29	at Seattle	1	1	1	6	6.0	6	0				
	12/6	INDIANAPOLIS	1	1	0	0	0.0	0	0				
	12/13	at Cincinnati	1	0	0	0	0.0	0	0				
	12/20	DENVER	1	1	0	0	0.0	0	0				
	12/27	at Baltimore	1	0	0	0	0.0	0	0				
	1/3	at Cleveland	1	0	0	0	0.0	0	0				
	SEASON TO	TALS	13	7	2	10	5.0	6	0				
	STEELERS '	TOTALS	92	57	42	342	8.1	33t	7				
NFL TOTALS 123 73 55 420 7.6 33t								10					

Career Special Teams Tackles (3): 1 in '08, 1 in '10 and 1 in '14.

POSTSE	POSTSEASON												
1/9	at Cincinnati	1	0	0	0	0.0	0	0					
1/17	at Denver	1	1	1	1	1.0	1	0					
POSTSE	EASON TOTALS	2	1	1	1	1.0	1	0					

SPAETH'S CAREER TOTALS POSTSEASON

Year	Team	GP	GS	Rec	Yds	Avg	Lg	TD
2015	Pittsburgh	2	1	1	1	1.0	1	0
NFL TO	TALS	10	8	4	23	5.8	9	0

Additional Statistics: Recovered one fumble on special teams 11/15/09 vs. Cincinnati and one 1/1/12 at Minnesota.

51 SEAN SPENCE

Recorded three special teams tackles (one, 9/20 vs. San Francisco, 10/25 at Kansas City and 11/1 vs. Cincinnati)...inactive due to a hamstring injury 12/6 vs. Indianapolis.

- 9/10 at New England: Left the game in the third quarter due to a right hamstring injury and did not return.
- 10/1 vs. Baltimore: Recorded his second career sack.
- 11/29 at Seattle: Left the game in the fourth quarter due to a hamstring injury and did not return.

		SPENCE'S GAME-BY-GAME STATISTICS										
Date	Opponent	GP	GS	T	ΑT	TOT	Sacks	Yds	Int/Yds	PD	FF	FR
9/10	at New England	1	0	0	0	0	0.0	0.0	0/0	0	0	0
9/20	SAN FRANCISCO	1	0	0	1	1	0.0	0.0	0/0	0	0	0
9/27	at St. Louis	1	1	2	3	5	0.0	0.0	0/0	0	0	0
10/1	BALTIMORE	1	1	4	3	7	1.0	6.0	0/0	0	0	0
10/12	at San Diego	1	1	8	0	8	0.0	0.0	0/0	0	0	0
10/18	ARIZONA	1	1	4	0	4	0.0	0.0	0/0	0	0	0
10/25	at Kansas City	1	0	0	0	0	0.0	0.0	0/0	0	0	0
11/1	CINCINNATI	1	0	0	0	0	0.0	0.0	0/0	0	0	0
11/8	OAKLAND	1	0	0	0	0	0.0	0.0	0/0	0	0	0
11/15	CLEVELAND	1	0	4	0	4	0.0	0.0	0/0	0	0	0
11/29	at Seattle	1	0	2	0	2	0.0	0.0	0/0	0	0	0
12/6	INDIANAPOLIS					II.	NACTIVE					
12/13	at Cincinnati	1	0	0	0	0	0.0	0.0	0/0	0	0	0
12/20	DENVER	1	0	1	0	1	0.0	0.0	0/0	0	0	0
12/27	at Baltimore	1	0	1	0	1	0.0	0.0	0/0	0	0	0
1/3	at Cleveland	1	0	1	0	1	0.0	0.0	0/0	0	0	0
SEASON	TOTALS	15	4	27	7	34	1.0	6.0	0/0	0	0	0
NFL TOTA	LS	31	13	54	26	80	2.0	13.0	0/0	1	0	1

Career Special Teams Tackles (6): 3 in '14 and 3 in '15.





POSTSE	POSTSEASON												
1/9	at Cincinnati	1	0	0	0	0	0.0	0.0	0/0	0	0	0	
1/17	at Denver	1	0	0	0	0	0.0	0.0	0/0	0	0	0	
POSTSE	EASON TOTALS	2	0	0	0	0	0.0	0.0	0/0	0	0	0	

SPENCE'S CAREER TOTALS POSTSEASON

Year	Team	GP	GS	T	ΑT	TOT	Sacks	Yds	Int/Yds	PD	FF	FR		
2015	Pittsburgh	2	0	0	0	0	0.0	0.0	0/0	0	0	0		
NFL TO	TALS	3	1	1	1	2	1.0	13.0	0/0	0	1	0		

79 BYRON STINGILY

Signed with the Steelers on October 19, 2015...inactive 10/25 at Kanas City, 11/1 vs. Cincinnati, 11/8 vs. Oakland, 11/15 vs. Cleveland, 11/29 at Seattle, 12/6 vs. Indianapolis, 12/13 at Cincinnati, 12/20 vs. Denver, 12/27 at Baltimore and 1/3 at Cleveland during the regular season, and inactive during the postseason 1/9 at Cincinnati and 1/17 at Denver.

STINGILY'S CAREER TOTALS

Year	Team	GP	GS
2015	Pittsburgh	0	0
NFL TOT	ALS	20	9

STINGILY'S CAREER POSTSEASON TOTALS

Year	Team	GP	GS
2015	Pittsburgh	0	0
NEL TOT	ALS	0	

93 CAM THOMAS

- 10/25 at Kansas City: Started at DE in place of injured DE Stephon Tuitt...recorded a season-high four tackles.
- AFC Wild Card Game 1/9 at Cincinnati:

		THOMAS' GAME-BY-GAME STATISTICS												
Date	Opponent	GP	GS	Т	ΑT	TOT	Sacks	Yds	Int/Yds	PD	FF	FR		
9/10	at New England	1	0	1	0	1	0.0	0.0	0/0	0	0	0		
9/20	SAN FRANCISCO	1	0	0	1	1	0.0	0.0	0/0	0	0	0		
9/27	at St. Louis	1	0	0	0	0	0.0	0.0	0/0	0	0	0		
10/1	BALTIMORE	1	0	2	0	2	0.0	0.0	0/0	0	0	0		
10/12	at San Diego	1	0	0	0	0	0.0	0.0	0/0	0	0	0		
10/18	ARIZONA	1	0	0	0	0	0.0	0.0	0/0	0	0	0		
10/25	at Kansas City	1	1	4	0	4	0.0	0.0	0/0	0	0	0		
11/1	CINCINNATI	1	0	0	0	0	0.0	0.0	0/0	0	0	0		
11/8	OAKLAND	1	0	0	0	0	0.0	0.0	0/0	0	0	0		
11/15	CLEVELAND	1	0	1	0	1	0.0	0.0	0/0	0	0	0		
11/29	at Seattle	1	0	0	0	0	0.0	0.0	0/0	0	0	0		
12/6	INDIANAPOLIS	1	0	1	0	1	0.0	0.0	0/0	0	0	0		
12/13	at Cincinnati	1	0	0	0	0	0.0	0.0	0/0	0	0	0		
12/20	DENVER	1	0	0	0	0	0.0	0.0	0/0	0	0	0		
12/27	at Baltimore	1	0	1	0	1	0.0	0.0	0/0	0	0	0		
1/3	at Cleveland	1	0	0	0	0	0.0	0.0	0/0	0	0	0		
	N TOTALS	16	1	10	1	11	0.0	0.0	0/0	0	0	0		
	RS TOTALS	32	10	25	5	30	0.5	0.5	0/0	0	0	0		
NFL TO	TALS	86	25	84	36	120	6.5	48.5	1/0	4	0	0		
POSTSE	ASON													
1/9	at Cincinnati	1	0	1	1	2	0.0	0.0	0/0	0	0	1		
1/17	at Denver	1	0	0	0	0	0.0	0.0	0/0	0	0	0		
POSTSE	ASON TOTALS	2	0	1	1	2	0.0	0.0	0/0	0	0	1		
		THOMAS' CAREER TOTALS												
		POSTSEASON												
Year	Team	GP	GS	T	ΑT	TOT	Sacks	Yds	Int/Yds	PD	FF	FR		
2015	Pittsburgh	2	0	1	1	2	0.0	0.0	0/0	0	0	1		
	RS TOTALS	3	0	1	2	3	0.0	0.0	0/0	0	0	1		
NFL TO	ΓALS	5	1	4	2	6	1.0	3.0	0/0	0	0	1		





29 SHAMARKO THOMAS

Recorded 10 special teams tackles in the regular season (two, 11/8 vs. Oakland and 1/3 at Cleveland, and one, 9/27 at St. Louis, 10/12 at San Diego, 10/18 vs. Arizona, 12/13 at Cincinnati, 12/20 vs. Denver and 12/27 at Baltimore) and two in the postseason 1/17 at Denver...inactive due to a knee injury 11/15 vs. Cleveland.

 10/12 at San Diego: Saw action at safety in place of the injured Will Allen...recorded his first career fumble recovery on defense on a fumble forced by LB Jarvis Jones.

		THOMAS' GAME-BY-GAME STATISTICS											
Date	Opponent	GP	GS	T	ΑT	TOT	Sacks	Yds	Int/Yds	PD	FF	FR	
9/10	at New England	1	0	0	1	1	0.0	0.0	0/0	0	0	0	
9/20	SAN FRANCISCO	1	0	0	0	0	0.0	0.0	0/0	0	0	0	
9/27	at St. Louis	1	0	0	0	0	0.0	0.0	0/0	0	0	0	
10/1	BALTIMORE	1	0	0	0	0	0.0	0.0	0/0	0	0	0	
10/12	at San Diego	1	0	0	0	0	0.0	0.0	0/0	0	0	1	
10/18	ARIZONA	1	0	0	0	0	0.0	0.0	0/0	0	0	0	
10/25	at Kansas City	1	0	0	0	0	0.0	0.0	0/0	0	0	0	
11/1	CINCINNATI	1	0	1	0	1	0.0	0.0	0/0	0	0	0	
11/8	OAKLAND	1	0	0	0	0	0.0	0.0	0/0	0	0	0	
11/15	CLEVELAND					ll ll	NACTIVE						
11/29	at Seattle	1	0	0	0	0	0.0	0.0	0/0	0	0	0	
12/6	INDIANAPOLIS	1	0	0	0	0	0.0	0.0	0/0	0	0	0	
12/13	at Cincinnati	1	0	0	0	0	0.0	0.0	0/0	0	0	0	
12/20	DENVER	1	0	0	0	0	0.0	0.0	0/0	0	0	0	
12/27	at Baltimore	1	0	0	0	0	0.0	0.0	0/0	0	0	0	
1/3	at Cleveland	1	0	0	0	0	0.0	0.0	0/0	0	0	0	
							0.0	0.0	0/0	0	0	1	
NFL TOTALS 40 2 17 7 24 0.0 0.0 0/0 0 0									0	1			

Career Special Teams Tackles (22): 7 in '13, 5 in '14 and 10 in '15.

Additional Statistics: Forced his first career fumble on special teams 9/21 at Carolina.

POSTSE	EASON											
1/9	at Cincinnati	1	0	0	0	0	0.0	0.0	0/0	0	0	0
1/17	at Denver	1	0	0	0	0	0.0	0.0	0/0	0	0	0
POSTSE	EASON TOTALS	2	0	0	0	0	0.0	0.0	0/0	0	0	0
						ТНО	MAS' CA					
Year	Toom	GP	GS	т	ΑT	тот	Sacks	SEASON Yds	Int/Yds	PD	FF	FR
2015	Team	GP 2	00	1	ΑI	101				Pυ	ΓΓ 0	FK.
	Pittsburgh TALO						0.0	0.0	0/0			
NFL TO	IALS	3	0	0	0	0	0.0	0.0	0/0	0	U	0

Career Postseason Special Teams Tackles (3): 3 in '14.

Additional Statistics: Blocked a punt in the AFC Wild Card Game 1/3 vs. Baltimore.

94 LAWRENCE TIMMONS

Has started 85 straight games during the regular season, the longest active streak on the team and fifth-longest among NFL linebackers...has played in 104 consecutive regular-season games, the fourth-longest active streak among NFL linebackers...became the fourth Steelers' linebacker to record 30.0 sacks and 10 interceptions since sacks became an official statistic in 1982...is the ninth Steelers' linebacker since 1970 to record 10 career interceptions.

- 10/1 vs. Baltimore: Recorded his first sack of the season...led the defense with 11 tackles.
- 10/18 vs. Arizona: Started his 100th career game.
- 10/25 at Kansas City: Led the defense with 10 tackles...added a half-sack.
- 11/1 vs. Cincinnati: Recovered a blocked kick by DE Cameron Heyward in the fourth quarter.
- 11/15 vs. Cleveland: Recorded a sack on QB Johnny Manziel.
- 12/20 vs. Denver: Sacked QB Brock Osweiler...moved into 10th place on the team's all-time sack list since sacks became an official statistic in 1982
- 1/3 at Cleveland: Totaled 1.5 sacks and one forced fumble...moved into ninth place on the team's all-time sacks list since sacks became an official statistic in 1982...totaled 10 tackles, his 39th career game with at least 10 tackles during the regular season.





	TIMMONS' GAME-BY-GAME STATISTICS													
Date	Opponent	GP	GS	Т	AT	TOT	Sacks	Yds	Int/Yds	PD	FF	FR		
9/10	at New England	1	1	2	1	3	0.0	0.0	0/0	1	0	0		
9/20	SAN FRANCISCO	1	1	6	3	9	0.0	0.0	0/0	1	0	0		
9/27	at St. Louis	1	1	2	5	7	0.0	0.0	0/0	0	0	0		
10/1	BALTIMORE	1	1	10	1	11	1.0	0.0	0/0	0	0	0		
10/12	at San Diego	1	1	4	4	8	0.0	0.0	0/0	1	0	0		
10/18	ARIZONA	1	1	4	2	6	0.0	0.0	1/0	1	0	0		
10/25	at Kansas City	1	1	7	3	10	0.5	3.5	0/0	0	0	0		
11/1	CINCINNATI	1	1	2	2	4	0.0	0.0	0/0	1	0	0		
11/8	OAKLAND	1	1	4	1	5	0.0	0.0	0/0	1	0	0		
11/15	CLEVELAND	1	1	7	3	10	1.0	10.0	0/0	0	0	0		
11/29	at Seattle	1	1	6	1	7	0.0	0.0	0/0	0	0	0		
12/6	INDIANAPOLIS	1	1	7	1	8	0.0	0.0	0/0	0	0	0		
12/13	at Cincinnati	1	1	4	4	8	0.0	0.0	0/0	0	0	0		
12/20	DENVER	1	1	4	2	6	1.0	7.0	0/0	0	0	0		
12/27	at Baltimore	1	1	1	7	8	0.0	0.0	0/0	0	0	0		
1/3	at Cleveland	1	1	7	3	10	1.5	16.0	0/0	0	1	0		
SEASON TOTALS 16 16 77 43 120 5.0 36.5 1/0 6							1	0						
NFL TOTAL	.S	142	110	657	293	950	33.0	255.5	10/200	33	11	6		

Career Special Teams Tackles (33): 12 in '07, 7 in '08, 5 in '09, 4 in '10 and 5 in '11.

Additional Statistics: Recovered a fumble on special teams in 2007 and forced a fumble on special teams in 2011...returned an interception 53 yards for his first career touchdown on 11/25/13 at Cleveland.

GF rgh 2) (GS 2	T 7	AT 3	TIMM TOT 10	ONS' CA POSTS Sacks 0.0	REER T SEASON Yds 0.0		PD 0	FF 0	FR 0
GF	, (GS	T	ΑT		POSTS	EASON		PD	FF	FR
					TIMM						
					TIMM						
					TIMM	\cup	DEED T	OTALC			
TOTALS 2	?	2	7	3	10	0.0	0.0	0/0	0	0	0
		1	5	1	-				0	0	0
		1	2	2	4	0.0	0.0		0	0	0
	Cincinnati 1 Denver 1 FOTALS 2	Denver 1	Denver 1 1	Denver 1 1 5	Denver 1 1 5 1	Denver 1 1 5 1 6 FOTALS 2 2 7 3 10	Denver 1 1 5 1 6 0.0 FOTALS 2 2 7 3 10 0.0	Denver 1 1 5 1 6 0.0 0.0 FOTALS 2 2 7 3 10 0.0 0.0	Denver 1 1 5 1 6 0.0 0.0 0/0 FOTALS 2 2 7 3 10 0.0 0.0 0/0	Denver 1 1 5 1 6 0.0 0.0 0/0 0 FOTALS 2 2 7 3 10 0.0 0.0 0/0 0	Denver 1 1 5 1 6 0.0 0.0 0/0 0 0 FOTALS 2 2 7 3 10 0.0 0.0 0/0 0 0

Career Postseason Special Teams Tackles (4): 3 in '08 and 1 in '10.

30 JORDAN TODMAN

Recorded five special teams tackles (two, 10/18 vs. Arizona, and one, 9/20 vs. San Francisco, 9/27 at St. Louis and 10/12 at San Diego)...inactive 12/6 vs. Indianapolis, 12/13 at Cincinnati, 12/20 vs. Denver, 12/27 at Baltimore and 1/3 at Cleveland.

AFC Wild Card Game 1/9 at Cincinnati: Made his postseason debut...totaled a team-high 65 rushing yards.

	TODMAN'S GAME-BY-GAME STATISTICS												
			RU	ISHING					RE	CEIVIN	G		
Date	Opponent	GP	GS	Att	Yds	Avg	Lg	TD	No	Yds	Avg	Lg	TD
9/10	at New England	1	0	0	0	0.0	0	0	0	0	0.0	0	0
9/20	SAN FRANCISCO	1	0	1	11	11.0	11	0	0	0	0.0	0	0
9/27	at St. Louis	1	0	0	0	0.0	0	0	0	0	0.0	0	0
10/1	BALTIMORE	1	0	0	0	0.0	0	0	0	0	0.0	0	0
10/12	at San Diego	1	0	0	0	0.0	0	0	0	0	0.0	0	0
10/18	ARIZONA	1	0	0	0	0.0	0	0	0	0	0.0	0	0
10/25	at Kansas City	1	0	0	0	0.0	0	0	0	0	0.0	0	0
11/1	CINCINNATI	1	0	0	0	0.0	0	0	0	0	0.0	0	0
11/8	OAKLAND	1	0	1	3	3.0	3	0	0	0	0.0	0	0
11/15	CLEVELAND	1	0	2	8	4.0	5	0	0	0	0.0	0	0
11/29	at Seattle	1	0	0	0	0.0	0	0	0	0	0.0	0	0
12/6	INDIANAPOLIS							ACTIVE					
12/13	at Cincinnati							ACTIVE					
12/20	DENVER							ACTIVE					
12/27	at Baltimore							ACTIVE					
1/3	at Cleveland						INA	ACTIVE					
SEASON TO		11	0	4	22	5.5	11	0	0	0	0.0	0	0
STEELERS		11	0	4	22	5.5	11	0	0	0	0.0	0	0
NFL TOTAL	.S	44	3	115	472	4.1	62t	3	40	314	7.9	30	2

Career Special Teams Tackles (16): 4 in '13, 7 in '14 and 5 in '15.





POSTSE	EASON												
1/9	at Cincinnati	1	0	11	65	5.9	25	0	0	0	0.0	0	0
1/17	at Denver	1	0	5	6	1.2	5	0	0	0	0.0	0	0
POSTSE	EASON TOTALS	2	0	16	71	4.4	25	0	0	0	0.0	0	0

TODMAN'S GAME-BY-GAME STATISTICS POSTSEASON

			Rl	JSHING			RE	ECEIVIN	IG				
Year	Team	GP	GS	Att	Yds	Avg	Lg	TD	No	Yds	Avg	Lg	TD
2015	Pittsburgh	2	0	16	71	4.4	25	0	0	0	0.0	Ō	0
NFL TOT	ALS	2	0	16	71	4.4	25	0	0	0	0.0	0	0

33 FITZGERALD TOUSSAINT

Recorded his first career tackle on special teams 12/27 at Baltimore...promoted to the team's active roster from the team's practice squad on November 27, 2015...inactive 11/29 at Seattle.

- 12/6 vs. Indianapolis: Made his Steelers' debut.
- AFC Wild Card Game 1/9 at Cincinnati: Made his Steelers' postseason debut, recording 118 scrimmage yards (60 receiving and 58 rushing)...became the third Steelers' running back to record 50 rushing yards and 50 receiving yards in a single postseason game.
- AFC Divisional Playoff 1/17 at Denver: Recorded a one-yard touchdown run, his first career postseason touchdown.

TOUSSAINT'S GAME-BY-GAME STATISTICS RUSHING RECEIVING GP Date Opponent GS Att Yds Lg No Yds Lg TD PRACTICE SQUAD 9/10 at New England 9/20 SAN FRANCISCO PRACTICE SQUAD 9/27 at St. Louis PRACTICE SQUAD **BALTIMORE** PRACTICE SQUAD 10/1 10/12 at San Diego PRACTICE SQUAD 10/18 ARIZONA PRACTICE SQUAD 10/25 at Kansas City PRACTICE SQUAD PRACTICE SQUAD CINCINNATI 11/1 11/8 OAKLAND PRACTICE SQUAD **CLEVELAND** PRACTICE SQUAD 11/15 11/29 at Seattle INACTIVE **INDIANAPOLIS** 12/6 12 3.0 n n 0.0 n 12/13 at Cincinnati 0 0 0 0.0 0 0 0 0 0.0 0 0 12/20 **DENVER** 0 0 0 0.0 0 0 0 0 0.0 0 0 12/27 at Baltimore 0 2 6 3.0 5 0 0 0 0.0 0 0 1/3 at Cleveland 0 12 24 2.0 5 0 0 0 0.0 0 0 **SEASON TOTALS** 5 0 18 42 2.3 7 0 0 0 0.0 0 0 **NFL TOTALS** 9.0 15 Career Special Teams Tackles (1): 1 in '15. **POSTSEASON** at Cincinnati 0 17 58 3.4 9 0 60 15.0 27 0 1/9 1/17 at Denver 1 12 39 3.3 15 2 0.7 2 0 POSTSEASON TOTALS 2 29 15 8.9 27

TOUSSAINT'S GAME-BY-GAME STATISTICS POSTSEASON

			RU			RI	ECEIVIN	IG					
Year	Team	GP	GS	Att	Yds	Avg	Lg	TD	No	Yds	Avg	Lg	TD
2015	Pittsburgh	2	1	29	97	3.3	15	1	7	62	8.9	27	0
						55	6.9	27	0				

91 STEPHON TUITT

Inactive due to a right knee injury 10/25 at Kansas City and 11/1 vs. Cincinnati.

- 9/20 vs. San Francisco: Recorded his first career multi-sack game (1.5).
- 9/27 at St. Louis: Recorded one sack...marked the first time he recorded a sack in back-to-back games in his career.
- 10/1 vs. Baltimore: Sacked QB Joe Flacco in the first quarter, extending his sack streak to three games...added a career-high 10 tackles.
- 10/18 vs. Arizona: Left the game in the fourth guarter due to a right knee injury and did not return.
- 11/8 vs. Oakland: Returned to the starting lineup after missing two games due to a right knee injury.
- 11/15 vs. Cleveland: Sacked QB Johnny Manziel for an eight-yard loss.
- 12/13 at Cincinnati: Picked off QB Andy Dalton on the Bengals' first drive for his first career interception...marked the first interception by a Steelers' defensive end since Brett Keisel in 2014...became the fifth Steelers' defensive end to record an interception against Cincinnati.
- 1/3 at Cleveland: Recorded his second career multi-sack game, taking down QB Austin Davis twice.





		TUITT'S GAME-BY-GAME STATISTICS											
Date	Opponent	GP	GS	Т	AT	TOT	Sacks	Yds	Int/Yds	PD	FF	FR	
9/10	at New England	1	1	0	1	1	0.0	0.0	0/0	0	0	0	
9/20	SAN FRANCISCO	1	1	2	2	4	1.5	7.0	0/0	0	0	0	
9/27	at St. Louis	1	1	5	2	7	1.0	2.0	0/0	0	0	0	
10/1	BALTIMORE	1	1	10	0	10	1.0	5.0	0/0	0	0	0	
10/12	at San Diego	1	1	3	1	4	0.0	0.0	0/0	0	0	0	
10/18	ARIZONA	1	1	1	0	1	0.0	0.0	0/0	0	0	0	
10/25	at Kansas City						NACTIVE						
11/1	CINCINNATI						NACTIVE						
11/8	OAKLAND	1	1	2	1	3	0.0	0.0	0/0	0	0	0	
11/15	CLEVELAND	1	1	2	0	2	1.0	8.0	0/0	0	0	0	
11/29	at Seattle	1	1	2	2	4	0.0	0.0	0/0	0	0	0	
12/6	INDIANAPOLIS	1	1	0	1	1	0.0	0.0	0/0	0	0	0	
12/13	at Cincinnati	1	1	1	1	2	0.0	0.0	1/3	1	0	0	
12/20	DENVER	1	1	5	0	5	0.0	0.0	0/0	0	0	0	
12/27	at Baltimore	1	1	3	3	6	0.0	0.0	0/0	0	0	0	
1/3	at Cleveland	1	1	3	1	4	2.0	16.0	0/0	0	0	0	
SEASON T		14	14	39	15	54	6.5	38.0	1/3	1	0	0	
NFL TOTA	LS	30	18	48	19	67	7.5	42.0	1/3	1	1	0	
POSTSEA	SON												
1/9	at Cincinnati	1	1	2	1	3	0.0	0.0	0/0	0	0	0	
1/17	at Denver	1	1	2	2	4	0.0	0.0	0/0	0	0	0	
POSTSEA	SON TOTALS	2	2	4	3	7	0.0	0.0	0/0	0	0	0	
						THE	LT,6 CVE	CED T	OTAL S				
		TUITT'S CAREER TOTALS POSTSEASON											
Year	Team	GP	GS	Т	ΑT	TOT	Sacks	Yds	Int/Yds	PD	FF	FR	
2015	Pittsburgh	2	2	4	3	7	0.0	0.0	0/0	0	0	0	
NFL TOTA	LS	3	3	6	3	9	0.0	0.0	0/0	0	0	1	

35 ROSS VENTRONE

Added to the Steelers' active roster on January 1, 2016...added to the Steelers' practice squad on December 28, 2015...released from the New England Patriots' practice squad on November 18, 2015...added to the Patriots' practice squad on October 28, 2015...released by the Steelers on October 13, 2015...recorded three special teams tackles in the regular season (two, 9/27 at St. Louis, and one, 10/1 vs. Baltimore) and one in the postseason 1/9 at Cincinnati.

• 10/12 at San Diego: Left the game in the fourth quarter due to a left hamstring injury and did not return.

			VENTRO	NE'S G	AME-B	-GAM	E STATIS	STICS (1	0/13 – 11	/18 wit	h New E	ngland)
Date	Opponent	GP	GS	T	ΑT	TOT	Sacks	Yds	Int/Yds	PD	FF	FR
9/10	at New England	1	0	0	0	0	0.0	0.0	0/0	0	0	0
9/20	SAN FRANCISCO	1	0	0	0	0	0.0	0.0	0/0	0	0	0
9/27	at St. Louis	1	0	0	0	0	0.0	0.0	0/0	0	0	0
10/1	BALTIMORE	1	0	0	0	0	0.0	0.0	0/0	0	0	0
10/12	at San Diego	1	0	0	0	0	0.0	0.0	0/0	0	0	0
10/18	ARIZONA					N	OT WITH	A TEAM				
10/25	at Kansas City					N	OT WITH	A TEAM				
11/1	CINCINNATI				PR	ACTICE	SQUAD	NEW EN	GLAND)			
11/8	OAKLAND				PR	ACTICE	SQUAD	NEW EN	GLAND)			
11/15	CLEVELAND				PR	ACTICE	SQUAD	NEW EN	GLAND)			
11/29	at Seattle					N	OT WITH	A TEAM				
12/6	INDIANAPOLIS					N	OT WITH	A TEAM				
12/13	at Cincinnati					N	OT WITH	A TEAM				
12/20	DENVER					N	OT WITH	A TEAM				
12/27	at Baltimore					N	OT WITH	A TEAM				
1/3	at Cleveland	1	0	0	0	0	0.0	0.0	0/0	0	0	0
SEASON T	OTALS	6	0	0	0	0	0.0	0.0	0/0	0	0	0
STEELERS	TOTALS	15	0	0	0	0	0.0	0.0	0/0	0	0	0
NFL TOTAL	LS	23	0	1	0	1	0.0	0.0	0/0	0	0	0





POSTSE	EASON											
1/9	at Cincinnati	1	0	0	0	0	0.0	0.0	0/0	0	0	0
1/17	at Denver	1	0	0	0	0	0.0	0.0	0/0	0	0	0
POSTSE	EASON TOTALS	2	0	0	0	0	0.0	0.0	0/0	0	0	0
					,	VENTR	ONE'S C	ARFER	TOTALS			
						VLIVIIX		SEASON				
Year	Team	GP	GS	т	ΑT	TOT	Sacks	Yds	Int/Yds	PD	FF	FR
. ou.	. ouiii	٠.	-	•			Guono					

Career Postseason Special Teams Tackles (3): 2 in '14 and 1 in '15.

2 MIKE VICK

NFL TOTALS

Inactive due to a right hamstring injury 10/25 at Kansas City and 11/1 vs. Cincinnati...inactive 11/8 vs. Oakland, 11/15 vs. Cleveland, 11/29 at Seattle, 12/6 vs. Indianapolis, 12/13 at Cincinnati, 12/20 vs. Denver, 12/27 at Baltimore and 1/3 at Cleveland in the regular season and inactive in the postseason 1/9 at Cincinnati...dressed but did not see action 9/10 at New England...made his Steelers debut 9/20 vs. San Francisco...is the NFL's all-time leader for most rushing yards by a QB with 6,109.

- 9/27 at St. Louis: Saw action due to a left knee injury to QB Ben Roethlisberger...completed 5-of-6 passes for 38 yards.
- 10/1 vs. Baltimore: Started at QB in place of Roethlisberger...threw a nine-yard touchdown to WR Darrius Heyward-Bey.
- 10/12 at San Diego: Started in place of Roethlisberger...led the team on a 12-play, 80-yard game-winning drive that was capped off by a oneyard run by Le'Veon Bell...threw a 72-yard touchdown to WR Markus Wheaton, his longest completion of the season.

			Yds/			
mp	Pct.	Yds	Att	TD	Int	
•		DID	NOT PLA	Υ		

VICK'S GAME-BY-GAME STATISTICS

Date	Opponent	GP	GS	Att	Cmp	Pct.	Yds	Att	TD	Int	Lg	Sk	Lst	Rtg
9/10	at New England						DI	D NOT PLA	Υ					
9/20	SAN FRANCISCO	1	0	0	0	0.0	0	0.0	0	0	0	0	0	0.0
9/27	at St. Louis	1	0	6	5	83.3	38	6.3	0	0	20	2	11	93.1
10/1	BALTIMORE	1	1	26	19	73.1	124	4.8	1	0	18	4	28	95.7
10/12	at San Diego	1	1	26	13	50.0	203	7.8	1	1	72t	3	9	73.1
10/18	ARIZONA	1	1	8	3	37.5	6	8.0	0	0	7	1	5	45.8
10/25	at Kansas City							INACTIVE						
11/1	CINCINNATI							INACTIVE						
11/8	OAKLAND							INACTIVE						
11/15	CLEVELAND							INACTIVE						
11/29	at Seattle							INACTIVE						
12/6	INDIANAPOLIS							INACTIVE						
12/13	at Cincinnati							INACTIVE						
12/20	DENVER							INACTIVE						
12/27	at Baltimore							INACTIVE						
1/3	at Cleveland							INACTIVE						
SEASON TO	OTALS	5	3	66	40	60.6	371	5.6	2	1	72t	10	53	79.8
STEELERS	TOTALS	5	3	66	40	60.6	371	5.6	2	1	72t	10	53	79.8
NFL TOTAL	S	143	115	3,217	1,807	56.2	22,464	7.0	133	88	91t	316	1,879	80.4

Career Record as a Starting QB: 61-52-1 (53.9): 1-1 (50.0) in '01, 8-6-1 (56.7) in '02, 3-1 (75.0) in '03, 11-4 (73.3) in '04, 8-7 (53.3) in '05, 7-9 (43.8) in '06, 8-4 (66.7) in '10, 7-6 (53.8) in '11, 3-7 (30.0) in '12, 2-4 (33.3) in '13, 1-2 (33.3) in '14 and 2-1 (66.7) in '15.

VICK'S CAREER RUSHING TOTALS

Year	Team	Att	Yds	Avg	Lg	TD
2015	Pittsburgh	20	99	5.0	24	0
NFL TO	ΓALS	873	6,109	7.0	61	36

2015 Steelers Updated Bios



VICK'S CAREER TOTALS POSTSEASON

								Yds/					Yds	
Year	Team	GP	GS	Att	Cmp	Pct	Yds	Att	TD	Int	Lg	Sk	Lst	Rtg
2015	Pittsburgh	0	0	0	0	0.0	0	0.0	0	0	Ō	0	0	0.0
NFL TO	OTALS	6	5	141	79	56.0	977	6.9	5	4	76	11	95	77.6

Career Record as a Starter 2-3 (.667): 1-1 (.500) in '02, 1-1 (.500) in '04, 0-1 (.000) in '09 and 0-1 (.000) in '10.

VICK'S CAREER RUSHING TOTALS POSTSEASON

Year	Team	Att	Yds	Avg	Lg	TD
2015	Pittsburgh	0	0	0.0	Ō	0
NFL TO	TALS	37	271	7.3	47	1

78 ALEJANDRO VILLANUEVA

- 9/10 at New England: Made his NFL debut seeing action on special teams.
- 10/18 vs. Arizona: Saw action at LT in place of injured LT Kelvin Beachum.
- 10/25 at Kansas City: Made his first career start at LT.
- 11/8 vs. Oakland: Blocked for an offense that totaled a season-high 597 yards.
- 12/6 vs. Indianapolis: Was part of an offensive line that did not allow a sack...was part of an offensive line that helped block for an offense that produced at least 450 net yards for the fourth straight regular-season game, tying an NFL record.

VILLANUEVA'S CAREER TOTALS

Year	Team	GP	GS
2015	Pittsburgh	16	10
NFL TO	OTALS	16	10

VILLANUEVA'S CAREER POSTSEASON TOTALS

Year	Team	GP	GS
2015	Pittsburgh	2	2
NFL TO	OTALS	2	2

72 CODY WALLACE

- 9/10 at New England: Started his first season-opening game as a Steeler at C...was part of an offensive line that helped block for the Steelers to have a 300-yard passer, 100-yard rusher and 100-yard receiver.
- 9/20 vs. San Francisco: Was part of an offensive line that did not allow a sack.
- 11/8 vs. Oakland: Blocked for an offense that totaled a season-high 597 yards.
- 12/6 vs. Indianapolis: Was part of an offensive line that did not allow a sack...was part of an offensive line that helped block for an offense that produced at least 450 net yards for the fourth straight regular-season game, tying an NFL record.

WALLACE'S CAREER TOTALS

Year	Team	GP	GS
2015	Pittsburgh	16	16
NFL TO	OTALS	49	22

WALLACE'S CAREER POSTSEASON TOTALS

Year	Team	GP	GS
2015	Pittsburgh	2	2
NFL TO	DTALS	3	2





96 L.T. WALTON

Inactive 9/10 at New England, 9/20 vs. San Francisco, 11/8 vs. Oakland, 11/29 at Seattle, 12/6 vs. Indianapolis, 12/13 at Cincinnati, 12/20 vs. Denver, 12/27 at Baltimore and 1/3 at Cleveland...dressed but did not play 11/15 vs. Cleveland.

					WAL	TON'S	GAME-B	Y-GAMI	E STATIS	TICS		
Date	Opponent	GP	GS	T	ΑT	TOT	Sacks	Yds	Int/Yds	PD	FF	FR
9/10	at New England					IN	ACTIVE					
9/20	SAN FRANCISCO	C				IN	ACTIVE					
9/27	at St. Louis	1	0	0	0	0	0.0	0.0	0/0	0	0	0
10/1	BALTIMORE	1	0	0	0	0	0.0	0.0	0/0	0	0	0
10/12	at San Diego	1	0	0	0	0	0.0	0.0	0/0	0	0	0
10/18	ARIZONA	1	0	0	0	0	0.0	0.0	0/0	0	0	0
10/25	at Kansas City	1	0	0	0	0	0.0	0.0	0/0	0	0	0
11/1	CINCINNATI	1	0	0	0	0	0.0	0.0	0/0	0	0	0
11/8	OAKLAND						ACTIVE					
11/15	CLEVELAND						NOT PLA	Y				
11/29	at Seattle						ACTIVE					
12/6	INDIANAPOLIS						ACTIVE					
12/13	at Cincinnati						ACTIVE					
12/20	DENVER						ACTIVE					
12/27	at Baltimore						ACTIVE					
1/3	at Cleveland					IN	ACTIVE					
SEASON T	OTALS	6	0	0	0	0	0.0	0.0	0/0	0	0	0
POSTSEA	SON											
1/9	at Cincinnati					IN	ACTIVE					
1/17	at Denver					IN	ACTIVE					
POSTSEA	SON TOTALS	0	0	0	0	0	0.0	0.0	0/0	0	0	0
					WΔI	TON'S	GAME-R	V-GAMI	E STATIS	TICS		
			WALTON'S GAME-BY-GAME STATISTICS POSTSEASON									
Year	Team	GP	GS	Т	ΑT	TOT	Sacks	Yds	Int/Yds	PD	FF	FR
2015	Pittsburgh	0	0	0	0	0	0.0	0.0	0/0	0	0	
NFL TOTA	LS	0	0	0	0	0	0.0	0.0	0/0	0	0	<u>0</u>

60 GREG WARREN

9/10 at New England: Served as the team's long-snapper for the 11th straight season-opening game...marked his 150th career game played.

WARREN'S CAREER TOTALS

Year	Team	GP
2015	Pittsburgh	16
NEL TOT	ΔIS	165

Career Special Teams Tackles (21): 5 in '05, 3 in '06, 2 in '07, 2 in '08, 2 in '10, 1 in '11, 2 in '12, 1 in '13 and 3 in '14.

WARREN'S CAREER POSTSEASON TOTALS

Year	Team	GP
2015	Pittsburgh	2
NFL TOT	ALS	12

11 MARKUS WHEATON

Set career highs in receiving yards (749) and receiving touchdowns (5) during the regular season.

- 10/1 vs. Baltimore: Left the game in the third quarter due to an ankle injury and did not return.
- 10/12 at San Diego: Recorded a career-long 72-yard touchdown reception in the fourth quarter.
- 11/29 at Seattle: Set career highs in receptions (9) and receiving yards (201)...is the sixth player in team history to record at least 200 receiving yards in a single game...is the second player in NFL history to record at least 200 receiving yards against Seattle...set a CenturyLink Field opponent record with 201 receiving yards...scored on a 69-yard touchdown reception...caught five passes for 103 yards in the first half...the five receptions tie a career high for any half and the 103 yards are the most in any half.
- 12/6 vs. Indianapolis: Totaled three receptions for 50 yards with one receiving touchdown, a five-yarder...now has a receiving touchdown in back-to-back games for the second time in his career.
- 12/20 vs. Denver: Caught a nine-yard touchdown in the fourth quarter.
- 1/3 at Cleveland: Hauled-in an eight-yard touchdown in the fourth quarter.





WHEATON'S GAME-BY-GAME STATISTICS

			RI	ECEIVII	NG				RI	JSHING			
Date	Opponent	GP	GS	Rec	Yds	Avg	Lg	TD	No	Yds	Avg	Lg	TD
9/10	at New England	1	1	3	55	18.3	26	0	0	0	0.0	Ō	0
9/20	SAN FRANCISCO	1	0	2	67	33.5	48	0	0	0	0.0	0	0
9/27	at St. Louis	1	1	2	16	8.0	12	0	0	0	0.0	0	0
10/1	BALTIMORE	1	1	1	18	18.0	18	0	0	0	0.0	0	0
10/12	at San Diego	1	0	1	72	72.0	72t	1	0	0	0.0	0	0
10/18	ARIZONA	1	1	1	8	8.0	8	0	0	0	0.0	0	0
10/25	at Kansas City	1	1	2	16	8.0	11	0	0	0	0.0	0	0
11/1	CINCINNATI	1	0	1	5	5.0	5	0	0	0	0.0	0	0
11/8	OAKLAND	1	1	1	-2	-2.0	-2	0	0	0	0.0	0	0
11/15	CLEVELAND	1	0	2	18	9.0	11	0	0	0	0.0	0	0
11/29	at Seattle	1	0	9	201	22.3	69t	1	0	0	0.0	0	0
12/6	INDIANAPOLIS	1	0	3	50	16.7	27	1	0	0	0.0	0	0
12/13	at Cincinnati	1	1	4	65	16.3	31	0	0	0	0.0	0	0
12/20	DENVER	1	0	6	62	10.3	14	1	Ō	Ö	0.0	Ö	0
12/27	at Baltimore	1	0	3	41	13.7	19	0	0	0	0.0	0	0
1/3	at Cleveland	1	1	3	57	19.0	40	1	0	0	0.0	0	0
	N TOTALS	16	8	44	749	17.0	72t	5	0	Ö	0.0	Ō	Ö
NFL TO		44	20	103	1,457	14.1	72t	7	4	19	4.8	12	Ö
	Special Teams Tackles	(6): 6 in	n '13.										
1/9	at Cincinnati	1	1	2	23	11.5	24	0	0	0	0.0	0	0
1/17	at Denver	1	1	5	30	6.0	13	0	0	0	0.0	0	0
POSTS	EASON TOTALS	2	2	7	53	7.6	24	0	0	0	0.0	0	0
						WHEAT		AREER TOT EASON	ALS				
				R	ECEIVIN	IG				RI	JSHING		
Year	Team	GP	GS	Rec	Yds	Ava	lα	TD	No	Yds	Ava	lα	TD

				R	ECEIVIN	IG				RI	USHING		
Year	Team	GP	GS	Rec	Yds	Avg	Lg	TD	No	Yds	Avg	Lg	TD
2015	Pittsburgh	2	2	7	53	7.6	24	0	0	0	0.0	Ŏ	0
NFL TO	OTALS	3	2	12	119	9.9	24	0	0	0	0.0	0	0
		Pl	JNT RE		K	ICKOFF	RETUR	NS					
Year	Team	No	FC	Yds	Avg	Lg	TD		No	Yds	Avg	Lg	TD
2015	Pittsburgh	4	0	20	5.0	12	0		1	16	16.0	16	0

34 DEANGELO WILLIAMS

NFL TOTALS

Inactive due to a foot injury in the postseason 1/9 at Cincinnati and 1/17 at Denver.

• 9/10 at New England: Made his first start as a Steeler, rushing for 127 yards on 21 carries...totaled 132 scrimmage yards, his first game with at least 100 scrimmage yards since 12/29/13.

19.5

- 9/20 vs. San Francisco: Tied a Steelers' single-game record for rushing touchdowns (3), the first to do so since Willie Parker in 2008.
- 11/1 vs. Cincinnati: Saw increased action due to injured RB Le'Veon Bell...led all players with 110 scrimmage yards (71 rushing and 39 receiving)...recorded a season-long 55-yard rush in the third quarter, his longest run since 12/30/12.
- 11/8 vs. Oakland: Named FedEx Ground Player of the Week...recorded game highs in carries (27), rushing yards (170) and rushing touchdowns (2)...added 55 receiving yards for a career-high 225 yards from scrimmage...marked his 20th career 100-yard game...scored the 50th rushing touchdown of his career, becoming the sixth active rusher to reach 50 rushing touchdowns...totaled five rushing touchdowns on the year, marking his fifth career season with at least five rushing touchdowns...marked his second straight game with 100 scrimmage yards, the first time he totaled 100 scrimmage yards in back-to-back games since (2012-13)...registered 9,000 career yards from scrimmage.
- 11/29 at Seattle: Registered 117 yards from scrimmage...scored his sixth rushing touchdown of the season...his 88 receiving yards marked
 his 10th career game with at least 50 receiving yards in the regular season, and are the second-most receiving yards in a single game in his
 NFL career.
- 12/6 vs. Indianapolis: Named FedEx Ground Player of the Week...totaled a game-high 165 yards from scrimmage, including 134 on the ground
- 12/13 at Cincinnati: Recorded a game-high 76 rushing yards with two rushing touchdowns...is the eighth active running back to reach 60 total touchdowns.
- 12/20 vs. Denver: Scored on a two-yard run in the first quarter with nine rushing touchdowns on the season, he has recorded the second-most rushing touchdowns in a single-season in his career.
- 12/27 at Baltimore: Rushed for 100 yards and added 53 receiving yards...scored two rushing touchdowns...marked his 22nd career 100-yard game...marked his fourth-multi rushing touchdown game of the season and 15th of his career...became the seventh player in Steelers' history to record at least 10 rushing touchdowns in a season and the first since 2010 (Rashard Mendenhall, 13)...recorded at least 100 scrimmage yards in a game this season, his third NFL season with at least six 100-yard scrimmage games.
- 1/3 at Cleveland: Left the game in the second quarter with a right ankle injury and did not return.





WILLIAMS' GAME-BY-GAME STATISTICS

			R	USHING	;				R	ECEIVIN	IG		
Date	Opponent	GP	GS	Att	Yds	Avg	Lg	TD	No	Yds	Avg	Lg	TD
9/10	at New England	1	1	21	127	6.0	28	0	1	5	5.0	5	0
9/20	SAN FRANCISCO	1	1	20	77	3.9	16	3	4	15	3.8	11	0
9/27	at St. Louis	1	1	1	2	2.0	2	0	0	0	0.0	0	0
10/1	BALTIMORE	1	0	2	5	2.5	8	0	0	0	0.0	0	0
10/12	at San Diego	1	0	5	20	4.0	7	0	0	0	0.0	0	0
10/18	ARIZONA	1	0	1	-1	-1.0	-1	0	0	0	0.0	0	0
10/25	at Kansas City	1	0	4	9	2.3	6	0	1	8	8.0	8	0
11/1	CINCINNATI	1	0	9	71	7.9	55	0	4	39	9.8	14	0
11/8	OAKLAND	1	0	27	170	6.3	53	2	2	55	27.5	33	0
11/15	CLEVELAND	1	1	17	54	3.2	12	0	1	15	15.0	15	0
11/29	at Seattle	1	1	8	29	3.6	7	1	7	88	12.6	34	0
12/6	INDIANAPOLIS	1	1	26	134	5.2	21	0	5	31	6.2	15	0
12/13	at Cincinnati	1	1	23	76	3.3	15	2	2	15	7.5	9	0
12/20	DENVER	1	1	14	26	1.9	5	1	5	30	6.0	19	0
12/27	at Baltimore	1	1	17	100	5.9	30	2	6	53	8.8	22	0
1/3	at Cleveland	1	1	5	8	1.6	6	0	2	13	6.5	7	0
SEASON T		16	10	200	907	4.5	55	11	40	367	9.2	34	0
STEELERS		16	10	200	907	4.5	55	11	40	367	9.2	34	0
NFL TOTA	LS	133	92	1,632	7,753	4.8	77	57	218	1,988	9.1	72t	7
POSTSEAS	SON												
1/9	at Cincinnati						IN	ACTIVE					
1/17	at Denver							ACTIVE					

WILLIAMS' GAME-BY-GAME STATISTICS POSTSEASON

0.0

			Rl	JSHING					RI	ECEIVIN	IG		
Year	Team	GP	GS	Att	Yds	Avg	Lg	TD	No	Yds	Avg	Lg	TD
2015	Pittsburgh	0	0	0	0	0.0	Ō	0	0	0	0.0	Ō	0
NEL TO	ΓΔΙς	1	2	23	106	4.6	31	0	3	8	27	- 6	

0.0

98 VINCE WILLIAMS

POSTSEASON TOTALS

Recorded 11 special teams tackles in the regular season (two, 11/1 vs. Cincinnati and 12/13 at Cincinnati, and one, 9/10 at New England, 9/20 vs. San Francisco, 10/18 vs. Arizona, 11/8 vs. Oakland, 11/15 vs. Cleveland, 11/29 at Seattle and 1/3 at Cleveland) and one in the postseason 1/9 at Cincinnati.

- 11/8 vs. Oakland: Recovered his first career fumble on special teams on the final kickoff.
- 12/6 vs. Indianapolis: Recovered his second career fumble on defense that was forced by LB James Harrison.
- 12/13 at Cincinnati: Recorded his first career half-sack that he split with DL Daniel McCullers.

		WILLIAMS' GAME-BY-GAME STATISTICS											
Date	Opponent	GP	GS	T	ΑT	TOT	Sacks	Yds	Int/Yds	PD	FF	FR	
9/10	at New England	1	0	0	0	0	0.0	0.0	0/0	0	0	0	
9/20	SAN FRANCISCO	1	0	0	0	0	0.0	0.0	0/0	0	0	0	
9/27	at St. Louis	1	0	0	2	2	0.0	0.0	0/0	0	0	0	
10/1	BALTIMORE	1	0	2	2	4	0.0	0.0	0/0	0	0	0	
10/12	at San Diego	1	0	4	2	6	0.0	0.0	0/0	0	0	0	
10/18	ARIZONA	1	0	4	0	4	0.0	0.0	0/0	1	0	0	
10/25	at Kansas City	1	0	1	0	1	0.0	0.0	0/0	0	0	0	
11/1	CINCINNATI	1	0	0	0	0	0.0	0.0	0/0	0	0	0	
11/8	OAKLAND	1	0	0	0	0	0.0	0.0	0/0	0	0	0	
11/15	CLEVELAND	1	0	0	0	0	0.0	0.0	0/0	0	0	0	
11/29	at Seattle	1	0	5	1	6	0.0	0.0	0/0	0	0	0	
12/6	INDIANAPOLIS	1	0	5	2	7	0.0	0.0	0/0	0	0	1	
12/13	at Cincinnati	1	0	2	1	3	0.5	3.0	0/0	0	0	0	
12/20	DENVER	1	0	0	0	0	0.0	0.0	0/0	0	0	0	
12/27	at Baltimore	1	0	0	0	0	0.0	0.0	0/0	0	0	0	
1/3	at Cleveland	1	0	2	0	2	0.0	0.0	0/0	0	0	0	
SEASON TO	OTALS	16	0	25	10	35	0.5	3.0	0/0	1	0	1	
NFL TOTAL	.S	47	13	87	43	130	0.5	3.0	0/0	1	0	2	

Career Special Teams Tackles (26): 15 in '14 and 11 in '15.

Additional Statistics: Recovered his first career fumble on special teams 11/8 vs. Oakland.





POSTS	EASON											
1/9	at Cincinnati	1	0	1	0	1	0.0	0.0	0/0	0	0	0
1/17	at Denver	1	0	0	0	0	0.0	0.0	0/0	0	0	0
POSTS	EASON TOTALS	2	0	1	0	1	0.0	0.0	0/0	0	0	0

WILLIAMS' CAREER TOTALS POSTSEASON

Year	Team	GP	GS	T	ΑT	TOT	Sacks	Yds	Int/Yds	PD	FF	FR
2015	Pittsburgh	2	0	1	0	1	0.0	0.0	0/0	0	0	0
NFL TO	TALS	3	0	2	1	3	0.0	0.0	0/0	0	0	0

Postseason Special Teams Tackles (2): 2 in '15.

9 Chris Boswell - K

HEIGHT – 6-2 WEIGHT – 185 COLLEGE – Rice BORN – March 16, 1991 BIRTHPLACE – Fort Worth, Texas HOW ACQUIRED – FA – '15 NFL EXPERIENCE – 1st year

PRO (0-0/0-0): Signed with the Steelers on October 3, 2015...released by the New York Giants on September 5, 2015...signed by the Giants on September 2, 2015...released by the Giants on August 16, 2015...signed by the Giants on January 7, 2015...released from the Houston Texans' practice squad on September 30, 2014...added to the Texans' practice squad on September 24, 2014...released by the Texans on August 30, 2014...originally signed with the Texans as an undrafted rookie agent on May 16, 2014.

2014 (0-0): Spent one week (Week 3) on the Texans' practice squad.

COLLEGE: Saw action in 51 games for Rice, both as a kicker and punter...finished his career 65-of-88 on FGs and 164-172 on PATs for a total of 359 points...his 65 FGs and 164 PATs are both school records...his 65 career FGs were also the third-most in Conference USA history at the time...added 16 punts for 647 yards (40.4 avg.)...majored in kinesiology. 2013: Selected to play in the Senior Bowl...was a three-time Conference USA Special Teams Player of the Week winner...became the second player in Rice history to reach 300 career points...connected on 14 FGs and a career-high 47 PATs. 2012: Set school single-season records for field goals (23) and kicking points (114)...vs. SMU, he became the sixth kicker in NCAA history to record three field goal makes of 50 or more yards. 2011: Named first-team All-Conference USA by Rivals.com, second-team by Phil Steele and an Honorable Mention selection by Conference USA coaches...converted 17-of-21 FGs...his 81.0% on made field goals was good for third in a single-season in school history. 2010: Earned All-Freshman honors from league coaches...set the school single-season freshman scoring record with 74 points. 2009: Redshirted.

PERSONAL: Attended Fossil Ridge High School (Forth Worth, Texas)...was a four-time, All-District 5-5A selection...converted on 39-of-43 field goals in his career and was perfect on 172 career PAT attempts...named to the Associated Press All-State first team and to the Texas Sportswriters Association Class 5A All-State second team as a senior...selected to play in the 2009 US Army All-American Bowl in San Antonio...also played baseball and soccer...son of Rick and Dawn Boswell...Full name: Christopher Lynn Boswell.

25 Brandon Boykin - CB

HEIGHT – 5-10
WEIGHT – 182
COLLEGE – Georgia
BORN – July 13, 1990
BIRTHPLACE – Fayetteville, Ga.
HOW ACQUIRED – T – '15 (from Philadelphia)
NFL EXPERIENCE – 4th year

PRO (48-6/1-1): Acquired via trade (from Philadelphia) in exchange for a conditional fifth-round selection in the 2016 NFL Draft on August 1, 2015...originally drafted by the Eagles in the fourth round (123rd overall) of the 2012 NFL Draft.

2014 (16-0): Saw action in all 16 games...recorded 41 tackles, one interception, nine pass breakups and one forced fumble...added one special teams tackle (9/15 at Indianapolis).

- 9/7 vs. Jacksonville: Recorded a season-high five tackles.
- 11/23 vs. Tennessee: Registered his lone interception of the season.
- 11/27 at Dallas: Forced a fumble on WR Cole Beasley.
- 12/28 at N.Y. Giants: Totaled a season-high nine pass breakups.

2013 (16-2/1-1): Played in all 16 games during the regular season with two starts...totaled career highs in tackles (43), interceptions (6), interception return yards (136), longest interception return (76 yards), pass breakups (16) and forced fumbles (2)...finished tied for second in the NFL in interceptions...recorded his first career defensive touchdown, a 54-yard interception return for a touchdown on 12/22 vs. Chicago...added two special teams tackles (one, 9/29 at Denver and 11/17 vs. Washington)...also returned nine kickoffs for 205 yards with a long return of 41 yards...started the lone postseason contest.

- 9/9 at Washington: Set a career-high with six tackles...recorded his first career interception.
- 9/15 vs. San Diego: Forced a fumble on TE Antonio Gates.
- 10/6 at N.Y. Giants: Picked off his second pass of the season.
- 11/3 at Oakland: Tied his career high with six tackles.
- 11/10 at Green Bay: Registered his third interception of the season and returned it a career-long 76 yards.
- 11/17 at Washington: Recorded his fourth interception of the season, and forced his second fumble of the season.
- 12/22 vs. Chicago: Registered his fifth interception of the season and returned it 54 yards for a touchdown, his first career defensive touchdown.
- 12/29 at Dallas: Picked off his sixth pass of the season...added a season-best three pass breakups.
- NFC Wild Card Game 1/4 vs. New Orleans: Made his postseason debut starting at CB.

2012 (16-4): Saw action in 16 games, making a career-best four starts in his rookie campaign...totaled 26 tackles, one sack, seven pass breakups and one forced fumble...returned 45 kicks for 1,037 yards with a long return of 44 yards...added a career-best five special teams tackles (one, 9/16 vs. Baltimore, 10/7 at Pittsburgh, 11/5 at New Orleans, 12/13 vs. Cincinnati and 12/23 vs. Washington).

- 9/16 vs. Baltimore: Totaled a season-high two pass breakups.
- 9/30 vs. N.Y. Giants: Recorded a season-high four tackles.
- 11/26 vs. Carolina: Ran a kickoff back 44 yards, a career-long.
- 12/13 vs. Cincinnati: Registered career highs in kickoff returns (6) and kickoff return yards (130).
- 12/23 vs. Washington: Recorded his first career sack and forced fumble on QB Robert Griffin III.

COLLEGE: Played in 53 games with 38 starts for the Georgia Bulldogs...is the school's all-time leader in kickoff return yards (2,663), which also ranks third in SEC history...is the only player in SEC history with three 100-yard plays...recorded 159 tackles, one sack, 19.0 TFLs, two forced fumbles, 18 pass breakups and nine interceptions in his career...added 103 rushing yards and 71 receiving yards...registered 110 kickoff returns for 2,663 yards with four kickoffs returned for touchdowns, including three that were at least 100 yards...added 14 punt returns for 180 yards with one punt return for a touchdown, a 92-yarder...majored in magazines. 2011: Selected to play in the Senior Bowl...won the Paul Hornung Award and was a semifinalist for the Jim Thorpe Award...named All-SEC second team by SEC Coaches and Phil Steele...named a defensive team captain...was one of two recipients of the team's Leon Farmer Award for dedication to the strength and conditioning program and one of two defensive players to receive a Coaches Leadership Award...named Outback Bowl MVP...started all 14 games...set career highs in tackles (55), TFLs (11.0), pass breakups (9), QB pressures (3) and forced fumbles (2)...tied his career-high with three interceptions...added his only career rushing yards (103, on seven carries) and rushing touchdown (1), receiving yards (71, on five receptions) and receiving touchdowns (2), punt return yards (180, on 14 returns) and punt returns for touchdowns (1)...added 850 kickoff return yards with a long return of 60 yards. 2010: As a kick returner, he was named All-SEC first team by Phil Steele and second team by SEC Coaches and Athlon Sports...as a cornerback, he was named second-team All-SEC by the SEC media and Athlon Sports and third team by Phil Steele...played in 13 games with 12 starts...totaled 44 tackles, 6.5 TFLs and one sack...tied his career-high with three interceptions...returned 34 kickoffs for 825 yards with one kickoff return for a touchdown, a 100-yarder...marked his third career kickoff return of at least 100 yards. 2009: As a kickoff returner, was named All-SEC fourth team by Phil Steele...played in 13 games with 12 starts...totaled 54 tackles, 2.5 TFLs and set a career-high with three interceptions...set school records in kickoff returns (38), kickoff return yards (988) and kickoffs returned for touchdowns (3)...became the first player in SEC history to return two kickoffs of at least 100 yards in the same season. 2008: Saw action in 13 games as a true freshman...recorded six tackles.

PERSONAL: Attended Fayette County High School (Fayetteville, Ga.)...named to SuperPrep All-America and All-Dixie Teams...a PrepStar All-Southeast Region selection...a 2007 Atlanta Journal-Constitution Super Southern 100 selection and was named all-state Class AAAA...named to the Georgia Sports Writers' Association Class AAAA all-state team....named to the 2007 Georgia Football Magazine's all-state second team...as a senior in 2007, he recorded 23 tackles, five interceptions and nine pass breakups...he also appeared on offense at quarterback, completing 33-of-43 passes for 416 yards with three passing touchdowns...also rushed 94 times for 600 yards with six rushing touchdowns...son of Alfred and Lisa Boykin...Full name: Brandon Demarcus Boykin.

				DOV	VINI/C O	11 C A I	IE DV (AME CI	LVICTIC	c				
Date	Opponent	GP	GS	BUYI T	AT		/IE-BY-C Sacks	Yds	TATISTIC Int/Yds	ა PD	FF	FR		
9/7	JACKSONVILLE	1	0	5	0	5	0.0	0.0	0/0	0	гг 0	г к 0		
9/1 9/15	at Indianapolis	1	0	2	1	3	0.0	0.0	0/0	0	0	0		
9/21	WASHINGTON	1	0	3	0	3	0.0	0.0	0/0	1	0	0		
9/28	at San Francisco	1	0	3 1	0	3 1	0.0	0.0	0/0	0	0	0		
10/5	ST. LOUIS	1	0	2	0	2	0.0	0.0	0/0	1	0	0		
10/3	N.Y. GIANTS	1	0	0	1	1	0.0	0.0	0/0	0	0	0		
10/12	at Arizona	1	0	4	0	4	0.0	0.0	0/0	1	0	0		
11/2	at Houston	1	0	1	2	3	0.0	0.0	0/0	0	0	0		
11/10	CAROLINA	1	0	3	0	3	0.0	0.0	0/0	1	0	0		
11/16	at Green Bay	1	0	3	0	3	0.0	0.0	0/0	0	0	0		
11/10	TENNESSEE	1	0	2	0	2	0.0	0.0	1/0	2	0	0		
11/23	at Dallas	1	0	3	0	3	0.0	0.0	0/0	0	1	0		
12/7	SEATTLE	1	0	0	0	0	0.0	0.0	0/0	0	0	0		
12/14	DALLAS	1	0	1	0	1	0.0	0.0	0/0	0	0	0		
12/14	at Washington	1	0	3	1	4	0.0	0.0	0/0	0	0	0		
12/20	at N.Y. Giants	1	0	3	0	3	0.0	0.0	0/0	3	0	0		
	TOTALS	16	0	36	5	41	0.0	0.0	1/0	9	1	0		
SEASUN	TIOTALS	10	U	30	3	41	0.0	0.0	170	9	ı	U		
	_								TATISTIC					
Date	Opponent	GP	GS	Ţ	ΑT		Sacks	Yds	Int/Yds	PD	FF	FR		
9/9	at Washington	1	0	5	1	6	0.0	0.0	1/0	2	0	0		
9/15	SAN DIEGO	1	1	4	0	4	0.0	0.0	0/0	1	1	0		
9/19	KANSAS CITY	1	0	0	0	0	0.0	0.0	0/0	0	0	0		
9/29	at Denver	1	1	2	1	3	0.0	0.0	0/0	0	0	0		
10/6	at N.Y. Giants	1	0	1	0	1	0.0	0.0	1/0	1	0	0		
10/13	at Tampa Bay	1	0	4	0	4	0.0	0.0	0/0	1	0	0		
10/20	DALLAS	1	0	5	0	5	0.0	0.0	0/0	0	0	0		
10/27	N.Y. GIANTS	1	0	2	0	2	0.0	0.0	0/0	1	0	0		
11/3	at Oakland	1	0	6	0	6	0.0	0.0	0/0	1	0	0		
11/10	at Green Bay	1	0	3	0	3	0.0	0.0	1/76	1	0	0		
11/17	WASHINGTON	1	0	3	0	3	0.0	0.0	1/0	2	1	0		
12/1	ARIZONA	1	0	0	0	0	0.0	0.0	0/0	1	0	0		
12/8	DETROIT	1	0	0	0	0	0.0	0.0	0/0	0	0	0		
12/15	at Minnesota	1	0	3	0	3	0.0	0.0	0/0	0	0	0		
12/22	CHICAGO	1	0	1	0	1	0.0	0.0	1/54	2	0	0		
12/29	at Dallas	1	0	1	1	1	0.0	0.0	1/6	3	0	0		
SEASON	ITOTALS	16	2	40	3	43	0.0	0.0	6/136	16	2	0		
POSTSE	ASON													
1/4	NEW ORLEANS	1	1	0	0	0	0.0	0.0	0/0	0	0	0		
POSTSE	ASON TOTALS	0	0	0	0	0	0.0	0.0	0/0	0	0	0		
			DI	JNT RET	TIDMC						NICK	OFF RE	THOME	
Date	Opponent	No	FC	JNI KEI Yds		۱.	TD			No	Yds			TD
9/9			0	1 us	Avg	Lg 0				0	1 us	Avg 0.0	Lg	
	at Washington	0			0.0		0				1		0	0
9/15 9/19	SAN DIEGO KANSAS CITY	0	0	0	0.0 0.0	0	0			0	0	0.0 0.0	0	0
9/19	at Denver	0	0 0	0	0.0	0	0			0	0	0.0	0	0 0
10/6	at N.Y. Giants	0	0	0	0.0	0	0			0	0	0.0	0	0
							0			0				0
10/13 10/20	at Tampa Bay DALLAS	0	0 0	0 0	0.0 0.0	0 0	0			0	0	0.0 0.0	0 0	0
10/20	N.Y. GIANTS	0	0	0	0.0	0	0			0	0	0.0	0	0
		0	0	0		0	0			2	50	25.0		0
11/3	at Oakland	0	0	0	0.0	0	0			0	0		41 0	0
11/10	at Green Bay		-		0.0							0.0		
11/17 12/1	WASHINGTON	0 0	0 0	0 0	0.0	0 0	0 0			2	23	11.5	18	0
12/1	ARIZONA DETROIT		-		0.0					2	55 41	27.5 20.5	32	0
12/8		0 0	0 0	0 0	0.0	0 0	0 0			1	41 36		23	0
12/15	at Minnesota		0		0.0							36.0	36	0
12/22	CHICAGO	0	-	0	0.0	0	0			0	0	0.0	0	0
	at Dallas I TOTALS	0 0	0 0	0 0	0.0 0.0	0 0	0 0			0 9	0 205	0.0 22.8	0 41	0 0
SEASUN	LIUIMLO	U	U	U	U.U	U	U			7	200	22.0	41	U
<u>POSTSE</u>														
1/4	NEW ORLEANS	0	0	0	0.0	0	0			0	0	0.0	0	0
POSTSE	ASON TOTALS	0	0	0	0.0	0	0			0	0	0.0	0	0

				BOY	KIN'S 2	012 GA	ME-BY-0	SAME S	TATISTIC	S				
Date	Opponent	GP	GS	T	AT	TOT	Sacks	Yds	Int/Yds	PD	FF	FR		
9/9	at Cleveland	1	1	1	1	2	0.0	0.0	0/0	1	0	0		
9/16	BALTIMORE	1	1	0	0	0	0.0	0.0	0/0	2	0	0		
9/23	at Arizona	1	0	3	0	3	0.0	0.0	0/0	0	0	0		
9/30	N.Y. GIANTS	1	0	4	0	4	0.0	0.0	0/0	1	0	0		
10/7	at Pittsburgh	1	0	4	0	4	0.0	0.0	0/0	0	0	0		
10/14	DETROIT	1	1	4	0	4	0.0	0.0	0/0	1	0	0		
10/28	ATLANTA	1	0	3	0	3	0.0	0.0	0/0	0	0	0		
11/5	at New Orleans	1	0	1	0	1	0.0	0.0	0/0	0	0	0		
11/11	DALAS	1	0	0	0	0	0.0	0.0	0/0	0	0	0		
11/18	at Washington	1	0	0	0	0	0.0	0.0	0/0	0	0	0		
11/26	CAROLINA	1	0	0	0	0	0.0	0.0	0/0	1	0	0		
12/2	at Dallas	1	0	1	0	1	0.0	0.0	0/0	0	0	0		
12/9	at Tampa Bay	1	1	1	0	1	0.0	0.0	0/0	0	0	0		
12/13	CINCINNATI	1	0	0	0	0	0.0	0.0	0/0	1	0	0		
12/23	WASHINGTON	1	0	1	0	1	1.0	13.0	0/0	0	1	0		
12/30	at N.Y. Giants	1	0	1	1	2	0.0	0.0	0/0	0	0	0		
SEASON	TOTALS	16	4	24	2	26	1.0	13.0	0/0	7	1	0		
			DI	JNT RET	PINDING						KICK	OFF RE	ZIIDNIS	
Date	Opponent	No	FC	Yds	Avg	Lg	TD			No	Yds	Avg	Lg	TD
9/9	at Cleveland	0	0	0	0.0	0	0			2	46	23.0	29	0
9/16	BALTIMORE	0	0	0	0.0	0	0			2	48	24.0	27	0
9/23	at Arizona	0	0	0	0.0	0	0			3	66	22.0	24	0
9/30	N.Y. GIANTS	0	0	0	0.0	0	0			3	50	16.7	21	0
10/7	at Pittsburgh	0	0	0	0.0	0	0			3	65	21.7	25	0
10/14	DETROIT	0	0	0	0.0	0	0			5	122	24.4	31	0
10/28	ATLANTA	1	0	7	7.0	7	0			4	89	22.3	28	0
11/5	at New Orleans	0	0	0	0.0	0	0			1	13	13.0	13	0
11/11	DALLAS	Ő	0	0	0.0	Ő	0			4	94	23.5	26	0
11/18	at Washington	0	0	0	0.0	0	0			0	0	0.0	0	0
11/26	CAROLINA	0	0	0	0.0	0	0			4	110	27.5	44	0
12/2	at Dallas	0	Ō	Ō	0.0	0	0			3	65	21.7	22	0
12/9	at Tampa Bay	0	0	0	0.0	0	0			2	55	27.5	32	0
12/13	CINCINNATI	0	0	0	0.0	0	0			6	130	21.7	30	0
12/23	WASHINGTON	0	0	0	0.0	0	0			0	0	0.0	0	0
12/30	at N.Y. Giants	0	0	0	0.0	0	0			3	84	28.0	33	0
SEASON	TOTALS	1	0	7	7.0	7	0			45	1,037	23.0	44	0
					BO'	YKIN'S	CAREE	R TOTAL	_S					
Year	Team	GP	GS	T	ΑT	TOT	Sacks	Yds	Int/Yds	PD	FF	FR		
2012	Philadelphia	16	4	24	2	26	1.0	13.0	0/0	7	1	0		
2013	Philadelphia Philadelphia	16	2	40	3	43	0.0	0.0	6/136	16	2	0		
2014	Philadelphia	16	0	36	5	41	0.0	0.0	1/0	9	1_	0		
NFL TOTA	ALS	48	6	100	10	110	1.0	13.0	7/136	32	4	0		
			DI	JNT RET	PINDING						KIC	KUEE D	ETURNS	
Year	Team	No	FC	Yds	Avg	Lg	TD			No	Yds	Avg	Lg	TD
2012	Philadelphia	1	0	7	7.0	- Lg 7	0			45	1,037	23.0	44	0
2012	Philadelphia	0	0	0	0.0	0	0			9	205	22.8	41	0
NFL TOTA		1	0	7	7.0	7	0			54	1,242	23.0	44	0
1017		•	·	•		•	·			٥.	- ,	_5.0	• • •	v

TD

Career Special Teams Tackles (8): 5 in '12, 2 in '13 and 1 in '14.

Additional Statistics: Has registered one touchdown, a 54-yard interception return 12/22/13 vs. Chicago.

Regular-Season Single-Game Highs:
Total Tackles: 6, twice, last at Washington, 9/9/13; Solo Tackles: 6, at Oakland, 11/3/13; Interceptions: 1, seven times, last vs Tennessee, 11/23/14; Interception Yards: 76, at Green Bay, 11/10/13; Passes Defensed: 3, twice, last at N. Y. Giants, 12/28/14; Forced Fumbles: 1, four times, last at Dallas, 11/27/14; Fumble Recoveries: N/A.

			BOYKIN'S CAREER POSTSEASON TOTALS											
Year	Team	GP	GS	T	ΑT	TOT	Sacks	Yds	Int/Yds	PD	FF	FR		
2013	Philadelphia	1	1	0	0	0	0.0	0.0	0/0	0	0	0		
NFL TO	TALS	1	1	0	0	0	0.0	0.0	0/0	0	0	0		
			KIC	KOFF R	ETURNS									
Year	Team	No	FC	Yds	Avg	Lg	TD			No	Yds	Avg	Lg	
2013	Philadelphia	0	0	0	0.0	Ō	0			0	0	0.0	Ō	
NEL TO	TALS	^	^	^	0.0	^	^			^	^	0.0	۸	

31 Ross Cockrell - CB

HEIGHT – 6-0 WEIGHT – 191 COLLEGE – Duke BORN – Aug. 6, 1991 BIRTHPLACE – Waxhaw, N.C. HOW ACQUIRED – FA – '15 NFL EXPERIENCE – 2nd year

PRO (7-0/0-0): Signed with the Steelers on September 5, 2015...released by the Buffalo Bills on August 31, 2015...originally drafted by the Bills in the fourth round (109th overall) of the 2014 NFL Draft.

2014 (7-0) (BUF): Saw action in 16 games his rookie season, recording one tackle on defense.

• 11/24 vs. N.Y. Jets: Recorded his first career tackle on defense.

COLLEGE: Attended Duke for five years (2009-13)...started all 49 games played...totaled 233 tackles, 7.0 TFLs, 2.0 sacks, 12 interceptions and 42 pass breakups...graduated in May of 2013 with a degree in political science while also earning a certificate in markets and management studies...did graduate work in political science. 2013: Named first-team All-ACC and Academic All-ACC...named a team captain...named to the National Football Foundation & College Hall of Fame's Hampshire Honor Society...started all 13 games...totaled 46 tackles, 2.0 TFLs, one sack, three interceptions, 13 pass breakups and one forced fumble...his 13 passes broken up was the fourth-highest single season total in school history. 2012: Named first-team All-ACC by the media and coaches...an Academic All-ACC selection...honorable mention All-America by Sports Illustrated...started all 13 games...recorded 71 tackles, 4.0 TFLs, one sack, five interceptions, 13 pass breakups and one forced fumble...recorded a school-record 75-yard blocked field goal return for a touchdown. 2011: An Academic All-ACC selection...started all 11 games...recorded 56 tackles, one TFL, nine pass breakups and one interception. 2010: A freshman third-team All-America selection by Phil Steele...an Academic All-ACC honoree...registered 60 tackles and led the team with three interceptions...added seven pass breakups...matched the school season record for interceptions as a freshman. 2009: Redshirted.

PERSONAL: Attended Charlotte Latin High School (Charlotte, N.C.)...was a two-time all-conference and all-state selection...also lettered in basketball and track and field...son of Serena and Keith Cockrell...father played football at Columbia University.

				COCKE	RELL'S	2014 GA	ME-BY	-GAME	STATISTI	CS					
Date	Opponent	GP	GS	T	ΑT	TOT :	Sacks	Yds	Int/Yds	PD	FF	FR			
9/7	at Chicago					DID N	OT PLAY	′							
9/14	MIAMI					IN/	ACTIVE								
9/21	SAN DIEGO					IN/	ACTIVE								
9/28	at Houston					IN/	ACTIVE								
10/5	at Detroit					IN/	ACTIVE								
10/12	NEW ENGLAND	INACTIVE													
10/19	MINNESOTA	INACTIVE													
10/26	at N.Y. Jets					IN/	ACTIVE								
11/9	KANSAS CITY	1	0	0	0	0	0.0	0.0	0/0	0	0	0			
11/13	at Miami	1	0	0	0	0	0.0	0.0	0/0	0	0	0			
11/24	N.Y. JETS	1	0	1	0	1	0.0	0.0	0/0	0	0	0			
11/30	CLEVELAND	1	0	0	0	0	0.0	0.0	0/0	0	0	0			
12/7	at Denver	1	0	0	0	0	0.0	0.0	0/0	0	0	0			
12/14	GREEN BAY	1	0	0	0	0	0.0	0.0	0/0	0	0	0			
12/21	at Oakland					IN/	ACTIVE								
12/28	at New England	1	0	0 0 0 0.0 0.0 0/0 0											
SEASON T	OTALS	7	0	1	0	1	0.0	0.0	0/0	0	0	0			

54 L.J. Fort - LB

HEIGHT – 6-0
WEIGHT – 230
COLLEGE – Northern Iowa
BORN – Jan. 3, 1990
BIRTHPLACE – Granite City, III.
HOW ACQUIRED – FA – '15
NFL EXPERIENCE – 2nd year

PRO (17-1/0-0): Added to the Steelers' active roster from the team's practice squad on December 28, 2015...signed to the Steelers' practice squad on September 6, 2015...released by the Steelers on September 5, 2015...claimed by the Steelers off waivers (from New England) on August 19, 2015...released by the Patriots on August 18, 2005...signed by the Patriots on August 4, 2015...released by the Cincinnati Bengals on April 29, 2015...signed to the Bengals' offseason roster on January 5, 2015...added to the Bengals' practice squad on November 26, 2014...released from the Seathle Seahawks' practice squad on November 11, 2014...added to the Seahawks' practice squad on November 6, 2014...released by the Seahawks on November 4, 2014...added to the Seahawks' active roster from the team's practice squad on October 29, 2014...added to the Seahawks' practice squad on October 21, 2014...released by the Denver Broncos on August 30, 2014...signed by the Denver Broncos on January 1, 2014...released by the Cleveland Browns on September 1, 2013...originally signed with the Browns as an undrafted rookie free agent on May 9, 2012.

2014 (1-0) (Sea): Saw action in one game for the Seahawks...also spent time on the Seahawks' practice squad and Bengals' practice squad.

• 11/2 vs. Oakland: Played in his lone game of the season.

2013 (0-0/0-0): Was not on an NFL roster.

2012 (16-1) (Cle): Saw action in all 16 games with one start...totaled eight tackles, one sack and one interception...added five special teams tackles (one, 9/9 vs. Philadelphia, 10/7 at N.Y. Giants, 10/28 vs. San Diego, 11/4 vs. Baltimore, 11/25 vs. Pittsburgh, 12/9 vs. Kansas City and 12/30 at Pittsburgh).

- 9/9 vs. Philadelphia: Started in his first career NFL contest...recorded his first career sack for minus-one yard...added his first career interception and returned it 10 yards...recorded a career-best two pass breakups.
- 10/7 at N.Y. Giants: Totaled a career-high nine tackles.

COLLEGE: Saw action in 50 games with 34 starts for Northern Iowa...ranked fifth in school history when he left with 356 tackles...graduated with a degree in exercise science. **2011:** Named FCS and the Missouri Valley Conference Defensive Player of the Year...named first-team All-Missouri Valley Conference...started all 13 games...led all FCS schools with 184 tackles. **2010:** Named second-team All-Missouri Valley Conference...started all 12 games...totaled 92 tackles, 11.5 TFLs, 3.0 sacks, three interceptions, one forced fumble and one fumble recovery. **2009:** Played in 11 games with nine starts...recorded 70 tackles, 4.5 TFLs, one sack, two interceptions, one forced fumble and one fumble recovery. **2008:** Played in 14 games...totaled 10 tackles.

PERSONAL: Attended Waynesville High School (Waynesville, Mo.)...named the Missouri Class 5A Player of the Year in 2007...was an all-state selection at tailback...named first-team all-conference as a linebacker and running back...named All-Ozark MVP on offense and defense...helped school win first state championship with a victory in the Class 5A State Championship Game...his senior season he totaled 2,152 rushing yards and 23 rushing touchdowns...he added 85 tackles, 8.0 sacks and five interceptions on defense, including three returned for touchdowns...son of Larry Fort Sr. and Amy Holloway.

	FORT'S 2	014 GA	ME-BY-G	AME S	STATIS	TICS	(10/26-11	/9 with	Seattle; 1	1/30-12	/28 with	Cincinnati)
Date Oppo	nent	GP	GS	T	ΑT	TOT	Sacks	Yds	Int/Yds	PD	FF	FR
Start of Regular S	eason - 10/20					N	OT WITH A	A TEAM				
10/26 at Ca	rolina					Р	RACTICE	SQUAD				
11/2 OAKL	AND	1	0	0	0	0	0.0	0	0/0	0	0	0
11/9 N.Y.	GIANTS					Р	RACTICE	SQUAD				
11/11 - 11/24						N	OT WITH	A TEAM				
11/30 at Tai	mpa Bay					Р	RACTICE	SQUAD				
	SBURGH					Р	RACTICE	SQUAD				
12/14 at Cle	eveland					Р	RACTICE	SQUAD				
12/22 DEN\	/ER					Р	RACTICE	SQUAD				
12/28 at Pit	sburgh					Р	RACTICE	SQUAD				
SEASON TOTAL		1	0	0	0	0	0.0	0	0/0	0	0	0
POSTSEASON												
1/4 at Ind	ianapolis					Р	RACTICE	SQUAD				
POSTSEASON T	OTALS	0	0	0	0	0	0.0	0.0	0/0	0	0	0
				FORT	'S 201	3 GAN	1E-BY-GA	ME ST	ATISTICS			
Date Oppo	nent	GP	GS	T	ΑT	TOT	Sacks	Yds	Int/Yds	PD	FF	FR
2013 Season - No	AT A HTIW TC	M										
SEASON TOTAL	S	0	0	0	0	0	0.0	0.0	0/0	0	0	0

				FOF	RT'S 20	12 GAI	IE-BY-G	AME ST	ATISTICS			
Date	Opponent	GP	GS	Т	ΑT	TOT	Sacks	Yds	Int/Yds	PD	FF	FR
9/9	PHILADELPHIA	1	1	2	0	2	1.0	1.0	1/10	2	0	0
9/16	at Cincinnati	1	0	0	0	0	0.0	0.0	0/0	0	0	0
9/23	BUFFALO	1	0	0	0	0	0.0	0.0	0/0	0	0	0
9/27	at Baltimore	1	0	0	1	1	0.0	0.0	0/0	0	0	0
10/7	at N.Y. Giants	1	0	5	4	9	0.0	0.0	0/0	0	0	0
10/14	CINCINNATI	1	0	0	0	0	0.0	0.0	0/0	0	0	0
10/21	at Indianapolis	1	0	0	0	0	0.0	0.0	0/0	0	0	0
10/28	SAN DIEGO	1	0	0	0	0	0.0	0.0	0/0	0	0	0
11/4	BALTIMORE	1	0	0	0	0	0.0	0.0	0/0	0	0	0
11/18	at Dallas	1	0	0	0	0	0.0	0.0	0/0	0	0	0
11/25	PITTSBURGH	1	0	0	0	0	0.0	0.0	0/0	0	0	0
12/2	at Oakland	1	0	0	0	0	0.0	0.0	0/0	0	0	0
12/9	KANSAS CITY	1	0	0	0	0	0.0	0.0	0/0	0	0	0
12/16	WASHINGTON	1	0	0	0	0	0.0	0.0	0/0	0	0	0
12/23	at DENVER	1	0	0	0	0	0.0	0.0	0/0	0	0	0
12/30	at Pittsburgh	1	0	1	0	1	0.0	0.0	0/0	1	0	0
SEASON	TOTALS	16	1	8	5	13	1.0	1.0	1/10	3	0	0
									_			
						_	CAREER					
Year	Team	GP	GS	Т	ΑT	TOT	Sacks	Yds	Int/Yds	PD	FF	FR
2012	Cleveland	16	1	8	5	13	1.0	1.0	1/10	3	0	0
2014	Seattle	1	0	0	0	0	0.0	0.0	0/0	0	0	0
NFL TOTA	ALS	17	1	8	5	13	1.0	1.0	1/10	3	0	0

Career Special Teams Tackles (5): 5 in '12.

Regular-Season Single-Game Highs:
Total Tackles: 9, at N.Y. Giants, 10/7/12; Solo Tackles: 5, at N.Y. Giants, 10/7/12; Interceptions: 1, vs. Philadelphia, 9/9/12; Interception Yards: 10, vs. Philadelphia, 9/9/12; Passes Defensed: 2, vs. Philadelphia, 9/9/12; Forced Fumbles: N/A; Fumble Recoveries: N/A.

13 Jacoby Jones - WR/KR

HEIGHT – 6-4
WEIGHT – 215
COLLEGE – Lane College
BORN – July 11, 1984
BIRTHPLACE – New Orleans, La.
HOW ACQUIRED – W – '15 (from San Diego)
NFL EXPERIENCE – 9th year

CAREER HIGHLIGHTS

- Named to the Pro Bowl in 2012 as a Special Teams Player and was a Pro Bowl First Alternate in 2014.
- Named an AP, PFW/PFWA, Sporting News and Sports Illustrated (Peter King) first-team All-Pro in 2012.
- Has been named AFC Special Teams Player of the Month once (November, 2012) and AFC Special Teams Player of the Week five times (Weeks 6 and 10 in '12, Week 4 in '09 and Weeks 6 and 8 in '08).
- Has two career 100-yard receiving games (115 yards, 12/26/10 at Denver, and 103 yards, 11/24/14 vs. N.Y. Jets).
- Led the NFL with a Ravens' franchise-record 30.7 kickoff return average in 2012.
- Became the first player in NFL history with two kickoff returns for touchdowns of 105 yards or longer in 2012.
- Is the only Raven to produce three combined kick returns for touchdowns in a single season (2012).
- Owns the Texans' franchise record with four career returns for a touchdown.

PRO (119-33/8-1): Claimed by the Steelers off waivers (from San Diego) on November 5, 2015...released by the Chargers on November 3, 2015...signed with the Chargers on March 6, 2015...released by the Baltimore Ravens on February 25, 2015...re-signed with the Ravens as an unrestricted free agent on March 12, 2014...signed with the Ravens on May 8, 2012...released by the Houston Texans on May 1, 2012...resigned a one-year deal as an unrestricted free agent with the Texans on July 29, 2011...originally drafted by the Texans in the third round (73rd overall) of the 2007 NFL Draft.

2014 (16-0/2-0) (Bal): Saw action in all 16 games during the regular season...totaled 131 receiving yards, 275 punt return yards and 978 kickoff return yards...tied a career-long with a 108-yard kickoff return for a touchdown Week 9 at Pittsburgh (11/2)...played in two postseason contests, totaling 20 punt return yards and 265 kickoff return yards.

2013 (12-9) (Bal): Played in 12 games with nine starts...was inactive Weeks 2-5 due to a knee injury...totaled 455 receiving yards with two receiving touchdowns, including a season-long 66-yarder...recorded 237 punt return yards and 892 kickoff return yards, including a 77-yard kickoff return for a touchdown (12/8 vs. Minnesota).

2012 (16-3/4-1) (Bal): Saw action in all 16 regular-season games with three starts...totaled 406 receiving yards and one touchdown...recorded 341 punt return yards with one touchdown, a 63-yarder at Pittsburgh (11/18)...added a career-high 1,167 kickoff return yards with two touchdowns (108 yards 10/14 vs. Dallas and 105 yards 11/11 vs. Oakland)...played in all four postseason games with one start...totaled 110 punt return yards and 362 kickoff return yards during the postseason...scored a game-tying 70-yard touchdown reception in the AFC Divisional Playoff at Denver, the longest pass play in Ravens' postseason history...set a Super Bowl record with 290 all-purpose yards, including a Super Bowl record 108-yard kickoff return for a touchdown in Super Bowl XLVII.

2011 (16-3/2-0) (Hou): Played in all 16 regular-season games with three starts...totaled 512 receiving yards with two touchdowns, one of them being a career-long 80-yarder (11/13 at Tampa Bay)...added a career-best 518 punt return yards with a career-long 79-yard punt return for a touchdown...saw action in both postseason games.

2010 (15-7) (Hou): Saw action in 15 games with seven starts...set a career-high with 562 receiving yards...added three receiving touchdowns...added 204 punt return yards and 494 kickoff return yards.

2009 (14-1) (Hou): Played in 14 games with one start...totaled 437 receiving yards with a career-best six receiving touchdowns...added 426 punt return yards and 638 kickoff return yards with one touchdown, a 95-yarder (10/4 vs. Oakland).

2008 (16-0) (Hou): Saw action in all 16 games...totaled 81 receiving yards...added 386 punt return yards with two touchdowns (70 yards 10/12 vs. Miami and 73 yards 10/26 vs. Cincinnati).

2007 (14-3) (Hou): Played in 14 games with three starts in his rookie season...recorded 149 receiving yards and 286 punt return yards.

COLLEGE: Played at Lane College from 2003-2006...was a three-time All-Southern Intercollegiate Athletic Conference selection...left as the school's all-time leader in receptions (200), receiving yards (2,750), receiving touchdowns (21), kickoff return yards (1,937) and kickoff returns for touchdowns (4)...majored in interdisciplinary studies. 2006: Was the SIAC Offensive Player of the Year and MVP as a senior after leading the SIAC in receiving yards per game (74.7), receptions per game (6.2), receiving touchdowns (6), all-purpose yards (189.9) and punt return average (13.8). 2005: Established school records with 1,937 yards and four touchdowns on kickoff returns for his career, and set the school's single-season record with 931 yards on kickoff returns as a junior...also led the conference with 50 receptions for 587 yards and three receiving touchdowns as a junior. 2004: Posted 46 receptions for 664 yards and five receiving touchdowns as a sophomore. 2003: Pulled in 36 receptions for 677 yards for a career-high seven touchdowns as a freshman.

PERSONAL: Attended Marion Abramson High School (New Orleans, La.)...started playing football as a junior...lettered in football, basketball and track, and was named all-metro and all-area in basketball and track as a senior...Full name: Jacoby Rashi'd Jones.

JONES' 2014 GAME-BY-GAME STATISTICS

				RE	CEIVIN	IG				RI	JSHING		
Date	Opponent	GP	GS	Rec	Yds	Avg	Lg	TD	No	Yds	Avg	Lg	TD
9/7	CINCINNATI	1	0	2	16	8.0	11	0	0	0	0.0	0	0
9/11 9/21	PITTSBURGH at Cleveland	1 1	0 0	1 0	4 0	4.0 0.0	4 0	0	1 0	2 0	2.0 0.0	2 0	0 0
9/28	CAROLINA	1	0	0	0	0.0	0	0	0	0	0.0	0	0
10/5	at Indianapolis	1	0	1	30	30.0	30	0	0	0	0.0	0	0
10/12	at Tampa Bay	1	0	0	0	0.0	0	0	0	0	0.0	0	0
10/19	ATLANTA	1	0	0	0	0.0	0	0	0	0	0.0	0	0
10/26	at Cincinnati	1	0	0	0	0.0	0	0	0	0	0.0	0	0
11/2 11/9	at Pittsburgh TENNESSEE	1 1	0 0	0 0	0 0	0.0 0.0	0	0	0 0	0 0	0.0	0 0	0 0
11/24	at New Orleans	1	0	0	0	0.0	0	0	1	3	3.0	3	0
11/30	SAN DIEGO	1	Ö	2	35	17.5	31	0	0	0	0.0	0	Ö
12/7	at Miami	1	0	1	18	18.0	18	0	1	11	11.0	11	0
12/14	JACKSONVILLE	1	0	0	0	0.0	0	0	0	0	0.0	0	0
12/21 12/28	at Houston	1 1	0 0	2 0	28 0	14.0 0.0	17 0	0	0 0	0	0.0	0	0 0
SEASON TO	CLEVELAND	16	0	9	131	14.6	31	0	3	16	0.0 5.3	11	0
JLAJON 10	JIALS	10	U	,	131	14.0	31	U	3	10	5.5	• • • • • • • • • • • • • • • • • • • •	Ū
POSTSEAS	ON												
1/3	at Pittsburgh	1	0	1	3	3.0	3	0	0	0	0.0	0	0
1/10	at New England	1	0	0	0	0.0	0	0	0	0	0.0	0	0
POSTSEAS	ON TOTALS	2	0	1	3	3.0	3	0	0	0	0.0	0	0
			PL	INT RETU	JRNS					KICK	OFF RET	URNS	
Date	Opponent	No	FC	Yds	Avg	Lg	TD		No	Yds	Avg	Lg	TD
9/7	CINCINNATI	2	2	2	1.0	2	0		4	109	27.3	47	0
9/11	PITTSBURGH	2	1	47	23.5	33	0		0	0	0.0	0	0
9/21 9/28	at Cleveland CAROLINA	0 1	1 2	0 18	0.0 18.0	0 18	0		0 0	0	0.0	0 0	0
10/5	at Indianapolis	1	0	0	0.0	0	0		2	51	25.5	28	0
10/12	at Tampa Bay	2	1	15	7.5	9	0		2	81	40.5	58	0
10/19	ATLANTA	5	0	25	5.0	17	0		2	56	28.0	35	0
10/26	at Cincinnati	0	0	0	0.0	0	0		5	122	24.4	29	0
11/2 11/9	at Pittsburgh TENNESSEE	3 4	2 2	32 24	10.7	25 15	0 0		4 1	188 27	47.0 27.0	108t 27	1 0
11/9	at New Orleans	2	0	0	6.0 0.0	0	0		2	52	26.0	29	0
11/30	SAN DIEGO	1	0	10	10.0	10	0		4	133	33.3	72	0
12/7	at Miami	2	1	8	4.0	8	0		0	0	0.0	0	0
12/14	JACKSONVILLE	3	0	49	16.3	22	0		1	16	16.0	16	0
12/21	at Houston	1	2	45	45.0	45	0		4	122	30.5	40	0
12/28 SEASON TO	CLEVELAND	1 30	3 17	0 275	0.0 9.2	0 45	0 0		1 32	21 978	21.0 30.6	21 108 t	0 1
JLAJON TO	JIALS	30	17	213	7.2	43	U		JZ	710	30.0	1001	'
POSTSEAS													
1/3	at Pittsburgh at New England	0 3	1 0	0 20	0.0 6.7	0 9	0 0		5 6	117 148	23.4 24.7	27 29	0
1/10 POSTSFAS	ON TOTALS	3	1	20 20	6.7	9	0		11	265	24.7 24.1	29 29	0
		_	•			-	-						_
							E-BY-GA	AME STATISTICS					
Date	Opponent	GP	GS	RE Rec	ECEIVIN Yds		١a	TD	No	Rl Yds	JSHING		TD
9/5	at Denver	1	0	3	1 us	Avg 8.0	Lg 13	0	0	1 u S	Avg 0.0	Lg 0	0
9/15	CLEVELAND	•	ŭ	Ü		0.0		INACTIVE	ŭ	ŭ	0.0	ŭ	ŭ
9/22	HOUSTON							INACTIVE					
9/29	at Buffalo							INACTIVE					
10/6	at Miami	1	1	2	40	21.0	21	INACTIVE	0	0	0.0	0	0
10/13 10/20	GREEN BAY at Pittsburgh	1 1	1 1	2 4	42 32	21.0 8.0	31 12	1 0	0 0	0 0	0.0	0	0
11/3	at Cleveland	1	1	4	27	6.8	9	0	0	0	0.0	0	0
11/10	CINCINNATI	1	1	2	17	8.5	9	0	0	0	0.0	0	0
11/17	at Chicago	1	1	2	18	9.0	9	0	0	0	0.0	0	0
11/24	N.Y. JETS	1	1	4	103	25.8	66t	1	0	0	0.0	0	0
11/28	PITTSBURGH	1 1	1 1	4	53 27	13.3	34 15	0	0 0	0 0	0.0	0	0
12/8 12/16	MINNESOTA at Detroit	1	1	4 6	37 80	9.3 13.3	15 27	0	0	0	0.0	0 0	0
12/22	NEW ENGLAND	1	0	1	11	11.0	11	0	0	0	0.0	0	0
12/29	at Cincinnati	1	1	1	11	11.0	11	0	0	0	0.0	0	0
SEASON TO	DTALS	12	9	37	455	12.3	66t	2	0	0	0.0	0	0

			DI	INT RETI	IDNIS					KICK	OFF RE	PINDING	
Date	Opponent	No	FC	Yds	Avg	Lg	TD		No	Yds	Avg	Lg	TD
9/5	at Denver	0	0	0	0.0	Ō	0		0	0	0.0	Ō	0
9/15 9/22	CLEVELAND HOUSTON							INACTIVE INACTIVE					
9/29	at Buffalo							INACTIVE					
10/6	at Miami							INACTIVE					
10/13	GREEN BAY	1	0	0	0.0	0	0		4	102	25.5	35	0
10/20 11/3	at Pittsburgh at Cleveland	0 0	0 0	0 0	0.0	0 0	0 0		3 2	81 45	27.0 22.5	32 23	0 0
11/10	CINCINNATI	0	0	0	0.0	0	0		2	41	20.5	26	0
11/17	at Chicago	1	0	3	3.0	3	0		2	39	19.5	34	0
11/24 11/28	N.Y. JETS PITTSBURGH	5 2	0 0	108 19	21.6 9.5	37 11	0 0		2 2	38 104	19.0 52.0	22 73	0 0
12/8	MINNESOTA	4	0	44	9.5 11.0	22	0		4	152	38.0	73 77t	1
12/16	at Detroit	1	2	24	24.0	24	0		2	60	30.0	36	0
12/22	NEW ENGLAND	4	0	36	9.0	22	0		2	61	30.5	33	0
12/29 SEASON TO	at Cincinnati OTALS	1 19	0 2	3 237	3.0 12.5	3 37	0 0		6 31	169 892	28.2 28.8	35 77 t	0 1
OL/10011	011120	.,	-	207	12.0	07	Ů		01	072	20.0	,,,	•
				DI			GAME-	BY-GAME STAT	ISTICS		ICHING		
Date	Opponent	GP	GS	Rec	ECEIVIN Yds	G Avg	Lg	TD	No	Yds	USHING Avg	Lg	TD
9/10	CINCINNATI	1	1	3	46	15.3	25	0	0	0	0.0	0	0
9/16	at Philadelphia	1	1	1	21	21.0	21t	1	0	0	0.0	0	0
9/23 9/27	NEW ENGLAND CLEVELAND	1 1	0 0	3 2	86 17	28.7 8.5	41 10	0 0	0	0	0.0 0.0	0 0	0 0
10/7	at Kansas City	1	0	0	0	0.0	0	0	0	0	0.0	0	0
10/14	DALLAS	1	0	2	15	7.5	10	0	0	0	0.0	0	0
10/21	at Houston	1	0	2	17	8.5	9	0	0	0	0.0	0	0
11/4 11/11	at Cleveland OAKLAND	1 1	0 0	0 2	0 54	0.0 27.0	0 47	0 0	0 1	0 6	0.0 6.0	0 6	0 0
11/18	at Pittsburgh	1	Ö	2	1	0.5	4	Ö	0	Ö	0.0	0	Ö
11/25	at San Diego	1	0	5	50	10.0	24	0	0	0	0.0	0	0
12/2 12/9	PITTSBURGH at Washington	1 1	0 0	1 0	5 0	5.0 0.0	5 0	0 0	0	0 0	0.0 0.0	0 0	0 0
12/16	DENVER	1	0	3	51	17.0	43	0	0	0	0.0	0	0
12/10	DLIVVLIV		U	3	J I	17.0	43	U	U	U	0.0	U	U
12/23	N.Y. GIANTS	1	0	1	7	7.0	7	0	0	0	0.0	0	0
12/23 12/30	N.Y. GIANTS at Cincinnati	1 1	0	1	7 36	7.0 12.0	7 24	0	0	0	0.0	0	0
12/23	N.Y. GIANTS at Cincinnati	1	0	1	7	7.0	7	0	0	0	0.0	0	0
12/23 12/30 SEASON TO	N.Y. GIANTS at Cincinnati OTALS	1 1 16	0 1 3	1 3 30	7 36 406	7.0 12.0 13.5	7 24 47	0 0 1	0 0 1	0 0 6	0.0 0.0 6.0	0 0 6	0 0 0
12/23 12/30 SEASON TO POSTSEAS 1/6	N.Y. GIANTS at Cincinnati OTALS SON INDIANAPOLIS	1 1 16	0 1 3	1 3 30	7 36 406	7.0 12.0 13.5	7 24 47	0 0 1	0 0 1	0 0 6	0.0 0.0 6.0	0 0 6	0 0 0
12/23 12/30 SEASON TO	N.Y. GIANTS at Cincinnati OTALS	1 1 16	0 1 3	1 3 30	7 36 406	7.0 12.0 13.5	7 24 47	0 0 1	0 0 1	0 0 6	0.0 0.0 6.0	0 0 6	0 0 0
12/23 12/30 SEASON TO POSTSEAS 1/6 1/12 1/20 2/3	N.Y. GIANTS at Cincinnati OTALS SON INDIANAPOLIS at Denver at New England at San Francisco	1 16 16	0 1 3 0 0 0 0	1 3 30 1 2 1 1	7 36 406 8 77 6 56	7.0 12.0 13.5 8.0 38.5 6.0 56.0	7 24 47 8 70t 6 56t	0 0 1 0 1 0 1	0 0 1 1	0 0 6	0.0 0.0 6.0 0.0 0.0 0.0 0.0	0 0 6	0 0 0
12/23 12/30 SEASON TO POSTSEAS 1/6 1/12 1/20 2/3	N.Y. GIANTS at Cincinnati OTALS SON INDIANAPOLIS at Denver at New England	1 16 16	0 1 3 0 0 0	1 3 30 1 2 1	7 36 406 8 77 6	7.0 12.0 13.5 8.0 38.5 6.0	7 24 47 8 70t 6	0 0 1	0 0 1 1	0 0 6	0.0 0.0 6.0 0.0 0.0 0.0	0 0 6	0 0 0
12/23 12/30 SEASON TO POSTSEAS 1/6 1/12 1/20 2/3 POSTSEAS	N.Y. GIANTS at Cincinnati OTALS GON INDIANAPOLIS at Denver at New England at San Francisco GON TOTALS	1 16 16	0 1 3 0 0 0 0 1 1	1 3 30 1 2 1 1 5	7 36 406 8 77 6 56 147 JRNS	7.0 12.0 13.5 8.0 38.5 6.0 56.0 29.4	7 24 47 8 70t 6 56t 70t	0 0 1 0 1 0 1	0 0 1	0 0 6	0.0 0.0 6.0 0.0 0.0 0.0 0.0 0.0 0.0	0 0 6	0 0 0 0 0 0 0 0
12/23 12/30 SEASON TO POSTSEAS 1/6 1/12 1/20 2/3 POSTSEAS	N.Y. GIANTS at Cincinnati OTALS GON INDIANAPOLIS at Denver at New England at San Francisco GON TOTALS	1 1 16 1 1 1 1 1 4	0 1 3 0 0 0 0 1 1	1 3 30 1 2 1 1 5 UNT RETU Yds	7 36 406 8 77 6 56 147 JRNS Avg	7.0 12.0 13.5 8.0 38.5 6.0 56.0 29.4	7 24 47 8 70t 6 56t 70t	0 0 1 0 1 0 1	0 0 1 0 0 0 0 0	0 0 6	0.0 0.0 6.0 0.0 0.0 0.0 0.0 0.0 0.0 OOFF RET	0 0 6	0 0 0 0 0 0 0 0 0
12/23 12/30 SEASON TO POSTSEAS 1/6 1/12 1/20 2/3 POSTSEAS	N.Y. GIANTS at Cincinnati OTALS GON INDIANAPOLIS at Denver at New England at San Francisco GON TOTALS	1 16 16	0 1 3 0 0 0 0 1 1	1 3 30 1 2 1 1 5	7 36 406 8 77 6 56 147 JRNS	7.0 12.0 13.5 8.0 38.5 6.0 56.0 29.4	7 24 47 8 70t 6 56t 70t	0 0 1 0 1 0 1	0 0 1	0 0 6	0.0 0.0 6.0 0.0 0.0 0.0 0.0 0.0 0.0	0 0 6	0 0 0 0 0 0 0 0
12/23 12/30 SEASON TO POSTSEAS 1/6 1/12 1/20 2/3 POSTSEAS Date 9/10 9/16 9/23	N.Y. GIANTS at Cincinnati OTALS GON INDIANAPOLIS at Denver at New England at San Francisco GON TOTALS Opponent CINCINNATI at Philadelphia NEW ENGLAND	1 16 16 1 1 1 1 4 No 1 3 2	0 1 3 0 0 0 0 1 1 1 FC 0 0	1 3 30 1 2 1 1 5 UNT RETU Yds 9 34 19	7 36 406 8 77 6 56 147 JRNS Avg 9.0 11.3 9.5	7.0 12.0 13.5 8.0 38.5 6.0 56.0 29.4 Lg 9 18	7 24 47 8 70t 6 56t 70t TD 0 0	0 0 1 0 1 0 1	0 0 1 0 0 0 0 0 0 0	0 0 6 0 0 0 0 0 KICK Yds 0	0.0 0.0 6.0 0.0 0.0 0.0 0.0 0.0 OFF RET Avg 0.0 0.0	0 0 6 0 0 0 0 0 TURNS Lg 0 0	0 0 0 0 0 0 0 0 0 0 0
12/23 12/30 SEASON TO POSTSEAS 1/6 1/12 1/20 2/3 POSTSEAS Date 9/10 9/16 9/23 9/27	N.Y. GIANTS at Cincinnati OTALS SON INDIANAPOLIS at Denver at New England at San Francisco SON TOTALS Opponent CINCINNATI at Philadelphia NEW ENGLAND CLEVELAND	1 16 16 1 1 1 1 4 No 1 3 2 1	0 1 3 0 0 0 0 1 1 1 FC 0 0 0	1 3 30 1 2 1 1 5 UNT RETU Yds 9 34 19 0	7 36 406 8 77 6 56 147 JRNS Avg 9.0 11.3 9.5 0.0	7.0 12.0 13.5 8.0 38.5 6.0 56.0 29.4 Lg 9 18 19	7 24 47 8 70t 6 56t 70t TD 0 0 0	0 0 1 0 1 0 1	0 0 1 0 0 0 0 0 0 0	0 0 0 0 0 0 0 KICK Yds 0 0	0.0 0.0 6.0 0.0 0.0 0.0 0.0 0.0 OFF RET Avg 0.0 0.0 0.0	0 0 0 0 0 0 0 0 TURNS Lg 0 0	0 0 0 0 0 0 0 0 0 0
12/23 12/30 SEASON TO POSTSEAS 1/6 1/12 1/20 2/3 POSTSEAS Date 9/10 9/16 9/23	N.Y. GIANTS at Cincinnati OTALS GON INDIANAPOLIS at Denver at New England at San Francisco GON TOTALS Opponent CINCINNATI at Philadelphia NEW ENGLAND	1 16 16 1 1 1 1 4 No 1 3 2	0 1 3 0 0 0 0 1 1 1 FC 0 0	1 3 30 1 2 1 1 5 UNT RETU Yds 9 34 19	7 36 406 8 77 6 56 147 JRNS Avg 9.0 11.3 9.5	7.0 12.0 13.5 8.0 38.5 6.0 56.0 29.4 Lg 9 18	7 24 47 8 70t 6 56t 70t TD 0 0	0 0 1 0 1 0 1	0 0 1 0 0 0 0 0 0 0	0 0 6 0 0 0 0 0 KICK Yds 0	0.0 0.0 6.0 0.0 0.0 0.0 0.0 0.0 OFF RET Avg 0.0 0.0	0 0 6 0 0 0 0 0 TURNS Lg 0 0	0 0 0 0 0 0 0 0 0 0 0
12/23 12/30 SEASON TO POSTSEAS 1/6 1/12 1/20 2/3 POSTSEAS Date 9/10 9/16 9/23 9/27 10/7 10/14 10/21	N.Y. GIANTS at Cincinnati OTALS SON INDIANAPOLIS at Denver at New England at San Francisco SON TOTALS Opponent CINCINNATI at Philadelphia NEW ENGLAND CLEVELAND at Kansas City DALLAS at Houston	1 16 16 1 1 1 1 4 No 1 3 2 1 1 1 0 0	0 1 3 0 0 0 1 1 1 FC 0 0 1 2 1 0	1 3 30 1 2 1 5 1 5 1 5 1 5 1 5 1 5 1 5 1 5 1 5	7 36 406 8 77 6 56 147 JRNS Avg 9.0 11.3 9.5 0.0 10.0 0.0	7.0 12.0 13.5 8.0 38.5 6.0 56.0 29.4 Lg 9 18 19 0 10 0	7 24 47 8 70t 6 56t 70t TD 0 0 0 0 0 0	0 0 1 0 1 0 1	0 0 0 1 0 0 0 0 0 0 0 0	0 0 6 0 0 0 0 0 KICK Yds 0 0 0	0.0 0.0 6.0 0.0 0.0 0.0 0.0 0.0 0.0 0.0	0 0 6 0 0 0 0 0 0 0 0 0 0 0 0 0 0 0 0 0	0 0 0 0 0 0 0 0 0 0 0 0 0 0 0 0 0 0 0
12/23 12/30 SEASON TO POSTSEAS 1/6 1/12 1/20 2/3 POSTSEAS Date 9/10 9/16 9/23 9/27 10/7 10/14 10/21 11/4	N.Y. GIANTS at Cincinnati OTALS SON INDIANAPOLIS at Denver at New England at San Francisco SON TOTALS Opponent CINCINNATI at Philadelphia NEW ENGLAND CLEVELAND at Kansas City DALLAS at Houston at Cleveland	1 16 16 1 1 1 1 4 No 1 3 2 1 1 1 0 0 2	0 1 3 0 0 0 1 1 1 FC 0 0 1 2 1 0 1	1 3 30 1 2 1 1 5 9 34 19 0 10 0 0 7	7 36 406 8 77 6 56 147 JRNS Avg 9.0 11.3 9.5 0.0 10.0 0.0 0.0 3.5	7.0 12.0 13.5 8.0 38.5 6.0 56.0 29.4 Lg 9 18 19 0 10 0 7	7 24 47 8 8 70t 6 56t 70t TD 0 0 0 0 0 0 0 0 0 0 0 0 0 0 0 0 0 0	0 0 1 0 1 0 1	0 0 0 1 0 0 0 0 0 0 0 0 0 0 0 0 0 0 0 0	0 0 0 0 0 0 0 0 KICK Yds 0 0 0 0	0.0 0.0 6.0 0.0 0.0 0.0 0.0 0.0 0.0 0.0	0 0 6 0 0 0 0 0 0 0 0 0 0 0 0 0 0 0 0 0	0 0 0 0 0 0 0 0 0 0 0 0 0 0 0 0 0 0 0
12/23 12/30 SEASON TO POSTSEAS 1/6 1/12 1/20 2/3 POSTSEAS Date 9/10 9/16 9/23 9/27 10/7 10/14 10/21 11/4 11/11	N.Y. GIANTS at Cincinnati OTALS GON INDIANAPOLIS at Denver at New England at San Francisco GON TOTALS Opponent CINCINNATI at Philadelphia NEW ENGLAND CLEVELAND at Kansas City DALLAS at Houston at Cleveland OAKLAND	1 16 16 1 1 1 1 4 No 1 3 2 1 1 0 0 2 3	0 1 3 0 0 0 0 1 1 1 FC 0 0 1 2 1 0	1 3 30 30 1 2 1 1 5 5 SINT RETU Yds 9 34 19 0 10 0 7 36	7 36 406 8 77 6 56 147 JRNS Avg 9.0 11.3 9.5 0.0 0.0 0.0 3.5 12.0	7.0 12.0 13.5 8.0 38.5 6.0 56.0 29.4 Lg 9 18 19 0 10 0 7	7 24 47 8 8 70t 6 56t 70t TD 0 0 0 0 0 0 0 0 0 0 0 0 0 0 0 0 0 0	0 0 1 0 1 0 1	0 0 0 1 0 0 0 0 0 0 0 0 0 0 0 0 0 0 0 0	0 0 0 0 0 0 0 0 0 0 0 0 0 0 0 0 0 0 0	0.0 0.0 6.0 0.0 0.0 0.0 0.0 0.0 0.0 0.0	0 0 0 0 0 0 0 0 0 0 0 0 0 0 0 0 0 0 0	0 0 0 0 0 0 0 0 0 0 0 0 0 0 0 0 0 0 0
12/23 12/30 SEASON TO POSTSEAS 1/6 1/12 1/20 2/3 POSTSEAS Date 9/10 9/16 9/23 9/27 10/7 10/14 10/21 11/4	N.Y. GIANTS at Cincinnati OTALS SON INDIANAPOLIS at Denver at New England at San Francisco SON TOTALS Opponent CINCINNATI at Philadelphia NEW ENGLAND CLEVELAND at Kansas City DALLAS at Houston at Cleveland	1 16 16 1 1 1 1 4 No 1 3 2 1 1 1 0 0 2	0 1 3 0 0 0 1 1 1 FC 0 0 1 2 1 0 1	1 3 30 1 2 1 1 5 9 34 19 0 10 0 0 7	7 36 406 8 77 6 56 147 JRNS Avg 9.0 11.3 9.5 0.0 10.0 0.0 0.0 3.5	7.0 12.0 13.5 8.0 38.5 6.0 56.0 29.4 Lg 9 18 19 0 10 0 7	7 24 47 8 8 70t 6 56t 70t TD 0 0 0 0 0 0 0 0 0 0 0 0 0 0 0 0 0 0	0 0 1 0 1 0 1	0 0 0 1 0 0 0 0 0 0 0 0 0 0 0 0 0 0 0 0	0 0 0 0 0 0 0 0 KICK Yds 0 0 0 0	0.0 0.0 6.0 0.0 0.0 0.0 0.0 0.0 0.0 0.0	0 0 6 0 0 0 0 0 0 0 0 0 0 0 0 0 0 0 0 0	0 0 0 0 0 0 0 0 0 0 0 0 0 0 0 0 0 0 0
12/23 12/30 SEASON TO POSTSEAS 1/6 1/12 1/20 2/3 POSTSEAS Date 9/10 9/16 9/23 9/27 10/7 10/14 10/21 11/4 11/11 11/18 11/25 12/2	N.Y. GIANTS at Cincinnati OTALS GON INDIANAPOLIS at Denver at New England at San Francisco GON TOTALS Opponent CINCINNATI at Philadelphia NEW ENGLAND CLEVELAND at Kansas City DALLAS at Houston at Cleveland OAKLAND at Pittsburgh at San Diego PITTSBURGH	1 1 1 1 1 1 1 1 4 4 No 1 3 2 1 1 0 0 2 3 3 2 7 0	0 1 3 0 0 0 0 1 1 1 FC 0 0 1 2 1 0 1 2 1 0 0 4 0 0 1 0 1 0 0 1 0 1 0 0 1 0 0 1 0	1 3 30 30 1 2 1 1 5 5 UNT RETU Yds 9 34 19 0 10 0 7 7 36 66 66 61 0	7 36 406 8 77 6 56 147 JRNS Avg 9.0 11.3 9.5 0.0 10.0 0.0 3.5 12.0 33.0 8.7 0.0	7.0 12.0 13.5 8.0 38.5 6.0 56.0 29.4 Lg 9 18 19 0 0 0 7 7 13 63t 23 0	7 24 47 8 70t 6 56t 70t TD 0 0 0 0 0 0 0 0 0 0 0 0 0 0 0 0 0 0	0 0 1 0 1 0 1	0 0 0 1 0 0 0 0 0 0 0 0 0 0 0 0 0 0 0 0	0 0 0 0 0 0 0 0 0 0 0 0 0 0 0 0 0 0 0	0.0 0.0 6.0 0.0 0.0 0.0 0.0 0.0 0.0 0.0	0 0 0 0 0 0 0 0 0 0 0 0 0 0 0 0 0 0 0	0 0 0 0 0 0 0 0 0 0 0 0 0 0 0 0 0 0 0
12/23 12/30 SEASON TO POSTSEAS 1/6 1/12 1/20 2/3 POSTSEAS Date 9/10 9/16 9/23 9/27 10/7 10/14 10/21 11/4 11/18 11/18 11/25 12/2 12/9	N.Y. GIANTS at Cincinnati OTALS GON INDIANAPOLIS at Denver at New England at San Francisco GON TOTALS Opponent CINCINNATI at Philadelphia NEW ENGLAND CLEVELAND at Kansas City DALLAS at Houston at Cleveland OAKLAND at Pittsburgh at San Diego PITTSBURGH at Washington	1 1 1 1 1 1 1 1 4 4 No 1 3 2 1 1 0 0 2 3 3 2 7 0 3	0 1 3 0 0 0 0 1 1 1 PL FC 0 0 1 2 1 0 1 2 0 1 0 0 1 0 0 1 0 0 1 0 0 0 0	1 3 30 30 1 2 1 1 5 5 UNT RETU Yds 9 34 19 0 10 0 0 7 36 66 66 61 0 25	7 36 406 8 77 6 56 147 JRNS Avg 9.0 11.3 9.5 0.0 0.0 0.0 0.0 3.5 12.0 33.0 8.7 0.0 8.3	7.0 12.0 13.5 8.0 38.5 6.0 56.0 29.4 Lg 9 18 19 0 10 0 7 7 13 63t 23 0 11	7 24 47 8 70t 6 56t 70t TD 0 0 0 0 0 0 0 0 0 0 0 0 0 0 0 0 0 0	0 0 1 0 1 0 1	0 0 0 1 0 0 0 0 0 0 0 0 0 0 0 0 0 0 0 0	0 0 0 0 0 0 0 0 0 0 0 0 0 0 0 0 0 0 0	0.0 0.0 0.0 0.0 0.0 0.0 0.0 0.0 0.0 0.0	0 0 0 0 0 0 0 0 0 0 0 0 0 0 0 0 0 0 0	0 0 0 0 0 0 0 0 0 0 0 0 0 0 0 0 0 0 0
12/23 12/30 SEASON TO POSTSEAS 1/6 1/12 1/20 2/3 POSTSEAS Date 9/10 9/16 9/23 9/27 10/7 10/14 10/21 11/4 11/11 11/18 11/25 12/2	N.Y. GIANTS at Cincinnati OTALS GON INDIANAPOLIS at Denver at New England at San Francisco GON TOTALS Opponent CINCINNATI at Philadelphia NEW ENGLAND CLEVELAND at Kansas City DALLAS at Houston at Cleveland OAKLAND at Pittsburgh at San Diego PITTSBURGH	1 1 1 1 1 1 1 1 4 4 No 1 3 2 1 1 0 0 2 3 3 2 7 0	0 1 3 0 0 0 0 1 1 1 FC 0 0 1 2 1 0 1 2 1 0 0 4 0 0 1 0 1 0 0 1 0 1 0 0 1 0 0 1 0	1 3 30 30 1 2 1 1 5 5 UNT RETU Yds 9 34 19 0 10 0 7 7 36 66 66 61 0	7 36 406 8 77 6 56 147 JRNS Avg 9.0 11.3 9.5 0.0 10.0 0.0 3.5 12.0 33.0 8.7 0.0	7.0 12.0 13.5 8.0 38.5 6.0 56.0 29.4 Lg 9 18 19 0 0 0 7 7 13 63t 23 0	7 24 47 8 70t 6 56t 70t TD 0 0 0 0 0 0 0 0 0 0 0 0 0 0 0 0 0 0	0 0 1 0 1 0 1	0 0 0 1 0 0 0 0 0 0 0 0 0 0 0 0 0 0 0 0	0 0 0 0 0 0 0 0 0 0 0 0 0 0 0 0 0 0 0	0.0 0.0 6.0 0.0 0.0 0.0 0.0 0.0 0.0 0.0	0 0 0 0 0 0 0 0 0 0 0 0 0 0 0 0 0 0 0	0 0 0 0 0 0 0 0 0 0 0 0 0 0 0 0 0 0 0
12/23 12/30 SEASON TO POSTSEAS 1/6 1/12 1/20 2/3 POSTSEAS Date 9/10 9/16 9/23 9/27 10/7 10/14 10/21 11/4 11/11 11/18 11/25 12/2 12/9 12/16 12/23 12/30	N.Y. GIANTS at Cincinnati OTALS GON INDIANAPOLIS at Denver at New England at San Francisco GON TOTALS Opponent CINCINNATI at Philadelphia NEW ENGLAND CLEVELAND at Kansas City DALLAS at Houston at Cleveland OAKLAND at Pittsburgh at San Diego PITTSBURGH at Washington DENVER N.Y. GIANTS at Cincinnati	1 1 16 1 1 1 1 1 4 No 1 3 2 1 1 0 0 2 3 2 7 0 0 3 4 7 1	0 1 3 0 0 0 1 1 1 FC 0 0 1 2 1 0 4 0 0 2 0	1 3 30 30 1 2 1 1 5 5 4 1 1 5 5 4 1 1 1 5 5 6 6 6 6 6 6 6 6 6 6 6 6 6 6 6	7 36 406 8 77 6 56 147 JRNS Avg 9.0 11.3 9.5 0.0 10.0 0.0 3.5 12.0 33.0 8.7 0.0 8.3 3.0 8.3 8.3 8.3 8.3 8.3 8.3 8.3 8.3 8.3 8.3	7.0 12.0 13.5 8.0 38.5 6.0 56.0 29.4 Lg 9 18 19 0 0 7 7 13 63t 23 0 11 10 13 6	7 24 47 8 8 70t 6 56t 70t TD 0 0 0 0 0 0 0 0 0 0 0 0 0 0 0 0 0 0	0 0 1 0 1 0 1	0 0 0 1 0 0 0 0 0 0 0 0 0 0 0 0 0 0 0 0	0 0 0 0 0 0 0 0 0 0 0 0 0 0 159 196 80 105 58 46 74 145 112 51 141	0.0 0.0 0.0 0.0 0.0 0.0 0.0 0.0	0 0 0 0 0 0 0 0 0 0 0 0 0 0 0 0 0 0 0	TD 0 0 0 0 0 0 0 0 0 0 0 0 0 0 0 0 0 0 0
12/23 12/30 SEASON TO POSTSEAS 1/6 1/12 1/20 2/3 POSTSEAS Date 9/10 9/16 9/23 9/27 10/7 10/14 10/21 11/4 11/11 11/18 11/25 12/2 12/9 12/16 12/23	N.Y. GIANTS at Cincinnati OTALS GON INDIANAPOLIS at Denver at New England at San Francisco GON TOTALS Opponent CINCINNATI at Philadelphia NEW ENGLAND CLEVELAND at Kansas City DALLAS at Houston at Cleveland OAKLAND at Pittsburgh at San Diego PITTSBURGH at Washington DENVER N.Y. GIANTS at Cincinnati	1 16 1 1 1 1 1 4 No 1 3 2 1 1 0 0 2 3 2 7 0 0 3 4 7	0 1 3 0 0 0 1 1 1 PL FC 0 0 1 2 1 0 4 0 2 0 0 1	1 3 30 30 1 2 1 1 5 5 SINT RETU Yds 9 34 19 0 10 0 7 36 66 61 0 25 12 56	7 36 406 8 77 6 56 147 JRNS Avg 9.0 11.3 9.5 0.0 10.0 0.0 3.5 12.0 33.0 8.3 3.0 8.0	7.0 12.0 13.5 8.0 38.5 6.0 56.0 29.4 Lg 9 10 0 0 7 13 63t 23 0 11 10 13	7 24 47 8 8 70t 6 56t 70t TD 0 0 0 0 0 0 0 0 0 0 0 0 0 0 0 0 0 0	0 0 1 0 1 0 1	0 0 0 1 0 0 0 0 0 0 0 0 0 0 0 0 0 0 0 0	0 0 0 0 0 0 0 0 0 0 0 0 0 0 0 0 0 0 0	0.0 0.0 6.0 0.0 0.0 0.0 0.0 0.0 0.0 0.0	0 0 0 0 0 0 0 0 0 0 0 0 0 0 0 0 0 0 0	0 0 0 0 0 0 0 0 0 0 0 0 0 0 0 0 0 0 0
12/23 12/30 SEASON TO POSTSEAS 1/6 1/12 1/20 2/3 POSTSEAS Date 9/10 9/16 9/23 9/27 10/7 10/14 10/21 11/4 11/11 11/18 11/25 12/2 12/9 12/16 12/23 12/30 SEASON TO	N.Y. GIANTS at Cincinnati OTALS GON INDIANAPOLIS at Denver at New England at San Francisco GON TOTALS Opponent CINCINNATI at Philadelphia NEW ENGLAND CLEVELAND at Kansas City DALLAS at Houston at Cleveland OAKLAND at Pittsburgh at San Diego PITTSBURGH at Washington DENVER N.Y. GIANTS at Cincinnati OTALS GON	1 1 1 1 1 1 1 1 1 1 4 4 No 1 1 3 2 1 1 1 0 0 2 3 2 7 0 3 4 7 7 1 37	0 1 3 0 0 0 0 1 1 1 1 PL FC 0 0 1 2 0 4 0 2 0 1 1 0 1 1 0 1 0 1 0 1 0 1 0 1 0 1	1 3 30 30 1 2 1 1 5 5 5 5 10 10 0 0 0 7 7 36 66 66 61 0 25 5 12 56 6 341	7 36 406 8 77 6 56 147 JRNS Avg 9.0 11.3 9.5 0.0 0.0 0.0 3.5 12.0 33.0 8.7 0.0 8.3 3.0 8.3 9.0 9.0	7.0 12.0 13.5 8.0 38.5 6.0 56.0 29.4 Lg 9 18 19 0 0 0 7 7 13 63t 23 0 11 10 13 63t	7 24 47 8 70t 6 56t 70t 0 0 0 0 0 0 0 0 0 0 0 0 1	0 0 1 0 1 0 1	0 0 0 1 0 0 0 0 0 0 0 0 0 0 0 0 0 0 0 0	0 0 0 0 0 0 0 0 0 0 0 0 0 0 0 159 196 80 105 58 46 74 145 112 51 141 1,167	0.0 0.0 6.0 0.0 0.0 0.0 0.0 0.0 0.0 0.0	0 0 0 0 0 0 0 0 0 0 0 0 0 0 0 0 0 0 0	0 0 0 0 0 0 0 0 0 0 0 0 0 0 0 0 0 0 0
12/23 12/30 SEASON TO POSTSEAS 1/6 1/12 1/20 2/3 POSTSEAS Date 9/10 9/16 9/23 9/27 10/7 10/14 10/21 11/4 11/11 11/18 11/25 12/2 12/9 12/16 12/23 12/30 SEASON TO	N.Y. GIANTS at Cincinnati OTALS GON INDIANAPOLIS at Denver at New England at San Francisco GON TOTALS Opponent CINCINNATI at Philadelphia NEW ENGLAND At Kansas City DALLAS at Houston at Cleveland OAKLAND at Pittsburgh at San Diego PITTSBURGH at Washington DENVER N.Y. GIANTS at Cincinnati OTALS GON INDIANAPOLIS	1 1 1 1 1 1 1 1 1 4 4 No 1 3 2 1 1 1 0 0 2 2 3 2 7 0 3 4 7 7 1 1 37	0 1 3 0 0 0 0 1 1 1 1 FC 0 0 1 2 1 0 4 0 2 0 1 1 0 1 1 0 1 0 1 0 1 0 1 0 1 0 1	1 3 30 30 1 2 1 1 5 5 5 5 1 2 5 6 6 6 3 3 4 1 5 5 7	7 36 406 8 77 6 56 147 JRNS Avg 9.0 11.3 9.5 0.0 0.0 0.0 3.5 12.0 33.0 8.7 0.0 8.3 3.0 8.9 9.0 12.0 9.0 12.0 12.0 12.0 12.0 13.0 14.0 14.0 14.0 14.0 14.0 14.0 14.0 14	7.0 12.0 13.5 8.0 38.5 6.0 56.0 29.4 Lg 9 18 19 0 0 0 7 7 13 63t 23 0 11 10 13 63t	7 24 47 8 70t 6 56t 70t TD 0 0 0 0 0 0 0 0 0 0 0 1 1	0 0 1 0 1 0 1	0 0 0 1 0 0 0 0 0 0 0 0 0 0 0 0 0 0 0 0	0 0 0 0 0 0 0 0 0 0 0 0 0 0 0 0 0 0 0	0.0 0.0 0.0 0.0 0.0 0.0 0.0 0.0 0.0 0.0	0 0 0 0 0 0 0 0 0 0 0 0 0 0 0 0 0 0 0	0 0 0 0 0 0 0 0 0 0 0 0 0 0 0 0 0 0 0
12/23 12/30 SEASON TO POSTSEAS 1/6 1/12 1/20 2/3 POSTSEAS Date 9/10 9/16 9/23 9/27 10/7 10/14 10/21 11/4 11/11 11/18 11/25 12/2 12/9 12/16 12/23 12/30 SEASON TO	N.Y. GIANTS at Cincinnati OTALS GON INDIANAPOLIS at Denver at New England at San Francisco GON TOTALS Opponent CINCINNATI at Philadelphia NEW ENGLAND CLEVELAND at Kansas City DALLAS at Houston at Cleveland OAKLAND at Pittsburgh at San Diego PITTSBURGH at Washington DENVER N.Y. GIANTS at Cincinnati OTALS GON INDIANAPOLIS at Denver	1 1 1 1 1 1 1 1 1 1 4 4 No 1 1 3 2 1 1 1 0 0 2 3 2 7 0 3 4 7 7 1 37	0 1 3 0 0 0 0 1 1 1 1 PL FC 0 0 1 2 0 4 0 2 0 1 1 0 1 1 0 1 0 1 0 1 0 1 0 1 0 1	1 3 30 30 1 2 1 1 5 5 5 5 10 10 0 0 0 7 7 36 66 66 61 0 25 5 12 56 6 341	7 36 406 8 77 6 56 147 JRNS Avg 9.0 11.3 9.5 0.0 0.0 0.0 3.5 12.0 33.0 8.7 0.0 8.3 3.0 8.3 9.0 9.0	7.0 12.0 13.5 8.0 38.5 6.0 56.0 29.4 Lg 9 18 19 0 0 0 7 7 13 63t 23 0 11 10 13 63t	7 24 47 8 70t 6 56t 70t 0 0 0 0 0 0 0 0 0 0 0 0 1	0 0 1 0 1 0 1	0 0 0 1 0 0 0 0 0 0 0 0 0 0 0 0 0 0 0 0	0 0 0 0 0 0 0 0 0 0 0 0 0 0 0 159 196 80 105 58 46 74 145 112 51 141 1,167	0.0 0.0 6.0 0.0 0.0 0.0 0.0 0.0 0.0 0.0	0 0 0 0 0 0 0 0 0 0 0 0 0 0 0 0 0 0 0	0 0 0 0 0 0 0 0 0 0 0 0 0 0 0 0 0 0 0
12/23 12/30 SEASON TO POSTSEAS 1/6 1/12 1/20 2/3 POSTSEAS Date 9/10 9/16 9/23 9/27 10/7 10/14 10/21 11/4 11/18 11/25 12/2 12/9 12/16 12/23 12/30 SEASON TO POSTSEAS 1/6 1/12 1/20 2/3	N.Y. GIANTS at Cincinnati OTALS GON INDIANAPOLIS at Denver at New England at San Francisco GON TOTALS Opponent CINCINNATI at Philadelphia NEW ENGLAND At Kansas City DALLAS at Houston at Cleveland OAKLAND at Pittsburgh at San Diego PITTSBURGH at Washington DENVER N.Y. GIANTS at Cincinnati OTALS GON INDIANAPOLIS	1 1 1 1 1 1 1 1 1 4 4 No 1 3 2 1 1 1 0 0 2 3 2 7 0 3 4 7 7 1 3 7 3 7	0 1 3 0 0 0 0 1 1 1 1 PL FC 0 0 1 2 1 0 4 0 2 0 1 1 0 1 0 1 0 1 0 1 0 1 0 1 0 1 0	1 3 30 30 1 2 1 1 5 5 5 5 6 6 6 6 6 6 6 6 6 6 6 6 6 6	7 36 406 8 77 6 56 147 JRNS Avg 9.0 11.3 9.5 0.0 0.0 0.0 3.5 12.0 33.0 8.7 0.0 8.3 3.0 8.0 6.0 9.2	7.0 12.0 13.5 8.0 38.5 6.0 56.0 29.4 Lg 9 18 19 0 0 7 13 63t 23 0 11 10 13 6 63t	7 24 47 8 70t 6 56t 70t TD 0 0 0 0 0 0 0 0 0 0 0 1 1	0 0 1 0 1 0 1	0 0 0 1 0 0 0 0 0 0 0 0 0 0 0 0 0 0 0 0	0 0 0 0 0 0 0 0 0 0 0 0 0 0 0 0 0 0 0	0.0 0.0 0.0 0.0 0.0 0.0 0.0 0.0 0.0 0.0	0 0 0 0 0 0 0 0 0 0 0 0 0 0 0 0 0 0 0	0 0 0 0 0 0 0 0 0 0 0 0 0 0 0 0 0 0 0

JONES' 2011 GAME-BY-GAME STATISTICS

				DI	ECEIVIN		GAIVIE-E	OI-GAIVIE S	DIAIISIICS	DI	JSHING		
Date	Opponent	GP	GS	Rec	Yds	Avg	Lg	TD	No	Yds	Avg	Lg	TD
9/11	INDIANAPOLIS	1	0	3	43	14.3	25	0	0	0	0.0	0	0
9/18	at Miami	1	1	3	48	16.0	31	0	0	0	0.0	0	0
9/25	at New Orleans	1	0	1	0	0.0	0	0	0	0	0.0	0	0
10/2	PITTSBURGH	1	0	0	0	0.0	0	0	0	0	0.0	0	0
10/9	OAKLAND	1	1	1	9	9.0	9	0	0	0	0.0	0	0
10/16	at Baltimore	1	1	4	76	19.0	32t	1	0	0	0.0	0	0
10/23	at Tennessee	1	1	2	27	13.5	20	0	1	-4	-4.0	-4	0
10/30 11/6	JACKSONVILLE CLEVELAND	1 1	1 1	3 2	59 28	19.7 14.0	28 16	0 0	0	0 0	0.0	0 0	0 0
11/0	at Tampa Bay	1	1	2	26 87	43.5	80t	1	1	2	2.0	2	0
11/27	at Jacksonville	1	0	1	10	10.0	10	0	0	0	0.0	0	0
12/4	ATLANTA	1	0	0	0	0.0	0	0	0	Ō	0.0	0	0
12/11	at Cincinnati	1	1	3	39	13.0	18	0	0	0	0.0	0	0
12/18	CAROLINA	1	1	1	24	24.0	24	0	0	0	0.0	0	0
12/22	at Indianapolis	1	1	2	27	13.5	17	0	1	15	15.0	15	0
1/1	TENNESSEE	1	0	3	35	11.7	20	0	1	4	4.0	4	0
SEASON	TOTALS	16	10	31	512	16.5	80t	2	4	17	4.3	15	0
POSTSEA	ASON												
1/7	CINCINNATI	1	0	0	0	0.0	0	0	0	0	0.0	0	0
1/15	at Baltimore	1	0	0	0	0.0	0	0	0	0	0.0	0	0
POSTSEA	SON TOTALS	2	0	0	0	0.0	0	0	0	0	0.0	0	0
			DI	INT DETI	IDMC					KICK	OFF RET	HDMC	
Date	Opponent	No	FC	JNT RETI Yds	Avg	Lg	TD		No	Yds	OFF KET Avg	Lq	TD
9/11	INDIANAPOLIS	3	0	91	30.3	79t	1		0	0	0.0	0	0
9/18	at Miami	2	0	36	18.0	40	0		0	0	0.0	0	0
9/25	at New Orleans	2	0	5	2.5	5	0		0	0	0.0	0	0
10/2	PITTSBURGH	3	0	17	5.7	13	0		0	0	0.0	0	0
10/9	OAKLAND	5	1	33	6.6	17	0		0	0	0.0	0	0
10/16	at Baltimore	1	1	4	4.0	4	0		0	0	0.0	0	0
10/23	at Tennessee	0	0	0	0.0	0	0		0	0	0.0	0	0
10/30 11/6	JACKSONVILLE	5 2	0	56 56	11.2 28.0	33 50	0 0		0	0 0	0.0	0 0	0
11/0	CLEVELAND at Tampa Bay	4	2	10	28.0	50 11	0		0	0	0.0 0.0	0	0 0
11/13	at Jacksonville	7	1	91	13.0	42	0		0	0	0.0	0	0
12/4	ATLANTA	3	i 1	10	3.3	8	Ö		0	ő	0.0	Ő	Ő
12/11	at Cincinnati	4	0	30	7.5	12	0		0	0	0.0	0	0
12/18	CAROLINA	5	0	63	12.6	42	0		0	0	0.0	0	0
12/22	at Indianapolis	3	1	16	5.3	10	0		0	0	0.0	0	0
1/1	TENNESSEE	0	0	0	0.0	0	0		0	0	0.0	0	0
SEASON	TOTALS	49	7	518	10.6	79t	1		0	0	0.0	0	0
POSTSEA	ASON												
1/7	CINCINNATI	3	0	12	4.0	7	0		0	0	0.0	0	0
1/15	at Baltimore	6	0	4	0.7	9	0		0	0	0.0	0	0
POSTSEA	ISON TOTALS	9	0	16	1.8	9	0		0	0	0.0	0	0
				JOI	NES' 20	10 GAM	E-BY-G	AME STATI	ISTICS				
					ECEIVIN						JSHING		
Date	Opponent	GP	GS	Rec	Yds	Avg	Lg	TD	No	Yds	Avg	Lg	TD
9/12	INDIANAPOLIS	1	1	2	29	14.5	23	0	0	0	0.0	0	0
9/19 9/26	at Washington DALLAS	1 1	0 1	6 5	53 51	8.8 10.2	20 15	1 0	0	0 0	0.0	0 0	0 0
10/3	at Oakland	1	1	1	12	12.0	12	0	0	0	0.0	0	0
10/10	N.Y. GIANTS	•			12	12.0		ACTIVE	· ·	O	0.0	O	O
10/17	KANSAS CITY	1	0	4	45	11.3	17	0	0	0	0.0	0	0
11/1	at Indianapolis	1	0	2	6	3.0	5	0	0	0	0.0	0	0
11/7	SAN DIEĠO	1	0	4	41	10.3	17	0	0	0	0.0	0	0
11/14	at Jacksonville	1	0	1	5	5.0	5	0	0	0	0.0	0	0
11/21	at N.Y. Jets	1	1	0	0	0.0	0	0	1	10	10.0	10	0
11/28 12/2	TENNESSEE at Philadelphia	1 1	0 0	2 2	13 20	6.5 10.0	9 12	0 1	0	0 0	0.0	0 0	0 0
12/2	BALTIMORE	1 1	0	2 5	20 52	10.0	12 26	1	0	0	0.0	0	0
12/13	at Tennessee	1	1	7	50	7.1	11	0	0	0	0.0	0	0
12/26	at Denver	1	1	5	115	23.0	47	Ö	1	-3	-3.0	-3	0
1/2	JACKSONVILLE	1	1	5	70	14.0	32	0	0	0	0.0	0	0
SEASON	TOTALS	15	7	51	562	11.0	47	3	2	7	3.5	10	0

			PU	INT RETI	JRNS					KICK	OFF RET	URNS	
Date	Opponent	No	FC	Yds	Avg	Lg	TD		No	Yds	Avg	Lg	TD
9/12	INDIANAPOLIS	1	2	39	39.0	39	0		2	46	23.0	23	0
9/19	at Washington	4	0	28	7.0	13	0		0	0	0.0	0	0
9/26	DALLAS	2	0	12	6.0	7	0		0	0	0.0	0	0
10/3	at Oakland	2	1	18	9.0	14	0		0	0	0.0	0	0
10/10	N.Y. GIANTS						IN	ACTIVE					
10/17	KANSAS CITY	1	1	0	0.0	0	0		1	30	30.0	30	0
11/1	at Indianapolis	2	0	10	5.0	9	0		7	172	24.6	35	0
11/7	SAN DIEGO	0	1	0	0.0	0	0		_				_
11/14	at Jacksonville	0	2	0	0.0	0	0		2	40	20.0	22	0
11/21	at N.Y. Jets	1	1	9	9.0	9	0		6	84	14.0	23	0
11/28	TENNESSEE	5	1	23	4.6	14	0		0	0	0.0	0	0
12/2	at Philadelphia	1	2	-3 17	-3.0	-3 10	0		0	0	0.0	0	0
12/13	BALTIMORE	4	1	16	4.0	10	0		0	0	0.0	0	0
12/19 12/26	at Tennessee	1 2	2 1	12 14	12.0	12 12	0		0	0	0.0	0 0	0 0
1/2	at Denver JACKSONVILLE	3	0	14 26	7.0 8.7	13	0		0	0	0.0 0.0	0	0
SEASON T		29	15	204	7.0	39	0		23	4 94	21.5	35	0
JLAJON I	OTALS	27	13	204	7.0	37	U		23	474	21.5	33	U
				JOI	NES' 20	09 GAM	E-BY-G	AME STATIS	TICS				
				RI	CEIVIN	IG				R	USHING		
Date	Opponent	GP	GS	Rec	Yds	Avg	Lg	TD	No	Yds	Avg	Lg	TD
9/13	N.Y. JETS	1	0	0	0	0.0	0	0	0	0	0.0	0	0
9/20	at Tennessee	1	1	2	73	36.5	44	1	0	0	0.0	0	0
9/27	JACKSONVILLE	1	0	2	23	11.5	18t	1	0	0	0.0	0	0
10/4	OAKLAND	1	0	1	6	6.0	6	0	0	0	0.0	0	0
10/11	at Arizona	1	0	1	4	4.0	4	0	0	0	0.0	0	0
10/18	at Cincinnati	1	0	2	29	14.5	23t	1	0	0	0.0	0	0
10/25	SAN FRANCISCO		0	0	0	0.0	0	0	0	0	0.0	0	0
11/1	at Buffalo	1	0	1	36	36.0	36	0	1	17	17.0	17	0
11/8	at Indianapolis	1	0	4	67	16.8	45	0 A CTIVE	1	5	5.0	5	0
11/23 11/29	TENNESSEE	1	0	3	27	0.0	10t	ACTIVE	0	0	0.0	0	0
12/6	INDIANAPOLIS at Jacksonville	1	0	3	27	9.0		1 ACTIVE	0	0	0.0	0	0
12/0	SEATTLE	1	0	1	11	11.0	11	0	0	0	0.0	0	0
12/13	at St. Louis	1	0	3	17	5.7	9	0	1	0	0.0	0	0
12/27	at Miami	1	0	2	79	39.5	44t	1	0	0	0.0	0	0
1/3	NEW ENGLAND	1	0	5	65	13.0	17	1	0	0	0.0	0	0
SEASON T		14	1	27	437	16.2	45	6	3	22	7.3	17	Ő
D-4-	0	NI-		INT RETI			TD		NI-		OFF RET		TD
Dat e 9/13	Opponent	No	FC	Yds	Avg	Lg	TD		No	Yds	Avg	Lg	TD
9/13 9/20	N.Y. JETS	0	3	0 14	0.0	0	0		5 2	118	23.6	32	0
9/20 9/27	at Tennessee JACKSONVILLE	2 1	2 2	13	7.0 13.0	16 13	0		6	50 152	25.0 25.3	26 36	0 0
10/4	OAKLAND	7	1	60	8.6	23	0		1	95	95.0	95t	1
10/4	at Arizona	5	1	100	20.0	62	0		0	0	0.0	0	0
10/18	at Cincinnati	5	1	47	9.4	30	0		0	0	0.0	0	0
10/25	SAN FRANCISCO		0	26	5.2	12	0		0	0	0.0	0	0
11/1	at Buffalo	4	0	73	18.3	52	0		1	22	22.0	22	0
11/8	at Indianapolis	0	3	0	0.0	0	0		5	113	22.6	26	0
11/23	TENNESSEE	-	-	-		-	-	ACTIVE	-				-
11/29	INDIANAPOLIS	2	0	8	4.0	4	0		1	29	29.0	29	0
12/6	at Jacksonville						IN	ACTIVE					
12/13	SEATTLE	5	0	56	11.2	22	0		0	0	0.0	0	0
12/20	at St. Louis	0	0	0	0.0	0	0		0	0	0.0	0	0
12/27	at Miami	2	1	-2	-1.0	0	0		3	59	19.7	22	0
1/3	NEW ENGLAND	1	0	31	31.0	31	0		0	0	0.0	0	0
SEASON T	UIALS	39	14	426	10.9	62	0		24	638	26.6	95t	1

JONES' 2008 GAME-BY-GAME STATISTICS

				RI	ECEIVIN					F	USHING		
Date	Opponent	GP	GS	Rec	Yds	Avg	Lg	TD	N	yds Y	Avg	Lg	TD
9/7	at Pittsburgh	1	0	0	0	0.0	0	0		0 0	0.0	0	0
9/21	at Tennessee	1	0	0	0	0.0	0	0		0 0	0.0	0	0
9/28	at Jacksonville	1	0	1	5	5.0	5	0		0 0	0.0	0	0
10/5	INDIANAPOLIS	1 1	0 0	0	0	0.0 0.0	0 0	0		0 0	0.0	0	0
10/12 10/19	MIAMI DETROIT	1	0	0	0	0.0	0	0		0	0.0 0.0	0 0	0 0
10/17	CINCINNATI	1	0	0	0	0.0	0	0		0 0	0.0	0	0
11/2	at Minnesota	i	0	1	31	31.0	31	0		0	0.0	0	0
11/9	BALTIMORE	1	0	1	45	45.0	45	0		0	0.0	0	0
11/16	at Indianapolis	1	0	0	0	0.0	0	0		0	0.0	0	0
11/23	at Cleveland	1	0	0	0	0.0	0	0		0 0	0.0	0	0
12/1	JACKSONVILLE	1	0	0	0	0.0	0	0		1 -5	-5.0	-5	0
12/7	at Green Bay	1	0	0	0	0.0	0	0		0 0	0.0	0	0
12/14	TENNESSEE	1	0	0	0	0.0	0	0		0 0	0.0	0	0
12/21	at Oakland	1	0	0	0	0.0	0	0		0 0	0.0	0	0
12/28 SEASON	CHICAGO	1	0	0	0	0.0	0	0		0 1 -5	0.0	0	0
SEASUN	IUIALS	16	0	3	81	27.0	45	0		1 -5	-5.0	-5	0
			PL	JNT RET	JRNS					KICI	COFF RET	URNS	
Date	Opponent	No	FC	Yds	Avg	Lg	TD		N	yds Y	Avg	Lg	TD
9/7	at Pittsburgh	2	0	5	2.5	5	0			0 0	0.0	0	0
9/21	at Tennessee	4	2	45	11.3	33	0			0 0	0.0	0	0
9/28	at Jacksonville	2	0	23	11.5	17	0			0	0.0	0	0
10/5	INDIANAPOLIS	0	1	1	0.0	0	0			0 0	0.0	0	0
10/12 10/19	MIAMI	4 2	1 1	87 -12	21.8	70t	1 0			0 0	0.0	0	0
10/19	DETROIT CINCINNATI	1	2	-12 73	-6.0 73.0	1 73t	1			3 58	0.0 19.3	30	0 0
11/2	at Minnesota	2	1	73 -1	-0.5	73t 1	0			4 70	17.5	23	0
11/9	BALTIMORE	0	2	0	0.0	0	0			0 0	0.0	0	0
11/16	at Indianapolis	1	0	39	39.0	39	0			5 152	25.3	27	0
11/23	at Cleveland	2	0	18	9.0	11	0			0 0	0.0	0	0
12/1	JACKSONVILLE	1	2	28	28.0	28	0			0 0	0.0	0	0
12/7	at Green Bay	5	0	20	4.0	14	0			0 0	0.0	0	0
12/14	TENNESSEE	2	2	15	7.5	11	0			0	0.0	0	0
12/21	at Oakland	2	1	30	15.0	23	0			0 0	0.0	0	0
12/28	CHICAGO	2	2	16	8.0	12	0			0	0.0	0	0
SEASON	IUIALS	32	17	386	12.1	73t	2		1	3 280	21.5	30	0
				JOI	NES' 20	07 GAM	E-BY-GA	AME STAT	ISTICS				
					ECEIVIN					F	USHING		
Date	Opponent	GP	GS	Rec	Yds	Avg	Lg	TD	N		Avg	Lg	TD
9/9	KANSAS CITY	1	0	2	33	16.5	26	0		1 4	4.0	4	0
9/16	at Carolina	1	0	0	0	0.0	0	0		0 0	0.0	0	0
9/23	Indianapolis	1	1	3	26	8.7	13	0		1 3	3.0	3	0
9/30	at Atlanta							ACTIVE					
10/7	MIAMI at Jacksonvilla	1	0	0	0	0.0		ACTIVE		n n	0.0	0	0
10/14 10/21	at Jacksonville TENNESSEE	1 1	0 1	0 3	0 11	0.0 3.7	0 12	0 0		0 0	0.0	0 0	0
10/21	at San Diego	1	1	5 5	51	10.2	22	0		0	0.0	0	0
11/4	at Oakland	1	0	0	0	0.0	0	0		0 0	0.0	0	0
11/18	NEW ORLEANS	1	0	0	0	0.0	0	0		0	0.0	0	0
11/25	at Cleveland	1	0	1	14	14.0	14	0		1 -8	-8.0	-8	0
12/2	at Tennessee	1	0	0	0	0.0	0	0		0 0	0.0	0	0
12/9	TAMPA BAY	1	0	0	0	0.0	0	0		0 0	0.0	0	0
12/13	DENVER	1	0	0	0	0.0	0	0		0	0.0	0	0
12/23	at Indianapolis	1	0	0	0	0.0	0	0		0 0	0.0	0	0
12/30	JACKSONVILLE	1	0	1	14	14.0	14	0		0 0	0.0	0	0
SEASON	IUIALS	14	3	15	149	9.9	26	0		3 -1	-0.3	4	0

			Р	UNT RET	URNS					KICK	OFF RET	TURNS	
Date	Opponent	No	FC	Yds	Avg	Lg	TD		No	Yds	Avg	Lg	TD
9/9	KANSAS CITY	4	0	14	3.5	9	0		0	0	0.0	Ō	0
9/16	at Carolina	2	1	32	16.0	33	0		0	0	0.0	0	0
9/23	Indianapolis	2	0	86	43.0	74	0		0	0	0.0	0	0
9/30	at Atlanta							IACTIVE					
10/7	MIAMI	_	_	_		_		IACTIVE	_	_		_	_
10/14	at Jacksonville	0	0	0	0.0	0	0		0	0	0.0	0	0
10/21	TENNESSEE	1	0	5	5.0	5	0		2	41	20.5	23	0
10/28	at San Diego	3	0	13	4.3	7	0		1	19	19.0	19	0
11/4 11/18	at Oakland	2	0	22 31	11.0	18	0		0	0	0.0	0	0
11/18	NEW ORLEANS	3	0		10.3	17	0		0	0	0.0	0	0
11/25	at Cleveland	1	2 1	16 -4	16.0	16	0 1		1	18	18.0 0.0	18 0	0
12/2	at Tennessee TAMPA BAY	3 2	2	-4 4	-1.3 2.0	0 7	0		0	0	0.0	0	0
12/9	DENVER	2	0	5	2.5	4	0		0	0	0.0	0	0
12/13	at Indianapolis	1	1	12	12.0	12	0		0	0	0.0	0	0
12/23	JACKSONVILLE	4	0	50	12.5	15	0		0	0	0.0	0	0
	N TOTALS	30	7	286	9.5	74	0		4	78	19.5	23	0
JLAJO	NIOIALS	30	,	200	7.5	, ,	U		7	70	17.5	23	U
					JC	ONES' CA	AREER	TOTALS					
				R	ECEIVIN	IG				RI	USHING		
Year	Team	GP	GS	Rec	Yds	Avg	Lg	TD	No	Yds	Avg	Lg	TD
2007	Houston	14	3	15	149	9.9	26	0	3	-1	-0.3	4	0
2008	Houston	16	0	3	81	27.0	45	0	1	-5	-5.0	-5	0
2009	Houston	14	1	27	437	16.2	45	6	3	22	7.3	17	0
2010	Houston	15	7	51	562	11.0	47	3	2	7	3.5	10	0
2011	Houston	16	10	31	512	16.5	80t	2	4	17	4.3	15	0
2012	Baltimore	16	3	30	406	13.5	47	1	1	6	6.0	6	0
2013	Baltimore	12	9	37	455	12.3	66t	2	2	0	0.0	0	0
2014	Baltimore	16	0	9	131	14.6	31	0	3	16	5.3	11	0
NFL TO	OTALS	124	33	203	2,733	13.5	80t	14	19	62	3.3	17	0
			PH	NT RETU	IRNS					KICI	(OFF RI	ETURNS	
Year	Team	No	FC.	Yds	Avg	Lg	TD		No	Yds	Avg	Lg	TD
2007	Houston	30	7	286	9.5	-3 74	0		4	78	19.5	23	0
2008	Houston	32	17	386	12.1	73t	2		13	280	21.5	30	0
2009	Houston	39	14	426	10.9	62	0		24	638	26.6	95t	1
2010	Houston	29	15	204	7.0	39	0		23	494	21.5	35	0
2011	Houston	49	7	518	10.6	79t	1		2	0	0.0	4	0
2012	Baltimore	37	16	341	9.2	63t	1		38	1,167	30.7	108t	2
2013	Baltimore	19	2	237	12.5	37	0		31	892	28.8	77t	1
2014	Baltimore	30	17	275	9.2	45	0		32	978	30.6	108t	1
NFL TO	TALS	270	103	2,669	9.9	79t	4		174	4,720	27.1	108t	5

Regular-Season Single-Game Highs:
Receptions: 7, at Tennessee, 12/19/10; Receiving Yards: 115, at Denver, 12/26/10; Receiving Avg. (Min. 4 Rec.): 25.8 vs. N.Y. Jets, 11/24/13; Receiving Long: 80t, at Tampa Bay, 11/13/11; Receiving Touchdowns: 1, 14 times, last vs. N.Y. Jets, 11/24/13; Rushing Attempts: 1, 19 times, last at Miami, 12/7/14; Rushing Yards: 17, at Buffalo, 11/1/09; Rushing Long: 17, at Buffalo, 11/1/09.

JONES' CAREER TOTALS POSTSEASON

				RI	ECEIVIN	IG				RI	JSHING		
Year	Team	GP	GS	Rec	Yds	Avg	Lg	TD	No	Yds	Avg	Lg	TD
2011	Houston	2	0	0	0	0.0	Ō	0	0	0	0.0	Ō	0
2012	Baltimore	4	1	5	147	29.4	70t	2	0	0	0.0	0	0
2014	Baltimore	2	0	1	3	3.0	3	0	0	0	0.0	0	0
NFL TO	OTALS	8	1	6	150	25.0	70t	2	0	0	0.0	0	0
		PUNT R	ETURN	IS					KICKO	FF RETI	JRNS		
Year	Team	PUNT R No	ETURN FC	IS Yds	Avg	Lg	TD		KICKO No	FF RETI Yds	JRNS Avg	Lg	TD
Year 2011	Team Houston			-	Avg 1.8	Lg 9	TD 0					Lg 0	TD 0
		No	FC	Yds	•					Yds	Avg	Lg 0 108t	
2011	Houston	No 9	FC 0	Yds 16	1.8	9	0		No 0	Yds 0	Avg 0.0	Ō	

64 Doug Legursky - C/G

HEIGHT – 6-1
WEIGHT – 323
COLLEGE – Marshall
BORN – June 9, 1986
BIRTHPLACE – Beckley, W.V.
HOW ACQUIRED – FA – '15
NFL EXPERIENCE – 7th year

PRO (65-30/4-2): Signed by the Steelers on September 6, 2015...released by the Steelers on September 5, 2015...signed by the Steelers on August 25, 2015...placed on the San Diego Chargers' Reserve/Injured List due to a knee injury on October 6, 2014...signed by the Chargers on September 11, 2014...released by the Buffalo Bills on August 30, 2014...signed with the Bills as an unrestricted free agent (from Pittsburgh) on June 5, 2013...signed his one-year restricted free agent tender on April 12, 2012...re-signed with the Steelers on February 12, 2009...signed to the Steelers' practice squad on October 1, 2008...released by the Steelers on August 30, 2008...re-signed by the Steelers on August 2, 2008...released by the Steelers on June 28, 2008...originally signed as an undrafted rookie free agent by the Steelers on April 28, 2008...

2014 (2-2) (SD): Signed by the Chargers on September 11, 2014...started at C for two games (9/28 vs. Jacksonville and 10/5 vs. N.Y. Jets)...the Chargers totaled 400 or more net yards in his two starts...placed on the Chargers' Reserve/Injured List due to a knee injury on October 6, 2014.

2013 (12-11) (BUF): Inactive for the first four games (9/8 vs. New England, 9/15 vs. Carolina, 9/22 at N.Y. Jets and 9/29 vs. Baltimore)...played in the final 12 games of the season, starting the final 11 at LG...in those 11 starts, the Bills rushed for 100 or more yards in five games, including two with 200 or more yards.

2012 (16-3) (PIT): Played in all 16 games, starting three (two at C and one at LG).

- 9/9 at Denver: Saw significant action at RG in place of injured RG Ramon Foster.
- 10/11 at Tennessee: Saw significant action at C in place of injured C Maurkice Pouncey...helped block for QB Ben Roethlisberger to throw for 363 yards and break the Steelers' all-time record for most passing yards in franchise history.
- 10/21 at Cincinnati: Made his first start of the season at C in place of the injured Pouncey...helped block for a Steelers' offense that controlled the football for 37:30.
- 11/25 at Cleveland: Started at LG in place of Willie Colon.
- 12/2 at Baltimore: Started at C...helped block for a Steelers' offense that gained 366 total net yards.
- 12/9 vs. San Diego: Saw action at C, when Pouncey moved to LG due to the injured Colon.
- 12/30 vs. Cleveland: Saw action at RG and at C due to injuries to G David DeCastro and RT Kelvin Beachum.

2011 (10-10/1-1) (PIT): Started 10 regular-season contests and the lone postseason game on the offensive line...missed three games due to a toe injury (10/23 at Arizona, 10/30 vs. New England and 11/6 vs. Baltimore) and two games due to a shoulder injury (10/2 at Houston and 1/1 at Cleveland)...dressed but did not see action 11/13 at Cincinnati...started the AFC Wild Card Game against Denver at C in place of injured C Maurkice Pouncey.

- 9/18 vs. Seattle: Helped block for the Steelers' offense to gain 421 total yards.
- 9/25 at Indianapolis: Left the game in the fourth quarter with a shoulder injury and did not return.
- 10/9 vs. Tennessee: Helped block for Steelers' rushers to gain 174 yards and for Roethlisberger to throw for 228 yards and five touchdowns.
- 10/16 vs. Jacksonville: Left the game in the second quarter with a toe injury and did not return.
- 11/27 at Kansas City: Made his 10th career start at LG...also saw action at C in place of the injured Pouncey.
- 12/8 vs. Cleveland: Started at RG but also saw action at C in place of the injured Pouncey…helped block for the Steelers' offense to gain 416 total yards.
- 12/19 at San Francisco: Started at C in place of the injured Pouncey.
- 12/24 vs. St. Louis: Started at C in place of the injured Pouncey...left the game in the first quarter with a shoulder injury and did not return.
- AFC Wild Card Game 1/8 at Denver: Made his second consecutive postseason start at C in place of the injured Pouncey.

2010 (16-4/3-1) (PIT): Saw significant playing time on the offensive line at G and C...played in all 16 regular-season games, starting four...helped pave the way for RB Rashard Mendenhall to rush for a career-high 1,273 yards and a career-high 13 touchdowns...played in all three postseason contests and made his first career postseason start in place of injured C Maurkice Pouncey in Super Bowl XLV...helped block for Steelers' rushers to gain 121.0 yards per game during the postseason...

- 9/26 at Tampa Bay: Started his first career game at RG in place of injured RG Trai Essex...helped block for a Steelers' rushing
 attack that gained 201 yards on the ground and 387 total yards...was part of an offensive line that did not commit any penalties or
 allow a sack.
- 10/3 vs. Baltimore: Started at RG.
- 10/17 vs. Cleveland: Started at RG...helped block for Steelers' rushers to gain 121 yards on the ground...was part of an offensive line that did not allow a sack for the second time on the season.
- 10/24 at Miami: Made his fourth consecutive start at RG in place of the injured Essex...helped block for Roethlisberger to throw for 302 yards and two touchdowns.

- 11/21 vs. Oakland: Saw action on the offensive line at guard and at center...helped block for Steelers' rushers to gain 162 yards on the ground...saw action on special teams and on the offensive line in the final six games of the regular season.
- AFC Divisional Game 1/15 vs. Baltimore: Saw action on special teams and on the offensive line for the first time in his postseason career.
- AFC Championship Game 1/23 vs. N.Y. Jets: Saw action on special teams and at center in place of the injured Pouncey...helped block for Mendenhall to gain 121 yards rushing and one touchdown...was part of an offensive line that didn't commit a penalty.
- Super Bowl XLV 2/6 vs. Green Bay: Made his first career postseason start at center in place of the injured Pouncey...helped block for the Steelers' offense to gain 387 total yards and for Roethlisberger to throw for 263 yards and two touchdowns.

2009 (8-0) (PIT): Played eight games as a reserve FB and RG...dressed but did not play in the first three games (9/10 vs. Tennessee, 9/20 at Chicago and 9/27 at Cincinnati)...dressed but did not see action in four games (10/25 vs. Minnesota, 11/15 vs. Cincinnati, 12/10 at Cleveland and 12/27 vs. Baltimore).

• 10/4 vs. San Diego: Played as a reserve at FB while helping pave the way for Mendenhall to rush 165 yards in 29 attempts (5.7 avg.) with two touchdowns.

2008 (0-0/0-0) (PIT): Spent time with the Steelers during the offseason prior to being released on June 28, 2009...re-signed by the Steelers on August 2, 2008...released by the Steelers during final roster cuts on August 30, 2008...signed to the Steelers' practice squad on October 1, 2008, where he stayed for the remainder of the season.

COLLEGE: Was a three-time All-Conference USA selection at Marshall...started 32 straight games for the Thundering Herd to close out his career...played in 47 consecutive games for Marshall...ranked among the strongest football players to play at Marshall and holds Marshall weight room records for the squat (705 lbs.) and the hang clean (430 lbs.)...majored in education. 2007: Started all 12 games at center and earned All-Conference USA honors for a second consecutive year from league coaches and the media...named to the Rimington Trophy Watch List. 2006: Started all 12 games at center for the Thundering Herd...was a 2006 Rimington Trophy nominee...earned first-team All-Conference USA honors on both the media and coaches teams...Marshall's strongest student-athlete in weight training. 2005: Started all 11 games along the offensive line for the Herd, 10 of them at center...was a 2005 Rimington Trophy nominee, the only true sophomore to be named to the watch list...earned second-team All-Conference honors. 2004: Saw action in all 12 games along the offensive line and saw significant time at center as a true freshman.

PERSONAL: Attended Woodrow Wilson High School (Beckley, W.Va.)...2003 Hunt Award Winner as the best lineman in the state of West Virginia...team captain and MVP...three-year starter and the 2003 state weightlifting champion (set three state records)...also a member of the track and field team...son of Lorrie and Wayne Legursky...is married to Meagan...the couple has two sons...Full name: Wayne Douglas Legursky.

LEGURSKY'S CAREER TOTALS

year	ream	GP	G5
2009	Pittsburgh	9	0
2010	Pittsburgh	16	4
2011	Pittsburgh	10	10
2012	Pittsburgh	16	3
2013	Buffalo	12	11
2014	San Diego	2	2
NFL TO	TALS	65	30

LEGURSKY'S CAREER POSTSEASON TOTALS

NFL TO)TALS	4	2
2011	Pittsburgh	1	1
2010	Pittsburgh	3	1
Year	Team	GP	GS

79 Byron Stingily - OT

HEIGHT – 6-5
WEIGHT – 318
COLLEGE – Louisville
BORN – Sept. 9, 1988
BIRTHPLACE – Country Club Hills, Ill.
HOW ACQUIRED – FA – '15
NFL EXPERIENCE – 5th year

PRO (20-9/0-0): Signed with the Steelers on October 19, 2015...released by the Tennessee Titans on September 5, 2015...re-signed a two-year contract with the Titans as an unrestricted free agent on March 19, 2015...originally drafted by the Titans in the sixth round (175th overall) of the 2011 NFL Draft.

2014 (10-5) (TEN): Set career highs in games played (10) and starts (5)...started four games at RT and one at TE...was inactive for six games.

2013 (5-2) (TEN): Played in five games, starting the final two at RT...was inactive for 11 games.

2012 (5-2) (TEN): Played in five games with two starts at RT...was inactive for six games...dressed but did not play in five games...made his first career start 12/23 at Green Bay.

2011 (0-0) (TEN): Was inactive for 15 games...dressed but did not play 11/27 vs. Tampa Bay.

COLLEGE: Started all 24 career games played in two years at Louisville (2009-10), after redshirting in 2008...played at Joliet Junior College (2006-07)...majored in justice administration. 2010: Earned second-team All-Big East honors...started 13 games at left tackle...was influential in helping Bilal Powell rank 11th in the nation in rushing....graded out at 85 percent or higher in 13 games...recorded over 50 pancakes blocks and helped the Cardinals lead the Big East Conference in rushing. 2009: Started 11 games at offensive tackle. 2008: Redshirted. 2007: Started 13 games at offensive tackle...earned first team All-Conference accolades...rated the No. 1 offensive linemen in the conference and the No. 8 player overall...helped guide Joliet to an 11-2 record. 2006: Saw action at tackle in his first season at Joliet Junior College.

PERSONAL: Attended Romeoville High School (Romeoville, III.)...was a two-year starter at defensive end...earned all-conference and all-area honors...also lettered in basketball...younger brother, Cameron, spent parts of the 2015 offseason and training camp with the Steelers...Full name Bryon Andrew Stingily, Jr.

STINGILY'S CAREER TOTALS

Year	Team	GP	GS
2011	Tennessee	0	0
2012	Tennessee	5	2
2013	Tennessee	10	2
2014	Tennessee	10	5
NFL TO	OTALS	25	9

30 Jordan Todman - RB

HEIGHT – 5-9
WEIGHT – 203
COLLEGE – Connecticut
BORN – Feb. 24, 1990
BIRTHPLACE – North Dartmouth, Mass.
HOW ACQUIRED – FA – '15
NFL EXPERIENCE – 4th year

PRO (33-3/0-0): Signed with the Steelers on September 6, 2015...released by the Carolina Panthers on September 5, 2015...signed a one-year contract as an unrestricted free agent with the Carolina Panthers (from Jacksonville) on March 30, 2015...re-signed a one-year exclusive free agent contract with the Jaguars on April 17, 2014...placed on the Jaguars' Reserve/Injured List with a calf injury on December 18, 2012...added to the Jaguars' active roster from the Minnesota Vikings' practice squad on November 27, 2012...added to the Vikings' practice squad on September 1, 2012...released by the Vikings on August 31, 2012...signed to the Vikings' active roster on December 27, 2011...added to the San Diego Chargers' practice squad on October 26, 2011...released by the Chargers on October 22, 2011...originally drafted by the Chargers in the sixth round (183rd overall) of the 2011 NFL Draft.

2014 (16-1) (JAX): Played in all 16 games with one start...rushed for 186 yards on 32 carries with one touchdown, a career-long 62-yard score...added career highs in receptions (25), receiving yards (198) and tied his career-high with one receiving touchdown...added career bests in kickoff returns (38) and kickoff return yards (972).

- 9/28 at San Diego: Returned six kickoffs for a career-high 174 yards.
- 11/2 at Cincinnati: Recorded 173 kickoff return vards on six kickoffs.
- 12/18 vs. Tennessee: Totaled a season-best 71 rushing yards...scored his only rushing touchdown of the season, which was a career-long 62-yard score.
- 12/28 at Houston: Started his lone game of the season...totaled 52 rushing yards...added a season-best 46 receiving yards, including a 23-yard receiving touchdown.

2013 (16-2) (JAX): Saw action in all 16 games with two starts...rushed for a career-high 256 yards on a career-best 76 carries with a career-high two rushing touchdowns...added 116 receiving yards with one receiving touchdown...also returned kickoffs, totaling 712 kickoff return yards.

- 9/22 at Seattle: Scored his first career rushing touchdown, a three-yard score.
- 11/10 at Tennessee: Scored on a five-yard run, his second rushing touchdown of the season.
- 11/17 vs. Arizona: Totaled a season-high 144 kickoff return yards.
- 12/5 vs. Houston: Recorded a 21-yard touchdown reception.
- 12/15 vs. Buffalo: Recorded his first career 100-yard game, rushing for 109 yards on 25 carries...added a season-high 44 receiving yards.

2012 (1-0) (JAX): Added to the Jaguars' active roster from the Minnesota Vikings' practice squad on November 27, 2012...saw action in one game, recording eight rushing yards and 78 kickoff return yards (12/9 vs. N.Y. Jets).

2011 (0-0): Spent time on the Chargers' active roster and practice squad but did not see any action...was inactive for the first six games for the Chargers, and was inactive for the Vikings' season finale at Chicago (1/1).

COLLEGE: Played in 37 games with 19 starts at Connecticut...finished career second in school history with 616 rushing attempts and third with 3,179 rushing yards and 31 rushing touchdowns...generated 15 100-yard rushing efforts...posted 42 catches for 283 yards...averaged 25.0 yards on 37 kickoff returns for 924 yards and one touchdown...majored in sociology. 2010: Named unanimous Big East Conference Offensive Player of the Year, the first unanimous decision since Miami's Gino Torretta in 1992...a second-team All-America selection from the Walter Camp Football Foundation and the AP...named first-team All-American by *The Sporting News.*..was a first-team All-Big East pick...started all 12 games...ranked second in the country with 1,695 rushing yards...added 14 rushing touchdowns. 2009: Named second-team All-Big East...started 7-of-13 games played, rushing for 1,188 yards with 14 rushing touchdowns...added a career-high 506 kickoff return yards, including a 96-yard kickoff returned for a touchdown. 2008: Played in 12 games...rushed for 296 yards with three rushing touchdowns.

PERSONAL: Attended Dartmouth High School (Dartmouth, Mass.)...twice named all-state...a *Boston Globe* All-Scholastic pick in 2006 and 2007 and the *Globe's* Division 1 Player of the Year as a senior...named conference Player of the Year as a senior...the second-leading rusher in Massachusetts history with 5,083 career yards and 70 rushing touchdowns...helped Dartmouth to state Division 1 Super Bowl where he rushed for 199 yards and had three total touchdowns.

TODMAN'S 2014 GAME-BY-GAME STATISTICS

			RECEIVING										
Date	Opponent	GP	GS	Att	Yds	Avg	Lg	TD	No	Yds	Avg	Lg	TD
9/7	at Philadelphia	1	0	3	6	2.0	5	0	1	5	5.0	5	0
9/14	at Washington	1	0	0	0	0.0	0	0	0	0	0.0	0	0
9/21	INDIANAPOLIS	1	0	1	10	10.0	10	0	0	0	0.0	0	0
9/28	at San Diego	1	0	1	4	4.0	4	0	2	20	10.0	16	0
10/5	PITTSBURGH	1	0	0	0	0.0	0	0	0	0	0.0	0	0
10/12	at Tennessee	1	0	3	1	0.3	2	0	1	0	0.0	0	0
10/19	CLEVELAND	1	0	0	0	0.0	0	0	1	26	26.0	26	0
10/26	MIAMI	1	0	2	10	5.0	8	0	2	0	0.0	3	0
11/2	at Cincinnati	1	0	1	9	9.0	9	0	1	1	1.0	1	0
11/9	DALLAS	1	0	2	6	3.0	3	0	3	27	9.0	13	0
11/23	at Indianapolis	1	0	0	0	0.0	0	0	2	14	7.0	10	0
11/30	N.Y. GIANTS	1	0	1	-1	-1.0	-1.0	0	1	7	7.0	7	0
12/7	HOUSTON	1	0	3	11	3.7	4	0	1	5	5.0	5	0
12/14	at Baltimore	1	0	3	7	2.3	8	0	1	19	19.0	19	0
12/18	TENNESSEE	1	0	5	71	14.2	62	1	2	5	2.5	9	0
12/28	at Houston	1	1	1	52	7.4	34	0	5	46	9.2	23	1
SEASON T	OTALS	16	1	32	186	5.8	62	1	25	198	7.9	26	1

$\nu \nu$	ν	١ГГ	DE:	THID	NIC
NIC	Nυ	ידדי	KE	TUR	INO

Date	Opponent	INO	yas	Avg	Lg	טו
9/7	at Philadelphia	2	36	18.0	18	0
9/14	at Washington	5	137	27.4	40	0
9/21	INDIANAPOLIS	1	26	26.0	26	0
9/28	at San Diego	6	174	29.0	32	0
10/5	PITTSBURGH	2	55	27.5	28	0
10/12	at Tennessee	1	25	25.0	25	0
10/19	CLEVELAND	0	0	0.0	0	0
10/26	MIAMI	2	52	26.0	29	0
11/2	at Cincinnati	6	173	28.8	39	0
11/9	DALLAS	2	32	16.0	16	0
11/23	at Indianapolis	0	0	0.0	0	0
11/30	N.Y. GIANTS	3	51	17.0	21	0
12/7	HOUSTON	4	111	27.8	30	0
12/14	at Baltimore	2	38	19.0	20	0
12/18	TENNESSEE	1	29	29.0	29	0
12/28	at Houston	1	33	33.0	33	0
SEASON TO	DTALS	38	972	25.6	40	0

TODMAN'S 2013 GAME-BY-GAME STATISTICS

	RUSHING										RECEIVING					
Date	Opponent	GP	GS	Att	Yds	Avg	Lg	TD	No	Yds	Avg	Lg	TD			
9/8	KANSAS CITY	1	0	1	2	2.0	2	0	3	20	6.7	15	0			
9/15	at Oakland	1	0	5	7	1.4	4	0	0	0	0.0	0	0			
9/22	at Seattle	1	0	2	5	2.5	3	1	0	0	0.0	0	0			
9/29	INDIANAPOLIS	1	0	2	4	2.0	3	0	0	0	0.0	0	0			
10/6	at St. Louis	1	0	3	16	5.3	9	0	0	0	0.0	0	0			
10/13	at Denver	1	0	1	0	0.0	0	0	0	0	0.0	0	0			
10/20	SAN DIEGO	1	0	1	8	8.0	8	0	0	0	0.0	0	0			
10/27	SAN FRANCISCO	1	0	0	0	0.0	0	0	0	0	0.0	0	0			
11/10	at Tennessee	1	0	3	11	3.7	5	1	1	2	2.0	2	0			
11/17	ARIZONA	1	0	2	9	4.5	5	0	1	-5	-5.0	-5	0			
11/24	at Houston	1	0	11	31	2.8	7	0	1	5	5.0	5	0			
12/1	at Cleveland	1	0	5	31	6.2	13	0	1	12	12.0	12	0			
12/5	HOUSTON	1	0	7	14	2.0	13	0	1	21	21.0	21	0			
12/15	BUFFALO	1	1	25	109	4.4	33	0	4	44	11.0	30	0			
12/22	TENNESSEE	1	0	6	6	1.0	5	0	1	5	5.0	5	0			
12/29	at Indianapolis	1	1	2	3	1.5	3	0	1	12	12.0	12	0			
SEASON	TOTALS	16	2	76	256	3.4	33	2	14	116	8.3	30	1			

	KICKO	FF R	ETURNS			
Date	Opponent	No	Yds	Avg	Lg	TD
9/8	KANSAS CITY	0	0	0.0	Ö	0
9/15	at Oakland	0	0	0.0	0	0
9/22	at Seattle	0	0	0.0	0	0
9/29	INDIANAPOLIS	2	53	26.5	27	0
10/6	at St. Louis	2	64	32.0	37	0
10/13	at Denver	0	0	0.0	0	0
10/20	SAN DIEGO	2	62	31.0	33	0
10/27	SAN FRANCISCO	6	115	19.2	40	0
11/10	at Tennessee	3	99	33.0	46	0
11/17	ARIZONA	4	144	36.0	59	0
11/24	at Houston	1	27	27.0	27	0
12/1	at Cleveland	2	50	25.0	28	0
12/5	HOUSTON	2	48	24.0	29	0
12/15	BUFFALO	0	0	0.0	0	0
12/22	TENNESSEE	0	0	0.0	0	0
12/29	at Indianapolis	2	50	25.0	28	0
SEASON TO	OTALS .	26	712	27.4	59	0

TODMAN'S 2012 GAME-BY-GAME STATISTICS (with Minnesota 9/9-11/25, with Jacksonville 12/2-12/30)

			RU	SHING						RE	CEIVIN	G	
Date	Opponent	GP	GS	Att	Yds	Avg	Lg	TD	No	Yds	Avg	Lg	TD
9/9	JACKSONVILLE						PR	ACTICE SQUAI)				
9/16	at Indianapolis						PR	ACTICE SQUAI)				
9/23	SAN FRANCISCO						PR	ACTICE SQUAI)				
8/30	at Detroit						PR	ACTICE SQUAI)				
10/7	TENNESSEE						PR	ACTICE SQUAI)				
10/14	at Washington						PR	ACTICE SQUAL)				
10/21	ARIZONA						PR	ACTICE SQUAI)				
10/25	TAMPA BAY						PR	ACTICE SQUAL)				
11/4	at Seattle						PR	actice squai)				
11/11	DETROIT						PR	ACTICE SQUAL)				
11/25	at Chicago						PR	actice squai)				
12/2	at Buffalo							INACTIVE					
12/9	N.Y. JETS	1	0	3	8	2.7	6	0	1	0	0.0	0	0
12/16	at Miami							INACTIVE					
12/23	NEW ENGLAND						RESE	rve/injured i	LIST				
12/30	at Tennessee						RESE	rve/injured i	LIST				
SEASON TO	OTALS	1	0	3	8	2.7	6	0	1	0	0.0	0	0

KICKOFF RETURNS

Date	Opponent	No	Yds	Avg	Lg	TD
9/9	JACKSONVILLE		PR	ACTICE S		
9/16	at Indianapolis		PR	ACTICE S	SQUAD	
9/23	SAN FRANCISCO		PR	ACTICE S	SQUAD	
8/30	at Detroit		PR	ACTICE S	SQUAD	
10/7	TENNESSEE		PR	ACTICE S	SQUAD	
10/14	at Washington		PR	ACTICE S	SQUAD	
10/21	ARIZONA		PR	ACTICE S	SQUAD	
10/25	TAMPA BAY		PR	ACTICE S	SQUAD	
11/4	at Seattle		PR	ACTICE S	SQUAD	
11/11	DETROIT		PR	ACTICE S	SQUAD	
11/25	at Chicago		PR	ACTICE :	SQUAD	
12/2	at Buffalo			INACTI	VE	
12/9	N.Y. JETS	4	78	19.5	24	0
12/16	at Miami			INACTI	VE	
12/23	NEW ENGLAND		RESE	RVE/INJU	JRED LIST	
12/30	at Tennessee		RESE	RVE/INJU	JRED LIST	
SEASON TO	TALS	4	78	19.5	24	0

TODMAN'S 2011 GAME-BY-GAME STATISTICS (with San Diego 9/11-10/22, 10/26-12/27, with Minnesota 12/28-1/1)

			RU	ISHING						RI	ECEIVIN	G	
Date	Opponent	GP	GS	Att	Yds	Avg	Lg	TD	No	Yds	Avg	Lg	TD
9/11	MINNESOTA						ĪN	ACTIVE					
9/18	at New England						IN	ACTIVE					
9/25	KANSAS CITY						IN	ACTIVE					
10/2	MIAMI						IN	ACTIVE					
10/9	at Denver						IN	ACTIVE					
10/31	at Kansas City						PRAC1	TCE SQUAD					
11/6	GREEN BAY						PRACT	ICE SQUAD					
11/10	OAKLAND						PRACT	ICE SQUAD					
11/20	at Chicago						PRACT	ICE SQUAD					
11/27	DENVER						PRACT	ICE SQUAD					
12/5	at Jacksonville							ICE SQUAD					
12/11	BUFFALO						PRACT	ICE SQUAD					
12/18	BALTIMORE							ICE SQUAD					
12/24	at Detroit							ICE SQUAD					
1/1	CHICAGO						IN	ACTIVE					
SEASON 1	ΓOTALS	0	0	0	0	0.0	0	0	0	0	0.0	0	0

KICKOFF RETURNS

Date	Opponent	No	Yds	Avg	Lg	TD
9/11	MINNESOTA		IN.	ACTIVE	Ū	
9/18	at New England		IN.	ACTIVE		
9/25	KANSAS CITY		IN.	ACTIVE		
10/2	MIAMI		IN.	ACTIVE		
10/9	at Denver		IN.	ACTIVE		
10/31	at Kansas City		PRACT	TICE SQU	AD	
11/6	GREEN BAY		PRACT	TICE SQU	AD	
11/10	OAKLAND		PRACT	TICE SQU	AD	
11/20	at Chicago		PRACT	TICE SQU	AD	
11/27	DENVER		PRACT	TICE SQU	AD	
12/5	at Jacksonville		PRACT	TICE SQU	AD	
12/11	BUFFALO		PRACT	TICE SQU	AD	
12/18	BALTIMORE		PRACT	TICE SQU	AD	
12/24	at Detroit		PRACT	TICE SQU	AD	
1/1	CHICAGO		IN.	ACTIVE		
SEASON TO	2 ΙΔΤΟ	Λ	0	0.0	0	0

TODMAN'S CAREER TOTALS

				RI	USHING				R	ECEIVIN	G		
Year	Team	GP	GS	Att	Yds	Avg	Lg	TD	No	Yds	Avg	Lg	TD
2012	Jacksonville	1	0	3	8	2.7	6	0	1	0	0.0	Ō	0
2013	Jacksonville	16	2	76	256	3.4	33	2	14	116	8.3	30	1
2014	Jacksonville	16	1	32	186	5.8	62	1	24	198	7.9	26	1
NFL TO	OTALS	33	3	111	450	4.1	62	3	40	314	7.9	30	2

TODMAN'S CAREER TOTALS

KICKOFF RETURNS

Year	Team	No	Yds	Avg	Lg	TD
2012	Jacksonville	4	78	19.5	24	0
2013	Jacksonville	26	712	27.4	59	0
2014	Jacksonville	38	972	25.6	40	0
NFL TO	TALS	68	1,762	25.9	59	0

Regular-Season Single-Game Highs:
Attempts: 25, vs. Buffalo, 12/15/13; Yards: 109, vs. Buffalo, 12/15/13; Avg. (Min. 10 Att.): 4.4, vs. Buffalo, 12/15/13; Long: 62, vs. Tennessee, 12/18/14; Touchdowns: 1, three times, last vs. Tennessee, 12/18/14; Receiving So, vs. Buffalo, 12/15/13; Receiving Touchdowns: 1, twice, last at Houston, 12/28/14.

Career Special Teams Tackles (12): 4 in '13, 7 in '14 and 1 in '15.

33 Fitzgerald Toussaint - RB

HEIGHT – 5-9
WEIGHT – 204
COLLEGE – Michigan
BORN – May 4, 1990
BIRTHPLACE – Youngstown, Ohio
HOW ACQUIRED – FA – '15
NFL EXPERIENCE – 2nd year

PRO (4-0/2-0): Promoted to the Steelers' active roster on November 27, 2015...rejusted to the Steelers' practice squad on September 7, 2015...rejusted by the Baltimore Ravens on September 5, 2015...rejusted with the Ravens as an exclusive rights free agent on April 29, 2015...added to the Ravens' active roster on December 13, 2014...added to the Ravens' practice squad on September 25, 2014...released by the Ravens on September 23, 2014...added to the Ravens' practice squad on September 20, 2014...added to the Ravens' practice squad on September 9, 2014...released by the Ravens on September 8, 2014...added to the Ravens' active roster from the team's practice squad on September 6, 2014...added to the Ravens' practice squad on August 31, 2014...released by the Ravens on August 30, 2014...originally signed with the Ravens as an undrafted rookie free agent on May 29, 2014.

2014 (4-0/2-0) (Bal): Saw action in four games during the regular season and both postseason contests...also spent time on the Ravens' practice squad...rushed six times for 12 yards, and recorded three receptions for 27 yards in the regular season...in the postseason, totaled five rushing yards and minus-seven receiving yards.

COLLEGE: A four-year letterman at Michigan...appeared in 40 games with 31 starts...totaled 2,290 yards on 510 carries with 28 rushing touchdowns...added 31 receptions for 298 yards with two receiving touchdowns...majored in general studies. 2013: Appeared in 12 games...totaled 648 rushing yards and a career-high 13 rushing touchdowns. 2012: Started nine games...suffered a season-ending leg injury on November 17 vs. lowa...before the injury, rushed for 514 yards with five rushing touchdowns. 2011: Earned All-Big Ten honorable mention honors...played in 12 games with 11 starts...rushed for a career-high 1,041 yards with nine rushing touchdowns. 2010: Appeared in six games, recording 87 rushing yards with one rushing touchdown. 2009: Redshirted.

PERSONAL: Attended Liberty High School (Youngstown, Ohio)...carried 455 times for 4,690 yards with 65 touchdowns during his career...rushed for 2,239 yards on 241 carries and scored 28 touchdowns as a senior...named all-conference, all-county and all-district as a senior...named Division III All-State senior year...the 2008 Trumbull County Player of the Year...named Ohio Division III Co-Offensive Player of the Year and the *Youngstown Vindicator* Offensive Player of the Year senior season...was a three-time all-conference selection...named all-Ohio first team during his senior year...lettered in track and field...Full name: Fitzgerald DAndre Toussaint.

TOUSSAINT	S 2014 GAME-BY-GAME STATISTICS
DUCUING	

			RU	ISHING					RE	ECEIVIN	G		
Date	Opponent	GP	GS	Att	Yds	Avg	Lg	TD	No	Yds	Avg	Lg	TD
9/7	CINCINNATI							ACTIVE					
9/11	PITTSBURGH						PRACT	ICE SQUAD					
9/21	at Cleveland	1	0	0	0	0.0	0	0	0	0	0.0	0	0
9/28	CAROLINA						PRACT	ICE SQUAD					
10/5	at Indianapolis							ICE SQUAD					
10/12	at Tampa Bay							ICE SQUAD					
10/19	ATLANTA							ICE SQUAD					
10/26	at Cincinnati							ICE SQUAD					
11/2	at Pittsburgh							ICE SQUAD					
11/9	TENNESSEE							ICE SQUAD					
11/24	at New Orleans							ICE SQUAD					
11/30	SAN DIEGO							ICE SQUAD					
12/7	at Miami							ICE SQUAD					
12/14	JACKSONVILLE	1	0	0	0	0.0	0	0	0	0	0.0	0	0
12/21	at Houston	1	0	4	11	2.8	12	0	2	20	10.0	15	0
12/28	CLEVELAND	1	0	2	1	0.5	1	0	1	7	7.0	7	0
SEASON T	OTALS	4	0	6	12	2.0	12	0	3	27	9.0	15	0
<u>POSTSEAS</u>													
1/3	at Pittsburgh	1	0	0	0	0.0	0	0	0	0	0.0	0	0
1/10	at New England	1	0	2	5	2.5	3	0	1	-7	-7.0	-7	0
POSTSEAS	ON TOTALS	2	0	2	5	2.5	3	0	1	-7	-7.0	-7	0

Additional Statistics: Has two career kickoff returns for 41 yards.

2 Mike Vick - QB

HEIGHT – 6-0
WEIGHT – 210
COLLEGE – Virginia Tech
BORN – June 26, 1980
BIRTHPLACE – Newport News, Va.
HOW ACQUIRED – FA – '15
NFL EXPERIENCE – 15th year

CAREER HIGHLIGHTS

- Entering the 2015 season, he is the NFL's all-time leading rusher as a quarterback with 6,010 yards.
- Is the only player in NFL history to throw for at least 20,000 yards and rush for 5,000 yards.
- Holds the NFL record for most rushing yards as a quarterback in a single game (173) and single postseason game (119).
- Holds the NFL record for most rushing yards in a single season as a quarterback with 1,039 in 2006.
- Also holds NFL records for highest yards per carry average in a single season as a quarterback (8.45 in 2006) and most 100-yard rushing games in the regular season and postseason (11).
- Is a four-time Pro Bowler (2010, 2005, 2004 and 2002).
- Named 2010 Comeback Player of the Year by the AP, The Sporting News and Pro Football Weekly.
- Earned Bert Bell NFL Player of the Year honors from the Maxwell Football Club and NFC Offensive Player of the Year honors from the Kansas City 101 Awards.
- In 2010, became just the second quarterback in league history to throw for 3,000 yards, rush for 500 yards and record a passer rating of at least 100.0.
- Also in 2010, he became the first player in NFL history to throw for 3,000 yards, total at least 20 touchdown passes and rush for 500 yards with at least seven rushing touchdowns in a single season.
- On November 15, 2010, he became the first player in NFL history to pass for 300 yards, rush for 50 yards, throw for four touchdowns and rush for two touchdowns in a single game.
- Named AFC Offensive Player of the Month (September, 2010).
- Earned NFC Offensive Player of the Week Honors six times (Weeks 9, 10 and 15 in 2010, Week 8 in 2006, Weeks 2 and 8 in 2004 and Week 13 in 2002).
- Recipient of the Philadelphia Eagles' 2009 Ed Block Courage Award.
- In his postseason debut, he became the first quarterback ever to win a playoff game at Lambeau Field, as the Atlanta Falcons beat the Green Bay Packers 27-7 in the NFC Wild Card Game.

PRO (138-112/6-5): Signed with the Steelers on August 25, 2015...signed with the N.Y. Jets as an unrestricted free agent (from Philadelphia) on March 21, 2014...re-signed a one-year contract with the Eagles on February 11, 2013...re-signed a six-year contract with the Eagles on August 29, 2011...Signed his franchise tender with the Eagles on March 2, 2011...NFL suspension was lifted on August 22, 2009...signed with the Eagles as an unrestricted free agent (from Atlanta) on August 13, 2009...released by the Falcons on June 12, 2009...suspended indefinitely by the NFL on August 24, 2007...signed a multi-year contract with the Falcons on December 23, 2004...originally drafted by the Falcons with the first overall pick of the 2001 NFL Draft.

2014 (10-3) (NYJ): Saw action in 10 games with three starts at QB...threw for 604 yards with three touchdowns and two interceptions...added 153 rushing yards.

- 10/26 vs. Buffalo: Totaled a season-high 36 pass attempts, completing 18 of them for 153 yards...added a season-high 69 rushing yards.
- 11/9 vs. Pittsburgh: Recorded season highs in passer rating (116.0) and passing touchdowns (2).

2013 (7-6/0-0) (PHI): Started six-of-seven games at QB, completing 77-of-141 passes for 1,215 yards with five touchdowns and three interceptions...rushed for 306 yards with two rushing touchdowns...inactive for four games due to a hamstring injury (10/20 vs. Dallas, 11/3 at Oakland, 11/10 at Green Bay and 11/17 vs. Washington)...did not play in five games and the lone postseason contest.

- 9/9 at Washington: Threw for a season-high two touchdowns and rushed for one touchdown.
- 9/15 vs. San Diego: Threw for a career-high 428 yards with two touchdowns for a passer rating of 123.4...added one rushing touchdown...marked his 12th career 300-yard game.
- 9/19 vs. Kansas City: Rushed for a season-high 99 yards, including a season-long 61 yarder.

2012 (10-10) (PHI): Started 10 games at QB...was inactive six of the final seven games due to a concussion...threw for 2,362 yards with 12 touchdowns and 10 interceptions...rushed for 332 yards with one rushing touchdown...became the fourth QB in NFL history since 1960 to lead his team to three fourth-quarter comebacks in the first four weeks of a season.

- 9/9 at Cleveland: Threw for 319 yards with two passing touchdowns, including the game-winning four-yard touchdown to TE Clay Harbor.
- 9/16 vs. Baltimore: Totaled 371 passing yards with one touchdown...scored on a game-winning one-yard touchdown run.
- 9/30 vs. N.Y. Giants: Engineered a 12-play, 75-yard drive that led to the game-winning field goal.
- 10/14 vs. Detroit: Threw for 311 yards with two touchdowns, including a season-long 70 yarder for a score...added a season-high 59 rushing yards.

2011 (13-13) (PHI): Started 13 games at QB...inactive for three games due to injured ribs (11/20 at N.Y. Giants, 11/27 vs. New England and 12/1 at Seattle)...topped the 3,000 passing yard mark and the 500-yard mark for the second straight season...at the time it was just the 12th time in NFL history that anyone accomplished that feat...set career marks in attempts (423), completions (253) and passing yards (3,303)...became the first player in league history to throw for at least 315 yards and rush for 75 yards in the same game, and he did it in back-to-back weeks (10/2 vs. San Francisco and 10/9 at Buffalo).

- 9/11 at St. Louis: Rushed for a season-high 97 yards.
- 10/2 vs. San Francisco: Became the first player in NFL history to throw for 400 yards (416), and run for at least 75 yards in the same game.
- 10/9 at Buffalo: Rushed for 90 yards to set the NFL record for rushing yards as a QB...added 315 passing yards and two touchdowns, the first of which was career number 100.
- 12/18 vs. N.Y. Jets: Recorded a season-long 73-yard reception.
- 1/1 vs. Washington: Threw a season-best three touchdowns with 335 passing yards...eclipsed a 100.0 passer rating for the third straight game, the second such streak of his career.

2010 (12-12/1-1) (PHI): Made 11 starts in the regular season and started the lone postseason contest at QB...also started one game at WR (9/12 vs. Green Bay)...set career marks in passer rating (100.2), passing touchdowns (21), completion percentage (62.6), rushing touchdowns (9) and longest completion (91 yards for a touchdown)...became the first QB since Randall Cunningham in 1998 to earn NFC Offensive Player of the Week honors in back-to-back weeks (Weeks 9-10)...set the Eagles' franchise record for quarterbacks with nine rushing touchdowns...at the time, he finished second in single-season totals in Eagles' history in completion percentage (62.6), passer rating (100.2), fewest interceptions (6) and interception percentage (1.6)...was inactive for three games due to a rib cartilage injury (10/10 at San Francisco, 10/17 vs. Atlanta and 10/24 at Tennessee)...inactive for the season finale vs. Dallas (1/2).

- 9/12 vs. Green Bay: Started the game at WR...replaced QB Kevin Kolb in the second half...passed for 175 yards and rushed for 103 yards...became the third QB in league history to total 4,000 rushing yards.
- 9/19 at Detroit: Started and won the game as a starter for the first time since the 2006 season.
- 9/26 at Jacksonville: Threw a 61-yard touchdown...marked the third straight game with a passer rating of at least 100.0, the first such streak of his career.
- 11/7 vs. Indianapolis: Named NFC Offensive Player of the Week...accounted for 292 yards of offense and two touchdowns.
- 11/15 at Washington: Named NFC Offensive Player of the Week...became the first player in NFL history to pass for 300 yards, rush for 50 yards, throw for four touchdowns and rush for two touchdowns in a single game...tied his career high with four passing touchdowns.
- 12/2 vs. Houston: Totaled 302 passing yards with three total touchdowns...his two-yard touchdown run was the game winner.
- 12/12 at Dallas: Connected with WR DeSean Jackson on a career-long 91-yard touchdown.
- 12/19 at N.Y. Giants: Named AFC Offensive Player of the Week...totaled four touchdowns, 242 passing yards and 130 rushing yards...led the team to 21 points in the final nine minutes to tie the game.
- NFC Wild Card Game 1/9 vs. Green Bay: Threw for 292 yards and totaled three touchdowns.

2009 (12-1/1-0) (PHI): Played in 12 games with one start at QB...also saw action in the postseason contest...recipient of the team's Ed Block Courage Award, which honors the player who exemplifies commitment to the principles of sportsmanship and courage...scored three touchdowns (two rushing and one passing)

- 9/27 vs. Kansas City: Appeared in his first game since 12/31/06.
- 11/22 at Chicago: Had a 34-yard rush on the opening drive.
- 12/6 at Atlanta: Scored his first touchdown as an Eagle on a five-yard run...added a five-yard touchdown pass to TE Brent Celek...also threw a 43-yard pass to WR Reggie Brown.
- 12/13 at N.Y. Giants: Scored his second rushing touchdown of the season on a one-yard run.
- NFC Wild Card Game 1/9 at Dallas: Threw a 76-yard touchdown to WR Jeremy Maclin...marked the longest pass play in Eagles' postseason history.

2008 (0-0): Not on an NFL roster.

2007 (0-0): Not on an NFL roster.

2006 (16-16) (ATL): Started all 16 games at QB for the only time in his career...threw for 2,474 yards with 20 passing touchdowns...set the NFL record for rushing yards as a QB with 1,039 rushing yards.

- 9/17 vs. Tampa Bay: Totaled 127 rushing yards with one rushing touchdown...added one passing touchdown.
- 10/22 vs. Pittsburgh: Threw four touchdowns for the first time in his career in a single game.
- 10/29 at Cincinnati: Threw for 291 yards with three passing touchdowns.
- 11/26 vs. New Orleans: Rushed for 166 yards, the second-highest single-game rushing total in NFL history for a QB.
- 12/16 vs. Dallas: Threw four touchdowns for the second-time on the season, tying his career high.
- 12/24 vs. Carolina: Surpassed 1,000 rushing yards on the season...he and RB Warrick Dunn became the first QB and RB duo to each rush for 1,000 yards in the same season.

2005 (15-15) (ATL): Named to his third Pro Bowl...started 15 games at QB, missing one game due to a knee injury (10/9 vs. New England)...recorded 2,412 passing yards with 15 passing touchdowns...led all QBs with 597 rushing yards...added six rushing touchdowns...his 5.9 yards per carry average led all NFL rushers with at least 100 attempts.

- 9/12 vs. Philadelphia: Recorded a season-high 68 rushing yards.
- 10/24 vs. N.Y. Jets: Scored two rushing touchdowns.
- 11/13 vs. Green Bay: Posted his second straight game with a passer rating over 100.0, throwing for 209 yards with two touchdowns.
- 11/20 vs. Tampa Bay: Had a season-high 306 passing yards with two touchdowns.
- 12/12 vs. New Orleans: Threw for 231 yards...had a 54-yard touchdown pass...added two rushing touchdowns.

2004 (15-15/2-2) (ATL): Named to his second Pro Bowl...started 15 games in the regular season and two postseason contests at QB...inactive due to a left shoulder injury 12/26 at New Orleans...led the team to the third division title in franchise history...totaled 2,313 passing yards and 14 touchdowns...rushed for 902 yards with three rushing touchdowns.

- 9/19 vs. St. Louis: Threw for 179 yards with one touchdown...added 109 rushing yards.
- 10/31 at Denver: Completed 18-of-24 attempts for 252 yards with two touchdowns...added 115 rushing yards.
- 11/21 at N.Y. Giants: Rushed for 104 yards.

- 11/28 vs. New Orleans: Passed for 212 yards with two touchdowns...added 69 rushing yards with one rushing touchdown.
- NFC Divisional Game 1/15 vs. St. Louis: Set an NFL postseason record for a QB by rushing for 119 yards, including a long of 47 yards.
- NFC Championship Game 1/23 at Philadelphia: Totaled 136 passing yards and 26 rushing yards.

2003 (5-4) (ATL): Missed the first 11 games of the season due to a fractured fibula suffered during the preseason...returned in Week 13, starting the final 4-of-5 games at QB...finished with 585 passing yards with two touchdowns and 255 rushing yards with one rushing touchdown.

 12/7 vs. Carolina: In his first start of the season, recorded 141 rushing yards, which at the time was the second-highest rushing total by a QB in a single-game in NFL history.

2002 (15-15/2-2) (ATL): Named to his first Pro Bowl...set the single-game rushing record by a QB with 173 yards at Minnesota (12/1)...did not throw an interception for 25 quarters (177 attempts) starting 1/6/01 vs. St. Louis and ending 11/3/02 vs. Baltimore...in his postseason debut, he became the first quarterback ever to win a playoff game at Lambeau Field, as the Atlanta Falcons beat the Green Bay Packers 27-7 in the NFC Wild Card Game.

- 9/8 at Green Bay: Rushed for 72 yards with one score.
- 10/20 vs. Carolina: Rushed for 91 yards, one rush went 44 yards for a touchdown.
- 10/27 at New Orleans: Scored on a 32-yard run.
- 11/10 at Pittsburgh: Threw for 294 yards...threw a 43-yard touchdown pass...added 38 rushing yards with one rushing touchdown.
- 12/1 at Minnesota: Set the single-game rushing yards record by a QB by recording 173 yards, including the game-winning 46-yard run in overtime.
- 12/22 vs. Detroit: Threw for a season-high 337 yards with two passing touchdowns.
- NFC Wild Card Game 1/4 at Green Bay: Became the first quarterback ever to win a playoff game at Lambeau Field...threw for 117 yards with one touchdown...added 64 rushing yards.
- NFC Divisional Game 1/11 at Philadelphia: Threw for 274 yards...added 30 rushing yards.

2001 (8-2) (ATL): Started 2-of-8 games played as a rookie...totaled 784 passing yards with two passing touchdowns, and rushed for 289 yards with one rushing touchdown.

- 9/9 at San Francisco: Made his NFL debut.
- 9/23 vs. Carolina: Scored his first career touchdown, a two-yard rush in the fourth quarter.
- 11/11 vs. Dallas: Made his first career start at QB and threw his first career touchdown pass.
- 12/30 at Miami: Threw for 214 yards with one touchdown...added 63 rushing yards.

COLLEGE: Led Virginia Tech to a 20-1 record over two seasons...threw for 3,299 yards with 21 touchdowns...added 1,299 rushing yards with 17 rushing touchdowns...helped lead his team to the 1999 National Championship Game where he totaled 322 yards of offense...his No. 7 jersey is retired by the school. 2000: Threw for 1,234 yards with eight touchdowns, while rushing for 607 yards and eight rushing touchdowns. 1999: Finished third in the Heisman Trophy voting...earned Big East Conference Rookie of the Year honors...finished second in AP Player of the Year voting...captured the first ever Archie Griffin Award as college football player of the year when he led the nation in passing efficiency (180.37)...led his team to a perfect 11-0 record in the regular season...set an NCAA record for freshman and school single-season records for highest yards passing per completion (20.4), per attempt (12.1) and completion percentage (59.2)...threw for 1,840 yards with 12 touchdowns...added 585 rushing yards with eight rushing touchdowns.

PERSONAL: Attended Warwick High School (Newport News, Va.)...threw for 4,846 yards with 43 touchdowns...added 1,048 rushing yards with 18 rushing touchdowns...also played safety, recording four interceptions with 75 tackles...was drafted by the Colorado Rockies in the 30th round of the 2000 MLB Draft despite not having played baseball since he was 14 years old...earned a Key to the City from Atlantic City Mayor Lorenzo Langford in 2012 for his effort and support following Superstorm Sandy in 2012...partners with the Humane Society to help educate and steer children away from animal cruelty...in 2011, he spent a day lobbying to congress to help pass the Animal Fighting Spectator Prohibition Act...son of Brenda Vick and Michael Boddie...is married to Kijafa...the couple has two daughters, Jada and London, and one son, Mitez...Full name: Michael Dwayne Vick.

				,	VICK'S 20	014 GAM	E-BY-GA	ME STAT	ISTICS					
								Yds/					Yds	
Date	Opponent	GP	GS	Att	Cmp	Pct	Yds	Att	TD	Int	Lg	Sk	Lst	Rtg
9/7	OAKLAND	1	0	1	0	0.0	0	0.0	0	0	Ō	0	0	39.6
9/14	at Green Bay	1	0	0	0	0.0	0	0.0	0	0	0	1	3	0.0
9/22	CHICAGO	1	0	0	0	0.0	0	0.0	0	0	0	0	0	0.0
9/28	DETROIT					DII	D NOT PI	_AY						
10/5	at San Diego	1	0	19	8	42.1	47	2.5	0	0	11	2	14	49.7
10/12	DENVER					DII	D NOT PI	_AY						
10/16	at New England	1	0	0	0	0.0	0	0.0	0	0	0	0	0	0.0
10/26	BUFFALO	1	0	36	18	50.0	153	4.3	0	1	20	4	21	49.9
11/2	at Kansas City	1	1	28	21	75.0	196	7.0	1	0	42	3	10	105.7
11/9	PITTSBURGH	1	1	18	10	55.6	132	7.3	2	0	67t	4	7	116.0
11/24	at Buffalo	1	1	19	7	36.8	76	4.0	0	1	34	5	30	27.5
12/1	MIAMI					DII	D NOT PI	_AY						
12/7	at Minnesota					DII	D NOT PI	_AY						
12/14	at Tennessee					DII	D NOT PI	_AY						
12/21	NEW ENGLAND					DII	D NOT PI	_AY						
12/28	at Miami	1	0	0	0	0.0	0	0.0	0	0	0	0	0	0.0
SEASON TO	OTALS	10	3	121	64	52.9	604	5.0	3	2	67t	19	85	68.3

				,	VICK'S 20	013 GAN	/IE-BY-GA		ISTICS					
Date	Opponent	GP	GS	Att	Cmp	Pct	Yds	Yds/ Att	TD	Int	Lg	Sk	Yds Lst	Rtg
9/9	at Washington	1	1	25	15	60.0	203	8.1	2	0	28t	3	23	112.6
9/15	SAN DIEGO	1	1	36	23	63.9	428	11.9	2	0	70	2	17	123.4
9/19	KANSAS CITY	1	1	30	13	43.3	201	6.7	1	2	40	6	34	49.4
9/29	at Denver	1	1	27	14	51.9	248	9.2	0	0	38	3	13	83.6
10/6	at N.Y. Giants	1	1	14	6	42.9	105	7.5	0	0	56	0	0	69.0
10/13	at Tampa Bay					D	ID NOT P							
10/20 10/27	DALLAS N.Y. GIANTS	1	1	9	6	66.7	INACTIV 30	3.3	0	1	11	1	12	31.9
11/3	at Oakland	'	'	7	U	00.7	INACTIV		U	'	11	'	12	31.7
11/10	at Green Bay						INACTIV							
11/17	WASHINGTON						INACTIV	Æ						
12/1	ARIZONA					D	ID NOT P	LAY						
12/8	DETROIT						ID NOT P							
12/15	at Minnesota	1	0	0	0		ID NOT P		0	0	0	0	0	0.0
12/22 12/29	CHICAGO at Dallas	1	0	0	0	0.0	0 ID NOT P	0.0	0	0	0	0	0	0.0
	I TOTALS	7	6	141	77	54.6	1,215	8.6	5	3	70	15	99	86.5
02/1001		•	ŭ	• • • •		0	.,2.10	0.0	· ·	· ·				00.0
POSTSE														
	EW ORLEANS	0	0	0	0		ID NOT P		0	0	0	^	0	0.0
POS13E	ASON TOTALS	0	0	0	0	0.0	0	0.0	0	0	0	0	0	0.0
					VICK'S 2	012 GAN	/IE-BY-GA	ME STAT	ISTICS					
								Yds/					Yds	
Date	Opponent	GP	GS	Att	Cmp	Pct	Yds	Att	TD	Int	Lg	Sk	Lst	Rtg
9/9	at Cleveland	1	1	56	29	51.8	317	5.7	2	4	46	2	11	51.0
9/16 9/23	BALTIMORE at Arizona	1 1	1 1	32 37	23 17	71.9 45.9	371 217	11.6 5.9	1 0	2 0	49 34	2 5	14 23	94.7 64.8
9/30	N.Y. GIANTS	1	1	30	17	63.3	241	8.0	1	0	32	2	23 10	99.4
10/7	at Pittsburgh	1	1	30	20	66.7	175	5.8	2	0	24	3	7	104.2
10/14	DETROIT	1	1	46	28	60.9	311	6.8	2	2	70t	3	25	77.4
10/28	ATLANTA	1	1	35	21	60.0	191	5.5	1	0	32	3	13	84.3
11/5	at New Orleans	1	1	41	22	53.7	272	6.6	1	1	77t	1	46	72.4
11/11	DALLAS	1	1	9	6	66.7	70	7.8	1	0	31	0	0	127.1
11/18 11/26	at Washington CAROLINA						INACTIV							
12/2	at Dallas						INACTIV							
12/9	at Tampa Bay						INACTIV							
12/13	CINNCINATI						INACTIV							
12/23	WASHINGTON						INACTIV	Æ						
12/30	at N.Y. Giants	1	1	35	19	54.3	197	5.6	1	1	36	1	4	68.4
SEASON	TOTALS	10	10	351	204	58.1	2,362	6.7	12	10	77t	28	153	78.1
					VICK'S 2	011 GAN	/IE-BY-GA		ISTICS					
Dato	Onnonent	CD	GS	Att	Cmp	Dot	Vdc	Yds/	TD	Int	La	C٢	Yds Let	Dta
Date 9/11	Opponent at St. Louis	GP 1	GS 1	Att 32	Cmp 14	Pct 43.8	Yds 187	Att 8.8	TD 2	int O	Lg 41	Sk 3	Lst 20	Rtg 83.7
9/18	at Atlanta	1	1	28	19	67.9	242	8.6	2	1	36t	0	0	103.6
9/25	N.Y. GIANTS	1	1	23	16	69.6	176	7.7	0	1	24	1	6	73.8
10/2	SAN FRANCISCO	1	1	46	30	65.2	416	9.0	2	1	61	2	11	99.5
10/9	at Buffalo	1	1	40	26	65.0	315	7.9	2	4	35	0	0	66.1
10/16	at Washington	1	1	31	18	58.1	237	7.7	1	1	59	2	7	79.6
10/30	DALLAS	1	1	28	214	75.0	279	10.0	2	0	24	4	23	129.9
11/7 11/13	CHICAGO ARIZONA	1 1	1 1	38 34	21 16	55.3 47.1	213 128	5.6 3.8	0 0	1 2	31 20	1 2	2 5	60.5 32.5
11/13	at N.Y. Giants	'		34	10	47.1	INACTIV		U	2	20	2	J	32.3
11/27	NEW ENGLAND						INACTIV							
12/1	at Seattle						INACTIV	Æ						
12/11	at Miami	1	1	30	15	50.0	208	6.9	1	1	34t	4	20	69.9
12/18	N.Y. JETS	1	1	22	15	68.2	274	12.5	1	1	73	0	0	107.0
12/24 1/1	at Dallas WASHINGTON	1 1	1 1	32 39	18 24	56.3 61.5	293 335	9.2 8.6	2 3	0 1	39 62t	2 2	12 20	107.9 104.1
	WASHINGTON TOTALS	13	13	423	253	59.8	3,303	8.6 7.8	ა 18	14	62t 73	23	20 126	84.9
SEASON	· .OIALO	13	13	723	233	37.0	0,000	7.0	10	17	13	23	120	JT.7

					VICK'S 2	010 GAN	NE-BY-GA	ME STAT	ISTICS				Vala	
Date	Opponent	GP	GS	Att	Cmp	Pct	Yds	Yds/ Att	TD	Int	Lg	Sk	Yds Lst	Rtg
9/12	GREEN BAY	1	1	24	16	66.7	175	7.3	1	0	27	3	11	101.9
9/19 9/26	at Detroit at Jacksonville	1 1	1 1	34 31	21 17	61.8 54.8	284 291	8.4 9.4	2 2	0 0	53 61t	5 3	36 24	108.0 119.2
10/3	WASHINGTON	1	1	7	5	71.4	49	7.0	0	0	31	0	0	90.8
10/10 10/17	at San Francisco ATLANTA						INACTI\ INACTI\							
10/17	at Tennessee						INACTIV							
11/7	INDIANAPOLIS	1	1	29	17	58.6	218	7.5	1	0	58	3	11	93.8
11/15 11/21	at Washington N.Y.GIANTS	1 1	1 1	28 38	20 24	71.4 63.2	333 258	11.9 6.8	4 0	0 0	88t 35	1 3	1 14	150.7 83.0
11/28	at Chicago	1	1	44	29	65.9	333	7.6	2	1	30t	4	40	94.2
12/2	HOUSTŎN	1	1	33	22	66.7	302	9.2	2	1	40	1	1	103.3
12/12 12/19	at Dallas at N.Y. Giants	1 1	1 1	26 35	16 21	61.5 60.0	270 242	10.4 6.9	2	2 1	91t 65t	2	12 21	90.2 97.6
12/19	MINNESOTA	1	1	43	25	58.1	263	6.1	1	1	28	6	39	74.1
1/2	DALLAS	40	40	070	000		INACTI\		04	,	041		040	400.0
SEASO	N TOTALS	12	12	372	233	62.6	3,018	8.1	21	6	91t	34	210	100.2
POSTS														
1/9 POSTS	GREEN BAY EASON TOTALS	1 1	1 1	36 36	20 20	55.6 55.6	292 292	8.1 8.1	1 1	1 1	44 44	3 3	21 21	79.9 79.9
. 55.5		·	·					ME STAT	•	•				
								Yds/					Yds	
Date 9/13	Opponent at Carolina	GP	GS	Att	Cmp	Pct MPT/COM	Yds Minierimi	Att IER PERN	TD MOISSIN	Int	Lg	Sk	Lst	Rtg
9/20	NEW ORLEANS				LALI	WII 17001	INACTI		MISSION					
9/27	KANSAS CITY	1	0	2	0	0.0	0	0.0	0	0	0	0	0	39.6
10/11 10/18	TAMPA BAY at Oakland	1 1	0	3 0	1 0	33.3 0.0	1 0	0.3 0.0	0 0	0 0	1 0	0 0	0 0	42.4 0.0
10/26	at Washington	1	0	1	1	100.0	5	5.0	Ö	0	5	0	0	87.5
11/1	N.Y. GIANTS	1	0	0	0	0.0	0	0.0	0	0	0	0	0	0.0
11/8 11/15	DALLAS at San Diego	1 1	0	0 1	0	0.0	0 0	0.0 0.0	0 0	0 0	0 0	0 0	0 0	0.0 0.0
11/22	at Chicago	1	0	1	1	100.0	0	0.0	0	0	0	0	0	79.2
11/29	WASHINGTON	1	0	1	0	0.0	0	0.0	0	0	0	0	0	39.6
12/6 12/13	at Atlanta at N.Y. Giants	1 1	0	2	2 1	100.0 50.0	48 32	24.0 16.0	1 0	0 0	43 32	0 0	0 0	158.3 95.8
12/13	SAN FRANCISCO	1	1	0	0	0.0	0	0.0	0	0	0	0	0	0.0
12/27	DENVER						INACTI\							
1/3 SEASO	at Dallas N TOTALS	12	1	13	6	46.2	INACTI\ 86	/E 6.6	1	0	43	0	0	93.8
					_				-	-		-	-	
POSTS 1/9	at Dallas	1	0	2	1	50.0	76	38.0	1	0	76	0	0	135.4
	EASON TOTALS	1	0	2	1	50.0	76	38.0	1	0	76	0	0	135.4
					VICK'S 2	006 GAN	ME-BY-GA	ME STAT	ISTICS					
								Yds/					Yds	
Dat e 9/10	Opponent at Carolina	GP 1	GS 1	Att 22	Cmp 10	Pct 45.5	Yds 140	Att 6.3	TD 2	Int 0	Lg 34t	Sk 1	Lst 7	Rtg 96.8
9/17	TAMPA BAY	1	1	15	10	66.7	92	6.1	1	1	22	3	16	77.6
9/25	at New Orleans	1	1	31	12	38.7	137	4.4	0	0	48	5	25	52.8
10/1 10/15	ARIZONA N.Y. GIANTS	1 1	1 1	22 27	13 14	59.1 51.9	153 154	7.0 5.7	0 0	1 1	51 24	2 7	10 48	61.4 53.6
10/15	PITTSBURGH	1	1	30	14 18	60.0	232	5.7 7.7	4	2	24 31t	1	48 6	96.1
10/29	at Cincinnati	1	1	27	19	70.4	291	10.8	3	0	32	2	14	142.7
11/5 11/12	at Detroit CLEVELAND	1 1	1 1	32 40	17 16	53.1 40.0	163 197	5.1 4.9	1 1	2 2	23 55	2 1	9 3	52.0 43.4
11/12	at Baltimore	1 1	1 1	40 21	10	40.0 52.4	197	4.9 6.1	1 1	0	55 49	1 5	3 45	43.4 86.8
11/26	NEW ORLEANS	1	1	24	9	37.5	84	3.5	0	0	43	3	32	47.9
12/3 12/10	at Washington	1 1	1 1	16 23	8 14	50.0 60.9	122 155	7.6 6.7	2 0	0 1	46 19	1 2	9 14	115.1 62.8
12/10	at Tampa Bay DALLAS	1 1	1 1	23 24	14 16	66.7	237	6.7 9.9	4	1 1	52	4	14 21	62.8 121.0
12/24	CAROLINA	1	1	20	9	45.0	109	5.5	0	2	26	3	15	22.7
12/31 SEASO	at Philadelphia N TOTALS	1 16	1 16	14 388	8 204	57.1 52.6	81 2,474	5.8 6.4	1 20	0 13	22 55	3 45	29 303	97.6 75.7
JLAJU	TOTALS	10	10	300	204	JZ.U	∠,⊤! 1	U. 1	20	13	JJ	73	303	13.1

VICK'S 2005 GAME-BY-GAME STATISTICS

					VICK 3 Z	OOJ CAN	IL-DI-OA	Yds/	131103				Yds	
Date	Opponent	GP	GS	Att	Cmp	Pct	Yds	Att	TD	Int	Lg	Sk	Lst	Rtg
9/12	PHILADELPHIA	1	1	23	12	52.2	156	6.8	0	1	58	4	37	55.7
9/18	at Seattle	1	1	19	11	57.9	123	6.5	1	0	30	3	15	94.8
9/25	at Buffalo	1	1	27	15	55.6	167	6.2	2	1	21	0	0	83.4
10/2	MINNESOTA	1	1	8	6	75.0	49	6.1	1	0	13	1	5	129.7
10/9	NEW ENGLAND	1	1	22	11	47.0	INACTIV		1	1	21	1	,	FO /
10/16 10/24	at New Orleans N.Y. JETS	1 1	1 1	23 26	11 11	47.8 42.3	112 116	4.9 4.5	1 0	1 3	21 23	1 3	6 11	58.6 16.3
11/6	at Miami	1	1	31	22	42.3 71.0	228	7.4	1	0	23 24	3	11 8	10.5
11/13	GREEN BAY	1	1	30	20	66.7	209	7.4	2	0	24 21t	3	17	102.0
11/20	TAMPA BAY	i	1	38	21	55.3	306	8.1	2	0	54	2	12	99.2
11/24	at Detroit	1	1	22	12	54.5	146	6.6	2	1	32t	0	0	86.6
12/4	at Carolina	1	1	35	17	48.6	171	4.9	0	2	32	4	23	39.1
12/12	NEW ORLEANS	1	1	23	12	52.2	231	10.0	1	1	54t	0	0	83.8
12/18	at Chicago	1	1	32	13	40.6	122	3.8	0	2	20	2	5	25.8
12/24	at Tampa Bay	1	1	26	16	61.5	161	6.2	2	0	37	4	34	104.8
1/1	CAROLINA	1	1	24	15	62.5	115	4.8	0	1	16	3	28	56.8
SEASO	N TOTALS	15	15	387	214	55.3	2,412	6.2	15	13	58	33	201	73.1
					VIIOVIC O	004 0 4 4	IE DV 04	ME CTAT	ICTIOC					
					VICK'S 2	004 GAN	IE-BY-GA	MESTAT Yds/	ISTICS				Yds	
Date	Opponent	GP	GS	Att	Cmp	Pct	Yds	Att	TD	Int	Lg	Sk	Lst	Rtg
9/12	at San Francisco	1	1	22	13	59.1	163	7.4	1	1	22	4	31	78.4
9/19	ST. LOUIS	i	1	19	14	73.7	179	9.4	i	0	62	1	5	120.3
9/26	ARIZONA	1	1	20	10	50.0	115	5.8	0	1	22	6	26	46.9
10/3	at Carolina	1	1	18	10	55.6	148	8.2	Ö	0	29	0	0	82.6
10/10	DETROIT	1	1	29	18	62.1	196	6.8	0	1	49	6	35	67.6
10/17	SAN DIEGO	1	1	21	12	57.1	218	10.4	2	1	50	3	12	104.9
10/24	at Kansas City	1	1	21	7	33.3	119	5.7	0	2	56	4	25	13.9
10/31	at Denver	1	1	24	18	75.0	252	10.5	2	0	46	1	5	136.1
11/14	Tampa Bay	1	1	16	8	50.0	147	9.2	1	1	49t	5	27	76.8
11/21	at N.Y. GIANTS	1	1	20	12	60.0	115	5.8	2	0	21	0	18	109.4
11/28	NEW ORLEANS	1	1	29	16	55.2	212	7.3	2	1	32	2	2	87.1
12/5	at Tampa Bay	1	1	27	13	48.1	115	4.3	0	2	23	5	23	29.1
12/12	OAKLAND	1	1	20	13	65.0	145	7.3	0	0	22	1	10	86.5
12/18 12/26	CAROLINA	1	1	28	11	39.3	154 INACTIV	5.5	2	2	54	4	29	51.8
1/20	at New Orleans at Seattle	1	1	7	6	85.7	35	5.0	1	0	11	2	18	127.1
	N TOTALS	15	15	321	181	56.4	2,313	7.2	14	12	62	46	266	78.1
OLHOO	11 1017120	10		021	101	00.1	2,010	7.2	•		O.E.	10	200	70.1
POSTS	EASON													
	ST. LOUIS	1	1	16	12	75.0	82	5.1	2	0	18	1	14	125.5
	t Philadelphia	1	1	24	11	45.8	136	5.7	0	1	31	4	33	46.5
POSTS	EASON TOTALS	2	2	40	23	57.5	218	5.5	2	1	31	5	47	79.0
					VICK'S 2	003 CVI	IE-BY-GA	ME STAT	ISTICS					
					VICK 3 Z	UU3 GAIV	IL-DI-GA	Yds/	131103				Yds	
Date	Opponent	GP	GS	Att	Cmp	Pct	Yds	Att	TD	Int	Lg	Sk	Lst	Rtg
9/7	at Dallas	0.	-		Jp		INACTIV				-9	0		9
9/14	WASHINGTON						INACTIV							
9/21	TAMPA BAY						INACTIV	/E						
9/28	at Carolina						INACTIV	Æ						
10/5	MINNESOTA						INACTIV	Æ						
10/13	at St. Louis						INACTIV							
10/19	NEW ORLEANS						INACTIV							
11/2	PHILADELPHIA						INACTIV							
11/9	at N.Y. Giants						INACTIV							
	at Now Orleans						INACTIV	'E						
11/16	at New Orleans						INIACTIV	/C						
11/23	TENNESSEE	1	Λ	11	Ω	727	INACTIV		Λ	Λ	20	1	ว	8E 1
11/23 11/30	TENNESSEE at Houston	1	0	11 33	8 16	72.7 48.5	60	5.5	0	0	28 32	1	2	85.4 52.5
11/23 11/30 12/7	TENNESSEE at Houston CAROLINA	1	0 1 1	33	16	48.5	60 179	5.5 5.4	0	0 0 1	32	3	23	52.5
11/23 11/30	TENNESSEE at Houston		1				60	5.5		0				
11/23 11/30 12/7 12/14	TENNESSEE at Houston CAROLINA at Indianapolis	1 1	1 1	33 19	16 6	48.5 31.6	60 179 47	5.5 5.4 2.5	0 0	0 1	32 14	3 4	23 37	52.5 19.0
11/23 11/30 12/7 12/14 12/20 12/28	TENNESSEE at Houston CAROLINA at Indianapolis at Tampa Bay	1 1 1	1 1 1	33 19 15	16 6 8	48.5 31.6 53.3	60 179 47 119	5.5 5.4 2.5 7.9	0 0 2	0 1 0	32 14 49	3 4 0	23 37 0	52.5 19.0 119.2

					VICK'S 2	002 GAN	/IE-BY-GA		TISTICS					
Data	Opponent	GP	GS	Λ++	Cmn	Det	Yds	Yds/ Att	TD	Int	La	C١	Yds	Dta
Date 9/8	Opponent at Green Bay	1	1	Att 23	Cmp 15	Pct 65.2		9.1	1D	Int 0	Lg 55	Sk 4	Lst 15	Rtg 108.8
9/15	CHICAGO	i	1	28	17	60.7		5.9	1	0	21	4	31	89.3
9/22	CINCINNATI	1	1	26	16	61.5	174	6.7	2	0	20t	1	11	106.9
10/6	TAMPA BAY	1	1	12	4	33.3	37	3.1	0	0	16	3	14	42.7
10/13	at N.Y. Giants						INACTI							
10/20	CAROLINA	1	1	22	16	72.7		8.1	0	0	24	1	8	96.4
10/27	at New Orleans	1	1	24	16	66.7		8.1	0	0	33	3	9	91.5
11/3	BALTIMORE at Dittaburate	1	1	24	12	50.0		5.7	0	1	25	3	21	50.0
11/10 11/17	at Pittsburgh NEW ORLEANS	1 1	1 1	46 23	24 11	52.2 47.8		6.4 7.0	1 2	0 1	43t 74t	3	15 23	79.4 81.8
11/24	at Carolina	1	1	24	19	79.2		11.3	2	0	42	0	0	141.7
12/1	at Minnesota	1	1	28	11	39.3		6.2	1	1	39t	2	21	57.6
12/8	at Tampa Bay	1	1	25	12	48.0		5.0	1	1	47	1	6	59.6
12/15	SEATTLE	1	1	38	21	55.3		6.3	2	2	28	2	17	70.1
12/22	DETROIT	1	1	38	20	52.6	337	8.9	2	1	60	1	1	89.5
12/29	at Cleveland	1	1	40	17	42.5	240	6.0	1	1	47	2	14	60.4
SEASO	N TOTALS	15	15	421	231	54.9	2,936	7.0	16	8	74t	33	206	81.6
POSTS	EASON													
	t Green Bay	1	1	25	13	52.0	117	4.7	1	0	17	0	0	78.3
1/11 a	t Philadelphia	1	1	38	22	57.9	274	7.2	0	2	28	3	27	58.4
POSTS	EASON TOTALS	2	2	63	35	55.6	391	6.2	1	2	28	3	27	66.3
					VICK'S 2	001 GAN	ЛЕ-BY-GA	MF STAT	TISTICS					
								Yds/					Yds	
Date	Opponent	GP	GS	Att	Cmp	Pct	Yds	Att	TD	Int	Lg	Sk	Lst	Rtg
9/9	at San Francisco	1	0	4	0	0.00	0	0.0	0	0	Ö	0	0	39.6
9/23	CAROLINA	1	0	2	2	1.00	27	13.5	0	0	18	1	11	118.8
9/30	at Arizona		_				INACTIVI		_	_		_		
10/7	CHICAGO	1	0	18	12	66.7	186	10.3	0	0	30	5	28	100.7
10/14	SAN FRANCISCO						ID NOT P							
10/21 11/4	at New Orleans NEW ENGLAND	1	0	9	2	ر 22.2	ID NOT P 56	6.2	0	0	50	3	15	53.0
11/4	DALLAS	1	1	12	4	33.3	32	2.7	1	0	11	2	5	70.1
11/18	at Green Bay	'	'	12	4		ID NOT P		'	U	11	2	J	70.1
11/25	at Carolina						ID NOT P							
12/2	ST. LOUIS	1	0	18	7	38.9	94	5.2	0	0	20	2	16	56.3
12/9	NEW ORLEANS					D	ID NOT P	LAY						
12/16	at Indianapolis					D	ID NOT P	LAY						
12/23	BUFFALO						ID NOT P							
12/30	at Miami	1	0	20	11	55.0	214	10.7	1	2	52	3	21	69.6
1/6	at St. Louis	1	1	30	12	40.0	176	5.9	0	1	45 52	5	17	46.0
SEASU	N TOTALS	8	2	113	50	44.2	785	7.0	2	3	52	21	113	62.7
					,	VICK'S (CAREER	TOTALS						
								Yds/					Yds	
Year	Team	GP	GS	Att	Cmp	Pct	Yds	Att	TD	Int	Lg	Sk	Lst	Rtg
2001	Atlanta	8	2	113	50	44.2	785	6.9	2	3	52	21	113	62.7
2002	Atlanta	15	15	421	231	54.9	2,936	7.0	16	8	74t	33	206	81.6
2003 2004	Atlanta Atlanta	5 15	4 15	100 321	50 181	50.0 56.4	585 2,313	5.9 7.2	4 14	3 12	49 62	9 46	64 266	69.0 78.1
2004	Atlanta	15	15	387	214	55.3	2,313	6.2	15	13	58	33	201	73.1
2006	Atlanta	16	16	388	204	52.6	2,474	6.4	20	13	55	45	303	75.7
2009	Philadelphia	12	1	13	6	46.2	86	6.6	1	0	43	0	0	93.8
2010	Philadelphia	12	12	372	233	62.6	3,018	8.1	21	6	91t	34	210	100.2
2011	Philadelphia	13	13	423	253	59.8	3,303	7.8	18	14	73	23	126	84.9
2012	Philadelphia	10	10	351	204	58.1	2,362	6.7	12	10	77t	28	153	78.1
2013	Philadelphia	7	6	141	77	54.6	1,215	8.6	5	3	70	15	99	86.5
2014 NEL TO	N.Y. Jets	10	112	121	64	52.9	604	5.0	3	2	67t	19	85	68.3
NFL TO	IALS	138	112	3,151	1,767	56.1	22,093	7.0	131	87	91	306	1,826	80.4

Career Record as a Starting QB: 59-51-1 (.536): 1-1 (.500) in '01, 8-6-1 (.567) in '02, 3-1 (.750) in '03, 11-4 (.733) in '04, 8-7 (.533) in '05, 7-9 (.438) in '06, 8-4 (.667) in '10, 7-6 (.538) in '11, 3-7 (.300) in '12, 2-4 (.333) in '13 and 1-2 (.333) in '14.

VICK'S CAREER RUSHING TOTALS Year Team Att Yds Avg TD 2001 Atlanta 31 289 9.3 35 2002 Atlanta 777 6.9 113 46 8 2003 Atlanta 40 255 43 1 2004 Atlanta 120 902 7.5 58 3 2005 Atlanta 102 597 5.9 32 2006 Atlanta 123 1,039 8.4 51 Philadelphia 2009 24 95 4.0 34 2010 Philadelphia 676 35 9 100 6.8 Philadelphia 589 2011 76 7.8 53 1 Philadelphia . 332 2012 62 5.4 20 1 2013 Philadelphia 36 306 8.5 61 2 153 2014 N.Y. Jets 26 24 0 NFL TOTALS 853 7.0 36

6,010

Additional Statistics: Has two career receptions for minus-13 yards (12/18/05 at Chicago [-14 yarder] and 10/22/06 vs. Pittsburgh [one-yarder]).

61

Regular-Season Single-Game Highs:

Attempts: 56, at Cleveland, 9/9/12; Completions: 30, vs. San Francisco, 10/2/11; Completion Percentage (Min. 15 Att.): 79.2, at Carolina, 11/24/02; Passing Yards: 428, vs. San Diego, 9/15/13; Yards/Attempt (Min. 10 Att.): 12.45, vs. N.Y. Jets, 12/18/05; Touchdowns: 4, three times, last at Washington, 11/15/10; Interceptions: 4, twice, last at Buffalo, 10/9/11; Long: 91t, at Dallas, 12/12/10; QB Rating: 158.3, at Atlanta, 12/6/09; Rushing Attempts: 15, at N.Y. Giants, 12/21/04; Rushing Yards: 173, at Minnesota, 12/1/02; Rushing Long: 61, vs. Kansas City, 9/19/13; Rushing Touchdowns: 2, five times, last at Washington, 11/15/10.

VICK'S CAREER TOTALS POSTSEASON

								Yds/					Yds	
Year	Team	GP	GS	Att	Cmp	Pct	Yds	Att	TD	Int	Lg	Sk	Lst	Rtg
2002	Atlanta	2	2	63	35	55.6	391	6.2	1	2	28	3	27	66.3
2004	Atlanta	2	2	40	23	57.5	218	5.5	2	1	31	5	47	79.0
2009	Philadelphia	1	0	2	1	50.0	76	38.0	1	0	76	0	0	135.4
2010	Philadelphia	1	1	36	20	55.6	292	8.1	1	1	44	3	21	79.9
NFL TO	OTALS	6	5	141	79	56.0	977	6.9	5	4	76	11	95	77.6

Career Record as a Starter 2-3 (.667): 1-1 (.500) in '02, 1-1 (.500) in '04, 0-1 (.000) in '09 and 0-1 (.000) in '10.

VICK'S CAREER RUSHING TOTALS

DOC	rcr	INOO!
PUS	I DE <i>F</i>	ASON

Year	l eam	Att	Yds	Avg	Lg	טו
2002	Atlanta	16	94	5.9	22	0
2004	Atlanta	12	145	12.1	47	0
2009	Philadelphia	1	0	0.0	0	0
2010	Philadelphia Philadelphia	8	32	4.0	14	1
NFL TO	OTALS	37	271	7.3	47	1

VICK'S CAREER 300-YARD PASSING GAMES (12)

REGULAR SEASON - 12 (6	6-6)
------------------------	------

REGULAR	<u> SEASON - 12 (6-6)</u>									
Date	Opponent	Att	Cmp	Yds	Pct	TD	Int	Lg	Rtg	Result
12/22/02	DETROIT	38	20	337	52.6	2	1	60	89.5	W
11/20/05	Tampa bay	38	21	306	55.3	2	0	54	99.2	L
11/15/10	at Washington	28	20	333	71.4	4	0	88	150.7	W
11/28/10	at Chicago	44	29	333	65.9	2	1	30	94.2	L
12/2/10	HOUSTON	33	22	302	66.7	2	1	40	103.3	W
10/2/11	SAN FRANCISCO	46	30	416	65.2	2	1	61	99.5	L
10/9/11	at Buffalo	40	26	315	65.0	2	4	35	66.1	L
9/9/12	at Cleveland	56	29	317	51.8	2	4	46	51.0	W
9/16/12	BALTIMORE	32	23	371	71.9	1	2	49	94.7	W
10/14/12	DETROIT	46	28	311	60.9	2	2	70	77.4	L
1/1/12	WASHINGTON	39	24	335	61.5	3	1	62	104.1	W
9/15/13	SAN DIEGO	36	23	428	63.9	2	0	70	123.4	L

VICK'S CAREER 3+ TOUCHDOWN GAMES (7)

REGUL	ar se.	<u> ASON -</u>	- 7	(6-1)	١

REGULAR	SEASUN - / (0-1)									
Date	Opponent	Att	Comp	Yds	Pct	TD	Int	LG	Rating	Result
10/22/06	PITTSBURGH	30	18	232	60.0	4	2	31	96.1	W
10/29/06	at Cincinnati	27	19	291	70.4	3	0	32	142.7	W
12/16/06	DALLAS	24	16	237	66.7	4	1	52	121.0	L
9/26/10	at Jacksonville	31	17	291	54.8	3	0	61	119.2	W
11/15/10	at Washington	28	20	333	71.4	4	0	88	150.7	W
12/19/10	at N.Y. Giants	35	21	242	60.0	3	1	65	97.6	W
1/1/12	WASHINGTON	39	24	335	61.5	3	1	62	104.1	W

VICK'S 100-YARD RUSHING GAMES (11)

		VIC	CK'S 100-YARD RUSHIN	IG GAMES (11)		
REGULAR	SEASON - 10 (8-2)					
Date	Opponent	Att	Yds	Avg	TDs	Result
12/1/02	at Minnesota	10	173	17.3	2	W
12/7/03	CAROLINA	14	141	10.1	1	W
9/19/04	ST. LOUIS	12	109	9.1	0	W
10/31/04	at Denver	12	115	9.6	0	W
11/21/04	at N.Y. Giants	15	104	6.9	0	W
9/17/06	TAMPA BAY	14	127	9.1	1	W
10/1/06	ARIZONA	11	101	9.2	0	W
11/26/06	NEW ORLEANS	12	166	13.8	0	L
9/12/10	GREEN BAY	11	103	9.4	0	L
12/19/10	at N.Y. Giants	10	130	13.0	1	W
DOCTOFA	CON 1 (1 0)					
	SON - 1 (1-0)	A 44	V-1-	Δ	TD-	DII
Date	Opponent	Att	Yds	Avg	TDs	Result
1/15/05	ST. LOUIS	8	119	14.9	0	W
		VICK'S M	ULTIPLE RUSHING TOL	JCHDOWN GAMES (5)		
REGULAR	SEASON - 5 (5-0)			``		
Date	Opponent	Att	Yds	Avg	TDs	Result
10/27/02	at New Orleans	10	91	9.1	2	W
12/1/02	at Minnesota	10	173	17.3	2	W
10/24/05	N.Y. JETS	9	18	2.0	2	W
12/12/05	NEW ORLEANS	6	38	6.3	2 2	W
11/15/10	at Washington	8	80	10.0	2	W



2015 Final Preseason

Statistics

- ♦ Statistics (Off./Def./Spec. Teams)
- → Starting Lineups



PITTSBURGH STEELE	RS	/ PRESEASON /	WEEK			ROUGH THURSDAY, SE			7	T	шъ
WON 1, LOST 4		1				* RUSHING		Yds	_	Long	
-		Minnesota				D. Williams	13	63	4.8	14	1
08/14 L 21-23	at	Jacksonville	(51,32	24	Harris	24	57	2.4	9	0
08/23 W 24-19	Gre	een Bay	4	14,51	.7	Archer	13	51	3.9	15	0
08/29 L 19-43	at	Buffalo	(58,00	4	Chisholm	21	35	1.7	8	0
09/03 L 6-23	Cai	rolina	4	12,15	3	Bell	10	32	3.2	16	0
		Pitt.	Opp.	•		Stingily	11	18	1.6	5	0
TOTAL FIRST DOWNS	:	72		97		Johnson	4	8	2.0	3	0
Rushing	,	13		33		L. Jones	5	8	1.6	10	0
Passing		44		59		Bryant	1	6	6.0	6	0
Penalty		15	•	5		Vick	3	6	2.0	6	
-	· ¬ + +		27/								0
3rd Down: Made/	Att		27/6			Heyward-Bey	1	4	4.0	4	0
3rd Down Pct.		26.9		10.3		Murphy	2	2	1.0	2	0
4th Down: Made/	Att	•		/ 5		Gradkowski	1	0	0.0	0	0
4th Down Pct.		33.3	4	10.0		Heard	5	-2	4	1	0
POSSESSION AVG.		27:19	32:4	11		TEAM	114	288	2.5	16	1
TOTAL NET YARDS		1239	176	56		OPPONENTS	149	603	4.0	49t	8
Avg. Per Game		247.8	3!	53.2		* RECEIVING	No.	Yds	Avq	Long	TD
Total Plays		285	3:	L4		Coates	10	179	17.9	54	0
Avg. Per Play		4.3		5.6		Archer	10	58	5.8	14	0
NET YARDS RUSHING	1	288	60			Bryant	8	215	26.9	63	2
Avg. Per Game	,	57.6		20.6		Phillips	8	134	16.8	35	1
~							8	90		25	1
Total Rushes		114	14			Murphy	_		11.3		
NET YARDS PASSING	j	951	110			James	6	42	7.0	22	0
Avg. Per Game		190.2		32.6		Brown	5	30	6.0	17	0
Sacked/Yards Lo	st	15/117	11/!			Wheaton	4	62	15.5	20	1
Gross Yards		1068	122			Goodwin	4	44	11.0	21	1
Att./Completion	ıs	156/91	154/13	L2		Heyward-Bey	4	35	8.8	11	0
Completion Pct.		58.3	•	72.7		Johnson	4	28	7.0	10	0
Had Intercepted	l	2		1		West	3	57	19.0	46	0
PUNTS/AVERAGE		31/49.4	24/4	12.5		Bell	3	25	8.3	9	0
NET PUNTING AVG.		31/41.3		37.3		Nix	3	14	4.7	7	0
PENALTIES/YARDS		31/229	39/38			Chisholm	3	-6	-2.0	2	0
FUMBLES/BALL LOST	•	5/2		/1		Harris	2	14	7.0	8	0
TOUCHDOWNS		7		L5			1	14	14.0	14	0
Rushing		1	-			Spaeth Miller	1	11	11.0	11	0
				8							
Passing		6		7		D. Williams	1	10	10.0	10	0
Returns	_	0	- 4	0		Clear	1		4.0		0
* SCORE BY PERIOD	S	Q1 Q2 Q3	~			Hamilton	1	4	4.0	4	0
TEAM		21 18 9	25			Heard	1	4	4.0	4	0
OPPONENTS		24 56 26	16	0 12	22	TEAM	91	1068	11.7	63	6
* SCORING TD	-Rı	u-Pa-Rt K-PAT	FG	S PI	'S	OPPONENTS	112	1220	10.9	67t	7
Scobee LG 0) (0 0 0 3/3	4/ 4		.5	* INTERCEPTIONS	No.	Yds	Avg	Long	TD
Scobee TM 0) (0 0 0 0/0	2/ 2	0	6	Fogg	1	4	4.0	4	0
Hartley 0) (0 0 0 2/2	4/4			TEAM	1	4	4.0	4	0
Bryant 2		0 2 0				OPPONENTS	2	0	0.0	0	0
Wheaton 1		0 1 0		0		* PUNTING	No. Yds A			-	-
D. Williams 1		1 0 0		0	_	Berry	19 946 49			6 78	
Goodwin 1		0 1 0		0	6	Wing	12 586 48				2 0
				-		_				10 78	
Murphy 1				0		TEAM	31 1532 49				
Phillips 1		0 1 0	1 / 1	0		OPPONENTS	24 1019 42			7 58	
Suisham 0		0 0 0 0/0	1/ 1			* PUNT RETURNS	Ret FC		_	Long	
Coates 0		0 0		0		Doe	8 2				
Harrison 0		0 0		1		Archer	3 2				
TEAM 7	' 1	1 6 0 2/2	7/ 7			TEAM	11 4	45	4.1	L 15	0
OPPONENTS 15	5 8	3 7 0 10/11	6/9	0 12	22	OPPONENTS	17 5	212	12.5	62	0
2-Pt Conv: Coates	s, V					* KICKOFF RETURNS	No.	Yds	Avg I	Long	TD
TM 3-5, OPP 2-4						Archer	4	98	24.5	34	0
SACKS: Harrison 2	2, (Conrath 1, Dar	by 1.			Doe	2	43	21.5	24	0
Dupree 1, Fort LG				L .		Chickillo	1	0	0.0	0	0
J. Jones 1, Moats						Johnson	1	12	12.0	12	0
TM 11, OPP 15	·	, D. IIIOMAD I,	MIIU	÷,		TEAM		153	19.1	34	0
	2/1) Doo 1/0 a	~ 1225	1 /1						34	
FUM/LOST: Archer	۷/(л, рое I/U, Go	oouwin	⊥/⊥ ,		OPPONENTS		289	24.1		0
Gradkowski 1/1						* FIELD GOALS	1-19 20-				
						Hartley	0/0 2/				0/0
						Scobee LG	0/02/			0/02	
						Scobee TM	0/ 0 2/	2 ()/ 0 ()/ 0 (0/0
						Suisham	0/0 0/)/ 0 (0/0
						TEAM				2/2(
						OPPONENTS)/ 1 2	
						Hartley: ()(48G,29			\		, -
						Scobee: ()()()()()(2		/ \ /			
						Suisham: (36G)()()		272	777		
						TM: (36G)(48G,29G)				20 2-	a v
					_	OPP: (48N)(36G,58N					
* PASSING		Att Cmp		_			Int Int% Lon				
L. Jones			55 72			2 6.03 4 3.3			73	76	
Roethlisberger		21 1	6 189	76	5.2	2 9.00 2 9.5	0 0.0 44	t 2	2/ 16	134	.8
1.0000111110001101											
		10	7 130	70) . (13.00 0 0.0	0 0.0 63	4	1/ 28	112	. 5
Vick		10 5	7 130 3 2!).().(0 0.0 63		1/ 28 1/ 0	112 72	
Vick Gradkowski		5	3 2!	5 60).(5.00 0 0.0		C)/ 0	72	.9
Vick		5 156 9		5 60 3 58		0 5.00 0 0.0 3 6.85 6 3.8	0 0.0 12	15	0/ 0 5/ 117		.9 .7

2015 PITTSBURGH STEELERS PRESEASON DEFENSIVE/SPECIAL TEAMS STATISTICS

SPECIAL TEAMS STATISTICS

Player	U	Α	Tot	Sacks/Yds.	QP	Int./Yards	PD	FF	FR	U	Α	Tot	FF	FR	BL
Spence	20	4	24	0/0	0	0/0	0	0	0	0	0	0	0	0	0
Shazier	13	9	22	0/0	0	0/0	0	0	0	0	0	0	0	0	0
Garvin	18	4	22	0/0	1	0/0	0	0	0	0	0	0	0	0	0
Williams	8	9	17	0/0	0	0/0	0	0	0	0	0	0	0	0	0
Blake	12	2	14	0/0	0	0/0	1	0	0	0	0	0	0	0	0
Dangerfield	8	6	14	0/0	0	0/0	0	0	0	1	0	1	1	0	0
Webb	11	3	14	0/0	0	0/0	2	0	0	0	0	0	0	0	0
Darby	8	5	13	1/8	1	0/0	0	0	0	2	1	3	0	0	0
Fogg	8	3	11	0/0	0	1/4	2	0	0	3	0	3	0	0	0
Green	10	1	11	0/0	0	0/0	0	0	0	3	1	4	1	0	0
Walton	8	1	9	0/0	0	0/0	0	0	0	0	0	0	0	0	0
Jones, H.	5	4	9	0/0	1	0/0	0	0	0	1	0	1	0	0	0
Jones, J.	7	1	8	1/11	2	0/0	0	0	0	0	0	0	0	0	0
Harrison	4	3	7	2/7	1	0/0	0	1	0	0	0	0	0	0	0
Thomas, S.	6	1	7	1/1	1	0/0	0	0	0	1	0	1	0	0	0
Dupree	5	1	6	1/9	1	0/0	0	0	0	0	0	0	0	0	0
McCullers	3	3	6	0/0	0	0/0	0	0	0	0	0	0	0	0	0
Boykin	6	0	6	0/0	0	0/0	2	0	0	0	0	0	0	0	0
Grant	6	0	6	0/0	0	0/0	1	0	0	1	1	2	0	0	0
Thomas, C.	5	1	6	0/0	1	0/0	0	0	0	0	0	0	0	0	0
Chickillo	5	1	6	0/0	0	0/0	0	0	0	0	0	0	0	0	0
Wild	2	3	5	1/5	1	0/0	0	0	0	1	1	2	0	0	0
Moats	4	1	5	1/1	1	0/0	0	0	0	0	0	0	0	0	0
Fort	4	1	5	1/11	1	0/0	0	0	0	2	0	2	0	0	0
Conrath	3	1	4	1/2	1	0/0	0	0	0	0	0	0	0	0	0
Tuitt	1	3	4	0/0	0	0/0	0	0	0	0	0	0	0	0	0
Gay	2	2	4	0/0	0	0/0	0	0	0	0	0	0	0	0	0
Hemer	3	1	4	1/2	2	0/0	1	0	0	0	0	0	0	0	0
Zumwalt	3	0	3	0/0	0	0/0	0	0	0	0	0	0	0	0	0
Allen, W.	2	1	3	0/0	0	0/0	0	0	0	0	0	0	0	0	0
Holliman	3	0	3	0/0	0	0/0	0	0	0	1	0	1	0	0	0
McLendon	2	0	2	0/0	0	0/0	0	0	0	0	0	0	0	0	0
Allen, C.	0	2	2	0/0	0	0/0	0	0	0	0	0	0	0	0	0
Kruger	1	1	2	0/0	0	0/0	0	0	0	0	0	0	0	0	0
Heyward	0	2	2	0/0	0	0/0	1	0	0	0	0	0	0	0	0
Heard	2	0	2	0/0	0	0/0	0	0	0	0	0	0	0	0	0
Golden	2	0	2	0/0	0	0/0	1	0	0	1	0	1	0	0	0
Timmons	1	0	1	0/0	0	0/0	0	0	0	0	0	0	0	0	0
Jones, L.	1	0	1	0/0	0	0/0	0	0	0	0	0	0	0	0	0
Sullen	1	0	1	0/0	0	0/0	0	0	0	3	0	3	0	0	0
Davis	1	0	1	0/0	1	0/0	0	0	0	0	0	0	0	0	0
Mitchell	1	0	1	0/0	0	0/0	0	0	0	0	0	0	0	0	0
Chisholm	1	0	1	0/0	0	0/0	0	0	0	0	0	0	0	0	0
Thornton	1	0	1	0/0	0	0/0	0	0	0	0	0	0	0	0	0
Ventrone	1	0	1	0/0	0	0/0	0	0	0	1	0	1	0	0	0
Goodwin	0	0	0	0/0	0	0/0	0	0	0	2	0	2	0	0	0
Warren	0	0	0	0/0	0	0/0	0	0	0	1	1	2	0	0	0
Nix	0	0	0	0/0	0	0/0	0	0	0	3	0	3	0	0	1
James	0	0	0	0/0	0	0/0	0	0	0	1	0	1	0	0	0
Doe	0	0	0	0/0	0	0/0	0	0	0	0	0	0	0	0	0
Coats	0	0	0	0/0	0	0/0	0	0	0	0	0	0	0	1	0
Wing	0	0	0	0/0	0	0/0	0	0	0	0	1	1	0	0	0
Archer	0	0	0	0/0	0	0/0	0	0	0	0	0	0	0	0	0
TOTALS	218	80	298	11/57	16	1/4	11	1	0	28	6	34	2	1	1
OPPONENTS	183	50	233	15/117	20	1/0	17	2	3	17	1	18	0	2	0

2015 STARTING LINEUPS

OFFENSE

Opponent

	<u>WR</u>	<u>LT</u>	<u>LG</u>	<u>C</u>	<u>RG</u>	<u>RT</u>	<u>TE</u>	<u>WR</u>	<u>QB</u>	<u>RB</u>	<u>FB</u>
<u>Preseason</u>											
vs. Minnesota (8/9)	Coates	Beachum	Foster	Wallace	DeCastro	Gilbert	Spaeth	Goodwin	Jones	Stingily	Johnson
At Jacksonville (8/14)	Brown	Beachum	Foster	Pouncey	DeCastro	Gilbert	Miller	Wheaton	Roethlisberger	Bell	Bryant (WR)
GREEN BAY (8/23)	Brown	Beachum	Foster	Pouncey	DeCastro	Gilbert	Miller	Wheaton	Roethlisberger	Bell	Spaeth (TE)
At Buffalo (8/29)	Brown	Beachum	Foster	Wallace	DeCastro	Gilbert	Miller	Bryant	Roethlisberger	Williams	Wheaton (WR)
CAROLINA (9/3)	Bryant	Van Dyk	Legursky	Hubbard	Finney	Villanueva	Phillips	Murphy	Vick	Harris	Nix

DEFENSE

Opponent

	<u>LE</u>	<u>NT</u>	<u>RE</u>	LOLB	LILB	RILB	ROLB	<u>LCB</u>	<u>RCB</u>	<u>ss</u>	<u>FS</u>
<u>Preseason</u>											
vs. Minnesota (8/9)	Heyward	McLendon	Tuitt	Moats	Shazier	Timmons	Green	Gay	Blake	W. Allen	Darby
At Jacksonville (8/14)	Heyward	McLendon	Tuitt	Moats	Shazier	Spence	Jones	Gay	C. Allen	Thomas	W. Allen
GREEN BAY (8/23)	Heyward	McLendon	Tuitt	Moats	Shazier	Spence	Blake (CB)	Gay	C. Allen	Thomas	Mitchell
At Buffalo (8/29)	Heyward	McLendon	Walton	Moats	Shazier	Williams	Jones	Gay	C. Allen	Thomas	W. Allen
CAROLINA (9/3)	Hemer	McCullers	Walton	Moats	Spence	Williams	Chickillo	Blake	Boykiin	Thomas	Golden



2015 Final Regular-Season

Statistics

- ♦ Statistics (Offense/Def./Spec. Teams)
- **♦ Starting Lineups, Player Participation**
- Individual Highs
- → Drive Engineering, Scoring Drives
- → Third/Fourth Down Conversions



PTTTSBIIRGH STEET	.FDS / WEEK 17 /	THROUGH SUNDA	Y, JANUARY 3, 2016	
WON 10, LOST 6	ILIKO / WILIK I / /	TIMOUGH BUNDA	* RUSHING	No. Yds Avg Long TD
09/10 L 21-28	at New England	66,829	D. Williams	200 907 4.5 55 11
09/20 W 43-18	San Francisco	66,472	Bell	113 556 4.9 42 3
09/27 W 12- 6	at St. Louis	52,433	Vick	20 99 5.0 24 0
10/01 L 20-23 OT		63,929	Toussaint	18 42 2.3 7 0
10/12 W 24-20	at San Diego	67,658	Bryant	5 37 7.4 13 1
10/18 W 25-13 10/25 L 13-23	Arizona at Kansas City	63,846 76,365	Roethlisberger Brown	15 29 1.9 13 0 3 28 9.3 16 0
11/01 L 10-16	Cincinnati	64,750	Todman	4 22 5.5 11 0
11/08 W 38-35	Oakland	65,520	Johnson	4 7 1.8 6 1
11/15 W 30- 9	Cleveland	64,402	Pead LG	2 3 1.5 4 0
11/29 L 30-39	at Seattle	69,055	Miller	1 2 2.0 2 0
12/06 W 45-10	Indianapolis	58,701	L. Jones	5 -5 -1.0 0 0
12/13 W 33-20	at Cincinnati	65,564	TEAM	388 1724 4.4 55 16
12/20 W 34-27	Denver	67,234		382 1459 3.8 44 6
12/27 L 17-20 01/03 W 28-12	at Baltimore at Cleveland	71,261 66,693	* RECEIVING Brown	No. Yds Avg Long TD 136 1834 13.5 59 10
01/03 W 20 12	Pitt.	Opp.	Miller	60 535 8.9 27 2
TOTAL FIRST DOWN		327	Bryant	50 765 15.3 88t 6
Rushing	91	71	Wheaton	44 749 17.0 72t 5
Passing	207	231	D. Williams	40 367 9.2 34 0
Penalty	33	25	Bell	24 136 5.7 20 0
3rd Down: Made		90/225	Heyward-Bey	21 314 15.0 66 2
3rd Down Pct.	38.9	40.0	James	$ \begin{array}{cccccccccccccccccccccccccccccccccccc$
4th Down: Made 4th Down Pct.	e/Att 4/12 33.3	7/24 29.2	Johnson Nix	2 16 8.0 11 0 2 16 8.0 10 0
POSSESSION AVG.	29:24	30:36	Spaeth	2 10 5.0 6 0
TOTAL NET YARDS	6327	5809	Murphy	1 16 16.0 16 0
Avg. Per Game	395.4	363.1	Coates	1 11 11.0 11 0
Total Plays	1011	1055	Roethlisberger	0 -33 0
Avg. Per Play	6.3	5.5	TEAM	391 4822 12.3 88t 26
NET YARDS RUSHIN	_	1459	OPPONENTS	402 4661 11.6 80t 29
Avg. Per Game	107.8	91.2	* INTERCEPTIONS	No. Yds Avg Long TD
Total Rushes NET YARDS PASSIN	388 IG 4603	382 4350	Mitchell Blake	3 16 5.3 9 0 2 112 56.0 70t 1
Avg. Per Game	287.7	271.9	Cockrell	2 62 31.0 37 0
Sacked/Yards L		48/311	Gay	2 30 15.0 23t 1
Gross Yards	4822	4661	Golden	1 27 27.0 27 0
Att./Completic		625/402	W. Allen	1 20 20.0 20 0
Completion Pct		64.3	Harrison	1 6 6.0 6 0
Had Intercepte PUNTS/AVERAGE	ed 21 59/42.6	17	Jar. Jones Tuitt	$\begin{array}{cccccccccccccccccccccccccccccccccccc$
NET PUNTING AVG.	•	70/43.8 70/38.8	Boykin	$\begin{array}{cccccccccccccccccccccccccccccccccccc$
PENALTIES/YARDS	94/868	121/1149	Shazier	1 0 0.0 0 0
FUMBLES/BALL LOS		27/13	Timmons	1 0 0.0 0 0
TOUCHDOWNS	45	35	TEAM	17 282 16.6 70t 2
Rushing	16	6	OPPONENTS	21 241 11.5 54 0
Passing	26	29	* PUNTING	No. Yds Avg Net TB In Lg B 59 2511 42.6 39.1 2 28 79 0
Returns * SCORE BY PERIC	3 DDS Q1 Q2 Q3	0 Q4 OT PTS	Berry TEAM	59 2511 42.6 39.1 2 28 79 0 59 2511 42.6 39.1 2 28 79 0
TEAM		145 0 423	OPPONENTS	70 3066 43.8 38.8 6 23 67 0
OPPONENTS		123 3 319	* PUNT RETURNS	Ret FC Yds Avg Long TD
* SCORING I	D-Ru-Pa-Rt K-PAT		Brown	22 13 212 9.6 71t 1
Boswell		29/32 0 113	Jac. Jones LG	11 12 15 1.4 14 0
	.1 0 10 1 .1 11 0 0	0 70	Jac. Jones TM	6 4 19 3.2 14 0
	.1 11 0 0 7 1 6 0	0 68 0 42	TEAM OPPONENTS	28 17 231 8.3 71t 1 19 21 165 8.7 25 0
Bryant Wheaton	5 0 5 0	0 42	* KICKOFF RETURNS	No. Yds Avy Long TD
Scobee	0 0 0 0 6/7		Jac. Jones LG	18 413 22.9 36 0
Bell	3 3 0 0	0 18	Jac. Jones TM	9 220 24.4 36 0
Miller	2 0 2 0	0 14	Archer	14 354 25.3 38 0
Heyward-Bey	2 0 2 0	0 12	Wheaton	5 105 21.0 28 0
James Johnson	1 0 1 0 1 1 0 1 1 0 0	0 8 0 8	Pead LG Todman	$\begin{array}{cccccccccccccccccccccccccccccccccccc$
Blake	1 0 0 1	0 6	TEAM	29 701 24.2 38 0
Gay	1 0 0 1	0 6	OPPONENTS	54 1200 22.2 60 0
Toussaint	0 0 0 0	0 2	* FIELD GOALS	1-19 20-29 30-39 40-49 50+
TEAM 4		35/42 0 423	Boswell	1/ 1 9/ 9 8/ 8 9/12 2/2
		26/31 0 319	Scobee	0/ 0 2/ 2 1/ 1 3/ 7 0/0
	1 2, James, Johns		TEAM	1/ 1 11/11 9/ 9 12/19 2/2
Toussaint, Wheat OPP 1-3	on, D. Williams,	11M Θ-TT,	OPPONENTS Boswell: ()()()()()	0/ 0 7/ 7 7/ 7 9/11 3/6 47G)(47G,48G,51G,28G)(24G,36G)
	, Tuitt 6.5, Har	rison 5.		18G) (24G, 34G, 25G) (24G, 35G)
	len 4, Dupree 4,			42G, 47G, 45G, 31G) (24G, 41G) (34G)
	. Jones 2, Blake			. , , , , , , , , , , , , , , , , , , ,
_	1, Spence 1, (gr	_		4G,24G)()(21G,41G)(45G,36G,
	7. Williams 0.5,	TM 48,	49N,41N)()()()()()	
OPP 33	liama 4/2 D	2/2		27G)(40G,42G,52G)(60N,40G,54G)
	liams 4/2, Brown 8/1, Jac. Jones(L			22G,27G,54N)(44G,45G,42B,44G) I,46G,27G)()(37G,50G)(29G,39G,
	2/0, Vick 2/0, Br		33G,29G)	.,,,,,,,,,,
L. Jones 1/1, Pe		•		

* PASSING	Att	Cmp	Yds	Cmp% Y	ds/Att	TD	TD% Int	Int%	Long	Sack/Lost	Rating
Roethlisberger	469	319	3938	68.0	8.40	21	4.5 16	3.4	69t	20/ 141	94.5
Vick	66	40	371	60.6	5.62	2	3.0 1	1.5	72t	10/ 53	79.8
L. Jones	55	32	513	58.2	9.33	3	5.5 4	7.3	88t	2/ 17	77.3
Brown	0	0	0			0	0			1/ 8	
TEAM	590	391	4822	66.3	8.17	26	4.4 21	3.6	88t	33/ 219	91.2
OPPONENTS	625	402	4661	64.3	7.46	29	4.6 17	2.7	80t	48/ 311	90.9

2015 PITTSBURGH STEELERS REGULAR-SEASON DEFENSIVE/SPECIAL TEAMS STATISTICS

SPECIAL TEAMS STATISTICS

Player	U	Α	Tot	Sacks/Yds.	QP	Int./Yards	PD	FF	FR	U	Α	Tot	FF	FR	BL
Timmons	77	43	120	5/36.5	7	1/0	6	1	0	0	0	0	0	0	0
Shazier	54	33	87	3.5/34.5	8	1/0	4	2	1	0	0	0	0	0	0
Mitchell	58	22	80	0/0	2	3/16	8	2	2	0	0	0	0	0	0
Allen, W.	61	18	79	4/29	4	1/20	8	2	0	1	0	1	0	0	0
Blake	62	12	74	1/10	1	2/112	11	1	0	3	0	3	0	0	0
Gay	46	12	58	1/1	3	2/30	7	0	0	0	0	0	0	0	0
Heyward	39	15	54	7/35	13	0/0	2	1	0	0	0	0	0	0	2
Tuitt	39	15	54	6.5/38	8	1/3	1	0	0	0	0	0	0	0	0
Cockrell	33	10	43	0/0	0	2/62	11	1	1	1	0	1	0	0	0
Harrison	27	13	40	5/38	15	1/6	3	2	0	0	0	0	0	0	0
Golden	27	9	36	0/0	0	1/27	4	0	0	3	1	4	0	0	0
Williams	25	10	35	0.5/3	1	0/0	1	0	1	9	2	11	0	1	0
Moats	24	11	35	4/31.5	9	0/0	2	0	2	0	0	0	0	0	0
Spence	27	7	34	1/6	1	0/0	0	0	0	1	1	2	0	0	0
Jones	14	13	27	2/12.5	3	1/5	2	1	2	1	1	2	0	0	0
Dupree	17	9	26	4/7	6	0/0	1	0	0	0	0	0	0	0	0
Boykin	16	5	21	1/9	1	1/1	5	1	0	4	0	4	0	1	0
McLendon	11	3	14	1/9	1	0/0	1	0	0	0	0	0	0	0	0
Thomas, C.	9	2	11	0/0	0	0/0	0	0	0	0	0	0	0	0	0
McCullers	4	4	8	0.5/3	1	0/0	0	0	0	0	0	0	0	0	0
Allen, C.	3	3	6	0/0	0	0/0	0	0	0	0	0	0	0	0	0
Thomas, S.	1	1	2	0/0	0	0/0	0	0	1	9	1	10	0	0	0
Garvin	0	0	0	0/0	0	0/0	0	0	0	8	1	9	0	0	0
Nix	0	0	0	0/0	0	0/0	0	0	0	7	1	8	1	0	0
Chickillo	0	0	0	0/0	0	0/0	0	0	0	4	2	6	1	1	0
Todman	0	0	0	0/0	0	0/0	0	0	0	2	3	5	0	0	0
Heyward-Bey	0	0	0	0/0	0	0/0	0	0	0	3	1	4	0	0	0
Johnson	0	0	0	0/0	0	0/0	0	0	0	3	1	4	0	0	0
Ventrone	0	0	0	0/0	0	0/0	0	0	0	2	1	3	0	0	0
Boswell	0	0	0	0/0	0	0/0	0	0	0	2	0	2	0	0	0
Berry	0	0	0	0/0	0	0/0	0	0	0	1	0	1	0	0	0
Brown	0	0	0	0/0	0	0/0	0	0	0	1	0	1	0	0	0
Toussaint	0	0	0	0/0	0	0/0	0	0	0	1	0	1	0	0	0
TEAM	1	0	1	1/8	0	0/0	0	0	0	0	0	0	0	0	0
TOTALS	675	270	945	48/311	84	17/282	77	14	10	66	16	82	2	2	2
OPPONENTS	641	231	872	33/219	52	21/241	77	9	5	46	13	59	2	2	0

2015 STARTING LINEUPS

OFFENSE

Opponent

	<u>WR</u>	<u>LT</u>	<u>LG</u>	<u>C</u>	<u>RG</u>	<u>RT</u>	<u>TE</u>	<u>WR</u>	<u>QB</u>	<u>RB</u>	<u>FB</u>
Regular Season											
At New England (9/10)	Brown	Beachum	Foster	Wallace	DeCastro	Gilbert	Miller	Wheaton	Roethlisberger	Williams	Spaeth (TE)
SAN FRANCISCO (9/20) Brown	Beachum	Foster	Wallace	DeCastro	Gilbert	Miller	Spaeth (TE)	Roethlisberger	Williams	Johnson
At St. Louis (9/27)	Brown	Beachum	Foster	Wallace	DeCastro	Gilbert	Miller	Wheaton	Roethlisberger	Bell	Williams (WR)
BALTIMORE (10/1)	Brown	Beachum	Foster	Wallace	DeCastro	Gilbert	Miller	Wheaton	Vick	Bell	Heyward-Bey (WR)
At San Diego (10/12)	Brown	Beachum	Foster	Wallace	DeCastro	Gilbert	Miller	Spaeth (TE)	Vick	Bell	Johnson
ARIZONA (10/18)	Brown	Beachum	Foster	Wallace	DeCastro	Gilbert	Miller	Wheaton	Vick	Bell	Johnson
At Kansas City (10/25)	Brown	Villanueva	Foster	Wallace	DeCastro	Gilbert	Miller	Wheaton	Jones	Bell	Bryant (WR)
CINCINNATI (11/1)	Brown	Villanueva	Foster	Wallace	DeCastro	Gilbert	Miller	Spaeth (TE)	Roethlisberger	Bell	Nix
OAKLAND (11/8)	Brown	Villanueva	Foster	Wallace	DeCastro	Gilbert	Miller	Heyward-Bey (WR	Roethlisberger	Bryant (WR)	Wheaton (WR)
CLEVELAND (11/15)	Brown	Villanueva	Foster	Wallace	DeCastro	Gilbert	Miller	James (TE)	Jones	Williams	Nix
At Seattle (11/29)	Brown	Villanueva	Foster	Wallace	DeCastro	Gilbert	Miller	Spaeth (TE)	Roethlisberger	Williams	Johnson
INDIANAPOLIS (12/6)	Brown	Villanueva	Foster	Wallace	DeCastro	Gilbert	Spaeth	James (TE)	Roethlisberger	Williams	Nix
At Cincinnati (12/13)	Brown	Villanueva	Foster	Wallace	DeCastro	Gilbert	Miller	Bryant (WR)	Roethlisberger	Williams	Wheaton (WR)
DENVER (12/20)	Brown	Villanueva	Foster	Wallace	DeCastro	Gilbert	Miller	Bryant	Roethlisberger	Williams	Spaeth (TE)
At Baltimore (12/27)	Brown	Villanueva	Foster	Wallace	DeCastro	Gilbert	Miller	Heyward-Bey	Roethlisberger	Williams	Bryant (WR)
At Cleveland (1/3)	Brown	Villanueva	Foster	Wallace	DeCastro	Gilbert	Miller	Heyward-Bey	Roethlisberger	Williams	Wheaton (WR)

DEFENSE

Opponent

Regular Seaso	<u>LE</u> on	<u>NT</u>	<u>RE</u>	<u>LOLB</u>	<u>LILB</u>	RILB	ROLB	<u>LCB</u>	<u>RCB</u>	<u>SS</u>	<u>FS</u>
At New England (9/10)	Heyward	McLendon	Tuitt	Moats	Shazier	Timmons	Jones	Gay	Blake	W. Allen	Mitchell
SAN FRANCISCO (9/20) Heyward	McLendon	Tuitt	Moats	Shazier	Timmons	Jones	Gay	Blake	W. Allen	Mitchell
At St. Louis (9/27)	Heyward	McLendon	Tuitt	Moats	Spence	Timmons	Jones	Gay	Blake	W. Allen	Mitchell
BALTIMORE (10/1)	Heyward	McLendon	Tuitt	Moats	Spence	Timmons	Jones	Gay	Blake	W. Allen	Mitchell
At San Diego (10/12)	Heyward	Cockrell (CB)	Tuitt	Moats	Spence	Timmons	Jones	Gay	Blake	W. Allen	Mitchell
ARIZONA (10/18)	Heyward	Cockrell (CB)	Tuitt	Moats	Spence	Timmons	Harrison	Gay	Blake	Golden	Mitchell
At Kansas City (10/25)	Heyward	McLendon	Thomas	Moats	Shazier	Timmons	Jones	Gay	Blake	Golden	Mitchell
CINCINNATI (11/1)	Heyward	McLendon	Cockrell (Cl	B)Moats	Shazier	Timmons	Jones	Gay	Blake	Golden	Mitchell
OAKLAND (11/8)	Heyward	Cockrell (CB)	Tuitt	Moats	Shazier	Timmons	Jones	Gay	Blake	W. Allen	Mitchell
CLEVELAND (11/15)	Heyward	McLendon	Tuitt	Moats	Shazier	Timmons	Jones	Gay	Blake	W. Allen	Mitchell
At Seattle (11/29)	Heyward	Cockrell (CB)	Tuitt	Dupree	Shazier	Timmons	Jones	Gay	Blake	W. Allen	Mitchell
INDIANAPOLIS (12/6)	Heyward	Cockrell (CB)	Tuitt	Dupree	Shazier	Timmons	Jones	Gay	Blake	W. Allen	Mitchell
At Cincinnati (12/13)	Heyward	McLendon	Tuitt	Dupree	Shazier	Timmons	Jones	Gay	Blake	W. Allen	Mitchell
DENVER (12/20)	Heyward	Cockrell (CB)	Tuitt	Moats	Shazier	Timmons	Jones	Gay	Blake	W. Allen	Mitchell
At Baltimore (12/27)	Heyward	McLendon	Tuitt	Dupree	Shazier	Timmons	Jones	Gay	Blake	W. Allen	Mitchell
At Cleveland (1/3)	Heyward	Boykin (DB)	Tuitt	Dupree	Shazier	Timmons	Jones	Gay	Blake	W. Allen	Mitchell

2015 PLAYER PARTICIPATION

Games	1	2	3	4	5	6	7	8	9	10	11	12	13	14	15	16				
	Sep	Sep	Sep	Oct	Oct	Oct	Oct	Nov	· Noν	/ Nov	Nov	Dec	: Dec	Dec	Dec	Jan				
	10	20	27	1	12	18	25	1	8	15	29	6	13	20	27	3				
	@		@		@		@				@		@		@	@		20	015 Injury	2015
	NE	SF	STL	BAL	SD	ΑZ	KC	CIN	OAK	CLE	SEA	IND	CIN	DEN	BAL	CLE	Career	Consec.	Games	Games/
																	G/S	G/S	Missed	Starts
Names																				
Adams, Mike																PPUP	41/20	0/0	16	0/0
Allen, Cortez	Р	SI	SI	SI	SI	SI	IR	IR	IR	IR	IR	IR	IR	IR	IR	IR	56/18	0/0	15	1/0
Allen, Will	SS	SS	SS	SS	SS	SI	SI	SI	SS	SS	SS	SS	SS	SS	SS	SS	176/52	8/8	3	13/13
Archer, Dri	P	Р.	P	Р.	Р.	Р.	Р	Р	-	-	-	-	-	-	-	-	20/0	0/0	0	8/0
Beachum, Kelvin	LT	LT	LT	LT	LT	LT	IR	IR	IR	IR	IR	IR	IR	IR	IR	IR	44/39	0/0	10	6/6
Bell, Le'Veon		SSUS			RB	RB	RB	RB	IR	IR	IR	IR	IR	IR	IR	IR	35/35	0/0	8	6/6
Berry, Jordan	Р	Р	Р	Р	Р	Р	Р	Р	Р	Р	Р	Р	Р	Р	Р	Р	16/0	16/0	0	16/0
Blake, Antwon																BRCB	62/17	44/16	0	16/16
Blanchflower, Rob	IR	IR	IR	IR	IR	IR	IR	IR	IR	IR	IR	IR	IR	IR	IR	IR	0/0	0/0	16	0/0
Boswell, Chris	-	-	-	-	Р	Р	Р	Р	Р	Р	Р	Р	Р	Р	Р	Р	12/0	12/0	0	12/0
Boykin, Brandon	Р	Р	Р	Р	Р	Р	Р	Р	Р	Р	Р	Р	Р	Р	Р	DB	64/7	64/1	0	16/1
Brown, Antonio						WR		WR		WR				WR			86/59	53/36	0	16/16
Bryant, Martavis			50	SSUS	5503	SΡ	WR	Р	WR	Р	Р	Р	WR	WR	WR	! P	21/8	11/0	0	11/5
Burse, Isaiah	PS	PS	-	- CI	- CI	-	-	-	-	-	- CI	-	- CI	- CI	- CI	-	12/0	0/0	0	0/0
Chickillo, Anthony	PS	PS	PS	SI	SI	Р	Р	Р	Р	Р	SI	Р	SI	SI	SI	Р	7/0	1/0	0	7/0
Clear, Cameron	IR	- CI	-	-	- D	-	-	-	-	-	- CI	- CI	- CI	- CI	- CI	- CI	0/0	0/0	1	0/0
Coates, Sammie	SI	SI	Р	Р	Р	Р		DNF		Р	SI	SI	SI	SI	SI	SI	6/0	0/0	0	6/0
Cockrell, Ross	SI	Р	Р	Р	CB	CB	Р	CB		Р	CB	CB	Р	CB	Р	Р	22/7	15/0	0	15/7
Dangerfield, Jordan	PS	PS	PS	PS	PS	PS	PS	PS	PS	PS	PS	PS	PS	PS	PS	PS	0/0	0/0	0	0/0
DeCastro, David	RG	K G P	RG P	RG P	K G P	RG	RG P	RG P	RG P	RG P			RG				51/50	40/40	0	16/16
Dupree, Bud	Р	PS	PS	•	•	P PS	PS	PS	PS	PS						LBLOLB	16/5	16/2	0	16/5
Feiler, Matt	PS	Р3	Р3	PS PS	PS PS	PS PS	PS PS	PS PS	PS PS	PS PS		PS PS	PS PS	PS PS	PS PS	PS PS	0/0	0/0 0/0	0	0/0
Finney, B.J.	- PS	- PS	- PS	PS PS	PS PS	PS PS	PS PS	PS PS	PS PS	PS PS	PS PS	PS PS	PS PS	PS PS	PS PS	SI	0/0 17/1	0/0	0	0/0 0/0
Fort, L.J.	LG		LG	LG			LG	LG				LG	LG	LG	LG	LG	102/87	28/28	0	16/16
Foster, Ramon	LG	LG	LG	LG	LG	LG	LG	PS	PS	PS	PS	PS	PS	PS	PS	PS	27/7	0/0	0	0/0
Frey, Isaiah Garvin, Terence	- P	- P	- P	- P	- P	- P	- SI	SI	SI	SI	P P	P	P	P	P P	P P	43/2	6/0	4	12/0
Garvin, referice Gay, William	•	•	•	•	•	-					•	-	•	•	•	BLCB	144/92	144/29	0	16/16
Geathers, Clifton	IR	IR	IR	IR	IR	IR	IR	IR	IR	IR	IR	IR	IR	IR	IR	IR	37/0	0/0	16	0/0
Gilbert, Marcus	RT	RT	RT	RT	RT				RT		RT	RT	RT	RT	RT	RT	63/62	18/18	0	16/16
Golden, Robert	Р	P	P	Р	P		SS		P	P	P	P	P	P	Р	P	63/3	60/0	0	16/3
Golson, Senguez	İR	İR	İR	İR	İR	IR	IR	IR	İR	İR	İR	İR	İR	İR	İR	iR	0/0	0/0	16	0/0
Gradkowski, Bruce	IR	IR	IR	IR	IR	IR	IR	IR	IR	IR	IR	IR	IR	IR	IR	IR	37/20	0/0	16	0/0
Grant, Doran	PS	PS	PS	PS			PS	PS	SI	DNF		DNI		P	P	SI	3/0	0/0	0	3/0
Grimble, Xavier	PS	PS	PS	PS	PS		PS	PS			PS	PS		PS	PS	PS	0/0	0/0	0	0/0
Hamilton, Ray	IR	IR	IR	IR	IR	IR	IR	IR	IR	IR	IR	IR	IR	IR	IR	IR	0/0	0/0	16	0/0
Harrison, James	P	P	Р	P	Р	ROL		P	Р	SI	P	Р	Р	P	P	P	172/110	6/0	1	15/1
Hartley, Garrett	iR	i IR	i IR	i IR	i IR	-	-			-						-	59/0	0/0	5	0/0
Hatchie, Micah	IR	IR	IR	IR	IR	IR	IR	IR	IR	IR	IR	IR	IR	IR	IR	IR	0/0	0/0	16	0/0
Heyward, Cameron																E LDE	80/45	80/44	0	16/16
Heyward-Bey, Darrius	P	P	P	WR		Р	Р	Р	WR		Р	P	Р	Р		: WR	104/69	60/2	0	16/4
Hubbard, Chris	SI	SI	SI	P	SI	SI	P	P	P	P	DNF		P	P	P	DNP	104/07	0/0	0	9/0
James, Jesse	SI	SI	SI	SI	SI	SI	SI	SI	P	TE	P	TE	P	P	P	P	8/2	8/0	0	8/2
Johnson, Will	P	FB	P	P		FB	P	P	P	P	FB	Р	P	P	P	P	63/21	47/0	0	16/4
Jones, Barrett	PS	PS	PS	-	-	-	-	-		-			-	-		-	10/0	0/0	0	0/0
Jones, Jacoby	-	-	-	_	_	_	_	_	Р	Р	Р	Р	SI	SI	SI	_	128/33	0/0	4	9/0
Jones, Jarvis	ROI	BROI	BROI	BROL	BRO	LBSI	ROI	B ROI	-	•	•					OLBROLB	36/26	10/10	1	15/15
																			-	

Bold denotes starter and position
P — Played
DNP — Did Not Play
SI — Sunday Inactive
PS — Practice Squad Reserve/PUP List
Reserve/Suspended
Reserve/Injured List
Reserve/Injured; Designated For Return PUP SUS IR

DFR

2015 PLAYER PARTICIPATION

Games	1 2	3 4	5	6	7	8	9	10	11	12	13	14	15	16				
Carries	Sep Sep	-		_														
	10 20	27 1					8	15	29	6	13	20	27	3				
	@	@	@		@	•	•		@	•	@		@	@		20	015 Injury	2015
	NE SF	STL B		ΑZ		CIN	OAK	CLF	SEA	IND	CIN	DFN	BAL		Career	Consec.	Games	Games/
		0.2 2	02				0,		0271		0		2712	0	G/S	G/S	Missed	Starts
Names																		
Jones, Landry	SI SI		NPDNI		QB	DNP		QB	Р	Р	Р	DNF	PDNF	PDNP	7/2	0/0	2	7/2
Legursky, Doug	DNPDN	PDNPD	NPDNI		Р		Р	Р	Р	Р	Р	Р	Р	Р	76/30	11/0	0	11/0
Lyons, Caushaud	SI SI	SI -	PS	PS	PS	PS	PS	PS	PS		PS	PS	PS	PS	0/0	0/0	0	0/0
McCullers, Daniel	P P	SI S	l SI	Р	Р	Р	Р	Р	DNF	PP	Р	Р	Р	Р	12/0	5/0	3	12/0
McLendon, Steve	NT NT	NT N	ΤP	Р	NT	NT	Р	NT	Р	Р	NT	Р	NT	Р	79/31	20/1	0	16/9
Miller, Heath	TE TE	TE T						ΤE	ΤE	SI	ΤE	ΤE	ΤE	TE	169/167	4/4	1	15/15
Mitchell, Mike	FS FS	FS F							FS	FS	FS	FS	FS	FS	108/55	47/46	0	16/16
Moats, Arthur	LOLBLOL									Р	Р	LOI		Р	91/40	48/0	0	16/11
Murphy, Tyler	P P	PS P	S PS	PS	DNP	SI	PS	PS	PS	PS	PS	PS	PS	PS	2/0	0/0	0	2/0
Neal, Rajion			-	-	-	-	-	-	-	PS	PS	PS	PS	PS	0/0	0/0	0	0/0
Nelson, David	IR IR	IR IF					IR	IR	IR	IR	IR	IR	IR	IR	50/28	0/0	16	0/0
Nix, Roosevelt	P P	P P	•	Р			Р	FΒ	Р	FΒ	Р	Р	Р	IR	15/3	15/0	1	15/3
Palmer, Kelvin	IR IR	IR IF	R IR	IR	IR	IR	IR	IR	IR	IR	IR	IR	IR	IR	0/0	0/0	16	0/0
Pead, Isaiah			-	-	-	-	SI	SI	-	-	-	-	-	-	27/1	0/0	0	2/0
Phillips, Shakim	PS PS	PS P						PS	PS	PS	PS	PS	PS	PS	0/0	0/0	0	0/0
Pouncey, Maurkice	DFR DFI														62/62	0/0	16	0/0
Roethlisberger, Ben	QB QB						QB						QB		171/169	9/6	4	12/11
Rogers, Eli	IR IR	IR IF		IR	IR	IR	IR	IR	IR	IR	IR	IR	IR	IR	0/0	0/0	16	0/0
Scobee, Josh	P P	P P		-	-	-	-	-	-	-	-	-	-	-	172/0	0/0	0	4/0
Shazier, Ryan	LILBLIL													BLILB	21/17	10/10	4	12/12
Spaeth, Matt	TE TE	P S		-			SI	SI	TE		P	ΤE	P	P	123/73	6/0	3	13/7
Spence, Sean	P P	LILBL	ILBLIL	BLILE		P	P	P	P	SI	Р	Р	Р	P	31/13	4/0	1	15/4
Stingily, Byron			-				SI	SI	SI	SI	SI	SI	SI	SI	20/9	0/0	0	0/0
Suisham, Shaun	IR IR	IR IF					IR	IR	IR	IR	IR	IR	IR	IR	128/0	0/0	16	0/0
Thomas, Cam	P P	P P	•	Р	RDE		P	P	Р	P	P	P	P	P	86/25	80/0	0	16/1
Thomas, Shamarko	P P	P P	•	Р	•	Р.	Р	SI	Р	P	Р	Р	Р	Р	40/2	6/0	1	15/0
Timmons, Lawrence															LB142/110	103/85	0	16/16
Todman, Jordan	P P	P P	•	Р	•	P	P	P	P	SI	SI	SI	SI	SI	44/3	0/0	0	11/0
Toussaint, Fitzgerald	PS PS	PS P						PS	SI	Р	Р	Р	Р	Р	9/0	5/0	0	5/0
Tuitt, Stephon	RDERD													ERDE	30/18	8/8	2	14/14
Van Dyk, Mitchell	IR IR		R IR	IR	IK	IR	IK	IK	IR	IK	IK	IR	IR	IR	0/0	0/0	16	0/0
Ventrone, Ross	P P	P P	•	-	-	-	-	-	-	-	-	-	-	Р	23/0	1/0	0	6/0
Vick, Mike	DNPP		B QB				SI	SI	SI	SI	SI	SI	SI	SI	143/115	0/0	2	5/3
Villanueva, Alejandro	P P	P P	•				LT		LT	LT	LT	LT	LT	LT	16/10	16/10	0	16/10
Wallace, Cody	C C	C C		С		С	С	С	C	С	С	С	С	C	49/22	31/16	0	16/16
Walton, L.T.	SI SI	P P	-	Р		Р	SI	DNF		SI	SI	SI	SI	SI	6/0	0/0	0	6/0
Warren, Greg	P P	P P	•	Р	•	Р	Р	Р	Р	Р	Р	Р	Р	Р	165/0	96/0	0	16/0
Wheaton, Markus	WR P	WR W			WR		WR		Р	Р	WR		Р	WR	44/20	40/1	0	16/8
Williams, DeAngelo	RB RB			Р		Р	Р			RB				RB	133/92	16/7	0	16/10
Williams, Vince	P P	b b	-	Р		Ь	Ь	Ь	Ь	Ь	Р	Ь	Р	Р	47/13	47/0	0	16/0
Zumwalt, Jordan	IR IR	IR IF	R IR	IR	IR	IR	IR	IR	IR	IR	IR	IR	IR	IR	0/0	0/0	16	0/0

Bold denotes starter and position
P — Played
DNP — Did Not Play
SI — Sunday Inactive
PS — Practice Squad PUP Reserve/PUP List Reserve/Suspended SUS IR

Reserve/Injured List Reserve/Injured; Designated For Return DFR

2015 INDIVIDUAL HIGHS

OPP	ONENTS				STEELERS	}
			RUSHING			
vs BAL (10/1)	Justin Forsett	27	Rushes	27	DeAngelo Williams	vs OAK (11/8)
vs BAL (10/1)	Justin Forsett	150	Yards	170	DeAngelo Williams	vs OAK (11/8)
vs OAK (11/8)	Latavius Murray	44	Long	55	DeAngelo Williams	vs CIN (11/1)
vs BAL (10/1)	Michael Campanaro	1	TDs	3	DeAngelo Williams	vs SF (9/20)
at KC (10/25)	Charcandrick West	1	. 20	Ū	2 07 m. go. 0 11 m. a. m. o	10 0. (0/20)
at SEA (11/29)	Thomas Rawls	1				
vs DEN (12/20)	Brock Osweiler	i				
at BAL (12/27)	Javorius Allen	1				
al DAL (12/21)	Javorius Alleri	ı	RECEIVING			
ot NE (0/10)	Julian Edalman	11		17	Antonio Proum	νο ΟΛΚ (11/0)
at NE (9/10)	Julian Edelman		Receptions	17	Antonio Brown	vs OAK (11/8)
vs CIN (11/1)	A.J. Green	11		004		0.417 (4.470)
vs AZ (10/18)	John Brown	196	Yards	284	Antonio Brown	vs OAK (11/8)
at SEA (11/29)	Doug Baldwin	80	Long	88	Martavis Bryant	vs AZ (10/18)
at NE (9/10)	Rob Gronkowski	3	TDs	2	Martavis Bryant	vs AZ (10/18)
at SEA (11/29)	Doug Baldwin	3		2	Antonio Brown	vs CLE (11/15)
				2	Antonio Brown	vs IND (12/6)
				2	Antonio Brown	vs DEN (12/20)
			PASSING			, ,
at SD (10/12)	Philip Rivers	48	Attempts	55	Ben Roethlisberger	at SEA (11/29)
,	•	-		55	Ben Roethlisberger	vs DEN (12/20)
at SD (10/12)	Philip Rivers	35	Completions	40	Ben Roethlisberger	vs DEN (12/20)
vs AZ (10/18)	Carson Palmer	421	Yards	456	Ben Roethlisberger	at SEA (11/29)
, ,	Russell Wilson	80		88	Landry Jones	vs AZ (10/18)
at SEA (11/29)			Long			,
at SEA (11/29)	Russell Wilson	5	TDs	4	Ben Roethlisberger	vs IND (12/6)
vs AZ (10/18)	Carson Palmer	2	INTs	3	Ben Roethlisberger	vs SF (9/20)
vs CIN (11/1)	Andy Dalton	2				
vs IND (12/6)	Matt Hasselbeck	2				
at CIN (12/13)	AJ McCarron	2				
at CLE (1/3)	Austin Davis	2				
			PUNT RETURNS			
at STL (9/27)	Tavon Austin	3	Returns	5	Antonio Brown	at SD (10/12)
vs CIN (11/1)	Adam Jones	33	Yards	74	Antonio Brown	vs IND (12/6)
at KC (10/25)	De'Anthony Thomas	25	Long	71	Antonio Brown	vs IND (12/6)
		0	TDs	1	Antonio Brown	vs IND (12/6)
			KICKOFF RETURNS			
vs AZ (10/18)	David Johnson	6	Returns	4	Dri Archer	vs AZ (10/18)
				4	Dri Archer	at KC (10/25)
				4	Jacoby Jones	vs OAK (11/8)
				4	Jacoby Jones	at SEA (11/29)
at SEA (11/29)	Tyler Lockett	148	Yards	118	Jacoby Jones	at SEA (11/29)
vs IND (12/6)	Quan Bray	60	Long	38	Dri Archer	at KC (10/25)
10 1112 (12/0)	Qua.: 2.u)	0	TDs	0	2	at 110 (10/20)
		-		_		
			PUNTS			
vs OAK (11/8)	Marquette King	7	Punts	8	Jordan Berry	at SD (10/12)
vs OAK (11/8)	Marquette King	277	Yards	322	Jordan Berry	at SD (10/12)
at KC (10/25)	Dustin Colquitt	54.7	Avg.	49.0	Jordan Berry	at STL (9/27)
St 110 (10/20)	- doin ooiquitt	5	, .vg.	49.0	Jordan Berry	at CIN (12/13)
at KC (10/25)	Dustin Colquitt	54.0	Net	49.0	Jordan Berry	at CIN (12/13)
					,	,
at NE (9/10)	Ryan Allen	67	Long	79	Jordan Berry	vs AZ (10/18)
vs CIN (11/1)	Kevin Huber	3	In 20	6	Jordan Berry	at SD (10/12)
vs OAK (11/8)	Marquette King	3				
vs CLE (11/15)	Andy Lee	3				
at SEA (11/29)	Jon Ryan	3 2				
at BAL (12/27)	Sam Koch	2	Touchbacks	1	Jordan Berry	vs AZ (10/18)
				1	Jordan Berry	at CLE (1/3)
					-	

		INTERCEPTIONS			
vs CIN (11/1) Reggie Nelso	n 2	Interceptions	1	Will Allen	at STL (9/27)
, , 33		•	1	Ross Cockrell	vs BAL (10/1)
			1	Antwon Blake	at SD (10/12)
			1	Mike Mitchell	vs AZ (10/18)
			1	Lawrence Timmons	vs AZ (10/18)
			1	Antwon Blake	vs CIN (11/1)
			1	Mike Mitchell	vs CIN (11/1)
			1	Ross Cockrell	vs OAK (11/8)
			1	Mike Mitchell	vs CLE (11/15)
			1	Brandon Boykin	vs IND (12/6)
			1	Jarvis Jones	vs IND (12/6)
			1	Stephon Tuitt	at CIN (12/13)
			1	Robert Golden	at CIN (12/13)
			1	William Gay	at CIN (12/13)
			1	Ryan Shazier	vs DEN (12/20)
			1	James Harrison	at CLE (1/3)
. 05 1 (11 (00)		. 5.	1	Will Gay	at CLE (1/3)
at SEA (11/29) Jeremy Lane	54	Long Return	70	Antwon Blake	at SD (10/12)
	0	TDs	1	Antwon Blake	at SD (10/12)
			1	William Gay	at CIN (12/13)
		TACKLES			
vs BAL (10/1) Daryl Smith	13	Total	15	Ryan Shazier	vs SF (9/20)
vs OAK (11/8) DJ Hayden	13			,	(0,_0)
vs OAK (11/8) DJ Hayden	11	Solo	11	Ryan Shazier	vs SF (9/20)
vs IND (12/6) D'Qwell Jacks	son 11			,	,
at CIN (12/13) Vontaze Burfi	ct 11				
at SEA (11/29) Bobby Wagne	er 5	Assisted	8	Ryan Shazier	at BAL (12/27)
at BAL (12/27) Daryl Smith	5			•	` ,
at STL (9/27) Alec Ogletree	2	Sacks	3	James Harrison	vs IND (12/6)
vs BAL (10/1) Za'Darius Sm	ith 2				
at KC (10/25) Tamba Hali	2 1 2				
vs DEN (12/20) Malik Jacksor	n 2				

2015 DRIVE ENGINEERING

Steelers

REGULAR SEASON

	No.		M	issed	Blkd		Blkd						;	Scoring	1st
STEELERS	Drives	<u>TD</u>	<u>FG</u>	<u>FG</u>	<u>FG</u>	<u>Punt</u>	<u>Punt</u>	Downs	Fum.	<u>Int.</u>	Safety	<u>Time</u>	<u>Pts</u>	Effic.	<u>Drive</u>
Sept. 10 at NE	9	2	2	2	0	2	0	0	0	1	0	0	21	44.4%	Missed FG
Sept. 20 vs. SF	11	6	0	0	0	3	0	0	0	0	0	2	43	54.5%	Punt
Sept. 27 at STL	10	1	2	0	0	4	0	0	0	1	0	2	12	30.0%	FG
Oct. 1 vs. BAL	15	2	2	2	0	6	0	2	0	0	0	1	20	26.7%	Punt
Oct. 12 at SD	12	2	1	0	0	8	0	0	0	1	0	0	24	25.0%	Punt
Oct. 18 vs. AZ	12	2	4	0	0	5	0	0	0	0	0	1	25	50.0%	Punt
Oct. 25 at KC	10	1	2	0	0	2	0	1	1	2	0	1	13	30.0%	Punt
Nov. 1 vs. CIN	12	1	1	0	0	6	0	0	0	3	0	1	10	16.7%	TD
Nov. 8 vs. OAK	15	4	2	1	0	5	0	1	0	1	0	0	38	40.0%	Downs
Nov. 15 vs. CLE	11	3	3	0	0	1	0	1	1	1	0	1	30	54.5%	Punt
Nov. 29 at SEA	13	3	2	0	0	2	0	0	0	4	0	1	30	38.5%	Punt
Dec. 6 vs. IND	12	4	3	1	0	1	0	0	2	0	0	1	45	58.3%	Fumble
Dec. 13 at CIN	10	2	4	0	0	2	0	0	0	1	0	1	33	60.0%	TD
Dec. 20 vs. DEN	15	4	2	0	0	6	0	0	0	2	0	1	34	40.0%	Punt
Dec. 27 at BAL	11	2	1	0	0	3	0	2	0	2	0	1	17	27.3%	Downs
Jan. 3 at CLE	13	3	2	1	0	3	0	0	1	2	0	1	28	38.5%	Fumble
TOTAL	191	42	33	7	0	59	0	7	5	21	0	15	423	39.3%	

Opponents

REGULAR SEASON

	No.	Missed Blkd			Blkd							Scoring		1st	
<u>OPPONENTS</u>	Drives	<u>TD</u>	<u>FG</u>	<u>FG</u>	<u>FG</u>	<u>Punt</u>	<u>Punt</u>	Downs	Fum.	<u>Int.</u>	<u>Safety</u>	<u>Time</u>	<u>Pts</u>	Effic.	<u>Drive</u>
Sept. 10 at NE	10	4	0	0	0	4	0	0	1	0	0	2	28	40.0%	Punt
Sept. 20 vs. SF	10	2	1	0	0	4	0	2	1	0	0	0	18	30.0%	Punt
Sept. 27 at STL	9	0	2	0	0	4	0	2	0	1	0	0	6	22.2%	Punt
Oct. 1 vs. BAL	14	2	3	0	0	4	0	3	1	1	0	0	23	35.7%	Punt
Oct. 12 at SD	12	2	2	0	0	5	0	0	1	1	0	0	20	33.3%	TD
Oct. 18 vs. AZ	12	1	2	1	0	3	0	1	1	2	0	1	13	25.0%	Punt
Oct. 25 at KC	10	2	3	1	0	3	0	0	0	0	0	1	23	50.0	FG
Nov. 1 vs. CIN	12	1	3	0	1	4	0	0	0	2	0	1	16	33.3%	FG
Nov. 8 vs. OAK	17	5	0	0	0	7	0	0	3	1	0	1	35	29.4%	TD
Nov. 15 vs. CLE	11	1	1	0	0	4	0	1	2	1	0	1	9	18.1%	Fumble
Nov. 29 at SEA	13	6	0	0	0	6	0	0	0	0	0	1	39	46.2%	Punt
Dec. 6 vs. IND	13	1	1	0	0	5	0	2	1	2	0	1	10	15.4%	INT
Dec. 13 at CIN	11	2	2	1	0	2	0	0	0	3	0	1	20	36.4%	INT
Dec. 20 vs. DEN	15	4	0	0	0	6	0	2	1	1	0	1	27	26.7%	Fumble
Dec. 27 at BAL	11	2	2	0	0	6	0	0	0	0	0	1	20	36.4%	TD
Jan. 3 at CLE	13	0	4	0	0	3	0	1	2	2	0	0	12	30.8%	Downs
TOTAL	193	35	26	3	1	70	0	14	14	17	0	12	319	31.6%	

2015 STEELERS SCORING DRIVES

REGULAR SEASON

New England Nickott	Onnonent	Obtained	Seering Diag	Dlava	Yards	Drive	Score	04-	Time Remain
New England New England Punt	Opponent Now England	Obtained Kickoff				Time	Pit-Opp	Qtr	
New England Punt	•								
New England			,						
San Francisco Nickoff Miller 2-yd. pass from Roethilsberger 8 83 3:19 8-0 1 4:20 8:30 5:30	•								
San Francisco Punt Heyward-Bey Syd, pass from Roethilsberger 1 35 0.07 22-3 2 8.07 San Francisco Punt Heyward-Bey Syd, pass from Roethilsberger 1 35 0.07 22-3 2 5.45 San Francisco Kickoff Williams 1-yd, run 6 8 0 2.51 36-10 4 10-25 San Francisco Kickoff Bloomer 1 10-25 San Francisco Kickoff Bloomer 1 10-25 San Francisco Kickoff Bloomer 1 10-25 San Francisco Kickoff Bloomer 1 10-25 San Francisco Kickoff Bloomer 1 10-25 San Francisco Kickoff Bloomer 1 10-25 San Francisco Kickoff Bloomer 1 10-25 San Francisco Kickoff Bloomer 1 10-25 San Francisco Kickoff Bloomer 1 10-25 San Francisco Kickoff Bloomer 1 10-25 San Francisco Kickoff Bloomer 1 10-25 San Francisco Kickoff San Franci					83			1	
San Francisco Kickoff Williams 1-yd. run 6 6 42 2.42 29-3 2 1:58 23n Francisco Kickoff Brown 7-yd. pass from Roethilsberger 5 80 2.50 43-18 4 7:24	San Francisco	Kickoff				2:20		2	8:07
San Francisco (kickoff Williams 1-yd, run 6 6 80 2.51 36-10 4 10.25 3. A Francisco (kickoff Scobee 21-yd, FG 5 80 2.00 43-18 7-43 7-43 3.0 1 7-18 7-18 7-19 7-19 7-19 7-19 7-19 7-19 7-19 7-19				erger 1		0:07			
San Francisco Kickoff Brown 7-yd pass from Roethlisberger 5 80 2.00 43-18 4 7-43 7-18 51. Louis Funt Bell 1-yd, run 12 92 6.03 9-0 2 13:00 1									
St. Louis Kickoff Scobee 21-yd. FG 13 77 7.42 3-0 1 7:18									
St. Louis Punt Bell 1-yd. run 12 92 6:033 19-0 2 13:00 Baltimore Punt Box cobbe 43-yd. FG 8 52 4:59 3-0 1 7-41 Baltimore Punt Scobbe 45-yd. FG 8 52 4:59 3-0 1 7-41 Baltimore Punt Scobbe 36-yd. FG 8 52 4:59 3-0 1 7-41 Baltimore Fumble Scobe 36-yd. FG 6 26 4:08 20-7 3 10:41 San Diego Furt Boswell 47-yd. FG 9 47 53.8 3-7 2 4:24 San Diego Kirkoff Wheaton 72-yd. pass from Vick 12 80 2:58 24-70 3 3:1 4 2:2 San Diego Kirkoff Boswell 48-yd. FG 7 2 3:4 3:4 2:4 4:0 4 Arizona Kirkoff Boswell 38-yd. FG 7 3:4 3:4									
St. Louis Interception Scobbe 41-yd. FG									
Baltimore			,						
Baltimore									
Baltimore Punt Scobes 86-yd. FG Baltimore Fumble Heward-Bey 9-yd. pass from Vick 6 26 408 20-7 3 10-41 San Diego Punt Boswell 47-yd. FG San Diego Interception In							10-7		
San Diego Punt Boswell 47-yd. FG 9 47 5:38 3-7 2 3:24	Baltimore	Punt			27	0:39	13-7	2	0:00
San Diego Interception Blake 70-yd. interception return	Baltimore	Fumble					20-7		
San Diego Kickoff Bell 1-yd. run 12 80 2-56 24-70 4 7-42 8.0 2-56 24-70 4 7-42 8.0 2-56 24-70 4 7-42 8.0 2-56 24-70 4 7-42 8.0 2-56 24-70 4 7-42 8.0 2-56 24-70 4 7-42 8.0 2-56 24-70 4 7-42 8.0 2-56 24-70 4 7-42 8.0 2-56 24-70 4 7-42 8.0 2-56 24-70 4 7-42 8.0 2-56 24-70 4 7-42 8.0 2-56 24-70 4 7-42 8.0 2-56 24-70 3 3-64 6-10 3 3-14 6-10 3 3-14 6-10 3 3-14 6-10 3 3-14 6-10 3 3-14 6-10 3 3-14 6-10 3 3-14 6-10 3 3-14 6-10 3 3-14 6-10 3 3-14 6-10 3 3-14 6-10 3 3-14 6-10 3 3-14 6-10 3 3-14 6-10 3 3-14 6-10 3 3-14 6-10 3 3-14	•			9	47	5:38			
San Diego Kickoff Bell 1-vd. run 12 80 2-56 24-20 4 0:00 Arizona Missed FG Boswell 47-vd. FG 5 34 3:12 3:7 2 6:06 Arizona Fumble Boswell 84-yd. FG 7 31 3:46 6:10 3 11:14 Arizona Punt Boswell 28-yd. FG 13 68 7:37 11:14 7:19 Arizona Kickoff Boswell 28-yd. FG 13 68 7:37 14:13 4:13 14:13 4:13 14:13 4:13 14:13 4:13 15:13 4:15 1:13 4:13 14:13 4:15 1:13 4:15 1:13 4:16 7:14 7:19 4:15 1:13 4:15 1:13 4:16 1:15 1:15 4:16 1:15 4:16 1:15 1:15 1:15 4:16 1:15 1:15 1:15 1:15 1:15 1:15 1:15 1:15 1:15 1:15 1:15 <td>•</td> <td></td> <td></td> <td></td> <td></td> <td>-</td> <td></td> <td></td> <td></td>	•					-			
Arizona Missed FG Boswell 47-yd. FG 5 34 31.12 3-7 2 6.06 Arizona Fumble Browell 48-yd. FG 7 31 34.6 6-10 3 8.15 Arizona Fumble Bryant 88-yd. pass from Jones 4 32 13.6 12-10 3 8.45 Arizona Kickoff Boswell 28-yd. FG 7 2.6 3:28 15-10 3 2.23 Arizona Kickoff Boswell 28-yd. FG 13 68 7.37 18-13 4 7.19 Kansas City Kickoff Boswell 38-yd. FG 6 7.7 2.43 10-16 3 1.40 Kansas City Vickoff Bryant 18-yd. pass from Jones 6 7.7 2.43 10-16 3 1.40 Kansas City Kickoff Bryant 18-yd. pass from Jones 6 7.7 2.43 10-16 3 1.40 Cincinnati Misside Bryant 18-yd. pass from Soethlisberger 12 80			, ,						
Arizona Kickoff Boswell 48-yd. FG 7 31 3.46 6-10 3 11:14 Arizona Fumble Bryant 8-yd. pass from Jones 4 32 1:36 12:10 3 8.45 Arizona Punt Boswell 28-yd. FG 7 26 3:28 15-10 3 2:32 Arizona Kickoff Boswell 28-yd. FG 13 68 7:37 18-13 4 7:19 Arizona Kickoff Boswell 28-yd. pass from Jones 6 77 243 10-16 3 1:40 Kansas City FUnt Boswell 38-yd. pass from Jones 6 77 24 3:56 13-16 4 10:17 Kansas City Punt Boswell 38-yd. FG 7 54 3:56 13-16 4 10:17 Cincinnati Punt Boswell 38-yd. FG 9 78 4:16 10-6 3 12:20 Cakland Punt Boswell 38-yd. FG 9 78 4:16									
Arizona Fumble Bryant B-ydr. Pass from Jones 4 32 1:36 12-10 3 8-45 Arizona Punt Boswell 51-yd. F.G 7 2.6 3:28 15-10 3 2:32 Arizona Kickoff Boswell 28-yd. F.G 13 68 7:37 18-13 4 7:19 Arizona Interception Bryant 18-yd. pass from Jones 2 90 0:22 26-513 4 1:58 Kansas City Kickoff Brown 1-yd. pass from Jones 6 77 54 3:56 13-16 4 10:17 Cincinnati Punt Boswell 36-yd. F.G 7 54 3:56 13-16 4 10:17 Cincinnati Punt Boswell 34-yd. F.G 9 7:8 4:16 7:0 1 7:44 7:0 1 7:44 Calkland Punt Boswell 34-yd. F.G 9 7:8 4:16 10-6 3 6:27 Oakland Punt Boswell 34-yd.					_		-		
Arizona Punt Boswell 51-yd. FG 7 26 3:28 15-10 3 2:32 Arizona Interception Bryant 88-yd. pass from Jones 2 90 0:22 25-13 4 1:58 Kanasa City Kickoff Boswell 24-yd. FG 14 61 7:48 3:3 10:58 Kanasa City Kickoff Bryant 19-yd. pass from Jones 6 777 2:43 10-16 3 1:40 Kansas City Funt Boswell 34-yd. FG 7 54 3:56 13-16 4 10:17 Cincinnati Funt Boswell 34-yd. FG 9 78 4:16 10-6 3 6:27 Oakland Punt Boswell 34-yd. FG 9 78 4:16 10-6 3 6:27 Oakland Punt Boswell 34-yd. FG 9 78 4:19 11-7 2 13:56 Oakland Punt Boswell 34-yd. FG 9 9 78 4:09 78 <th< td=""><td></td><td></td><td>•</td><td></td><td></td><td></td><td></td><td></td><td></td></th<>			•						
Arizona Kickoff Interception Boswell 28-yd. FG 13 68 7-37 18-13 4 7-19 Arizona Interception Inte									
Arizona Interception Bryant 18-vd, pass from Jones 2 90 0.22 25-13 4 1.58 Kanasa City Kickoff Bryant 19-vd, pass from Jones 6 77 2-43 10-16 3 1-40 Kanasa City Kickoff Bryant 19-vd, pass from Jones 6 77 54 3:56 1-16 3 1-40 Kanasa City Kickoff Brown 1-yd, pass from Roethlisberger 12 80 7:14 7.0 1 7:46 Cincinnati Punt Boswell 34-yd, FG 9 78 4:16 10-6 3 6:27 Oakland Punt Boswell 34-yd, FG 9 78 4:16 10-6 3 6:27 Oakland Punt Boswell 34-yd, FG 9 9 78 4:19 8 11-7 2 13:57 Oakland Punt Boswell 34-yd, FG 5 39 0:30 22-14 12-13 20 22-2 22-3 12-2 12-3 <									
Kansas Citý Kickoff Bryant 19-yú, pass from Jones 6 77 2-43 10-16 3 1-40 Kansas Citý Punt Boswell 36-yd. FG 7 54 3-56 13-16 4 10-17 Cincinnati Kickoff Brown 1-yd. pass from Roethlisberger 12 80 7:14 7-0 1 7-46 Cincinnati Punt Boswell 32-yd. FG 9 78 4:16 10-8 3 6:27 Coakland Punt Boswell 34-yd. FG 9 43 4:15 3-7 1 4:40 Oakland Punt Williams 3-yd. run 6 83 2:39 11-7 2 13:57 Oakland Punt Boswell 38-yd. FG 9 43 4:15 3-7 1 4:40 Oakland Punt Williams 3-yd. run 9 78 4:09 18-14 2 1:56 Oakland Punt Boswell 38-yd. FG 5 39 0:30 2:1-14 2 0:29 Oakland Punt Boswell 38-yd. FG 5 39 0:30 2:1-14 2 0:29 Oakland Punt Boswell 38-yd. FG 5 39 0:30 2:1-14 2 0:29 Oakland Punt Bryant 14-yd. pass from Roethlisberger 9 91 4:00 28-21 4 12:13 Oakland Fumble James 4-yd. pass from Roethlisberger 2 6 0:41 35-21 4 11:24 Oakland Fumble Boswell 18-yd. FG 7 79 1:13 38-25 4 0:00 Cleveland Fumble Boswell 34-yd. FG 7 79 1:13 38-25 4 0:00 Cleveland Funt Brown 4-yd. pass from Roethlisberger 9 9 64 3:21 6-3 1 4:45 Cleveland Punt Bryant 13-yd. pass from Roethlisberger 8 92 3:49 14-3 2 3:25 Cleveland Punt Bryant 32-yd. pass from Roethlisberger 8 92 3:49 14-3 2 3:25 Cleveland Punt Bryant 32-yd. pass from Roethlisberger 8 92 3:49 14-3 2 3:25 Cleveland Punt Bryant 32-yd. pass from Roethlisberger 8 92 3:49 14-3 2 3:25 Cleveland Funt Boswell 25-yd. FG 6 80 1:38 24-3 3 8:33 Cleveland Kickoff Bryant 11-yd. run 7 49 3:39 10-7 2 8:39 Seattle Kickoff Bryant 11-yd. run 8 5 8:00 1:14 18-14 2 0:56 Seattle Punt Boswell 25-yd. FG 12 58 5:40 3-0 1 5:32 Seattle Kickoff Wheaton 69-yd. pass from Roethlisberger 1 8 80 1:14 18-14 2 0:56 Seattle Funt Boswell 25-yd. FG 11 7 8 6:58 21-14 3 5:51 Noolandianapolis Interception Metalon Bryant 11-yd. run 1 8 6:58 21-14 3 5:51 Noolanapolis Kickoff Bryant 11-yd. run 1 8 6:58 21-14 3 5:51 Noolanapolis Funt Boswell 25-yd. FG 11 1 7 8 6:58 21-14 2 4:04 Noolanapolis Funt Bryant 19-yd. pass from Roethlisberger 1 1 85 6:58 21-14 1 2 4:04 Noolanapolis Funt Bryant 19-yd. run 1 1 80 5:37 7-0 1 9:23 Noolanapolis Funt Boswell 42-yd. FG 11 1 1 1 54									
Kansas Citý Punt Bośwell 36-yd. FG 7 54 3:56 13-16 4 10:17 Cincinnati Kickoff Brown 1-yd. pass from Roethlisberger 12 80 7:14 7-0 1 7:46 Cincinnati Punt Boswell 34-yd. FG 9 78 4:16 10-6 3 6:27 Oakland Punt Boswell 34-yd. FG 9 43 4:15 3-7 1 4:40 Oakland Punt Williams 3-yd. run 6 83 2:39 11-7 2 15:56 Oakland Punt Boswell 38-yd. FG 5 39 0:30 18-14 2 1:56 Oakland Punt Bryant 14-yd. pass from Roethlisberger 9 91 4:00 22 2 4 12:13 Oakland Kickoff Boswell 34-yd. FG 7 79 1:13 38-25 4 0:02 Cleveland Furnible Boswell 34-yd. FG 4 6 1:27	Kansas City			14	61	7:48	3-3	1	
Cincinnati	Kansas City	Kickoff	Bryant 19-yd. pass from Jones		77	2:43	10-16	3	1:40
Cincinnati									
Öakland Punt Boswell 34-yd. FG 9 43 4:15 3-7 1 4:40 Oakland Punt Williams 3-yd. run 6 83 2:39 11-7 2 13:57 Oakland Kickoff Williams 3-yd. run 9 78 4:09 18-14 2 1:56 Oakland Punt Boswell 38-yd. FG 5 39 0:30 21-14 2 0:29 Oakland Fumble Bryant 14-yd. pass from Roethlisberger 9 91 4:00 22-21 4 11:24 Oakland Fumble James 4-yd. pass from Roethlisberger 2 6 0:41 35-21 4 11:24 Oakland Fumble Boswell 24-yd. FG 7 7 9 1:13 38-25 4 0:02 Cleveland Fumble Boswell 34-yd. PG 9 64 3:21 6-3 1 4:45 Cleveland Punt Boswell 35-yd. PG 6 80 3:21							_		
Oakland Punt Williams 3-yd. run 6 83 2:39 11-7 2 13:57 Oakland Kickoff Williams 3-yd. run 9 78 4:09 18-14 2 1:56 Oakland Punt Bryant 14-yd. pass from Roethlisberger 5 39 0:30 21-14 2 0:29 Oakland Fumble James 4-yd. pass from Roethlisberger 2 6 0:41 35-21 4 12:13 Oakland Kickoff Boswell 24-yd. FG 7 79 1:13 38-25 4 0:02 Cleveland Fumble Boswell 24-yd. FG 4 6 1:27 3-0 1 10:59 Cleveland Punt Brown 4-yd. pass from Roethlisberger 8 92 3:49 14-3 2 3:27 Cleveland Punt Brown 56-yd. pass from Roethlisberger 7 80 3:21 30-9 4 9:07 Seattle Punt Boswell 25-yd. FG 12 58									
Oakland Oakland Out Kickoff Williams 3-yd. run 9 78 4:09 18-14 2 1:56 Oakland Punt Boswell 38-yd. FG 5 39 0:30 21-14 2 0:29 Oakland Punt Bryant 14-yd. pass from Roethlisberger 9 91 4:00 28-21 4 12:13 Oakland Fumble James 4-yd. pass from Roethlisberger 2 6 0.41 35-21 4 11:24 Oakland Kickoff Boswell 18-vd. FG 7 79 11:33 38-25 4 10:59 Cleveland Fumble Boswell 24-yd. FG 4 6 1:27 3-0 1 10:59 Cleveland Punt Brown 4-yd. pass from Roethlisberger 8 92 3:49 14-3 2 3:27 Cleveland Punt Bryant 32-yd. pass from Roethlisberger 2 47 0:28 21-3 2 0:37 Cleveland Punt Boswell 44-yd. FG 8 92 3:49 14-3 2 3:27 Seattle Punt Boswell 44-yd. FG 12 58 53 30 3:21 <td></td> <td></td> <td>•</td> <td></td> <td></td> <td>_</td> <td>-</td> <td></td> <td>-</td>			•			_	-		-
Oakland Punt Boswell 38-yd. FG 5 39 0:30 21-14 2 0:29 Oakland Punt Bryant 14-yd. pass from Roethlisberger 9 91 4:00 28-21 4 12:13 Oakland Fumble James 4-yd. pass from Roethlisberger 7 79 1:13 38-25 4 0:02 Cleveland Fumble Boswell 18-yd. FG 7 79 1:13 38-25 4 0:02 Cleveland Fumble Boswell 24-yd. FG 4 6 1:27 3-0 1 0:05 Cleveland Punt Brown 4-yd. pass from Roethlisberger 8 92 3:49 14-3 2 3:27 Cleveland Punt Brown 56-yd. pass from Roethlisberger 2 47 0:28 21-3 2 0:37 Cleveland Punt Boswell 25-yd. FG 6 80 1:38 24-3 3 8:33 Cleveland Kickoff Brount Roswell 25-yd. FG 6									
Oakland Punt Bryant 14-yd, pass from Roethlisberger 9 91 4:00 28-21 4 12:13 Oakland Fumble James 4-yd, pass from Roethlisberger 2 6 0:41 35-21 4 11:24 Oakland Kickoff Boswell 24-yd. FG 7 79 1:13 38-25 4 0:02 Cleveland Fumble Boswell 24-yd. FG 4 6 1:27 3-0 1 10:59 Cleveland Funt Brown 4-yd. pass from Roethlisberger 8 92 3:49 14-3 2 3:27 Cleveland Punt Boswell 25-yd. FG 6 80 3:2 14-3 2 0:37 Cleveland Kickoff Brown 56-yd. pass from Roethlisberger 7 80 3:21 30-9 4 9:07 Seattle Punt Boswell 44-yd. FG 12 58 5:40 3-0 1 5:32 Seattle Kickoff Bryant 11-yd. run 7 49									
Oakland Dakland Fumble Lyames 4-yd. pass from Roethlisberger 2 6 0.41 35-21 4 11:24 Oakland Kickoff Boswell 18-yd. FG 7 7 79 1:13 38-25 4 0:02 Cleveland Kickoff Boswell 34-yd. FG 9 64 3:21 6-3 1 4:45 Cleveland Punt Brown 4-yd. pass from Roethlisberger 8 92 3:49 14-3 2 3:27 Cleveland Punt Brown 56-yd. pass from Roethlisberger 2 47 0:28 21-3 2 0:37 Cleveland Punt Brown 56-yd. pass from Roethlisberger 7 80 3:21 30-9 4 9:07 Seattle Punt Boswell 44-yd. FG 12 58 5:40 3-0 1 5:32 Seattle Kickoff Williams 6-yd. run 8 80 1:14 18-14 2 0:56 Seattle Kickoff Williams 6-yd. run 8 80 1:14 18-14 2 0:56 Seattle Kickoff <td></td> <td></td> <td></td> <td>9</td> <td></td> <td></td> <td></td> <td></td> <td></td>				9					
Qakland Kickoff Boswell 18-vd. FG 7 79 1:13 38-25 4 0:02 Cleveland Fumble Boswell 24-yd. FG 4 6 1:27 3-0 1 10:59 Cleveland Funt Brown 4-yd. pass from Roethlisberger 8 92 3:49 14-3 2 3:27 Cleveland Punt Brown 4-yd. pass from Roethlisberger 2 47 0:28 21-3 2 0:37 Cleveland Punt Boswell 25-yd. FG 6 80 1:38 24-3 3 8:33 Cleveland Kickoff Brown 56-yd. pass from Roethlisberger 7 80 3:21 30-9 4 9:07 Seattle Punt Boswell 44-yd. FG 12 58 5:40 3-0 1 5:32 Seattle Kickoff Bryant 11-yd. run 7 49 3:39 10-7 2 8:39 Seattle Kickoff Wheaton 69-yd. pass from Roethlisberger 11 78 <					6				
Cleveland Kickoff Boswell 34-yd. FG 9 64 3:21 6-3 1 4:45 Cleveland Punt Brown 4-yd. pass from Roethlisberger 8 92 3:49 14-3 2 3:27 Cleveland Punt Boswell 25-yd. FG 6 80 1:38 24-3 3 8:33 Cleveland Kickoff Brown 56-vd. pass from Roethlisberger 7 80 3:21 30-9 4 9:07 Seattle Kickoff Brown 56-vd. pass from Roethlisberger 7 80 3:21 30-9 4 9:07 Seattle Kickoff Bryant 11-yd. run 7 49 3:39 10-7 2 8:39 Seattle Kickoff Williams 6-yd. run 8 80 1:14 18-14 2 0:56 Seattle Punt Boswell 25-yd. FG 11 78 6:58 21-14 3 5:51 Seattle Kickoff Wheaton 69-yd. pass from Roethlisberger 13 80	Oakland	Kickoff	Boswell 18-yd. FG	7	79	1:13	38-25	4	0:02
Cleveland	Cleveland	Fumble			6	1:27	3-0	1	10:59
Cleveland Punt Bryant 32-yd. pass from Roethlisberger 2 47 0:28 21-3 2 0:37 Cleveland Punt Boswell 25-yd. FG 6 80 1:38 24-3 3 8:33 Cleveland Kickoff Brown 56-yd. pass from Roethlisberger 7 80 3:21 30-9 4 9:07 Seattle Punt Boswell 44-yd. FG 12 58 5:40 3-0 1 5:32 Seattle Kickoff Bryant 11-yd. run 7 49 3:39 10-7 2 8:39 Seattle Kickoff Williams 6-yd. run 8 80 1:14 18-14 18-14 2 0:56 Seattle Punt Boswell 25-yd. FG 11 78 6:58 21-14 3 5:51 Seattle Kickoff Boswell 29-yd. FG 10 69 4:52 3-3 1 5:27 Indianapolis Interception Boswell 29-yd. FG 10 69 4:									
Cleveland Punt Bośwell 25-yd. FG 6 80 1:38 24-3 3 8:33							_		
Cleveland Kickoff Brown 56-yd. pass from Roethlisberger 7 80 3:21 30-9 4 9:07 Seattle Punt Boswell 44-yd. FG 12 58 5:40 3-0 1 5:32 Seattle Kickoff Bryant 11-yd. run 7 49 3:39 10-7 2 8:39 Seattle Kickoff Williams 6-yd. run 8 80 1:14 18-14 2 0:56 Seattle Punt Boswell 25-yd. FG 11 78 6:58 21-14 3 5:51 Seattle Kickoff Wheaton 69-yd. pass from Roethlisberger 3 80 0:37 27-26 4 11:40 Seattle Kickoff Boswell 22-yd. FG 10 69 4:52 3-3 1 5:27 Indianapolis Interception Interception Indianapolis Interception Powerlish Serger 10 69 4:52 3-3 1 5:27 Indianapolis Punt Bryant 68-yd. pass from Roethlisberger 8 60 1:38			, , ,						
Seattle Punt Boswell 44-yd. FG 12 58 5:40 3-0 1 5:32 Seattle Kickoff Bryant 11-yd. run 7 49 3:39 10-7 2 8:39 Seattle Kickoff Williams 6-yd. run 8 80 1:14 18-14 2 0:56 Seattle Punt Boswell 25-yd. FG 11 78 6:58 21-14 3 5:51 Seattle Kickoff Wheaton 69-yd. pass from Roethlisberger 3 80 0:37 27-26 4 11:40 Seattle Kickoff Boswell 22-yd. FG 14 71 5:12 30-32 4 3:00 Indianapolis Interception Boswell 22-yd. FG 10 69 4:52 3-3 1 5:27 Indianapolis Interception Boswell 51-yd. FG 10 80 4:22 14-10 2 4:04 Indianapolis Punt Wheaton 5-yd. pass from Roethlisberger 10 80 4:22<									
Seattle Kickoff Bryant 11-yd. run 7 49 3:39 10-7 2 8:39 Seattle Kickoff Williams 6-yd. run 8 80 1:14 18-14 2 0:56 Seattle Punt Boswell 25-yd. FG 11 78 6:58 21-14 3 5:51 Seattle Kickoff Wheaton 69-yd. pass from Roethlisberger 3 80 0:37 27-26 4 11:40 Seattle Kickoff Boswell 22-yd. FG 10 69 4:52 3-3 1 5:27 Indianapolis Interception Boswell 51-yd. FG 10 69 4:52 3-3 1 5:27 Indianapolis Interception Boswell 51-yd. FG 4 5 0:49 6-3 1 3:15 Indianapolis Punt Wheaton 5-yd. pass from Roethlisberger 10 80 4:22 14-10 2 4:04 Indianapolis Punt Bryant 68-yd. pass from Roethlisberger 3 75 </td <td></td> <td></td> <td></td> <td></td> <td></td> <td></td> <td></td> <td></td> <td></td>									
Seattle Kickoff Williams 6-yd. run 8 80 1:14 18-14 2 0:56 Seattle Punt Boswell 25-yd. FG 11 78 6:58 21-14 3 5:51 Seattle Kickoff Wheaton 69-yd. pass from Roethlisberger 3 80 0:37 27-26 4 11:40 Seattle Kickoff Boswell 22-yd. FG 14 71 5:12 30-32 4 3:00 Indianapolis Kickoff Boswell 29-yd. FG 10 69 4:52 3-3 1 5:27 Indianapolis Interception Boswell 51-yd. FG 4 5 0:49 6-3 1 3:15 Indianapolis Punt Wheaton 5-yd. pass from Roethlisberger 8 60 1:38 21-10 2 4:04 Indianapolis Punt Bryant 68-yd. pass from Roethlisberger 3 75 1:23 28-10 3 12:35 Indianapolis Punt Bryant 68-yd. pass from Roethlisberger 10			•						
Seattle Punt Boswell 25-yd. FG 11 78 6:58 21-14 3 5:51 Seattle Kickoff Wheaton 69-yd. pass from Roethlisberger 3 80 0:37 27-26 4 11:40 Seattle Kickoff Boswell 22-yd. FG 14 71 5:12 30-32 4 3:00 Indianapolis Kickoff Boswell 29-yd. FG 10 69 4:52 3-3 1 5:27 Indianapolis Interception Boswell 51-yd. FG 4 5 0:49 6-3 1 3:15 Indianapolis Rickoff Brown 7-yd. pass from Roethlisberger 10 80 4:22 14-10 2 4:04 Indianapolis Punt Bryant 68-yd. pass from Roethlisberger 3 75 1:23 28-10 3 12:35 Indianapolis Punt Brown 5-yd. pass from Roethlisberger 10 85 4:23 35-10 4 14:11 Indianapolis Punt Brown 71-yd. punt return									
Seattle Kickoff Wheaton 69-yd. pass from Roethlisberger 3 80 0:37 27-26 4 11:40 Seattle Kickoff Boswell 22-yd. FG 14 71 5:12 30-32 4 3:00 Indianapolis Kickoff Boswell 29-yd. FG 10 69 4:52 3-3 1 5:27 Indianapolis Interception Boswell 51-yd. FG 4 5 0:49 6-3 1 3:15 Indianapolis Punt Wheaton 5-yd. pass from Roethlisberger 10 80 4:22 14-10 2 4:04 Indianapolis Punt Bryant 68-yd. pass from Roethlisberger 8 60 1:38 21-10 2 0:10 Indianapolis Punt Bryant 68-yd. pass from Roethlisberger 8 60 1:38 21-10 2 0:10 Indianapolis Punt Bryant 68-yd. pass from Roethlisberger 10 85 4:23 35-10 4 14:11 Indianapolis Punt Brown 71-	Seattle								
Indianapolis Kickoff Boswell 29-yd. FG 10 69 4:52 3-3 1 5:27 Indianapolis Interception Boswell 51-yd. FG 4 5 0:49 6-3 1 3:15 Indianapolis Kickoff Brown 7-yd. pass from Roethlisberger 10 80 4:22 14-10 2 4:04 Indianapolis Punt Wheaton 5-yd. pass from Roethlisberger 8 60 1:38 21-10 2 0:10 Indianapolis Punt Bryant 68-yd. pass from Roethlisberger 3 75 1:23 28-10 3 12:35 Indianapolis Downs Brown 5-yd. pass from Roethlisberger 10 85 4:23 35-10 4 14:11 Indianapolis Fumble Boswell 42-yd. FG 11 54 6:24 38-10 4 6:29 Indianapolis Punt Brown 71-yd. punt return -	Seattle	Kickoff	Wheaton 69-yd. pass from Roethlisberger	r 3	80	0:37	27-26	4	11:40
Indianapolis									
Indianapolis Kickoff Brown 7-yd. pass from Roethlisberger 10 80 4:22 14-10 2 4:04 Indianapolis Punt Wheaton 5-yd. pass from Roethlisberger 8 60 1:38 21-10 2 0:10 Indianapolis Punt Bryant 68-yd. pass from Roethlisberger 3 75 1:23 28-10 3 12:35 Indianapolis Downs Brown 5-yd. pass from Roethlisberger 10 85 4:23 35-10 4 14:11 Indianapolis Fumble Boswell 42-yd. FG 11 54 6:24 38-10 4 6:29 Indianapolis Punt Brown 71-yd. punt return - 45-10 4 4:01 Indianapolis Punt Brown 71-yd. punt return 11 80 5:37 7-0 1 9:23 Cincinnati Interception Boswell 42-yd. FG 13 66 7:27 10-0 2 12:33 Cincinnati Missed FG Boswell 47-yd. FG 8 27 3:46 13-0 2 7:00 Cincinnati Punt Boswell 45-yd. FG 6 27 0:42 16-7 2 0:22 Cincinnati Interception Gay 23-yd. interception return 23-7 3 14:10 Cincinnati Punt Boswell 31-yd. FG 12 64 7:04 26-10 4 14:56 Cincinnati Interception Williams 1-yd. run 4 16 1:25 33-13 4 3:49 Denver Fumble Williams 2-yd. run 2 21 0:53 7-0 1 10:16 Denver Kickoff Boswell 24-yd. FG 12 73 3:57 10-20 2 7:33 Denver Punt Brown 9-yd. pass from Roethlisberger 7 58 3:17 20-27 3 7:16 Denver Punt Brown 9-yd. pass from Roethlisberger 5 60 2:17 27-27 4 12:34 Indianapolis Punt Wheaton 9-yd. pass from Roethlisberger 5 60 2:17 27-27 4 12:34 Indianapolis Punt Brown 9-yd. pass from Roethlisberger 5 60 2:17 27-27 4 12:34 Indianapolis Punt Brown 9-yd. pass from Roethlisberger 5 60 2:17 27-27 4 12:34 Indianapolis Punt			•						
Indianapolis									
Indianapolis Punt Bryant 68-yd. pass from Roethlisberger 3 75 1:23 28-10 3 12:35 Indianapolis Downs Brown 5-yd. pass from Roethlisberger 10 85 4:23 35-10 4 14:11 Indianapolis Fumble Boswell 42-yd. FG 11 54 6:24 38-10 4 6:29 Indianapolis Punt Brown 71-yd. punt return -	•								
Indianapolis Downs Brown 5-yd. pass from Roethlisberger 10 85 4:23 35-10 4 14:11 Indianapolis Fumble Boswell 42-yd. FG 11 54 6:24 38-10 4 6:29 Indianapolis Punt Brown 71-yd. punt return -									
Indianapolis Fumble Boswell 42-yd. FG 11 54 6:24 38-10 4 6:29 Indianapolis Punt Brown 71-yd. punt return - - - - 45-10 4 4:01 Cincinnati Kickoff Williams 1-yd. run 11 80 5:37 7-0 1 9:23 Cincinnati Interception Boswell 42-yd. FG 13 66 7:27 10-0 2 12:33 Cincinnati Missed FG Boswell 47-yd. FG 8 27 3:46 13-0 2 7:00 Cincinnati Punt Boswell 45-yd. FG 6 27 0:42 16-7 2 0:22 Cincinnati Interception Gay 23-yd. interception return - - - 23-7 3 14:10 Cincinnati Punt Boswell 31-yd. FG 12 64 7:04 26-10 4 14:56 Cincinnati Interception Williams 1-yd. run 4 16 1:25 33-13 4 3:49 Cincinnati Interception Williams 2-yd. run 2 21 0:53 7-0 1 10:16 Cincinnati Cincinn			, , ,						
Indianapolis Punt Brown 71-yd. punt return - - - - 45-10 4 4:01 Cincinnati Kickoff Williams 1-yd. run 11 80 5:37 7-0 1 9:23 Cincinnati Interception Boswell 42-yd. FG 13 66 7:27 10-0 2 12:33 Cincinnati Missed FG Boswell 47-yd. FG 8 27 3:46 13-0 2 7:00 Cincinnati Punt Boswell 45-yd. FG 6 27 0:42 16-7 2 0:22 Cincinnati Interception Gay 23-yd. interception return - - - - 23-7 3 14:10 Cincinnati Punt Boswell 31-yd. FG 12 64 7:04 26-10 4 14:56 Cincinnati Interception Williams 1-yd. run 4 16 1:25 33-13 4 3:49 Denver Fumble Williams 2-yd. run 2 21									
Cincinnati Kickoff Williams 1-yd. run 11 80 5:37 7-0 1 9:23 Cincinnati Interception Boswell 42-yd. FG 13 66 7:27 10-0 2 12:33 Cincinnati Missed FG Boswell 47-yd. FG 8 27 3:46 13-0 2 7:00 Cincinnati Punt Boswell 45-yd. FG 6 27 0:42 16-7 2 0:22 Cincinnati Interception Gay 23-yd. interception return - - - - 23-7 3 14:10 Cincinnati Punt Boswell 31-yd. FG 12 64 7:04 26-10 4 14:56 Cincinnati Interception Williams 1-yd. run 4 16 1:25 33-13 4 3:49 Denver Fumble Williams 2-yd. run 2 21 0:53 7-0 1 10:16 Denver Kickoff Boswell 24-yd. FG 12 73 3:57 <td>•</td> <td></td> <td></td> <td></td> <td>-</td> <td>0.Z-i</td> <td></td> <td></td> <td></td>	•				-	0.Z-i			
Cincinnati Interception Boswell 42-yd. FG 13 66 7:27 10-0 2 12:33 Cincinnati Missed FG Boswell 47-yd. FG 8 27 3:46 13-0 2 7:00 Cincinnati Punt Boswell 45-yd. FG 6 27 0:42 16-7 2 0:22 Cincinnati Interception Gay 23-yd. interception return - - - - 23-7 3 14:10 Cincinnati Punt Boswell 31-yd. FG 12 64 7:04 26-10 4 14:56 Cincinnati Interception Williams 1-yd. run 4 16 1:25 33-13 4 3:49 Denver Fumble Williams 2-yd. run 2 21 0:53 7-0 1 10:16 Denver Kickoff Boswell 24-yd. FG 12 73 3:57 10-20 2 7:33 Denver Kickoff Boswell 41-yd. FG 10 51 1:52				11	80	5:37			
Cincinnati Missed FG Boswell 47-yd. FG 8 27 3:46 13-0 2 7:00 Cincinnati Punt Boswell 45-yd. FG 6 27 0:42 16-7 2 0:22 Cincinnati Interception Gay 23-yd. interception return - - - - 23-7 3 14:10 Cincinnati Punt Boswell 31-yd. FG 12 64 7:04 26-10 4 14:56 Cincinnati Interception Williams 1-yd. run 4 16 1:25 33-13 4 3:49 Denver Fumble Williams 2-yd. run 2 21 0:53 7-0 1 10:16 Denver Kickoff Boswell 24-yd. FG 12 73 3:57 10-20 2 7:33 Denver Kickoff Boswell 41-yd. FG 10 51 1:52 13-27 2 0:04 Denver Punt Brown 9-yd. pass from Roethlisberger 7 58 3:17			•						
Cincinnati Punt Boswell 45-yd. FG 6 27 0:42 16-7 2 0:22 Cincinnati Interception Gay 23-yd. interception return - - - - - 23-7 3 14:10 Cincinnati Punt Boswell 31-yd. FG 12 64 7:04 26-10 4 14:56 Cincinnati Interception Williams 1-yd. run 4 16 1:25 33-13 4 3:49 Denver Fumble Williams 2-yd. run 2 21 0:53 7-0 1 10:16 Denver Kickoff Boswell 24-yd. FG 12 73 3:57 10-20 2 7:33 Denver Kickoff Boswell 41-yd. FG 10 51 1:52 13-27 2 0:04 Denver Punt Brown 9-yd. pass from Roethlisberger 7 58 3:17 20-27 3 7:16 Denver Punt Wheaton 9-yd. pass from Roethlisberger 5	Cincinnati			8				2	
Cincinnati Punt Boswell 31-yd. FG 12 64 7:04 26-10 4 14:56 Cincinnati Interception Williams 1-yd. run 4 16 1:25 33-13 4 3:49 Denver Fumble Williams 2-yd. run 2 21 0:53 7-0 1 10:16 Denver Kickoff Boswell 24-yd. FG 12 73 3:57 10-20 2 7:33 Denver Kickoff Boswell 41-yd. FG 10 51 1:52 13-27 2 0:04 Denver Punt Brown 9-yd. pass from Roethlisberger 7 58 3:17 20-27 3 7:16 Denver Punt Wheaton 9-yd. pass from Roethlisberger 5 60 2:17 27-27 4 12:34			Boswell 45-yd. FG	6	27	0:42		2	
Cincinnati Interception Williams 1-yd. run 4 16 1:25 33-13 4 3:49 Denver Fumble Williams 2-yd. run 2 21 0:53 7-0 1 10:16 Denver Kickoff Boswell 24-yd. FG 12 73 3:57 10-20 2 7:33 Denver Kickoff Boswell 41-yd. FG 10 51 1:52 13-27 2 0:04 Denver Punt Brown 9-yd. pass from Roethlisberger 7 58 3:17 20-27 3 7:16 Denver Punt Wheaton 9-yd. pass from Roethlisberger 5 60 2:17 27-27 4 12:34				<u>-</u>					
Denver Fumble Williams 2-yd. run 2 21 0:53 7-0 1 10:16 Denver Kickoff Boswell 24-yd. FG 12 73 3:57 10-20 2 7:33 Denver Kickoff Boswell 41-yd. FG 10 51 1:52 13-27 2 0:04 Denver Punt Brown 9-yd. pass from Roethlisberger 7 58 3:17 20-27 3 7:16 Denver Punt Wheaton 9-yd. pass from Roethlisberger 5 60 2:17 27-27 4 12:34									
Denver Kickoff Boswell 24-yd. FG 12 73 3:57 10-20 2 7:33 Denver Kickoff Boswell 41-yd. FG 10 51 1:52 13-27 2 0:04 Denver Punt Brown 9-yd. pass from Roethlisberger 7 58 3:17 20-27 3 7:16 Denver Punt Wheaton 9-yd. pass from Roethlisberger 5 60 2:17 27-27 4 12:34									
Denver Kickoff Boswell 41-yd. FG 10 51 1:52 13-27 2 0:04 Denver Punt Brown 9-yd. pass from Roethlisberger 7 58 3:17 20-27 3 7:16 Denver Punt Wheaton 9-yd. pass from Roethlisberger 5 60 2:17 27-27 4 12:34									
Denver Punt Brown 9-yd. pass from Roethlisberger 7 58 3:17 20-27 3 7:16 Denver Punt Wheaton 9-yd. pass from Roethlisberger 5 60 2:17 27-27 4 12:34									
Denver Punt Wheaton 9-yd. pass from Roethlisberger 5 60 2:17 27-27 4 12:34									
Deriver interception Drown 25-ya. pass from Roethilsberger 5 37 0.30 34-27 4 3.24	Denver	Interception	Brown 23-yd. pass from Roethlisberger	3	37	0:56	34-27	4	3:24

Baltimore	Kickoff	Boswell 34-yd. FG	10	64	4:05	3-7	2	14:48
Baltimore	Punt	Williams 1-yd. run	6	79	3:01	10-13	3	11:18
Baltimore	Kickoff	Williams 2-yd. run	8	80	4:02	17-20	4	6:33
Cleveland	Downs	Miller 2-yd. pass from Roethlisberger	8	70	4:18	7-0	1	7:06
Cleveland	Kickoff	Brown 17-yd. pass from Roethlisberger	6	80	0:58	14-6	2	0:58
Cleveland	Interception	Boswell 39-yd. FG	7	74	2:33	17-9	3	9:39
Cleveland	Fumble	Wheaton 8-yd. pass from Roethlisberger	1	8	0:06	25-12	4	10:43
Cleveland	Fumble	Boswell 21-vd. FG	6	25	2:57	28-12	4	7:40

2015 OPPONENTS SCORING DRIVES

REGULAR SEASON

Opponent	Obtained	Scoring Play	Plays	Yards	Drive Time	Score Pit-Opp	Qtr	Time Remain
New England	Punt	Gronkowski 16-yd. pass from Brady	13	90	7:03	0-7	2	11:11
New England	Missed FG	Gronkowski 6-yd. pass from Brady	9	64	4:37	0-14	2	4:01
New England	Kickoff	Chandler 1-yd. pass from Brady	9	80	4:23	3-21	3	10:37
New England	Kickoff	Gronkowski 1-yd. pass from Brady	7	79	2:19	14-28	4	9:20
San Francisco	Kickoff	Dawson 47-yd. FG	17	58	8:53	8-3	2	10:27
San Francisco	Punt	Boldin 14-yd. pass from Kaepernick	6	64	1:51	29-10	4	13:16
San Francisco	Kickoff	Smith 75-yd. pass from Kaepernick	2	80	0:42	36-18	4	9:43
St. Louis	Interception		9	50	4:47	9-3	2	2:05
St. Louis	Punt Kickoff	Zuerlein 27-yd. FG	7 12	62	4:06	9-6	4	5:38
Baltimore Baltimore	Kickoff	Campanaro 9-yd. run Aiken 15-yd. pass from Flacco	6	75 80	7:16 3:14	3-7 20-14	1 3	0:25 7:27
Baltimore	Punt	Tucker 40-yd. FG	12	38	6:58	20-14	3 4	10:14
Baltimore	Missed FG	Tucker 42-yd. FG	7	45	0:58	20-20	4	0:03
Baltimore	Downs	Tucker 52-yd. FG	8	32	4:33	23-20	5	5:08
San Diego	Punt	Gates 12-yd. pass from Rivers	5	84	2:22	0-7	1	9:50
San Diego	Kickoff	Lambo 40-yd. FG	8	58	3:32	10-10	4	14:49
San Diego	Punt	Gates 11-yd. pass from Rivers	8	60	5:50	10-17	4	8:02
San Diego	Kickoff	Lambo 54-yd. FG	12	44	4:46	17-20	4	2:56
Arizona	Punt	Floyd 3-yd. pass from Palmer	6	47	2:57	0-7	1	8:17
Arizona	Kickoff	Catanzaro 31-yd. FG	13	68	5:19	3-10	2	0:47
Arizona	Kickoff	Catanzaro 39-yd. FG	6	61	2:36	15-13	4	14:56
Kansas City	Punt	Santos 30-yd. FG	10	48	4:08	0-3	1	8:47
Kansas City	Kickoff	Santos 22-yd. FG	13	77	7:04	3-6	2	8:55
Kansas City	Downs	Santos 27-yd. FG	8	59	3:41	3-9	2	1:00
Kansas City	Interception		9	53	5:22	3-16	3	4:23
Kansas City	Kickoff	Conley 6-yd. pass from Smith	8	84	5:04	13-23	4	<u>5:13</u>
Cincinnati	Kickoff	Nugent 44-yd. FG	10	54	4:56	7-3	1	2:50
Cincinnati	Punt	Nugent 45-yd. FG	5	12	1:46	7-6	2	14:55
Cincinnati		Green 9-yd. pass from Dalton	6	45	2:37	10-13	4	2:57
Cincinnati		Nugent 44-yd. FG	4	0	0:57 0:43	10-16	4	1:47 12:10
Oakland Oakland	Downs Punt	Crabtree 22-yd. pass from Carr Cooper 15-yd. pass from Carr	3 7	66 40	0.43 3:47	0-7 11-14	1 2	6:05
Oakland	Punt	Walford 1-yd. pass from Carr	9	90	4:29	21-21	3	7:02
Oakland	Kickoff	Olawale 19-yd. run	4	60	1:52	35-28	4	9:32
Oakland	Punt	Crabtree 38-yd. pass from Carr	7	69	1:00	35-35	4	1:15
Cleveland	Kickoff	Coons 23-yd. FG	7	67	2:53	3-3	1	8:06
Cleveland	Interception	•	2	11	0:46	24-9	4	12:28
Seattle	Interception		6	24	2:27	3-7	2	12:18
Seattle	Kickoff .	Kearse 12-yd. pass from Wilson	11	85	6:29	10-14	2	2:10
Seattle	Interception	Rawls 1-yd. run	2	37	0:36	21-20	3	3:00
Seattle	Interception	Kearse 9-yd. pass from Wilson	4	39	1:48	21-26	4	12:17
Seattle	Kickoff	Baldwin 30-yd. pass from Wilson	6	73	3:28	27-32	4	8:12
Seattle	Kickoff	Baldwin 80-yd. pass from Wilson	3	80	0:59	30-39	4	2:01
Indianapolis	Fumble	Vinatieri 35-yd. FG	4	8	1:59	0-3	1	10:19
Indianapolis	Punt	Gore 9-yd. pass from Hasselbeck	4	46	2:28	6-10	2	8:26
Cincinnati	Kickoff	Green 66-yd. pass from McCarron	2	80	0:37	13-7	2	6:23
Cincinnati	Kickoff	Nugent 46-yd. FG	9	40	4:00	23-10	3	10:10
Cincinnati	Kickoff	Nugent 27-yd. FG	10	71	4:50	26-13 33-20	4	10:06
Cincinnati	Kickoff Kickoff	Burkhead 5-yd. pass from McCarron Thomas 18-yd. pass from Osweiler	10 12	80 85	2:46 5:35	33-20 7-7	<u>4</u> 1	1:03 4:41
Denver Denver	Punt	Sanders 61-yd. pass from Osweiler	1	61	0:08	7-7 7-14	1	3:08
Denver	Interception	Osweiler 7-yd. run	10	50	4:52	7-14 7-20	2	11:30
Denver	Kickoff	Thomas 6-yd. pass from Osweiler	10	80	5:37	27-10	2	1:56
Baltimore	Downs	Matthews 8-yd. pass from Mallett	15	75	7:07	0-7	1	3:53
Baltimore	Kickoff	Tucker 37-yd. FG	11	61	4:47	3-10	2	10:01
Baltimore	Interception	Tucker 50-yd. FG	7	24	3:21	3-13	2	1:17
Baltimore	Interception	Allen 3-yd. run	5	58	2:20	10-20	4	10:35
Cleveland	Interception	Coons 29-yd. FG	6	13	2:10	7-3	1	1:11
Cleveland	Punt	Coons 39-yd. FG	11	31	5:18	7-6	2	1:56
Cleveland	Kickoff	Coons 33-yd. FG	9	65	0:58	14-9	2	0:00
Cleveland	Kickoff	Coons 29-yd. FG	17	62	9:46	17-12	4	14:53

THIRD/FOURTH DOWN CONVERSIONS

REGULAR SEASON

		THIR	D DOWN		FOURTH DOWN					
<u>Date</u>	<u>Opponent</u>	<u>Made</u>	Att.	Pct.	<u>Made</u>	Att.	Pct.			
9/10/15	STEELERS	7	15	47%	2	2	100%			
	at New England	7	11	64%	0	0	0%			
9/20/15	STEELERS	6	10	60%	0	0	0%			
	vs. San Francisco	7	17	41%	3	5	60%			
9/27/15	STEELERS	6	12	50%	0	0	0%			
	at St. Louis	2	10	20%	0	2	0%			
10/1/15	STEELERS	2	13	15%	0	2	0%			
	vs. Baltimore	6	17	35%	1	4	25%			
10/12/15	STEELERS	5	14	36%	0	0	0%			
	at San Diego	4	14	29%	0	0	0%			
10/18/15	STEELERS	3	12	25%	0	0	0%			
	vs. Arizona	5	12	42%	0	1	0%			
10/25/15	STEELERS	2	10	20%	1	2	50%			
	at Kansas City	9	16	56%	0	0	0%			
11/1/15	STEELERS	3	11	27%	0	0	0%			
	vs. Cincinnati	4	15	27%	0	0	0%			
11/8/15	STEELERS	6	17	35%	1	2	50%			
	vs. Oakland	6	14	43%	0	0	0%			
11/15/15	STEELERS	3	10	30%	0	1	0%			
	vs. Cleveland	5	13	38%	1	3	33%			
11/29/15	STEELERS	5	11	45%	0	1	0%			
	at Seattle	7	13	54%	0	0	0%			
12/6/15	STEELERS	8	13	62%	0	0	0%			
	vs. Indianapolis	3	14	21%	1	3	33%			
12/13/15	STEELERS	8	14	57%	0	0	0%			
	at Cincinnati	3	8	38%	0	0	0%			
12/20/15	STEELERS	7	15	47%	0	0	0%			
	vs. Denver	9	17	53%	0	2	0%			
12/27/15	STEELERS	2	8	25%	0	2	0%			
	at Baltimore	9	18	50%	0	0	0%			
1/3/15	STEELERS	2	8	25%	0	0	0%			
	at Cleveland	4	16	25%	1	4	25%			
	STEELERS	75	193	39%	4	12	33%			
	OPPONENTS	90	225	40%	7	24	29%			



2015 Final Regular-Season

Miscellaneous Statistics

- **♦ Steelers/Opponents Long Plays**
- → Game-By-Game Off./Def./Spec. Teams
- → Top Individual Performances
- ♦ Opening Drives By-The-Half
- → Individual Statistics By-The-Half
- → Player Stats Breakdown
- Quarterback Sacks/Hurries/Pressures
- Passes Defensed/Blocked Kicks
- ★ Forced Turnovers-Results/Game-By-Game
- **♦ Weekly Rankings**
- → Opposing Quarterbacks vs. Steelers



STEELERS LONG PLAYS

Min. passing/kickoff returns 25 yards; runs/punt returns 15 yards

STEELERS (81)

Runs (21)	
55 yards	D
53 yards	Г

DeAngelo Williams DeAngelo Williams 53 yards 42 yards Le'Veon Bell 32 yards Le'Veon Bell 30 vards DeAngelo Williams 28 yards DeAngelo Williams 26 yards Le'Veon Bell 25 yards Le'Veon Bell 23 yards Le'Veon Bell 22 yards DeAngelo Williams 22 yards Le'Veon Bell 22 yards Le'Veon Bell 21 yards DeAngelo Williams 21 yards Le'Veon Bell 21 yards Le'Veon Bell 19 yards Le'Veon Bell DeAngelo Williams 18 yards 18 yards DeAngelo Williams 16 yards DeAngelo Williams 16 yards DeAngelo Williams DeAngelo Williams 15 yards

Passes (46)

*88 yards

25 yards

*72 yards Mike Vick to Markus Wheaton *69 yards Ben Roethlisberger to Markus Wheaton Ben Roethlisberger to Martavis Bryant *68 yards 66 yards Ben Roethlisberger to Darrius Heyward-Bey Ben Roethlisberger to Martavis Bryant 64 yards 59 yards Ben Roethlisberger to Antonio Brown 59 yards Ben Roethlisberger to Antonio Brown 57 yards Landry Jones to Antonio Brown *56 yards Ben Roethlisberger to Antonio Brown 56 yards Ben Roethlisberger to Antonio Brown Ben Roethlisberger to Antonio Brown 48 yards 48 yards Ben Roethlisberger to Markus Wheaton 44 yards Ben Roethlisberger to Martavis Bryant 43 yards Ben Roethlisberger to Darrius Heyward-Bey 41 yards 41 yards Ben Roethlisberger to Markus Wheaton Ben Roethlisberger to Antonio Brown 41 yards Landry Jones to Antonio Brown 41 yards Ben Roethlisberger to Darrius Heyward-Bey 40 yards Ben Roethlisberger to Markus Wheaton 40 yards Ben Roethlisberger to Martavis Bryant 39 yards Mike Vick to Antonio Brown 37 yards Ben Roethlisberger to Antonio Brown Ben Roethlisberger to Darrius Heyward-Bey *35 yards 34 yards Landry Jones to DeAngelo Williams 33 yards Ben Roethlisberger to DeAngelo Williams 33 yards Ben Roethlisberger to Antonio Brown *32 yards Ben Roethlisberger to Martavis Bryant Ben Roethlisberger to Markus Wheaton 31 yards 29 yards Ben Roethlisberger to Heath Miller 29 yards Ben Roethlisberger to Antonio Brown 28 yards Ben Roethlisberger to Martavis Bryant 28 yards Ben Roethlisberger to Antonio Brown 27 yards Ben Roethlisberger to Antonio Brown 27 yards Ben Roethlisberger to Antonio Brown 27 yards Ben Roethlisberger to Markus Wheaton 27 yards Ben Roethlisbeger to Heath Miller 26 vards Ben Roethlisberger to Antonio Brown Ben Roethlisberger to Antonio Brown 26 yards 26 yards Ben Roethlisberger to Martavis Bryant 26 yards Ben Roethlisberger to Antonio Brown 26 yards Landry Jones to Antonio Brown 26 yards Mike Vick to Heath Miller 26 yards Ben Roethlisberger to Markus Wheaton

Ben Roethlisberger to Heath Miller

Landry Jones to Martavis Bryant

vs. Cincinnati (11/1) vs. Oakland (11/8) at Kansas City (10/25) at San Diego (10/12) at Baltimore (12/27) at New England (9/10) vs. Arizona (10/18) at San Diego (10/12) at St. Louis (9/27) vs. Oakland (11/8) vs. Arizona (10/18) vs. Baltimore (10/1) vs. Indianapolis (12/6) at Kansas City (10/25) vs. Baltimore (10/1) at St. Louis (9/27) vs. Indianapolis (12/6) at New England (9/10) at Baltimore (12/27) vs. San Francisco (9/20) at Cincinnati (12/13)

vs. Arizona (10/18) at San Diego (10/12) at Seattle (11/29) vs. Indianapolis (12/6) at Cleveland (1/3) vs. Cleveland (11/15) vs. Oakland (11/8) vs. San Francisco (9/20) vs. Oakland (11/8) vs. Cleveland (11/15)

vs. San Francisco (9/20) vs. Indianapolis (12/6) vs. San Francisco (9/20) vs. Cleveland (11/15) at New England (9/10) at Seattle (11/29) vs. Oakland (11/8) at Kansas City (10/25) vs. San Francisco (9/20) at Cleveland (1/3) at Seattle (11/29) at San Diego (10/12) at New England (9/10)

vs. San Francisco (9/20)

at Seattle (11/29) vs. Oakland (11/8) at New England (9/10) vs. Cleveland (11/15) at Cincinnati (12/13) vs. Cincinnati (11/1) at New England (9/10) vs. Cleveland (11/15) vs. San Francisco (9/20) at Cleveland (1/3) at Baltimore (12/27) vs. Indianapolis (12/6) vs. Cleveland (11/15) at Cleveland (1/3) at Cincinnati (12/13) vs. Indianapolis (12/6) vs. Indianapolis (12/6) at Kansas City (10/25) at San Diego (10/12) at New England (9/10)

vs. Cincinnati (11/1)

Punt Returns (3)

*71 yards	Antonio Brown	vs. Indianapolis (12/6)
29 yards	Antonio Brown	vs. Baltimore (10/1)
16 yards	Antonio Brown	vs. San Francisco (9/20)

Kickoff Returns (11)

MICKOII MELL	11115 (11 <i>)</i>	
38 yards	Dri Archer	at Kansas City (10/25)
36 yards	Jacoby Jones	at Seattle (11/29)
35 yards	Dri Archer	vs. Arizona (10/18)
32 yards	Jacoby Jones	at Seattle (11/29)
32 yards	Jacoby Jones	at Seattle (11/29)
32 yards	Dri Archer	at San Diego (10/12)
31 yards	Jacoby Jones	at Seattle (11/29)
30 yards	Dri Archer	at Kansas City (10/25)
30 yards	Dri Archer	at San Diego (10/12)
28 yards	Markus Wheaton	vs. Denver (12/20)
25 yards	Dri Archer	at Kansas City (10/25)

^{*}Touchdown

OPPONENT LONG PLAYS

Min. passing/kickoff returns 25 yards; runs/punt returns 15 yards

OPPONENTS (6	9)	
Runs (11) 44 yards 36 yards 33 yards 24 yards 22 yards *19 yards 18 yards 17 yards	Latavius Murray Charcandrick West Justin Forsett Chris Givens Justin Forsett Jamize Olawale Giovani Bernard Thomas Rawls	vs. Oakland (11/8) at Kansas City (10/25) vs. Baltimore (10/1) at St. Louis (9/27) vs. Baltimore (10/1) vs. Oakland (11/8) at Cincinnati (12/13) at Seattle (11/29)
15 yards 15 yards 15 yards	Isaiah Crowell Terrance West Jeremy Hill	at Cleveland (1/2) at Baltimore (12/27) vs. Cincinnati (11/1)
Passes (30) *80 yards *75 yards *66 yards *61 yards 52 yards 46 yards 45 yards	Russell Wilson to Doug Baldwin Colin Kaepernick to Torrey Smith AJ McCarron to A.J. Green Brock Osweiler to Emmanuel Sanders Johnny Manziel to Travis Benjamin Tom Brady to Rob Gronkowski Philip Rivers to Danny Woodhead Carson Palmer to John Brown	at Seattle (11/29) vs. San Francisco (9/20) at Cincinnati (12/13) vs. Denver (12/20) vs. Cleveland (11/15) at New England (9/10) at San Diego (10/12) vs. Arizona (10/18)

44 yards 43 yards Carson Palmer to Larry Fitzgerald vs. Arizona (10/18) Colin Kaepernick to Vernon Davis vs. San Francisco (9/20) 24 yards 42 yards Austin Davis to Terrelle Prvor at Cleveland (1/3) Carson Palmer to John Brown vs. Arizona (10/18) 40 yards Alex Smith to Albert Wilson at Kansas City (10/25) at Baltimore (12/27) 39 yards Ryan Mallett to Chris Givens *38 yards Derek Carr to Michael Crabtree vs. Oakland (11/8) Andy Dalton to A.J. Green vs. Cincinnati (11/1) 38 yards 36 yards Russell Wilson to Jimmy Graham at Seattle (11/29) 36 yards Derek Carr to Seth Roberts vs. Oakland (11/8) 34 yards Ryan Mallett to Kyle Juszcyk at Baltimore (12/27) 34 yards Matt Hasselbeck to Frank Gore vs. Indianapolis (12/6) 33 yards Andy Dalton to Tyler Eifert at Cincinnati (12/13) 33 yards Charlie Whitehurst to Donte Moncrief vs. Indianapolis (12/6) 32 yards Carson Palmer to Andre Ellington vs. Arizona (10/18) 32 yards Philip Rivers to Malcom Floyd at San Diego (10/12) Russell Wilson to Doug Baldwin *30 yards at Seattle (11/29) Brock Osweiler to Emmanuel Sanders vs. Denver (12/20) 29 yards vs. Indianapolis (12/6)

28 yards Matt Hasselbeck to Andre Johnson
26 yards Alex Smith to Travis Kelce
26 yards Nick Foles to Kenny Britt
25 yards Alex Smith to Chris Conley

Punt Returns (5)

25 yards	De'Anthony Thomas	at Kansas City (10/25)
20 yards	Tavon Austin	at St. Louis (9/27)
18 yards	Adam Jones	vs. Cincinnati (11/1)
17 yards	Patrick Peterson	vs. Arizona (10/18)
15 yards	Adam Jones	vs. Cincinnati (11/1)

at Kansas City (10/25)

at Kansas City (10/25)

at St. Louis (9/27)

Kickoff Returns (23)

Kickott Returns	(23)	
60 yards	Quan Bray	vs. Indianapolis (12/6)
54 yards	Tyler Lockett	at Seattle (11/29)
46 yards	Raheem Mostert	at Cleveland (1/3)
37 yards	Brandon Tate	at Cincinnati (12/13)
32 yards	David Johnson	vs. Arizona (10/18)
30 yards	Raheem Mostert	at Cleveland (1/3)
30 yards	Tyler Lockett	at Seattle (11/29)
30 yards	Duke Johnson Jr.	vs. Cleveland (11/15)
30 yards	De'Anthony Thomas	at Kansas City (10/25)
30 yards	Jacoby Jones	at San Diego (10/12)
29 yards	Raheem Mostert	at Cleveland (1/3)
29 yards	Kaelin Clay	at Baltimore (12/27)
29 yards	Kaelin Clay	at Baltimore (12/27)
28 yards	Quan Bray	vs. Indianapolis (12/6)
28 yards	Knile Davis	at Kansas City (10/25)
28 yards	David Johnson	vs. Arizona (10/18)
27 yards	Cody Latimer	vs. Denver (12/20)
27 yards	Brandon Tate	at Cincinnati (12/13)
27 yards	Brandon Tate	vs. Cincinnati (11/1)
26 yards	Marlon Moore	vs. Cleveland (11/15)

26 yards 26 yards 25 yards Benny Cunnigham DeAndrew White Brandon Tate at St. Louis (9/27) vs. San Francisco (9/20) vs. Cincinnati (11/1)

*Touchdown

2015 GAME-BY-GAME OFFENSE

Games	1 Sept	2 Sept	3 Sept	4 Oct	5 Oct	6 Oct			9 Nov	10 Nov	11 Nov	12 Dec	13 Dec	14 Dec	15 Dec	16 Jan
	10	20	27	1	12	18	25	1		15	29	6	13	20	27	3
	@ NE	SF	@ STL	BAL	@ SD	ΑZ	@ KC	CIN	OAK	CLE	@ SEA	IND	@ CIN	DEN	@ BAL	@ CLE
Points	21	43	12	20	24	25	13	10	38	30	30	45	33	34	17	28
1st Quarter	0	8	3	3	0	0	3	7	3	6	3	6	7	7	0	7
2nd Quarter	3	21	6	10	3	3	0	0	18	15	15	15	9	6	3	7
3rd Quarter	8	0	0	7	7	12	7	3	0	3	3	7	7	7	7	3
4th Quarter	10	14	3	0	14	10	3	0	17	6	9	17	10	14	7	11
Overtime	0	0	0	0	0	0	0	0	0	0	0	0	0	0	0	0
First Downs	23	21	17	17	14	14	18	21	27	22	26	24	22	28	21	16
Rushing	7	6	4	8	8	6	7	3	9	4	6	7	7	3	6	0
Passing	15	14	11	8	5	6	9	15	16	13	18	16	13	21	11	16
Penalty	1	1	2	1	1	2	2	3	2	5	2	1	2	4	4	0
3rd Down Eff.	7-15	6-10	6-12	2-13	5-14	3-12	2-10	3-11	6-17	3-10	5-11	8-13	8-14	7-15	2-8	2-8
Percentage	47%	60%	50%	15%	36%	25%	20%	27%	35%	30%	45%	62%	57%	47%	25%	25%
4th Down Eff.	2-2	0-0	0-0	0-2	0-0	0-0	1-2	0-0	1-2	0-1	0-1	0-0	0-0	0-0	0-2	0-0
Percentage	100%	0%	0%	0%	0%	0%	50%	0%	50%	0%	0%	0%	0%	0%	0%	0%
Total Net Yards	464	453	259	263	349	310	339	356	597	459	538	522	354	377	303	379
Plays	66	52	57	63	56	53	55	67	81	59	75	71	69	75	57	55
Avg./Play	7.0	8.7	4.5	4.2	6.2	5.8	6.2	5.3	7.4	7.8	7.2	7.4	5.1	5.0	5.3	6.9
Net Yards Rush	134	84	62	167	155	141	147	116	195	60	58	158	84	23	110	30
Plays	25	25	22	33	27	32	24	19	30	21	14	32	28	17	20	19
Avg./Play	5.4	3.4	2.8	5.1	5.7	4.4	6.1	6.1	6.5	2.9	4.1	4.9	3.0	1.4	5.5	1.6
Net Yards Pass.	330	369	197	96	194	169	192	240	402	399	480	364	270	354	193	349
Sack/loss	3/21	0/0	5/33	4/28	3/9	1/5	2/17	3/22	1/11	1/3	2/10	0/0	2/12	3/26	3/22	0/0
Gross Yards	351	369	230	124	203	174	209	262	413	402	490	364	282	380	215	349
Att./Comp.	38/26	27/21	30/25	26/19	26/13	20/11	29/16	45/28	50/28	37/25	59/37	39/24	39/30	55/40	34/24	36/24
Int.	1	0	1	0	1	0	2	3	1	1	4	0	1	2	2	2
Avg./Play	8.0	13.7	5.6	3.2	6.7	8.0	6.2	5.0	7.9	10.5	7.9	9.3	6.6	6.1	5.2	9.7
Punts/Avg.	2/43.5	3/47.3	4/49.0	6/39.8	8/40.3	5/47.6	2/45.5	6/35.5	5/41.6	1/42.0	2/39.5	1/37.0	2/49.0	6/38.7	3/43.7	3/52.0
Blocked	0	0	0	0	0	0	0	0	0	0	0	0	0	0	0	0
Punt Ret./Yds.	1/3	1/16	0/0	3/51	5/27	1/8	1/2	0/0	3/2	1/0	2/17	3/74	2/3	3/23	1/0	1/5
Kickoff Ret./Yds.	1/22	0/0	1/22	1/31	2/62	4/89	4/116	2/34	4/83	0/0	4/118	1/19	1/17	2/49	0/0	2/39
Int. Ret./Yds.	1/0	0/0	1/0	0/0	1/0	0/0	2/33	3/51	1/1	1/12	4/82	0/0	1/0	2/13	2/-1	2/50
Penalties/Yds.	8/77	7/58	4/63	4/20	8/86	6/48	1/5	10/91	5/42	5/50	6/65	4/48	5/82	9/63	3/25	9/45
Fumbles/Lost	0/0	0/0	1/0	2/0	0/0	0/0	1/1	0/0	1/1	3/1	1/0	4/2	0/0	0/0	2/1	1/1
Touchdowns	2	6	1	2	3	2	1	1	4	3	3	5	3	4	2	3
Rushing	1	3	1	1	1	0	0	0	2	0	2	0	2	1	2	0
Passing	1	3	0	1	1	2	1	1	2	3	1	4	0	3	0	3
Returns	0	0	0	0	0	0	0	0	0	0	0	1	0	0	0	0
Fumbles	0	0	0	0	0	0	0	0	0	0	0	0	0	0	0	0
Interceptions	0	0	0	0	1	0	0	0	0	0	0	0	1	0	0	0
Safeties Allowed	0	0	0	0	0	0	0	0	0	0	0	0	0	0	0	0
PAT/Att.	1/1	5/6	0/0	2/2	3/3	2/2	1/1	1/1	3/3	2/3	1/1	4/4	3/3	4/4	2/2	2/2
FG/Att.	2/4	0/0	2/2	2/4	1/1	4/4	2/2	1/1	3/4	3/3	3/3	3/4	4/4	2/2	1/1	2/3
2PT/Att.	1/1	2/2	0/1	0/0	0/0	0/1	0/0	0/0	1/1	1/1	1/2	1/1	0/0	0/0	0/0	1/1
Time of Poss.	32:05	23:01	32:19	32:09	26:17	28:51	27:34	30:09	32:04	27:17	32:00	32:50	35:47	31:16	25:40	26:03
Give/Take Rat.	1/0	0/1	1/1	0/2	1/2	0/3	3/0	3/2	2/4	2/3	4/0	2/3	1/3	2/2	2/0	3/4
Avg. Drive Start	PIT 22	PIT 26	PIT 32	PIT 37	PIT 28	PIT 28	PIT 27	PIT 20	PIT 28	PIT 28	PIT 22	PIT 23	PIT 34	PIT 36	PIT 191	PIT 35

2015 GAME-BY-GAME DEFENSE

Games	1	2	3	4	5	6	7	8	9	10	11	12	13	14	15	16
	Sept	Sept 20	Sept 27	Oct 1	Oct 12	Oct 18	Oct 25	Nov 1	Nov 8	Nov 15	Nov 29	Dec 6	Dec 13	Dec 20	Dec 27	Jan 2
	10 @	20	@	1	@	10	23 @		0	13	29 @	0	(a)	20	@	3 @
	NE	SF	STL	BAL	SD	ΑZ	KČ	CIN	OAK	CLE	SEA	IND	CIN	DEN	BAL	CLE
Points Allowed	28	18	6	23	20	13	23	16	35	9	39	10	20	27	20	12
1st Quarter	0	0	0	7	7	7	3	3	7	3	0	3	0	14	7	3
2nd Quarter	14	3	3	0	0	3	6	3	7	0	14	7	7	13	6	6
3rd Quarter	7	0	0	7	0	0	7	0	7	0	6	0	3	0	0	0
4th Quarter	7	15	3	6	13	3	7	10	14	6	19	0	10	0	7	3
Overtime	0	0	0	3	0	0	0	0	0	0	0	0	0	0	0	0
First Downs	26	27	12	21	24	21	18	16	24	20	21	11	22	20	22	22
Rushing	5	7	2	10	2	2	7	3	6	2	5	0	5	4	6	5
Passing	19	18	9	10	20	18	11	11	17	16	15	11	14	14	16	12
Penalty	2	2	1	1	2	1	0	2	1	2	1	0	3	2	0	5
3rd Down Eff.	7-11	7-17	2-10	6-17	4-14	5-12	9-16	4-15	6-14	5-13	7-13	3-14	3-8	9-17	9-18	4-16
Percentage	64%	41%	20%	35%	29%	42%	56%	27%	43%	38%	54%	021%	38%	53%	50%	25%
4th Down Eff.	0-0	3-5	0-2	1-4	0-0	0-1	0-0	0-0	0-0	1-3	0-0	1-3	0-0	0-2	0-0	1-4
Percentage	0%	60%	0%	25%	0%	0%	0%	0%	0%	-	0%	33%	0%	0%	0%	25%
Total Net Yards	361	409	258	356	406	469	377	296	440	342	436	240	385	385	386	263
Plays	58	82	49	78	69	66	63	64	69	65	59	57	56	71	73	76
Avg./Play	6.2	5.0	5.3	4.6	5.9	7.1	6.0	4.6	6.4	5.3	7.4	4.2	6.9	5.4	5.3	3.5
Net Yards Rush	80	111	71	191	52	55	138	78	139	15	100	54	64	104	121	86
Plays	24	31	18	39	19	20	29	23	25	14	27	18	16	25	31	23
Avg./Play	3.3	3.6	3.9	4.9	2.7	2.8	4.8	3.4	5.6	1.1	3.7	3.0	4.0	4.2	3.9	3.7
Net Yards Pass.	281	298	187	165	354	414	239	218	301	327	336	186	321	281	265	177
Sack/loss	2/7	5/37	2/10	5/21	2/11	1/7	2/12	3/13	0/0	6/45	2/9	5/34	3/18	2/15	1/9	7/63
Gross Yards	288	335	197	186	365	421	251	231	301	372	345	220	339	296	274	240
Att./Comp.	32/25	46/33	29/19	34/21	48/35	45/29		38/23	44/24	45/33	30/21	34/20	37/25	44/21		46/24
Int.	0	0	1	1	1	2	0	2	1	1	0	2	3	1	0	2
Avg./Play	8.3	5.8	6.0	4.2	7.1	9.0	7.0	5.3	6.8	6.4	10.5	4.8	8.0	6.1	6.3	3.3
Punts/Avg.	4/47.8	4/42.8	4/42.5	4/51.0	5/53.4	3/43.0	3/54.7		7/39.6				2/48.0			
Blocked	0	0	0	0	0	0	0	0	0	0	0	0	0	0	0	0
Punt Ret./Yds.	1/1	2/11	3/32	1/14	2/5	2/23	1/25	3/38	1/1	0/0	0/0	0/0	0/0	1/4	1/-1	1/12
Kickoff Ret./Yds.	1/8	3/58	2/48	1/24	1/30	6/136				4/100						5/120
Int. Ret./Yds.	0/0	0/0	1/20	1/37	1/70	2/0	0/0		1/25	1/9	0/0	2/6	3/53		0/0	2/13
Penalties/Yds.	7/64	0/0	7/97	4/30	7/54	9/111		10/94		12/188					12/121	
FF/FR	1/0	1/1	0/0	1/1	1/1	1/1	0/0	0/0	5/3		1/0	1/1	0/0	1/1	0/0	3/2
TD's Allowed	4	2	0	2	2	1	2	1	5	1	6	1	2	4	2	0
Rushing	0	0	0	1	0	0	1	0	1	0	1	0	0	1	1	0
Passing	4	2	0	1	2	1	1	1	4		5	1	2		1	0
Returns	0	0	0	0	0	0	0	0	0		0	0	0	0	0	0
Defense	0	0	0	0	0	0	0	0	0	0	0	0	0	0	0	0
Safeties	0	0	0	0	0	0	0	0	0	0	0	0	0	0	0	0
			-			-					-	-		-		-
PAT/Att.	4/4	2/2	0/0	2/2	2/2	1/1	2/2		5/5		3/4		2/2	3/4	2/2	0/0
FG/Att.	0/0	1/1	2/2	3/3	2/3	2/3			0/0		0/0		2/3	0/0	2/2	4/4
2PT/Att.	0/0	1/1	0/0	0/0	0/0	0/0	0/0	0/0	0/0	0/0	0/1	0/0	0/0	0/0	0/0	0/0
Time of Poss.	27:55		27:41		33:43					32:43						
Take/Give Rat.	0/1	1/0	1/1	2/0	2/1	3/0	0/3	2/3	4/2		0/4		3/1	2/2	0/2	4/3
Avg. Drive Start	NE 22	SF 20	STL 19	BAL 32	SD 18	AZ 25	KC 30	CIN 360	DAK 31	CLE 24	SEA 35	SIND 42	CIN 181	DEN 25	BAL 33	CLE 36

2015 GAME-BY-GAME SPECIAL TEAMS

Games	1	2	3	4	5	6	7	8	9	9 10	11	12	13	14	15	16
	Sept	Sept	Sept	Oct	Oct	Oct	Oct	Nov	Nov	Nov	Nov	Dec	Dec	Dec	Dec	Jan
	10	20	27	1	12	18	25	1	8	15	29	6	13	20	27	3
	@		@		@		@				@		@		@	@
	NE	SF	STL	BAL	SD	ΑZ	KC	CIN	OAK	CLE	SEA	IND	CIN	DEN	BAL	CLE
PUNTS																
	2/43.5	3/47.3	4/49.0	6/39.8	8/40.3	5/47.6	2/45.5	6/35.5	5/41.6	1/42.0	2/39.5 ·	1/37.02	2/49.0	6/38.7	3/43.73	3/52.0
Yards	87	142	196	239	322	238	91	213	208	42	79	37	98	232	131	156
Long	50	62	57	51	56	79	48	46	53	42	43	37	53	44	46	57
Blocked	0	0	0	0	0	0	0	0	0	0	0	0	0	0	0	0
Touchback	0	0	0	0	0	1	0	0	0	0	0	0	0	0	0	1
Fair Catch	1	1	1	3	4	0	0	1	2	0	2	1	0	3	2	0
50+	1	1	3	1	2	1	0	0	1	0	0	0	1	0	0	2
120	0	2	2	2	6	1	1	3	3	0	1	0	1	4	1	1
KICKS																
PAT/Att.	2/2	5/6	0/0	2/2	3/3	2/2	1/1	1/1	4/4	2/3	1/1	5/5	3/3	4/4	2/2	2/2
2-PT/Att.	1/1	2/2	0/1	0/0	0/0	0/1	0/0	0/0	1/1	1/1	1/2	1/1	0/0	0/0	0/0	1/1
Safeties	0	0	0	0	0	0	0	0	0	0	0	0	0	0	0	0
Points	3	6	0	2	3	2	1	1	6	4	3	7	3	4	2	4
FIELD GOALS																
Made/Att.	2/4	0/0	2/2	2/4	1/1	4/4	2/2	1/1	3/4	3/3	3/3	3/4	4/4	2/2	1/1	2/3
Long	44	0	41	45	47	51	36	32	38	34	44	51	47	41	34	39
Blocked	0	0	0	0	0	0	0	0	0	0	0	0	0	0	0	0
Points	6	0	6	6	3	12	6	3	9	9	9	9	12	6	3	6
RETURNS			2 / 2	a /= /				0.10	0.10		~	o := 4	0.10	0.400	4.10	
Punt Ret./Yds.	1/3	1/16	0/0	3/51	5/27	1/8		0/0	3/2	1/0	2/17	3/74	2/3	3/23	1/0	1/5
Long	3	16	0	29	10	8	2	0	2	0	14	71	4	13	0	5
Kickoff Ret./Yds		0/0	1/22	1/31	2/62	4/89		2/34	4/83		4/118	1/19	1/17	2/49	0/0	2/39
Long	22	0	22	31	32	35	38	19	24	0	36	19	17	28	0	21

TOP INDIVIDUAL PERFORMANCES

TOP STEELERS PERFORMANCES IN 2015

Rushing Yards (100 d	or More)							
Player	Opponent	Date	No.	Yds.	Avg.	LG	TD	
DeAngelo Williams	vs. Oakland	11/8	27	170	6.3	53	2	
DeAngelo Williams	vs. Indianapolis	12/6	26	134	5.2	21	0	
Le'Veon Bell	vs. Baltimore	10/1	22	129	5.9	22	1	
DeAngelo Williams	at New England	9/10	21	127	6.0	28	0	
Le'Veon Bell	at Kansas City	10/25	17	121	7.1	42	0	
Le'Veon Bell	at San Diego	10/12	21	111	5.3	32	1	
DeAngelo Williams	at Baltimore	12/27	17	100	5.9	30	2	
Receiving Yards (100	or More)							
Player	Opponent	Date	No.	Yds.	Avg.	LG	TD	
Antonio Brown	vs. Oakland	11/8	17	284	16.7	59	0	
Markus Wheaton	at Seattle	11/29	9	201	22.3	69	1	
Antonio Brown	vs. San Francisco	9/20	9	195	21.7	59	1	
Antonio Brown	vs. Denver	12/20	16	189	11.8	23	2	
Antonio Brown	at Cleveland	1/3	13	187	14.4	27	1	
Martavis Bryant	vs. Cleveland	11/15	6	178	29.7	64	1	
Antonio Brown	vs. Cleveland	11/15	10	139	13.9	56	2	
Martavis Bryant	vs. Arizona	10/18	6	137	22.8	88	2	
Antonio Brown	at New England	9/10	9	133	14.8	37	1	
Antonio Brown	at Kansas City	10/25	6	124	20.7	41	0	
Antonio Brown	vs. Indianapolis	12/6	8	118	14.8	48	2	
Martavis Bryant	vs. Indianapolis	12/6	4	114	28.5	68	1	
Antonio Brown	at St. Louis	9/27	11	108	9.8	19	0	
Heath Miller	vs. Cincinnati	11/1	10	105	10.5	25	0	
Passing Yards (300 o	r More)							
Player	Opponent	Date	Att.	Comp.	Yds.	TD	Int.	Rtg.
Ben Roethlisberger	at Seattle	11/29	55	36	456	1	2	82.1
Ben Roethlisberger	vs. Denver	12/20	55	40	380	3	2	94.5
Ben Roethlisberger	vs. Cleveland	11/15	33	22	379	3	1	123.2
Ben Roethlisberger	vs. San Francisco	9/20	27	21	369	3	0	155.8
Ben Roethlisberger	vs. Indianapolis	12/6	39	24	364	4	0	126.4
Ben Roethlisberger	at New England	9/10	38	26	351	1	1	95.4
Ben Roethlisberger	at Cleveland	1/3	36	24	349	3	2	102.7
Ben Roethlisberger	vs. Oakland	11/8	44	24	334	2	1	84.8

TOP OPPONENT INDIVIDUAL PERFORMANCES IN 2015

Rushing Yards (100	or More)							
Player	Opponent	Date	No.	Yds.	Avg.	LG	TD	
Justin Forsett	vs. Baltimore	10/1	27	150	5.6	33	0	
Charcandrick West	at Kansas City	10/25	22	110	5.0	36	1	
Receiving Yards (100	or More)							
Player	Opponent	Date	No.	Yds.	Avg.	LG	TD	
John Brown	vs. Arizona	10/18	10	196	19.6	45	0	
Emmanuel Sanders	vs. Denver	12/20	10	181	18.1	61	1	
Doug Baldwin	at Seattle	11/29	6	145	24.2	80	3	
A.J. Green	at Cincinnati	12/13	6	132	22.0	66	1	
Torrey Smith	vs. San Francisco	9/20	6	120	20.0	75	1	
A.J. Green	vs. Cincinnati	11/1	11	118	10.7	38	1	
Travis Benjamin	vs. Cleveland	11/15	7	113	16.1	61	0	
Michael Crabtree	vs. Oakland	11/8	7	108	15.4	38	2	
Kenny Britt	at St. Louis	9/27	7	102	14.6	26	0	
Passing Yards (300 c	or More)							
Player	Opponent	Date	Att.	Comp.	Yds.	TD	Int.	Rtg.
Carson Palmer	vs. Arizona	10/18	45	29	421	1	2	83.7
Johnny Manziel	vs. Cleveland	11/15	45	33	372	1	1	95.8
Philip Rivers	at San Diego	10/12	48	35	365	2	1	99.7
Russell Wilson	at Seattle	11/29	30	21	345	5	0	147.9
Colin Kaepernick	vs. San Francisco	9/20	46	33	335	2	0	106.7
Derek Carr	vs. Oakland	11/8	44	24	301	4	1	96.9

2015 OPENING DRIVES (STEELERS)

1st HALF 2nd HALF

<u>STEELERS</u>	<u>POINTS</u>	1ST DOWNS	<u>YDS</u>	<u>POINTS</u>	1ST DOWNS	<u>YDS</u>
Sept. 10 at NE	0	4	54	8	4	80
Sept. 20 vs. SF	0	2	31	0	0	1
Sept. 27 at STL	3	4	77	0	3	10
Oct. 1 vs. BAL	0	0	3	7	2	26
Oct. 12 at SD	0	1	33	0	0	6
Oct. 18 vs. AZ	0	0	-2	3	2	31
Oct. 25 at KC	0	1	16	0	1	33
Nov. 1 vs. CIN	7	6	80	0	0	5
Nov. 8 vs. OAK	0	1	45	0	0	3
Nov. 15 vs. CLE	0	1	15	3	2	80
Nov. 29 at SEA	0	0	7	3	3	78
Dec. 6 vs. IND	0	0	0	7	1	75
Dec. 13 at CIN	7	4	80	0	0	1
Dec. 20 vs. DEN	0	1	25	0	0	5
Dec. 27 at BAL	0	2	55	7	5	79
Jan. 3 at CLE	0	1	25	0	0	2
TOTAL	17	28	544	38	22	516

2015 OPENING DRIVES (Opponents)

1st HALF 2nd HALF

<u>OPPONENTS</u>	<u>POINTS</u>	1ST DOWNS	<u>YDS</u>	<u>POINTS</u>	1ST DOWNS	<u>YDS</u>
Sept. 10 at NE	0	3	23	7	6	80
Sept. 20 vs. SF	0	2	26	0	1	-1
Sept. 27 at STL	0	1	28	0	2	40
Oct. 1 vs. BAL	0	0	-5	0	0	-5
Oct. 12 at SD	7	5	84	0	1	26
Oct. 18 vs. AZ	0	1	30	0	0	9
Oct. 25 at KC	3	3	48	0	0	3
Nov. 1 vs. CIN	3	3	54	0	1	15
Nov. 8 vs. OAK	7	2	66	0	0	-6
Nov. 15 vs. CLE	0	0	-8	0	2	26
Nov. 29 at SEA	0	2	25	0	0	5
Dec. 6 vs. IND	0	0	1	0	0	3
Dec. 13 at CIN	0	5	86	0	0	5
Dec. 20 vs. DEN	0	0	10	0	1	6
Dec. 27 at BAL	7	6	75	0	0	5
Jan. 3 at CLE	0	0	9	0	0	2
TOTAL	27	33	562	7	14	213

LE'VEON BELL...BY THE HALF

			FI	rst hai	LF		SE	COND	HALF		
Date	Opponent	Att	Yds	Avg	Lg	TD	Att	Yds	Avg	Lg	TD
9/10	at New England					RESER	RVE/SUSPENDED				
9/20	SAN FRANCISCO					RESER	RVE/SUSPENDED				
9/27	at St. Louis	10	34	3.4	19	1	9	28	3.1	23	0
10/1	BALTIMORE	9	50	5.6	11t	1	13	79	6.1	22	0
10/12	at San Diego	14	89	6.4	32	0	7	22	3.1	7	1
10/18	ARIZONA	10	29	2.9	11	0	14	59	4.2	22	0
10/25	at Kansas City	11	58	5.3	21	0	6	63	10.5	42	0
11/1	CINCINNATI	10	45	4.5	7	0	0	0	0.0	0	0
11/8	OAKLAND					RESER	RVE/INJURED LIST				
11/15	CLEVELAND					RESER	RVE/INJURED LIST				
11/29	at Seattle					RESER	RVE/INJURED LIST				
12/6	INDIANAPOLIS					RESER	RVE/INJURED LIST				
12/13	at Cincinnati					RESER	RVE/INJURED LIST				
12/20	DENVER					RESER	RVE/INJURED LIST				
12/27	at Baltimore					RESER	RVE/INJURED LIST				
1/3	at Cleveland					RESER	RVE/INJURED LIST				
SEASO	N TOTALS	64	305	4.8	32	2	49	251	5.1	42	1

RECEIVING

			FI	RST HAI	LF			SECOND	HALF		
Date	Opponent	Rec	Yds	Avg	Lg	TD	Re	c Yds	Avg	Lg	TD
9/10	at New England			_	_	RES	ERVE/SUSPENDED		_	_	
9/20	SAN FRANCISCO					RES	ERVE/SUSPENDED				
9/27	at St. Louis	3	39	13.0	20	0		4 31	7.8	20	0
10/1	BALTIMORE	4	10	2.5	9	0		3 11	3.7	7	0
10/12	at San Diego	4	16	4.0	9	0		0 0	0.0	0	0
10/18	ARIZONA	0	0	0.0	0	0		0 0	0.0	0	0
10/25	at Kansas City	1	7	7.0	7	0		3 9	3.0	5	0
11/1	CINCINNATI	2	13	6.5	8	0		0 0	0.0	0	0
11/8	OAKLAND					RESE	ERVE/INJURED LIST				
11/15	CLEVELAND					RESE	ERVE/INJURED LIST				
11/29	at Seattle					RESI	ERVE/INJURED LIST				
12/6	INDIANAPOLIS					RESE	ERVE/INJURED LIST				
12/13	at Cincinnati					RESI	ERVE/INJURED LIST				
12/20	DENVER					RESI	ERVE/INJURED LIST				
12/27	at Baltimore					RESI	ERVE/INJURED LIST				
1/3	at Cleveland					RESE	ERVE/INJURED LIST				
SEASO	N TOTALS	14	85	6.1	20	0	1	0 51	5.1	20	0

DEANGELO WILLIAMS...BY THE HALF

			FI	RST HAI	_F		Si	ECOND	HALF		
Date	Opponent	Att	Yds	Avg	Lg	TD	Att	Yds	Avg	Lg	TD
9/10	at New England	10	54	5.4	18	0	11	73	6.6	28	0
9/20	SAN FRANCISCO	11	29	2.6	7	2	9	48	5.3	16	1
9/27	at St. Louis	1	2	2.0	2	0	0	0	0.0	0	0
10/1	BALTIMORE	1	8	8.0	8	0	1	-3	-3.0	-3	0
10/12	at San Diego	5	20	4.0	7	0	0	0	0.0	0	0
10/18	ARIZONA	1	-1	-1.0	-1	0	0	0	0.0	0	0
10/25	at Kansas City	4	9	2.3	6	0	0	0	0.0	0	0
11/1	CINCINNATI	2	0	0.0	1	0	7	71	10.1	55	0
11/8	OAKLAND	14	45	3.2	9	2	13	125	9.6	53	0
11/15	CLEVELAND	7	3	0.4	3	0	10	51	5.1	12	0
11/29	at Seattle	6	28	4.7	7	1	2	1	0.5	3	0
12/6	INDIANAPOLIS	10	33	3.3	21	0	16	101	6.3	18	0
12/13	at Cincinnati	15	57	3.8	15	1	8	19	2.4	10	1
12/20	DENVER	5	8	1.6	4	1	9	18	2.0	5	0
12/27	at Baltimore	11	84	7.6	30	0	6	16	2.7	8	2
1/3	at Cleveland	5	8	1.6	6	0	0	0	0.0	0	0
SEASO	N TOTALS	108	387	3.6	30	7	92	520	5.7	55	4

RECEIVING

			FI	RST HAI	LF		SI	ECOND	HALF		
Date	Opponent	Rec	Yds	Avg	Lg	TD	Rec	Yds	Avg	Lg	TD
9/10	at New England	1	5	5.0	5	0	0	0	0.0	Ō	0
9/20	SAN FRANCISCO	2	13	6.5	11	0	2	2	1.0	1	0
9/27	at St. Louis	0	0	0.0	0	0	0	0	0.0	0	0
10/1	BALTIMORE	0	0	0.0	0	0	0	0	0.0	0	0
10/12	at San Diego	0	0	0.0	0	0	0	0	0.0	0	0
10/18	ARIZONA	0	0	0.0	0	0	0	0	0.0	0	0
10/25	at Kansas City	0	0	0.0	0	0	1	8	8.0	8	0
11/1	CINCINNATI	1	11	11.0	11	0	3	28	9.3	14	0
11/8	OAKLAND	1	33	33.0	33	0	1	22	22.0	22	0
11/15	CLEVELAND	1	15	15.0	15	0	0	0	0.0	0	0
11/29	at Seattle	2	12	6.0	8	0	5	76	15.2	34	0
12/6	INDIANAPOLIS	4	27	6.8	15	0	1	4	4.0	4	0
12/13	at Cincinnati	1	6	6.0	6	0	1	9	9.0	9	0
12/20	DENVER	3	22	7.3	19	0	2	8	4.0	7	0
12/27	at Baltimore	2	17	8.5	11	0	4	36	9.0	22	0
1/3	at Cleveland	2	13	6.5	7	0	0	0	0.0	0	0
SEASO	N TOTALS	20	174	8.7	33	0	20	193	9.7	34	0

JORDAN TODMAN...BY THE HALF

			FI	RST HAL	_F			SE	COND	HALF		
Date	Opponent	Att	Yds	Avg	Lg	TD		Att	Yds	Avg	Lg	TD
9/10	at New England	0	0	0.0	Ö	0		0	0	0.0	Ö	0
9/20	SAN FRANCISCO	0	0	0.0	0	0		1	11	11.0	11	0
9/27	at St. Louis	0	0	0.0	0	0		0	0	0.0	0	0
10/1	BALTIMORE	0	0	0.0	0	0		0	0	0.0	0	0
10/12	at San Diego	0	0	0.0	0	0		0	0	0.0	0	0
10/18	ARIZONA	0	0	0.0	0	0		0	0	0.0	0	0
10/25	at Kansas City	0	0	0.0	0	0		0	0	0.0	0	0
11/1	CINCINNATI	0	0	0.0	0	0		0	0	0.0	0	0
11/8	OAKLAND	0	0	0.0	0	0		1	3	3.0	3	0
11/15	CLEVELAND	0	0	0.0	0	0		2	8	4.0	5	0
11/29	at Seattle	0	0	0.0	0	0		0	0	0.0	0	0
12/6	INDIANAPOLIS						INACTIVE					
12/13	at Cincinnati						INACTIVE					
12/20	DENVER						INACTIVE					
12/27	at Baltimore						INACTIVE					
1/3	at Cleveland						INACTIVE					
SEASO	N TOTALS	0	0	0.0	0	0		4	22	5.5	11	0

WILL JOHNSON...BY THE HALF

			FI	RST HAL		S	ECOND	HALF			
Date	Opponent	Att	Yds	Avg	Lg	TD	Att	Yds	Avg	Lg	TD
9/10	at New England	1	6	6.0	6	0	3	1	0.3	1t	1
9/20	SAN FRANCISCO	0	0	0.0	0	0	0	0	0.0	0	0
9/27	at St. Louis	0	0	0.0	0	0	0	0	0.0	0	0
10/1	BALTIMORE	0	0	0.0	0	0	0	0	0.0	0	0
10/12	at San Diego	0	0	0.0	0	0	0	0	0.0	0	0
10/18	ARIZONA	0	0	0.0	0	0	0	0	0.0	0	0
10/25	at Kansas City	0	0	0.0	0	0	0	0	0.0	0	0
11/1	CINCINNATI	0	0	0.0	0	0	0	0	0.0	0	0
11/8	OAKLAND	0	0	0.0	0	0	0	0	0.0	0	0
11/15	CLEVELAND	0	0	0.0	0	0	0	0	0.0	0	0
11/29	at Seattle	0	0	0.0	0	0	0	0	0.0	0	0
12/6	INDIANAPOLIS	0	0	0.0	0	0	0	0	0.0	0	0
12/13	at Cincinnati	0	0	0.0	0	0	0	0	0.0	0	0
12/20	DENVER	0	0	0.0	0	0	0	0	0.0	0	0
12/27	at Baltimore	0	0	0.0	0	0	0	0	0.0	0	0
1/3	at Cleveland	0	0	0.0	0	0	0	0	0.0	0	0
SEASO	N TOTALS	1	6	6.0	6	0	3	1	0.3	1t	1

RECEIVING

			FI	RST HAI	LF		SI	ECOND	HALF		
Date	Opponent	Rec	Yds	Avg	Lg	TD	Rec	Yds	Avg	Lg	TD
9/10	at New England	0	0	0.0	Ö	0	0	0	0.0	Ö	0
9/20	SAN FRANCISCO	0	0	0.0	0	0	0	0	0.0	0	0
9/27	at St. Louis	0	0	0.0	0	0	0	0	0.0	0	0
10/1	BALTIMORE	0	0	0.0	0	0	0	0	0.0	0	0
10/12	at San Diego	0	0	0.0	0	0	0	0	0.0	0	0
10/18	ARIZONA	0	0	0.0	0	0	0	0	0.0	0	0
10/25	at Kansas City	0	0	0.0	0	0	0	0	0.0	0	0
11/1	CINCINNATI	0	0	0.0	0	0	0	0	0.0	0	0
11/8	OAKLAND	0	0	0.0	0	0	0	0	0.0	0	0
11/15	CLEVELAND	0	0	0.0	0	0	0	0	0.0	0	0
11/29	at Seattle	1	5	5.0	5	0	1	11	11.0	11	0
12/6	INDIANAPOLIS	0	0	0.0	0	0	0	0	0.0	0	0
12/13	at Cincinnati	0	0	0.0	0	0	0	0	0.0	0	0
12/20	DENVER	0	0	0.0	0	0	0	0	0.0	0	0
12/27	at Baltimore	0	0	0.0	0	0	0	0	0.0	0	0
1/3	at Cleveland	0	0	0.0	0	0	0	0	0.0	0	0
SEASO	N TOTALS	1	5	5.0	5	0	1	11	11.0	11	0

ROOSEVELT NIX...BY THE HALF

RECEIVING

			FI	RST HAI	LF		S	ECOND	HALF		
Date	Opponent	Rec	Yds	Avg	Lg	TD	Rec	Yds	Avg	Lg	TD
9/10	at New England	0	0	0.0	Ō	0	0	0	0.0	Ō	0
9/20	SAN FRANCISCO	0	0	0.0	0	0	0	0	0.0	0	0
9/27	at St. Louis	0	0	0.0	0	0	0	0	0.0	0	0
10/1	BALTIMORE	0	0	0.0	0	0	0	0	0.0	0	0
10/12	at San Diego	0	0	0.0	0	0	0	0	0.0	0	0
10/18	ARIZONA	0	0	0.0	0	0	0	0	0.0	0	0
10/25	at Kansas City	0	0	0.0	0	0	0	0	0.0	0	0
11/1	CINCINNATI	0	0	0.0	0	0	0	0	0.0	0	0
11/8	OAKLAND	0	0	0.0	0	0	0	0	0.0	0	0
11/15	CLEVELAND	1	10	10.0	10	0	0	0	0.0	0	0
11/29	at Seattle	1	6	6.0	6	0	0	0	0.0	0	0
12/6	INDIANAPOLIS	0	0	0.0	0	0	0	0	0.0	0	0
12/13	at Cincinnati	0	0	0.0	0	0	0	0	0.0	0	0
12/20	DENVER	0	0	0.0	0	0	0	0	0.0	0	0
12/27	at Baltimore	0	0	0.0	0	0	0	0	0.0	0	0
1/3	at Cleveland					RES	SERVE/INJURED LIST				
SEASO	N TOTALS	2	16	8.0	10	0	0	0	0.0	0	0

FITZGERALD TOUSSAINT...BY THE HALF

			FI	RST HAL	_F			SE	COND	HALF		
Date	Opponent	Att	Yds	Avg	Lg	TD		Att	Yds	Avg	Lg	TD
9/10	at New England						PRACTICE SQUAD					
9/20	SAN FRANCISCO						PRACTICE SQUAD					
9/27	at St. Louis						PRACTICE SQUAD					
10/1	BALTIMORE						PRACTICE SQUAD					
10/12	at San Diego						PRACTICE SQUAD					
10/18	ARIZONA						PRACTICE SQUAD					
10/25	at Kansas City						PRACTICE SQUAD					
11/1	CINCINNATI						PRACTICE SQUAD					
11/8	OAKLAND						PRACTICE SQUAD					
11/15	CLEVELAND						PRACTICE SQUAD					
11/29	at Seattle						INACTIVE					
12/6	INDIANAPOLIS	0	0	0.0	0	0		4	12	3.0	7	0
12/13	at Cincinnati	0	0	0.0	0	0		0	0	0.0	0	0
12/20	DENVER	0	0	0.0	0	0		0	0	0.0	0	0
12/27	at Baltimore	2	6	3.0	5	0		0	0	0.0	0	0
1/3	at Cleveland	2	7	3.5	5	0		10	17	1.7	5	0
SEASO	EASON TOTALS		13	3.3	5	0		14	29	2.1	7	0

RECEIVING

			FI	RST HAL	_F			SE	COND	HALF		
Date	Opponent	Rec	Yds	Avg	Lg	TD		Rec	Yds	Avg	Lg	TD
9/10	at New England			_	_		PRACTICE SQUAD)		_	_	
9/20	SAN FRANCISCO						PRACTICE SQUAD)				
9/27	at St. Louis						PRACTICE SQUAD)				
10/1	BALTIMORE						PRACTICE SQUAD)				
10/12	at San Diego						PRACTICE SQUAD)				
10/18	ARIZONA						PRACTICE SQUAD)				
10/25	at Kansas City						PRACTICE SQUAD)				
11/1	CINCINNATI						PRACTICE SQUAD)				
11/8	OAKLAND						PRACTICE SQUAD)				
11/15	CLEVELAND						PRACTICE SQUAD)				
11/29	at Seattle						INACTIVE					
12/6	INDIANAPOLIS	0	0	0.0	0	0		0	0	0.0	0	0
12/13	at Cincinnati	0	0	0.0	0	0		0	0	0.0	0	0
12/20	DENVER	0	0	0.0	0	0		0	0	0.0	0	0
12/27	at Baltimore	0	0	0.0	0	0		0	0	0.0	0	0
1/3	at Cleveland0	0	0	0.0	0	0		0	0	0.0	0	0
SEASO	N TOTALS	0	0	0.0	0	0		0	0	0.0	0	0

ANTONIO BROWN...BY THE HALF

			FI	RST HAI	LF		SE	COND	HALF		
Date	Opponent	Rec	Yds	Avg	Lg	TD	Rec	Yds	Avg	Lg	TD
9/10	at New England	5	64	12.8	37	0	4	69	17.3	33	1
9/20	SAN FRANCISCO	5	128	25.6	59	0	4	67	16.8	56	1
9/27	at St. Louis	9	86	9.6	19	0	2	22	11.0	14	0
10/1	BALTIMORE	4	25	6.3	16	0	1	17	17.0	17	0
10/12	at San Diego	2	41	20.5	39	0	1	4	4.0	4	0
10/18	ARIZONA	1	-2	-2.0	-2	0	2	26	13.0	23	0
10/25	at Kansas City	2	42	21.0	21	0	4	82	20.5	41	0
11/1	CINCINNATI	4	28	7.0	15	1	2	19	9.5	17	0
11/8	OAKLAND	10	180	18.0	59	0	7	104	14.9	57	0
11/15	CLEVELAND	9	83	9.2	20	1	1	56	56.0	56t	1
11/29	at Seattle	2	17	8.5	15	0	4	34	8.5	11	0
12/6	INDIANAPOLIS	5	58	11.6	26	1	3	60	20.0	48	1
12/13	at Cincinnati	5	60	12.0	19	0	2	27	13.5	26	0
12/20	DENVER	7	79	11.3	17	0	9	110	12.2	23t	2
12/27	at Baltimore	3	35	11.7	27	0	4	26	6.5	18	0
1/3	at Cleveland	10	150	15.0	27	1	3	37	12.3	17	0
SEASO	N TOTALS	83	1,074	12.9	59	4	53	760	14.3	57	6

RUSHING

			FI	RST HA	LF		SI	COND	HALF		
Date	Opponent	Att	Yds	Avg	Lg	TD	Att	Yds	Avg	Lg	TD
9/10	at New England	0	0	0.0	Ö	0	0	0	0.0	Ö	0
9/20	SAN FRANCISCO	0	0	0.0	0	0	0	0	0.0	0	0
9/27	at St. Louis	0	0	0.0	0	0	0	0	0.0	0	0
10/1	BALTIMORE	0	0	0.0	0	0	0	0	0.0	0	0
10/12	at San Diego	0	0	0.0	0	0	0	0	0.0	0	0
10/18	ARIZONA	0	0	0.0	0	0	0	0	0.0	0	0
10/25	at Kansas City	1	6	6.0	6	0	0	0	0.0	0	0
11/1	CINCINNATI	0	0	0.0	0	0	0	0	0.0	0	0
11/8	OAKLAND	1	16	16.0	16	0	1	6	6.0	6	0
11/15	CLEVELAND	0	0	0.0	0	0	0	0	0.0	0	0
11/29	at Seattle	0	0	0.0	0	0	0	0	0.0	0	0
12/6	INDIANAPOLIS	0	0	0.0	0	0	0	0	0.0	0	0
12/13	at Cincinnati	0	0	0.0	0	0	0	0	0.0	0	0
12/20	DENVER	0	0	0.0	0	0	0	0	0.0	0	0
12/27	at Baltimore	0	0	0.0	0	0	0	0	0.0	0	0
1/3	at Cleveland	0	0	0.0	0	0	0	0	0.0	0	0
SEASO	N TOTALS	2	22	11.0	16	0	1	6	6.0	6	0

MARKUS WHEATON...BY THE HALF

			FI	RST HAI	LF		5	ECOND	HALF		
Date	Opponent	Rec	Yds	Avg	Lg	TD	Rec	Yds	Avg	Lg	TD
9/10	at New England	0	0	0.0	Ō	0	3	55	18.3	26	0
9/20	SAN FRANCISCO	1	19	19.0	19	0	1	48	48.0	48	0
9/27	at St. Louis	1	12	12.0	12	0	1	4	4.0	4	0
10/1	BALTIMORE	1	18	18.0	18	0	0	0	0.0	0	0
10/12	at San Diego	0	0	0.0	0	0	1	72	72.0	72t	1
10/18	ARIZONA	0	0	0.0	0	0	1	8	8.0	8	0
10/25	at Kansas City	1	5	5.0	5	0	1	11	11.0	11	0
11/1	CINCINNATI	1	5	5.0	5	0	0	0	0.0	0	0
11/8	OAKLAND	1	-2	-2.0	-2	0	0	0	0.0	0	0
11/15	CLEVELAND	2	18	9.0	11	0	0	0	0.0	0	0
11/29	at Seattle	5	103	20.6	41	0	4	98	24.5	69t	1
12/6	INDIANAPOLIS	3	50	16.7	27	1	0	0	0.0	0	0
12/13	at Cincinnati	2	35	17.5	31	0	2	30	15.0	16	0
12/20	DENVER	2	26	13.0	14	0	4	36	9.0	13	1
12/27	at Baltimore	0	0	0.0	0	0	3	41	13.7	19	0
1/3	at Cleveland	2	49	24.5	40	0	1	8	8.0	8t	1
SEASO	EASON TOTALS		338	15.4	41	1	22	411	18.7	72t*	4

MARTAVIS BRYANT...BY THE HALF

			FI	rst hai	LF			SECOND	HALF		
Date	Opponent	Rec	Yds	Avg	Lg	TD	Red	Yds	Avg	Lg	TD
9/10	at New England					RESI	ERVE/SUSPENDED				
9/20	SAN FRANCISCO					RESI	ERVE/SUSPENDED				
9/27	at St. Louis					RESI	ERVE/SUSPENDED				
10/1	BALTIMORE					RESI	ERVE/SUSPENDED				
10/12	at San Diego				N	OT ACTIVA	ATED TO 53-MAN RO	STER			
10/18	ARIZONA	2	8	4.0	7	0	4	129	32.3	88t	2
10/25	at Kansas City	1	19	19.0	19	0	2	26	13.0	19t	1
11/1	CINCINNATI	1	10	10.0	10	0	3	39	13.0	21	0
11/8	OAKLAND	0	0	0.0	0	0	3	31	10.3	15	1
11/15	CLEVELAND	4	145	36.3	64	1	2	33	16.5	28	0
11/29	at Seattle	3	18	6.0	9	0	2	2 51	25.5	40	0
12/6	INDIANAPOLIS	2	33	16.5	26	0	2	81	40.5	68t	1
12/13	at Cincinnati	4	35	8.8	18	0	3	3 14	4.7	9	0
12/20	DENVER	5	57	11.4	15	0	Į	30	6.0	10	0
12/27	at Baltimore	0	0	0.0	0	0	1	6	6.0	6	0
1/3	at Cleveland	1	0	0.0	0	0	(0	0.0	0	0
SEASO	N TOTALS	1	27	440	16.3	88t	5				

RUSHING

			FI	RST HA	LF			SECOND	HALF		
Date	Opponent	Att	Yds	Avg	Lg	TD	At	t Yds	Avg	Lg	TD
9/10	at New England					RES	ERVE/SUSPENDED				
9/20	SAN FRANCISCO					RES	ERVE/SUSPENDED				
9/27	at St. Louis					RES	ERVE/SUSPENDED				
10/1	BALTIMORE					RES	ERVE/SUSPENDED				
10/12	at San Diego				NO	T ACTIVA	TED TO 53-MAN ROS	TER			
10/18	ARIZONA	0	0	0.0	0	0	1	8	8.0	8	0
10/25	at Kansas City	0	0	0.0	0	0	1	13	13.0	13	0
11/1	CINCINNATI	0	0	0.0	0	0	() 0	0.0	0	0
11/8	OAKLAND	0	0	0.0	0	0	(0	0.0	0	0
11/15	CLEVELAND	0	0	0.0	0	0	(0	0.0	0	0
11/29	at Seattle	1	11	11.0	11t	1	(0	0.0	0	0
12/6	INDIANAPOLIS	0	0	0.0	0	0	() 0	0.0	0	0
12/13	at Cincinnati	0	0	0.0	0	0	1	1	1.0	1	0
12/20	DENVER	0	0	0.0	0	0	() 0	0.0	0	0
12/27	at Baltimore	1	4	4.0	4	0	() 0	0.0	0	0
1/3	at Cleveland	0	0 15	0.0 7.5	0 11t	0	(0	0.0	0	0
SEASO	N TOTALS	;	3 22	7.3	13	0					

DARRIUS HEYWARD-BEY...BY THE HALF

			FI	RST HAI	LF		SI	COND	HALF		
Date	Opponent	Rec	Yds	Avg	Lg	TD	Rec	Yds	Avg	Lg	TD
9/10	at New England	2	47	23.5	43	0	2	11	5.5	9	0
9/20	SAN FRANCISCO	4	77	19.3	41	1	0	0	0.0	0	0
9/27	at St. Louis	1	6	6.0	6	0	2	13	6.5	7	0
10/1	BALTIMORE	1	11	11.0	11	0	3	20	6.7	12	1
10/12	at San Diego	0	0	0.0	0	0	2	24	12.0	15	0
10/18	ARIZONA	0	0	0.0	0	0	0	0	0.0	0	0
10/25	at Kansas City	0	0	0.0	0	0	0	0	0.0	0	0
11/1	CINCINNATI	0	0	0.0	0	0	0	0	0.0	0	0
11/8	OAKLAND	0	0	0.0	0	0	0	0	0.0	0	0
11/15	CLEVELAND	0	0	0.0	0	0	0	0	0.0	0	0
11/29	at Seattle	0	0	0.0	0	0	0	0	0.0	0	0
12/6	INDIANAPOLIS	1	21	21.0	21	0	0	0	0.0	0	0
12/13	at Cincinnati	0	0	0.0	0	0	0	0	0.0	0	0
12/20	DENVER	0	0	0.0	0	0	0	0	0.0	0	0
12/27	at Baltimore	0	0	0.0	0	0	1	10	10.0	10	0
1/3	at Cleveland	1	8	8.0	8	0	1	66	66.0	66	0
SEASO	N TOTALS	10	170	17.0	43	1	11	144	13.1	66	1

SAMMIE COATES...BY THE HALF

			FI	RST HAI	LF			SE	ECOND	HALF		
Date	Opponent	Rec	Yds	Avg	Lg	TD		Rec	Yds	Avg	Lg	TD
9/10	at New England						INACTIVE					
9/20	SAN FRANCISCO						INACTIVE					
9/27	at St. Louis	0	0	0.0	0	0		0	0	0.0	0	0
10/1	BALTIMORE	1	11	11.0	11	0		0	0	0.0	0	0
10/12	at San Diego	0	0	0.0	0	0		0	0	0.0	0	0
10/18	ARIZONA	0	0	0.0	0	0		0	0	0.0	0	0
10/25	at Kansas City	0	0	0.0	0	0		0	0	0.0	0	0
11/1	CINCINNATI						DID NOT PLAY					
11/8	OAKLAND	0	0	0.0	0	0		0	0	0.0	0	0
11/15	CLEVELAND	0	0	0.0	0	0		0	0	0.0	0	0
11/29	at Seattle						INACTIVE					
12/6	INDIANAPOLIS						INACTIVE					
12/13	at Cincinnati						INACTIVE					
12/20	DENVER						INACTIVE					
12/27	at Baltimore						INACTIVE					
1/3	at Cleveland						INACTIVE					
SEASO	N TOTALS	1	11	11.0	11	0		0	0	0.0	0	0

TYLER MURPHY...BY THE HALF

			FI	rst hai	_F			SE	COND	HALF		
Date	Opponent	Rec	Yds	Avg	Lg	TD		Rec	Yds	Avg	Lg	TD
9/10	at New England	0	0	0.0	Ō	0		1	16	16.0	16	0
9/20	SAN FRANCISCO	0	0	0.0	0	0		0	0	0.0	0	0
9/27	at St. Louis						PRACTICE SQUAD					
10/1	BALTIMORE						PRACTICE SQUAD					
10/12	at San Diego						PRACTICE SQUAD					
10/18	ARIZONA						PRACTICE SQUAD					
10/25	at Kansas City						DID NOT PLAY					
11/1	CINCINNATI						INACTIVE					
11/8	OAKLAND						PRACTICE SQUAD					
11/15	CLEVELAND						PRACTICE SQUAD					
11/29	at Seattle						PRACTICE SQUAD					
12/6	INDIANAPOLIS						PRACTICE SQUAD					
12/13	at Cincinnati						PRACTICE SQUAD					
12/20	DENVER						PRACTICE SQUAD					
12/27	at Baltimore						PRACTICE SQUAD					
1/3	at Cleveland						PRACTICE SQUAD					
SEASO	SEASON TOTALS		0	0.0	0	0		1	16	16.0	16	0

HEATH MILLER...BY THE HALF

			FI	RST HAI	LF			SE	ECOND	HALF		
Date	Opponent	Rec	Yds	Avg	Lg	TD		Rec	Yds	Avg	Lg	TD
9/10	at New England	4	50	12.5	17	0		4	34	8.5	18	0
9/20	SAN FRANCISCO	2	15	7.5	13	1		0	0	0.0	0	0
9/27	at St. Louis	2	17	8.5	9	0		0	0	0.0	0	0
10/1	BALTIMORE	0	0	0.0	0	0		1	1	1.0	1	0
10/12	at San Diego	1	26	26.0	26	0		2	20	10.0	16	0
10/18	ARIZONA	0	0	0.0	0	0		1	5	5.0	5	0
10/25	at Kansas City	0	0	0.0	0	0		0	0	0.0	0	0
11/1	CINCINNATI	4	31	7.8	12	0		6	74	12.3	25	0
11/8	OAKLAND	2	27	13.5	22	0		1	5	5.0	5	0
11/15	CLEVELAND	3	36	12.0	27	0		1	4	4.0	4	0
11/29	at Seattle	5	45	9.0	17	0		0	0	0.0	0	0
12/6	INDIANAPOLIS						INACTIVE					
12/13	at Cincinnati	8	54	6.8	13	0		2	12	6.0	9	0
12/20	DENVER	2	10	5.0	5	0		1	2	2.0	2	0
12/27	at Baltimore	1	11	11.0	11	0		4	38	9.5	20	0
1/3	at Cleveland	2	7	3.5	5	1		1	11	11.0	11	0
SEASO	SEASON TOTALS		329	9.1	27	2		24	206	8.6	25	0

MATT SPAETH...BY THE HALF

			FI	RST HAL	_F			SE	COND	HALF		
Date	Opponent	Rec	Yds	Avg	Lg	TD		Rec	Yds	Avg	Lg	TD
9/10	at New England	0	0	0.0	Ō	0		0	0	0.0	Ō	0
9/20	SAN FRANCISCO	0	0	0.0	0	0		0	0	0.0	0	0
9/27	at St. Louis	0	0	0.0	0	0		0	0	0.0	0	0
10/1	BALTIMORE						INACTIVE					
10/12	at San Diego	0	0	0.0	0	0		0	0	0.0	0	0
10/18	ARIZONA	0	0	0.0	0	0		0	0	0.0	0	0
10/25	at Kansas City	0	0	0.0	0	0		0	0	0.0	0	0
11/1	CINCINNATI	0	0	0.0	0	0		1	4	4.0	4	0
11/8	OAKLAND						INACTIVE					
11/15	CLEVELAND						INACTIVE					
11/29	at Seattle	0	0	0.0	0	0		1	6	6.0	6	0
12/6	INDIANAPOLIS	0	0	0.0	0	0		0	0	0.0	0	0
12/13	at Cincinnati	0	0	0.0	0	0		0	0	0.0	0	0
12/20	DENVER	0	0	0.0	0	0		0	0	0.0	0	0
12/27	at Baltimore	0	0	0.0	0	0		0	0	0.0	0	0
1/3	at Cleveland	0	0	0.0	0	0		0	0	0.0	0	0
SEASO	N TOTALS	0	0	0.0	0	0		2	10	5.0	6	0

JESSE JAMES...BY THE HALF

			FI	RST HAI	LF			SE	COND	HALF		
9/10 9/20 9/27 10/1 10/12 10/18 10/25	Opponent at New England SAN FRANCISCO at St. Louis BALTIMORE at San Diego ARIZONA at Kansas City	Rec	Yds	Avg	Lg	TD	INACTIVE INACTIVE INACTIVE INACTIVE INACTIVE INACTIVE INACTIVE	Rec	Yds	Avg	Lg	TD
11/1 11/8	CINCINNATI OAKLAND	1	9	9.0	9	0	INACTIVE	1	4	4.0	4t	1
11/15	CLEVELAND	1	2	2.0	2	0		0	0	0.0	0	0
11/29	at Seattle	0	0	0.0	0	0		1	8	8.0	8	0
12/6	INDIANAPOLIS	3	30	1.0	20	0		0	0	0.0	0	0
12/13	at Cincinnati	0	0	0.0	0	0		0	0	0.0	0	0
12/20	DENVER	0	0	0.0	0	0		0	0	0.0	0	0
12/27	at Baltimore	1	3	3.0	3	0		0	0	0.0	0	0
1/3	at Cleveland	0	0	0.0	0	0		0	0	0.0	0	0
SEASO	N TOTALS	6	44	7.3	20	0		2	12	6.0	8	1

BEN ROETHLISBERGER...BY THE HALF

	HALF								
Date	Opponent	Att	Cmp	Pct	Yds	TD	Int	Lg	Rtg
9/10	at New England	17	12	70.6	166	0	0	43	101.6
9/20	SAN FRANCISCO	19	14	73.7	252	2	0	59	150.7
9/27	at St. Louis	19	16	84.2	160	0	1	20	79.8
10/1	BALTIMORE				IN A	CTIVE			
10/12	at San Diego				IN A	CTIVE			
10/18	ARIZONA					CTIVE			
10/25	at Kansas City					CTIVE			
11/1	CINCINNATI	21	13	61.9	98	1	0	15	89.0
11/8	OAKLAND	26	15	57.7	247	0	0	59	89.7
11/15	CLEVELAND	23	18	78.3	286	2	0	64	147.5
11/29	at Seattle	28	19	67.9	206	0	0	41	89.3
12/6	INDIANAPOLIS	27	18	66.7	219	2	0	27	116.1
12/13	at Cincinnati	27	20	74.1	190	0	0	31	93.1
12/20	DENVER	28	19	67.9	194	0	1	19	72.6
12/27	at Baltimore	12	7	58.3	66	0	1	27	38.9
1/3	at Cleveland	24	18	75.0	227	2	1	40	114.4
SEASO	N TOTALS	271	189	69.7	2,311	9	4	64	100.7
SECON	ID HALF								
Date	Opponent	Att	Cmp	Pct	Yds	TD	Int	Lg	Rtg
9/10	at New England	21	14	66.7	405				
9/20				00.7	185	1	1	33	90.4
	SAN FRANCISCO	8	7	87.5	185	1 1	1 0	33 56	90.4 158.3
9/27	at St. Louis	8 5				-	-		
9/27 10/1			7	87.5	117 32	1	0	56	158.3
10/1 10/12	at St. Louis BALTIMORE at San Diego		7	87.5	117 32 INA INA	0 ACTIVE	0	56	158.3
10/1 10/12 10/18	at St. Louis BALTIMORE at San Diego ARIZONA		7	87.5	117 32 INA INA INA	1 0 ACTIVE ACTIVE	0	56	158.3
10/1 10/12 10/18 10/25	at St. Louis BALTIMORE at San Diego ARIZONA at Kansas City	5	7 4	87.5 80.0	117 32 INA INA INA INA	1 0 ACTIVE ACTIVE ACTIVE	0	56 14	158.3 93.3
10/1 10/12 10/18 10/25 11/1	at St. Louis BALTIMORE at San Diego ARIZONA at Kansas City CINCINNATI	5 24	7 4	87.5 80.0	117 32 INA INA INA 104	ACTIVE ACTIVE ACTIVE ACTIVE	0 0 3	56 14 25	158.3 93.3
10/1 10/12 10/18 10/25 11/1 11/8	at St. Louis BALTIMORE at San Diego ARIZONA at Kansas City CINCINNATI OAKLAND	24 18	7 4 15 9	87.5 80.0 62.5 50.0	117 32 INA INA INA 164 87	ACTIVE ACTIVE ACTIVE ACTIVE 0 2	0 0 3 1	56 14 25 22	158.3 93.3 43.1 77.8
10/1 10/12 10/18 10/25 11/1 11/8 11/15	at St. Louis BALTIMORE at San Diego ARIZONA at Kansas City CINCINNATI OAKLAND CLEVELAND	24 18 10	15 9 4	87.5 80.0 62.5 50.0 40.0	117 32 INA INA INA INA 164 87 93	ACTIVE ACTIVE ACTIVE ACTIVE 0 2	0 0 3 1	56 14 25 22 56t	158.3 93.3 43.1 77.8 67.9
10/1 10/12 10/18 10/25 11/1 11/8 11/15 11/29	at St. Louis BALTIMORE at San Diego ARIZONA at Kansas City CINCINNATI OAKLAND CLEVELAND at Seattle	24 18 10 27	15 9 4	87.5 80.0 62.5 50.0 40.0 63.0	117 32 INA INA INA 164 87 93 250	1 0 ACTIVE ACTIVE ACTIVE 0 2 1	0 0 3 1 1 2	25 22 56t 69t	158.3 93.3 43.1 77.8 67.9 74.6
10/1 10/12 10/18 10/25 11/1 11/8 11/15 11/29 12/6	at St. Louis BALTIMORE at San Diego ARIZONA at Kansas City CINCINNATI OAKLAND CLEVELAND at Seattle INDIANAPOLIS	24 18 10 27 12	15 9 4 17 6	87.5 80.0 62.5 50.0 40.0 63.0 50.0	117 32 INA INA INA 164 87 93 250 145	1 0 ACTIVE ACTIVE ACTIVE 0 2 1 1 2	3 1 1 2 0	25 22 56t 69t 68t	43.1 77.8 67.9 74.6 133.7
10/1 10/12 10/18 10/25 11/1 11/8 11/15 11/29 12/6 12/13	at St. Louis BALTIMORE at San Diego ARIZONA at Kansas City CINCINNATI OAKLAND CLEVELAND at Seattle INDIANAPOLIS at Cincinnati	24 18 10 27 12	15 9 4 17 6	62.5 50.0 40.0 63.0 50.0 83.3	117 32 INA INA INA 164 87 93 250 145 92	ACTIVE ACTIVE ACTIVE ACTIVE ACTIVE 0 2 1 1 2 0	3 1 1 2 0	25 22 56t 69t 68t 26	43.1 77.8 67.9 74.6 133.7 63.9
10/1 10/12 10/18 10/25 11/1 11/8 11/15 11/29 12/6 12/13 12/20	at St. Louis BALTIMORE at San Diego ARIZONA at Kansas City CINCINNATI OAKLAND CLEVELAND at Seattle INDIANAPOLIS at Cincinnati DENVER	24 18 10 27 12 12 27	15 9 4 17 6 10 21	62.5 50.0 40.0 63.0 50.0 83.3 77.8	117 32 INA INA INA 164 87 93 250 145 92 186	ACTIVE ACTIVE ACTIVE ACTIVE 0 2 1 1 2 0 3	3 1 1 2 0	25 22 56t 69t 68t 26 23t	43.1 77.8 67.9 74.6 133.7 63.9 117.0
10/1 10/12 10/18 10/25 11/1 11/8 11/15 11/29 12/6 12/13 12/20 12/27	at St. Louis BALTIMORE at San Diego ARIZONA at Kansas City CINCINNATI OAKLAND CLEVELAND at Seattle INDIANAPOLIS at Cincinnati DENVER at Baltimore	24 18 10 27 12 12 27 22	15 9 4 17 6 10 21	62.5 50.0 40.0 63.0 50.0 83.3 77.8 77.3	117 32 INA INA INA 164 87 93 250 145 92 186 154	ACTIVE ACTIVE ACTIVE ACTIVE 0 2 1 1 2 0 3	3 1 1 2 0 1 1	25 22 56t 69t 68t 26 23t 22	158.3 93.3 43.1 77.8 67.9 74.6 133.7 63.9 117.0 76.7
10/1 10/12 10/18 10/25 11/1 11/8 11/15 11/29 12/6 12/13 12/20 12/27	at St. Louis BALTIMORE at San Diego ARIZONA at Kansas City CINCINNATI OAKLAND CLEVELAND at Seattle INDIANAPOLIS at Cincinnati DENVER	24 18 10 27 12 12 27	15 9 4 17 6 10 21	62.5 50.0 40.0 63.0 50.0 83.3 77.8	117 32 INA INA INA 164 87 93 250 145 92 186	ACTIVE ACTIVE ACTIVE ACTIVE 0 2 1 1 2 0 3	3 1 1 2 0	25 22 56t 69t 68t 26 23t	43.1 77.8 67.9 74.6 133.7 63.9 117.0

RUSHING

			FI	RST HAL	_F			SE	COND	HALF		
Date	Opponent	Att	Yds	Avg	Lg	TD		Att	Yds	Avg	Lg	TD
9/10	at New England	0	0	0.0	0	0		0	0	0.0	0	0
9/20	SAN FRANCISCO	1	-1	-1.0	-1	0		0	0	0.0	0	0
9/27	at St. Louis	0	0	0.0	0	0		0	0	0.0	0	0
10/1	BALTIMORE						INACTIVE					
10/12	at San Diego						INACTIVE					
10/18	ARIZONA						INACTIVE					
10/25	at Kansas City						INACTIVE					
11/1	CINCINNATI	0	0	0.0	0	0		0	0	0.0	0	0
11/8	OAKLAND	0	0	0.0	0	0		0	0	0.0	0	0
11/15	CLEVELAND	0	0	0.0	0	0		2	-2	-1.0	-1	0
11/29	at Seattle	3	3	1.0	2	0		2	15	7.5	8	0
12/6	INDIANAPOLIS	0	0	0.0	0	0		1	13	13.0	13	0
12/13	at Cincinnati	1	6	6.0	6	0		0	0	0.0	0	0
12/20	DENVER	0	0	0.0	0	0		3	-3	-1.0	-1	0
12/27	at Baltimore	0	0	0.0	0	0		0	0	0.0	0	0
1/3	at Cleveland	0	0	0.0	0	0		2	-2	-1.0	-1	0
SEASO	N TOTALS	5	8	1.6	6	0		10	21	2.1	13	0

MIKE VICK...BY THE HALF

FIRST	HALF								
Date 9/10	Opponent at New England	Att	Cmp	Pct	Yds	TD OT PLAY	Int	Lg	Rtg
9/20	SAN FRANCISCO	0	0	0.0	0	0	0	0	0.0
9/27	at St. Louis	0	0	0.0	0	0	0	0	0.0
10/1	BALTIMORE	13	11	84.6	75	0	0	18	90.7
10/12	at San Diego	13	7	53.8	83	0	1	39	41.5
10/18 10/25	ARIZONA at Kansas City	7	3	42.9	6 IN A	.CTIVE	0	7	50.3
11/1	CINCINNATI					CTIVE			
11/8	OAKLAND					CTIVE			
11/15	CLEVELAND				INA	CTIVE			
11/29	at Seattle					CTIVE			
12/6	INDIANAPOLIS					CTIVE			
12/13 12/20	at Cincinnati DENVER					CTIVE			
12/20	at Baltimore					CTIVE			
1/3	at Cleveland					CTIVE			
SEASO	NTOTALS	33	21	63.6	164	0	1	39	63.2
SECON	ID HALF								
Date	Opponent	Att	Стр	Pct	Yds	TD	Int	Lg	Rtg
Date 9/10	Opponent at New England				DID N	OT PLAY	,	·	
Date 9/10 9/20	Opponent at New England SAN FRANCISCO	0	0	0.0	DID N	OT PLAY	0	0	0.0
Date 9/10 9/20 9/27	Opponent at New England SAN FRANCISCO at St. Louis	0	0 5	0.0 83.3	DID N 0 38	OT PLAY	0	0 20	0.0 93.1
Date 9/10 9/20	Opponent at New England SAN FRANCISCO	0	0	0.0	DID N	OT PLAY 0 0	0	0	0.0
9/10 9/20 9/27 10/1 10/12 10/18	Opponent at New England SAN FRANCISCO at St. Louis BALTIMORE at San Diego ARIZONA	0 6 13	0 5 8	0.0 83.3 61.5	DID N 0 38 49 120 0	0 0 0 1 1 0 0 0 0 0 0 0 0 0 0 0 0 0 0 0	0 0 0	0 20 17	0.0 93.1 94.7
9/10 9/20 9/27 10/1 10/12 10/18 10/25	Opponent at New England SAN FRANCISCO at St. Louis BALTIMORE at San Diego ARIZONA at Kansas City	0 6 13 13	0 5 8 6	0.0 83.3 61.5 46.2	DID N 0 38 49 120 0	0 0 0 1 1 0 .CTIVE	0 0 0 0	0 20 17 72t	0.0 93.1 94.7 104.6
9/10 9/20 9/27 10/1 10/12 10/18 10/25 11/1	Opponent at New England SAN FRANCISCO at St. Louis BALTIMORE at San Diego ARIZONA at Kansas City CINCINNATI	0 6 13 13	0 5 8 6	0.0 83.3 61.5 46.2	DID N 0 38 49 120 0 INA INA	OT PLAY 0 0 1 1 0 CTIVE	0 0 0 0	0 20 17 72t	0.0 93.1 94.7 104.6
Date 9/10 9/20 9/27 10/1 10/12 10/18 10/25 11/1 11/8	Opponent at New England SAN FRANCISCO at St. Louis BALTIMORE at San Diego ARIZONA at Kansas City CINCINNATI OAKLAND	0 6 13 13	0 5 8 6	0.0 83.3 61.5 46.2	DID N 0 38 49 120 0 INA INA	OT PLAY 0 0 1 1 0 CTIVE CTIVE	0 0 0 0	0 20 17 72t	0.0 93.1 94.7 104.6
Date 9/10 9/20 9/27 10/1 10/12 10/18 10/25 11/1 11/8 11/15	Opponent at New England SAN FRANCISCO at St. Louis BALTIMORE at San Diego ARIZONA at Kansas City CINCINNATI OAKLAND CLEVELAND	0 6 13 13	0 5 8 6	0.0 83.3 61.5 46.2	DID N 0 38 49 120 0 INA INA	OT PLAY 0 1 1 0 CTIVE CTIVE CTIVE	0 0 0 0	0 20 17 72t	0.0 93.1 94.7 104.6
Date 9/10 9/20 9/27 10/1 10/12 10/18 10/25 11/1 11/8	Opponent at New England SAN FRANCISCO at St. Louis BALTIMORE at San Diego ARIZONA at Kansas City CINCINNATI OAKLAND	0 6 13 13	0 5 8 6	0.0 83.3 61.5 46.2	DID N 0 38 49 120 0 INA INA INA	OT PLAY 0 0 1 1 0 CTIVE CTIVE	0 0 0 0	0 20 17 72t	0.0 93.1 94.7 104.6
9/10 9/20 9/27 10/1 10/12 10/18 10/25 11/1 11/8 11/15 11/29 12/6 12/13	Opponent at New England SAN FRANCISCO at St. Louis BALTIMORE at San Diego ARIZONA at Kansas City CINCINNATI OAKLAND CLEVELAND at Seattle INDIANAPOLIS at Cincinnati	0 6 13 13	0 5 8 6	0.0 83.3 61.5 46.2	DID N 0 38 49 120 0 INA INA INA INA	OT PLAY 0 0 1 1 0 CTIVE CTIVE CTIVE CTIVE CTIVE CTIVE CTIVE CTIVE CTIVE CTIVE CTIVE	0 0 0 0	0 20 17 72t	0.0 93.1 94.7 104.6
9/10 9/20 9/27 10/1 10/12 10/18 10/25 11/1 11/8 11/15 11/29 12/6 12/13 12/20	Opponent at New England SAN FRANCISCO at St. Louis BALTIMORE at San Diego ARIZONA at Kansas City CINCINNATI OAKLAND CLEVELAND at Seattle INDIANAPOLIS at Cincinnati DENVER	0 6 13 13	0 5 8 6	0.0 83.3 61.5 46.2	DID N 0 38 49 120 0 INA INA INA INA INA	OT PLAY 0 0 1 1 0 CTIVE CTIVE CTIVE CTIVE CTIVE CTIVE CTIVE CTIVE CTIVE CTIVE CTIVE CTIVE CTIVE CTIVE	0 0 0 0	0 20 17 72t	0.0 93.1 94.7 104.6
9/10 9/20 9/27 10/1 10/12 10/18 10/25 11/1 11/8 11/15 11/29 12/6 12/13 12/20 12/27	Opponent at New England SAN FRANCISCO at St. Louis BALTIMORE at San Diego ARIZONA at Kansas City CINCINNATI OAKLAND CLEVELAND at Seattle INDIANAPOLIS at Cincinnati DENVER at Baltimore	0 6 13 13	0 5 8 6	0.0 83.3 61.5 46.2	DID N 0 38 49 120 0 INA INA INA INA INA	OT PLAY 0 0 1 1 0 CTIVE CTIVE CTIVE CTIVE CTIVE CTIVE CTIVE CTIVE CTIVE CTIVE CTIVE CTIVE CTIVE CTIVE CTIVE CTIVE CTIVE CTIVE CTIVE	0 0 0 0	0 20 17 72t	0.0 93.1 94.7 104.6
9/10 9/20 9/27 10/1 10/12 10/18 10/25 11/1 11/8 11/15 11/29 12/6 12/13 12/20 12/27 1/3	Opponent at New England SAN FRANCISCO at St. Louis BALTIMORE at San Diego ARIZONA at Kansas City CINCINNATI OAKLAND CLEVELAND at Seattle INDIANAPOLIS at Cincinnati DENVER	0 6 13 13	0 5 8 6	0.0 83.3 61.5 46.2	DID N 0 38 49 120 0 INA INA INA INA INA	OT PLAY 0 0 1 1 0 CTIVE CTIVE CTIVE CTIVE CTIVE CTIVE CTIVE CTIVE CTIVE CTIVE CTIVE CTIVE CTIVE CTIVE	0 0 0 0	0 20 17 72t	0.0 93.1 94.7 104.6

RUSHING

			FI	RST HAI	LF			SE	COND	HALF		
Date	Opponent	Att	Yds	Avg	Lg	TD		Att	Yds	Avg	Lg	TD
9/10	at New England			_	_		DID NOT PLAY			_	_	
9/20	SAN FRANCISCO	0	0	0.0	0	0		3	-3	-1.0	-1	0
9/27	at St. Louis	0	0	0.0	0	0		2	-2	-1.0	-1	0
10/1	BALTIMORE	4	21	5.3	10	0		5	12	2.4	9	0
10/12	at San Diego	0	0	0.0	0	0		1	24	24.0	24	0
10/18	ARIZONA	3	30	10.0	12	0		2	17	8.5	10	0
10/25	at Kansas City						INACTIVE					
11/1	CINCINNATI						INACTIVE					
11/8	OAKLAND						INACTIVE					
11/15	CLEVELAND						INACTIVE					
11/29	at Seattle						INACTIVE					
12/6	INDIANAPOLIS						INACTIVE					
12/13	at Cincinnati						INACTIVE					
12/20	DENVER						INACTIVE					
12/27	at Baltimore						INACTIVE					
1/3	at Cleveland						INACTIVE					
SEASON	I TOTALS	7	51	7.3	12	0		13	48	3.7	24	0

LANDRY JONES...BY THE HALF

FIRST HALF												
Date Opponent 9/10 at New England	Att	Cmp	Pct	Yds	TD ACTIVE	Int	Lg	Rtg				
9/20 SAN FRANCISCO				IN.	ACTIVE							
9/27 at St. Louis 10/1 BALTIMORE					ACTIVE NOT PLAY	,						
10/12 at San Diego					NOT PLAY	,						
10/18 ARIZONA 10/25 at Kansas City	0 12	0 5	0.0 41.7	0 73	0	0 1	0 21	0.0 27.4				
10/25 at Kansas City 11/1 CINCINNATI	12	5	41.7		NOT PLAY	•	21	21.4				
11/8 OAKLAND	0	0	0.0	0	0	0	0	0.0				
11/15 CLEVELAND 11/29 at Seattle	4 1	3 0	75.0 0.0	23 0	0	0 1	10 0	88.5 0.0				
12/6 INDIANAPOLIS	0	0	0.0	0	0	0	0	0.0				
12/13 at Cincinnati 12/20 DENVER	0	0	0.0	0 0	0 NOT PLAY	, 0	0	0.0				
12/27 at Baltimore					NOT PLAT							
1/3 at Cleveland	47	•	47.4		NOT PLAY		24	25.0				
SEASON TOTALS	17	8	47.1	96	0	2	21	25.2				
SECOND HALF		_										
Date Opponent 9/10 at New England	Att	Cmp	Pct	Yds IN/	TD ACTIVE	Int	Lg	Rtg				
9/20 SAN FRANCISCO					ACTIVE							
9/27 at St. Louis 10/1 BALTIMORE					ACTIVE NOT PLAY	,						
10/12 at San Diego					NOT PLAY							
10/18 ARIZONA 10/25 at Kansas City	12 17	8 11	66.7 64.7	168 136	2 1	0 1	88t 41	149.3				
10/25 at Kansas City 11/1 CINCINNATI	17	11	04.7		NOT PLAY		41	84.4				
11/8 OAKLAND	6	4	66.7	79	0	0	57	109.7				
11/15 CLEVELAND 11/29 at Seattle	0 3	0 1	0.0 33.3	0 34	0	0 1	0 34	0.0 37.5				
12/6 INDIANAPOLIS	0	0	0.0	0	0	0	0	0.0				
12/13 at Cincinnati 12/20 DENVER	0	0	0.0	0 0	0 NOT PLAY	, 0	0	0.0				
12/27 at Baltimore					NOT PLAY							
1/3 at Cleveland SEASON TOTALS	38	24	63.2	DID 417	NOT PLAY 3	2	88t	104.8				
SEASON TOTALS	30	24	03.2				001	104.0				
					RUSHING	}						
Date Opponent	Att	Yds	Avg	Lg	TD			Att	Yds	Avg	Lg	TD
9/10 at New England 9/20 SAN FRANCISCO							ACTIVE ACTIVE					
9/27 at St. Louis						IN	ACTIVE					
10/1 BALTIMORE 10/12 at San Diego							IOT PLA IOT PLA					
10/12 at San Diego	0	0	0.0	0	0	יו טוט וי	IOITLA	1	-1	-1.0	-1	0
10/25 at Kansas City	1	-2	-2.0	-2	0	DID A	IOT DLA	0	0	0.0	0	0
11/1 CINCINNATI 11/8 OAKLAND	0	0	0.0	0	0	א טוט א	IOT PLA	Y 0	0	0.0	0	0
11/15 CLEVELAND	0	0	0.0	0	0			0	0	0.0	0	0
11/29 at Seattle 12/6 INDIANAPOLIS	0 0	0	0.0 0.0	0 0	0 0			0 1	0 -1	0.0 -1.0	0 -1	0
12/13 at Cincinnati	0	0	0.0	0	0			2	-1 -1	-0.5	0	0
12/20 DENVER							IOT PLA					
12/27 at Baltimore 1/3 at Cleveland							IOT PLA					
SEASON TOTALS	1	-2	-2.0	-2	0			4	-3	-0.8	0	0

QB BEN ROETHLISBERGER

ROETHLISBERGER'S CAREER 300-YARD PASSING GAMES (48)

REGULA	R SEASON - 45 (2	4-20	as a starter)				.,	00 0,	20 (10)	
Date	Opponent	Att	Cmp	Yds	Pct	TD	Int	Lg	Rtg	Result
12/18/04	at N.Y. Giants	28	18	316	64.3	1	2	40	84.8	W, 33-30
12/4/05	CINCINNATI	41	29	386	70.7	3	3	41	94.2	L, 38-31
10/29/06	at Oakland	37	25	301	67.6	1	4	49	61.7	L, 20-13
11/5/06	DENVER	38	54	433	70.4	1	3	63	77.2	L, 31-20
10/5/08	at Jacksonville	41	26	309	63.4	3	1	48	100.6	W, 26-21
11/16/08	SAN DIEGO	41	31	308	75.6	0	0	30	96.4	W, 11-10
12/21/08	at Tennessee	39	25	329	64.1	2	2	31	86.4	L, 31-14
9/10/09	TENNESSEE	43	33	363	76.7	1	2	34t	89.6	W, 13-10
10/4/09	SAN DIEGO	33	26	333	79.0	2	0	35	128.9	W, 38-28
10/18/09	CLEVELAND	35	23	417	65.7	2	1	52t	113.6	W, 28-14
11/22/09	at Kansas City	42	32	398	76.2	3	2	41	109.0	L, 27-24 (OT)
12/20/09	GREEN BAY	46	29	503	63.0	3	0	60t	121.9	W, 37-36
10/24/10	at Miami	27	19	302	70.4	2	0	53t	132.0	W, 23-22
11/14/10	NEW ENGLAND	49	30	387	61.2	3	1	33t	97.9	L, 39-26
12/23/10	CAROLINA	32	22	320	68.8	1	0	43t	111.5	W, 27-3
9/25/11	at Indianapolis	37	25	364	67.6	1	1	81t	97.1	W, 23-20
10/23/11	at Arizona	39	26	361	66.7	3	0	95t	121.8	W, 32-20
10/30/11	NEW ENGLAND	50	36	365	72.0	2	1	26	97.5	W, 25-17
11/6/11	BALTIMORE	37	20	330	54.1	1	1	32	82.0	L, 23-20
12/19/11	at San Francisco	44	25	330	56.8	0	3	39	52.3	L, 20-3
9/23/12	at Oakland	49	36	384	73.5	4	0	22	123.2	L, 34-31
10/11/12	at Tennessee	40	24	363	60.0	1	1	82t	87.8	L, 26-23
12/16/12	at Dallas	40	24	339	60.0	2	1	60	93.6	L, 26-24 (OT)
9/22/13	CHICAGO	41	26	406	63.4	2	2	45	92.1	L, 40-23
9/29/13	vs. Minnesota	51	36	383	70.6	1	1	36	90.6	L, 34-27
11/3/13	at New England	48	28	400	58.3	4	2	42	95.8	L, 55-31
11/17/13	DETROIT	45	29	367	64.4	4	0	47t	119.4	W, 37-27
12/8/13	MIAMI	39	23	349	58.9	3	0	67	114.2	L, 34-28
9/7/14	CLEVELAND	34	23	365	67.6	1	1	41	100.7	W, 30-27
9/28/14	TAMPA BAY	40	29	314	72.5	3	0	31	120.2	L, 27-24
10/26/14	INDIANAPOLIS	49	40	522	81.6	6	0	52	150.6	W, 51-34
11/2/14	BALTIMORE	37	25	340	67.6	6	0	54t	136.3	W, 43-23
11/9/14	at N.Y. Jets	43	30	343	69.8	1	2	80t	81.8	L, 20-13
11/30/14	NEW ORLEANS	58	32	435	55.2	2	2	48	76.4	L, 35-32
12/7/14	at Cincinnati	39	25	350	64.1	3	0	94t	118.5	W, 42-21
12/14/14	at Atlanta	35	27	360	77.1	0	0	44	109.2	W, 27-20
12/28/14	CINCINNATI	38	24	317	63.2	2	1	63t	96.1	W, 27-17
9/10/15	at New England	38	26	351	68.4	1	1	43	95.4	L, 28-21
9/20/15	SAN FRANCISCO	27	21	369	77.8	3	0	59	155.8	W, 43-18
11/8/15	OAKLAND	44	24	334	54.5	2	1	59	84.8	W, 38-35
*11/15/15	CLEVELAND	33	22	379	66.7	3	1	64	123.2	W, 30-9
11/29/15	at Seattle	55	36	456	65.5	1	2	69t	82.1	L, 39-30
12/6/15	INIANAPOLIS	39	24	364	61.5	4	0	68t	126.4	W, 45-10
12/20/15	DENVER	55	40	380	72.7	3	2	23t	94.5	W, 34-27
1/3/16	at Cleveland	36	24	349	66.7	3	2	66	102.7	W, 28-12
*Did not s	tart vs. Cleveland									
POSTSE	ASON - 3 (0-3)									
1/5/08	JACKSONVILLE	42	29	337	69.0	2	3	37	79.5	L, 29-31
1/3/15	BALTIMORE	45	31	334	68.9	1	2	44	79.3	L, 30-17
1/17/16	at Denver	37	24	339	64.9	0	0	58	94.3	L, 23-16

ROETHLISBERGER'S FOURTH QUARTER & GAME-WINNING DRIVES (38) (Victories in which Roethlisberger has rallied the Steelers from a fourth-quarter deficit to tie or to win.)

•	AR SEASON - 34	borgor nao ra	inca the otes	or to the or to	, , , , , , , , , , , , , , , , , , , 		
Date	Opponent	Down	Won	Go-Ahead Score	Drive	Clock at end	Passing
10/3/04	CINCINNATI	14-17	28-17	Bettis 1-yd. run	13-89; 6:41	9:03	2-3, 17 yds.
10/17/04	at Dallas	10-20	24-20	Bettis 2-yd. run	5-24; 1:50	0:30	2-2, 17 yds.
12/5/04	at Jacksonville	14-16	17-16	Reed 37-yd. FG	6-56; 1:37	0:18	3-3, 39 yds.
12/12/04	N.Y. JETS	3-3	17-6	Tuman 10-yd. pass from Bettis	8-80; 2:09	12:51	2-2, 47 yds.
12/18/04	at N.Y. Giants	26-30	33-30	Bettis 1-yd. run	7-67; 3:20	4:57	4-4, 69 yds.
10/10/05	at San Diego	21-22	24-22	Reed 40-yd. FG	11-40; 4:36	0:06	3-3, 19 yds.
10/31/05	BALTIMORE	17-19	20-19	Reed 37-yd. FG	8-60; 1:45	1:36	2-2, 37 yds.
11/12/06	NEW ORLEANS	24-24	38-31	Parker 3-yd. run	6-78; 3:34	14:55	0-0, 0 yds.
11/19/06	at Cleveland	10-20	24-20	Parker 4-yd. pass from Roethlisberger	11-77; 2:34	0:32	6-9, 72 yds.
12/31/06	at Cincinnati *	14-17	23-17(OT)	Holmes 67-yd. pass from Roethlisberger	3-78; 1:33	13:27	1-1, 67 yds.
11/11/07	CLEVELAND	21-16	31-28	Roethlisberger 30-yd. run	7-66; 3:15	11:32	2-4, 34 yds.
11/26/07	MIAMI	0-0	3-0	Reed 24-yd. FG	9-36; 3:56	0:17	4-5, 44 yds.
9/29/08	BALTIMORE *	20-20	23-20 (OT)	Reed 46-yd. FG	7-29; 3:56	8:55	2-3, 31 yds.
10/5/08	at Jacksonville	20-21	26-21	Ward 8-yd. pass from Roethlisberger	11-80; 4:40	1:53	6-8, 61 yds.
11/16/08	SAN DIEGO	8-10	11-10	Reed 32-yd. FG	13-73; 6:30	0:11	6-6, 61 yds.
12/7/08	DALLAS	3-13	20-13	Townsend 25-yd. INT	— ; —	1:40	<u> </u>
12/14/08	BALTIMORE	6-9	13-9	Holmes 4-yd. pass from Roethlisberger	12-92; 2:53	0:43	7-11, 89 yds.
9/10/09	TENNESSEE*		13-10 (OT)	Reed 33-yd. FG	10-63;4:32	0:00	5-7, 60 yds
12/20/09	GREEN BAY	30-36	37-36	Wallace 19-yd. pass from Roethlisberger	11-86;2:06	0:00	6-11, 90 yds
12/27/09	BALTIMORE	20-20	23-20	Reed 38-yd. FG	8-44;3:38	5:25	5-7, 44 yds
10/24/10	at Miami	20-22	23-22	Reed 18-yd. FG	8-47; 2:51	2:26	2-2, 31 yds.
11/28/10	at Buffalo*		19-16 (OT)	Suisham 41-yd. FG	13-58; 7:06	0:00	1-3, 17 yds.
12/5/10	at Baltimore	6-10		Redman 9-yd. pass from Roethlisberger	3-9; 0:22	2:51	1-3, 9 yds.
9/25/11	at Indianapolis	20-20	23-20	Suisham 38-yd. FG	10-60; 2:05	0:04	3-4, 39 yds.
10/7/12	PHILADELPHIA	13-14	16-14	Suisham 34-yd. FG	14-64; 6:33	0:00	4-5, 50 yds.
10/21/12		17-17	24-17	Rainey 11-yd. run	8-67; 4:42	14:16	5-5, 54 yds.
11/4/12	at N.Y. Giants	17-20	24-20	Redman 1-yd. run	9-51; 4:53	4:02	2-4, 26 yds.
10/20/13	BALTIMORE	16-16	19-16	Suisham 42-yd. FG	7-39; 1:58	0:00	3-4, 31 yds.
11/17/13	DETROIT	23-27		W. Johnson 1-yd. pass from Roethlisberger	16-97; 8:03	4:46	7-10, 82 yds.
12/22/13	,	31-31	38-31	Bell 1-yd. run	5-17; 0:26	1:25	1-2, 5 yds.
9/7/14	CLEVELAND	27-27	30-27	Suisham 41 yd. FG	5-33; 0:47	0:00	3-4, 33 yds.
11/17/14		13-24	27-24	A. Brown 12 yd. pass from Roethlisberger	8-65; 4:02	9:01	4-5, 45 yds.
12/7/14	at Cincinnati	20-21	42-21	Bell 13 yd. run	4-24; 1:18	11:27	1-2, 8 yds.
12/20/15	DENVER	27-27	34-27	A. Brown 23 yd. pass from Roethlisberger	3-37; 0:56	3:24	2-2, 32 yds.
POSTSE	ASON - 4						
1/15/05	N.Y. JETS (OT)	10-17	20-17	Reed 33-yd. FG	14-72; 8:19	3:56	3-4, 32 yds.
2/1/09	vs. Arizona	20-23	27-23	Holmes 6-yd. pass from Roethlisberger	8-78; 2:02	0:35	5-7, 84 yds.
1/15/11	vs. Baltimore	24-24 (tied)	31-24	Mendenhall 1-yd. run	11-65; 2:21	1:31	2-6, 70 yds.
1/9/16	at Cincinnati	15-16	18-16	Boswell 35 yd. FG	9-74; 1:09	0:14	5-7, 40 yds.
* Overtim	ne						

ROETHLISBERGER'S 3+ TOUCHDOWN GAMES (36)

REGULA	R SEASON - 35 (2)	3-11 as a	a starter)					· · · · · · · · · · · · · · · · · · ·		
Date	Opponent	Att	Comp	Yds	Pct	TD	Int	LG	Rating	Result
12/4/05	CINCINNATI	41	29	386	70.7	3	3	41	94.2	L, 38-31
10/22/06	at Atlanta	22	16	238	72.7	3	0	36	147.3	L, 41-38 (OT)
11/12/06	NEW ORLEANS	28	17	264	60.7	3	0	46	127.7	W, 38-31
9/9/07	at Cleveland	23	12	161	52.2	4	0	40	114.3	W, 34-7
10/21/07	at Denver	35	24	290	68.6	4	2	40	108.0	L, 31-28
11/5/07	BALTIMORE	16	13	209	81.3	5	0	45	158.3	W, 38-7
12/16/07	JACKSONVILLE	32	15	142	46.9	3	0	30	90.9	L, 29-22
12/20/07	at St. Louis	20	16	261	80.0	3	0	83	158.3	W, 41-24
10/5/08	at Jacksonville	41	26	309	63.4	3	1	48	100.6	W, 26-21
10/11/09	at Detroit	30	23	277	76.6	3	1	47t	123.9	W, 28-20
11/9/09	at Denver	29	21	233	72.4	3	1	35	116.0	W, 28-10
11/22/09	at Kansas City	42	32	398	76.2	3	2	41	109.0	L, 27-24
12/20/09	GREEN BAY	46	29	503	63.0	3	0	60t	121.9	W, 37-36
1/3/10	at Miami	27	18	220	66.6	3	0	54t	128.6	W, 30-24
10/17/10	CLEVELAND	27	16	257	59.3	3	1	50	112.7	W, 28-10
11/14/10	NEW ENGLAND	49	30	387	61.2	3	1	33t	97.9	L, 39-26
11/21/10	OAKLAND	29	18	275	62.1	3	0	52t	127.8	W, 35-3
10/9/11	TENNESSEE	34	24	228	70.6	5	1	40t	116.2	W, 38-17
10/23/11	at Arizona	39	26	361	66.7	3	0	95t	121.8	W, 32-20
9/23/12	at Oakland	49	36	384	73.5	4	0	22	123.2	L, 34-31
10/28/12	WASHINGTON	33	24	222	72.7	3	0	27	121.0	W, 27-12
12/9/12	SAN DIEGO	42	22	285	52.4	3	1	40t	87.9	L, 34-24
12/30/12	CLEVELAND	23	15	134	65.2	3	0	16	120.3	W, 24-10
11/3/13	at New England	48	28	400	58.3	4	2	42	95.8	L, 55-31
11/17/13	DETROIT	45	29	367	64.4	4	0	47t	119.4	W, 37-27
12/8/13	MIAMI	39	23	349	58.9	3	0	67	114.2	L, 34-28
9/28/14	Tampa bay	40	29	314	72.5	3	0	31	120.2	L, 27-24
10/26/14	INDIANAPOLIS	49	40	522	81.6	6	0	52	150.6	W, 51-34
11/2/14	BALTIMORE	37	25	340	67.6	6	0	54t	136.3	W, 43-23
12/7/14	at Cincinnati	39	25	350	64.1	3	0	94t	118.5	W, 42-21
	SAN FRANCISCO	27	21	369	77.8	3	0	59	155.8	W, 43-18
*11/15/15		33	22	379	66.7	3	1	64	123.2	W, 30-9
12/6/15	INDIANAPOLIS	39	24	364	61.5	4	0	68t	126.4	W, 45-10
12/20/15	DENVER	55	40	380	72.7	3	2	23t	94.5	W, 34-27
1/3/16	at Cleveland	36	24	66.7	349	3	2	66	102.7	W, 28-12
*Did not s	start vs. Cleveland									
	ASON - 1 (1-0)									
1/8/06	at Cincinnati	19	14	208	73.7	3	0	54	148.7	W, 31-17

ROETHLISBERGER'S 100+ PASSER RATING GAMES (73)

Date Opponent	REGULA	R SEASON - 70 (6)	2-7 as a	starter)		NOLK 0 1		OLIV IVATIIV	OOAIIIL	O (10)	
11/5/07 BALTIMORE 16					Yds		TD				Result
911105 TENNESSEE 11 9 9 218 81.8 2 0 631 158.3 W, 34-7 125904 at Jacksonville 17 14 221 82.5 2 0 37t 158.3 W, 34-7 192015 SAN FRANCISCO 27 21 369 77.8 3 0 59 156.8 W, 43-18 101506 KANSAS CITY 19 16 238 84.2 2 0 50 50 153.8 W, 43-18 101506 KANSAS CITY 19 16 238 84.2 2 0 50 50 153.8 W, 43-18 10120206 at Atlanta 22 16 238 72.7 3 0 36 147.3 L, 41.3 97.008 HOUSTON 14 13 137 92.9 2 0 29 147.0 W, 38-17 12711 at Crevaland 22 15 280 68.2 2 0 56t 141.3 W, 41-9 178201 12711 at Crevaland 22 15 280 68.2 2 0 54 139.8 W, 27-7 112714 at Crevaland 23 14 254 66.7 2 0 54 139.8 W, 27-7 112714 at Leveland 23 15 280 70.4 2 0 531 132.0 W, 23-22 152811 1 CLEVELAND 21 16 280 76.2 2 1 79 129.6 W, 43-3 1002410 at Mlami 27 19 302 70.4 2 0 531 132.0 W, 23-22 152811 1 CLEVELAND 21 16 280 76.2 2 1 79 129.6 W, 43-23 1002410 AKIAND 29 18 275 62.1 3 0 54 128.9 W, 38-28 11/2710 OAKLAND 29 18 275 62.1 3 0 54 128.6 W, 38-28 11/2710 OAKLAND 29 18 275 62.1 3 0 521 127.8 W, 35-3 11/2700 AKIAND 29 18 275 62.1 3 0 521 127.8 W, 35-3 11/2700 AKIAND 29 18 275 62.1 3 0 521 127.8 W, 35-3 12/2615 INDIANAPOLIS 39 24 364 61.5 4 0 681 126.4 W, 45-10 10/3100 NEW FINGLAND 24 18 196 75.0 2 0 471 126.4 W, 45-10 10/3100 NEW FINGLAND 24 18 196 75.0 2 0 471 126.4 W, 45-10 10/3100 NEW FINGLAND 24 18 18 278 75.0 2 0 371 125.5 W, 24-20 10/3104 NEW FINGLAND 24 18 278 75.0 2 0 371 125.5 W, 24-20 10/3104 NEW FINGLAND 24 18 278 75.0 2 0 371 125.5 W, 24-20 10/3104 NEW FINGLAND 24 18 278 75.0 2 0 371 125.5 W, 24-20 10/3104 NEW FINGLAND 24 18 278 75.0 2 1 57 123.3 L, 27-24 11/3107 AKIAND 24 18 278 75.0 2 1 57 123.3 L, 27-24 11/3107 AKIAND 25 12 12 12 12 12 12 12 12 12 12 12 12 12											
12/500											
9/2015 SAN FRANCISCO 27 21 389 77.8 3 0 59 155.8 W,43-18 10/1506 KANSAS CITY 19 16 238 84.2 2 0 50 50 153.8 W,43-18 10/1506 KANSAS CITY 19 16 238 84.2 2 0 50 50 153.8 W,43-17 10/26/14 INDIANAPOLIS 49 40 522 816 6 0 52 150.6 W,51-34 10/2206 at Atlanta 22 16 238 72.7 3 0 36 147.3 L.41.3 W,31-17 12/11 at Clewland 22 15 260 68.2 2 0 561 147.0 W,38-17 12/11 at Clewland 22 15 260 68.2 2 0 561 147.0 W,38-17 12/11 at Clewland 22 15 5 240 66.7 2 0 54 139.8 W,27-7 11/2/14 BALTIMORE 37 25 340 67.6 6 0 541 139.8 W,27-7 11/2/14 BALTIMORE 37 25 340 67.6 6 0 541 139.8 W,27-7 11/2/14 BALTIMORE 37 25 340 67.6 6 0 541 139.8 W,27-7 11/2/14 BALTIMORE 37 25 340 67.6 6 0 541 139.8 W,27-7 11/2/14 BALTIMORE 37 25 340 67.6 6 0 541 139.8 W,27-7 11/2/14 BALTIMORE 37 25 340 67.6 6 0 541 139.8 W,27-7 11/2/14 BALTIMORE 37 25 340 67.6 6 0 541 139.8 W,27-7 11/2/14 BALTIMORE 37 25 26 23 1 79.0 2 0 53 132.0 W,23-2 12/2/14 14 12/2/11 0 CANCLAND 21 16 280 76.2 2 1 79 11/2.9 W,32-2 11/2/2/11 0 CANCLAND 29 18 220 66.3 3 0 541 128.6 W,32-2 11/2/2/11 0 CANCLAND 29 18 225 62.1 3 0 541 128.6 W,32-2 11/2/2/2/2/2/2/2/2/2/2/2/2/2/2/2/2/2/2											
10/15/06 KANSAS CITY 19											
10/26/14 NDIANAPOLIS 49 40 522 816 6 0 52 50.6 W.51.34 10/2206 at Allanta 22 16 238 72.7 3 0 36 147.3 L.41.3 97/808 HOUSTON 14 13 137 92.9 2 0 29 147.0 W.38-17 12/11 at Clewland 22 15 280 68.2 2 0 56t 141.3 W.41.9 97/805 at Houston 21 14 254 66.7 2 0 54t 139.8 W.27-7 11/2/14 BALTIMORE 37 25 340 67.6 6 0 54t 139.8 W.27-7 11/2/14 BALTIMORE 37 25 340 67.6 6 0 54t 139.8 W.27-7 11/2/14 BALTIMORE 37 25 340 67.6 6 0 54t 139.8 W.27-7 11/2/14 BALTIMORE 37 25 340 67.6 6 0 54t 139.8 W.27-7 11/2/14 BALTIMORE 37 25 340 67.6 6 0 54t 139.8 W.27-7 11/2/14 BALTIMORE 27 16 280 76.2 2 1 79t 129.6 W.43-2 11/2/10 ALLIMORE 27 18 220 66.6 3 0 54t 128.6 W.39-2 11/2/10 OAKLAND 29 18 275 62.1 3 0 52t 127.8 W.35-3 11/2/10 OAKLAND 29 18 275 62.1 3 0 52t 127.8 W.35-3 11/2/15 NDIANAPOLIS 39 24 364 61.5 4 0 68t 127.7 W.38-1 11/2/16 NEW CRISAND 24 18 196 75.0 2 0 477 126.4 W.34-20 10/17/14 ALLIMORE 19 14 221 73.7 2 0 371 125.1 W.27-10 10/17/16 ALLIMORE 19 14 221 73.7 2 0 36t 125.1 W.27-10 10/17/10 ALLIMORE 19 14 221 73.7 2 0 36t 125.1 W.27-10 10/17/10 ALLIMORE 19 14 221 73.7 2 0 36t 125.1 W.27-10 10/2/10 ALLIMORE 19 14 221 73.7 2 0 36t 125.1 W.27-10 10/2/10 ALLIMORE 19 14 221 73.7 2 0 36t 125.1 W.27-10 10/2/10 ALLIMORE 19 14 221 73.7 2 0 36t 125.1 W.27-10 10/2/10 ALLIMORE 19 14 221 73.7 2 0 36t 125.1 W.27-10 10/2/10 ALLIMORE 19 14 221 73.7 0 0 0 0 0 0 10/2/10 ALLIMORE 19 14 221 73.7 0 0 0 0 0 0 0 10/2/10 ALLIMORE 19											
10/22/06 at Allanta											
97/808 HOUSTON 14 13 137 92.9 2 0 2.9 147.0 W,38-17 12711 ac Cleveland 22 15 280 68.2 2 0 56t 139.8 W,27-7 112714 BALTIMORE 37 25 340 67.6 6 0 54t 139.8 W,27-7 1128/14 BALTIMORE 37 25 340 67.6 6 0 54t 139.8 W,27-7 1128/14 BALTIMORE 37 25 340 67.6 6 0 54t 139.8 W,27-7 1128/14 CLEVELAND 21 16 280 76.2 2 1 79t 130.2 W,23-22 128/11 CLEVELAND 23 26 333 78.0 2 0 355 128.9 W,23-23 130.409 SAN DIEGO 33 26 333 78.0 2 0 356 128.9 W,38-28 13/910 at Mismin 27 18 220 66.6 3 0 54t 128.6 W,38-28 13/910 AKLAND 29 18 275 62.1 3 0 52t 127.8 W,36-3 11/12/100 NEW ORLEANS 28 17 264 60.7 3 0 46 127.7 W,36-3 11/12/100 NEW ORLEANS 28 17 264 60.7 3 0 46 127.7 W,36-3 11/12/100 NEW ORLEANS 28 17 264 60.7 3 0 46 127.7 W,36-3 11/12/100 NEW ORLEANS 28 17 264 60.7 3 0 46 127.7 W,36-3 11/12/100 NEW ENGLAND 4 18 196 75.0 2 0 47t 126.4 W,34-20 10/17/04 NEW ENGLAND 24 18 196 75.0 2 0 32 126.5 W,34-20 10/17/04 NFW ENGLAND 24 18 196 75.0 2 0 37t 126.5 W,27-10 10/11/109 at Detroit 30 23 277 76.6 3 1 47t 125.4 W,27-10 10/11/109 at Detroit 30 23 277 76.6 3 1 47t 123.3 W,27-10 10/11/109 ALTIMORE 19 14 221 73.7 2 1 36t 123.9 W,28-20 10/16/109 at Detroit 30 23 277 76.6 3 1 47t 123.9 W,28-20 10/16/109 ALTIMORE 19 14 221 73.7 2 1 36t 122.9 W,30-9 22/1/2 at Arizona 39 26 834 73.5 4 0 22 13.2 L,27-24 11/16/15 CLEVELAND 33 24 275 77.4 2 0 37t 125.1 W,27-10 10/11/109 ALTIMORE 30 23 277 76.6 3 1 64 122.2 W,30-9 22/1/2 AT ARIZONA 33 24 222 77.7 8.6 3 1 6 4 122.2 W,30-9 22/1/2 AT ARIZONA 33 24 222 77.7 8.6 5 1 1.57 123.3 L,27-24 11/16/15 CLEVELAND 33 24 275 5.7 3 0 95t 129.8 W,28-20 10/28/11 at Arizona 39 26 836 66.7 3 0 96t 121.9 W,37-36 12/29/14 AT ARIZONA 33 24 222 77.7 8.6 5 1 20.8 W,21-10/10/10/70 SEATTLE 22 18 206 67.3 3 0 96t 121.9 W,37-36 12/29/14 AT ARIZONA 34 222 379 66.7 3 0 96t 121.9 W,37-36 12/29/14 AT ARIZONA 34 222 379 66.7 3 0 96t 121.9 W,37-36 12/29/14 AT ARIZONA 34 222 379 66.7 3 0 96t 121.9 W,37-36 12/29/14 AT ARIZONA 34 222 379 66.6 6.6 0 1 0 4 6 120.0 W,21-10/10/10/10 AT ARIZONA 34 222 3 379 66.7 3 0 96t 121.9 W,37-36 12/29/14 AT ARIZONA 34											
1/2111 at Cleveland 22 15 280 682 2 0 56t 1413 3 W, 419 91805 1414 4 4 4 4 5 4 6 7 2 0 54t 133.0 W, 427 11/2/4 BALTIMORE 37 25 340 67.6 6 0 54t 133.0 W, 429.2 12/2/11 CLEVELAND 21 16 280 76.2 2 1 79t 129.6 W, 14.3 13/2 14/											
9/18/05 at Houston 21 14 254 66.7 2 0 5.4 139.8 W, 27.7 11/21/4 BATTIMORE 37 25 340 67.6 6 0 54t 139.8 W, 27.7 11/21/4 BATTIMORE 37 25 340 67.6 6 0 54t 132.0 W, 23-22 1 10/24/10 at Miami 27 19 302 70.4 2 0 55t 132.0 W, 23-22 1 10/24/10 at Miami 27 19 302 70.4 2 0 55t 132.0 W, 23-22 1 10/24/10 at Miami 27 18 220 66.8 3 0 54t 128.6 W, 34-23 10/24/10 AKLAND 29 18 275 82.1 3 0 52t 128.6 W, 34-28 11/12/10 AKLAND 29 18 275 82.1 3 0 52t 127.8 W, 35-3 11/12/10 NeW ORLEANS 28 17 284 60.7 3 0 46 127.7 W, 35-31 11/12/10 NeW ORLEANS 28 17 284 60.7 3 0 46 127.7 W, 35-31 11/12/10 NeW ENGLAND 24 18 196 75.0 2 0 47t 126.4 W, 34-20 10/17/104 NEW ENGLAND 24 18 196 75.0 2 0 47t 126.4 W, 34-20 10/17/104 NEW ENGLAND 24 18 196 75.0 2 0 47t 126.4 W, 34-20 10/17/104 NEW ENGLAND 24 18 196 75.0 2 0 32 125.5 W, 27-10 10/11/109 at Detroit 30 23 277 76.6 3 1 47t 123.9 W, 25-20 10/11/109 at Detroit 30 23 277 76.6 3 1 47t 123.9 W, 25-20 10/11/109 at Detroit 30 23 277 76.6 3 1 47t 123.9 W, 25-20 10/26/09 OAKLAND 24 18 278 75.0 2 1 57 123.9 W, 25-20 10/26/09 OAKLAND 33 22 379 66.7 3 1 64 123.2 W, 30-9 20/24/12 at Avastand 39 26 384 73.5 4 0 22 123.2 L, 34-31 12/20/109 at Detroit 30 23 277 76.6 3 1 64 123.2 W, 30-9 20/24/12 at Avastand 39 26 381 66.7 3 0 95t 121.8 W, 32-20 10/28/12 WASHINGTON 33 24 222 72.7 3 0 0 27 121.0 W, 27-12 10/17/07 SEATTLE 22 18 206 81.8 H 10 22 123.2 L, 34-31 12/20/19 at Avastand 39 26 381 66.7 3 0 95t 121.8 W, 32-20 10/28/11 AWASHINGTON 33 24 222 72.7 3 0 9 27 121.0 W, 27-12 10/17/11 at Cieveland 39 26 361 66.7 3 0 95t 121.8 W, 32-20 10/28/11 AWASHINGTON 33 24 222 72.7 3 0 0 27 121.0 W, 27-12 12/17/14 at Cieveland 39 26 361 66.7 3 0 95t 121.8 W, 32-20 10/28/11 AWASHINGTON 33 24 222 72.7 3 0 0 92 121.8 W, 32-20 10/28/11 AWASHINGTON 33 24 222 72.7 3 0 0 92 121.8 W, 32-20 10/28/11 AWASHINGTON 33 24 222 72.7 3 0 0 92 123.2 L, 32-3 12.0 14 12.0 L, 32-3 12.0 14 12.0 L, 32-3 12.0 14 12.0 L, 32-3 12.0 14 12.0 L, 32-3 12.0 14 12.0 L, 32-3 12.0 14 12.0 L, 32-3 12.0 14 12.0 L, 32-3 12.0 L, 32-3 12.0 L, 32-3 12.0 L, 32-3 12.0 L,											
11/21/4							2				
10/24/10											
12/8/11 CLEVELAND 21 16 280 76.2 2 1 791 129.6 W.,14-3 13/10 at Miami 27 18 220 66.6 3 0 541 128.6 W.,36-28 1/3/10 at Miami 27 18 220 66.6 3 0 541 128.6 W.,36-28 1/3/10 at Miami 27 18 220 66.6 3 0 541 128.6 W.,36-28 1/3/10 at Miami 27 18 220 66.6 3 0 541 128.6 W.,36-28 1/3/10 at Miami 27 18 220 66.6 3 0 541 128.6 W.,36-28 1/3/10 at Miami 27 28 275 62.1 3 0 52.1 127.8 W.,35-31 1/2/6/15 INDIANAPOLIS 39 24 364 61.5 4 0 681 126.4 W.,45-10 10/3/10 At Miami 27 139.8 4 61.5 4 0 681 126.4 W.,45-10 10/3/10 At Miami 27 139.8 4 61.5 4 0 681 126.6 W.,45-10 10/3/10 At Miami 27 139.8 4 0 2 0 32 125.5 W.,24-20 10/3/10 At Miami 27 139.8 4 0 2 0 32 125.5 W.,24-20 10/3/10 At Miami 27 139.8 4 0 2 0 32 125.5 W.,24-20 12/6/09 At Detoit 30 23 277 76.6 3 1 471 123.9 4 275 77.4 2 0 371 125.1 W.,20-10 12/6/09 AKLAND 24 18 276 75.0 2 1 57 123.3 L.,27-24 11/15/15 CLEVELAND 33 22 379 66.7 3 0 601 121.9 W.,37-36 10/23/11 W.,32-20 W.,24-10											
10/41/19											
1/3/10											
11/21/10 OAKLAND 29 18 275 62.1 3 0 521 127.8 W.,35.3 12/61/6 INDIANAPOLIS 39 24 364 61.5 4 0 681 126.4 W.,45-10 10/31/104 NEWENGLAND 24 18 196 75.0 2 0 471 126.4 W.,45-10 10/31/104 NEWENGLAND 24 18 196 75.0 2 0 471 126.4 W.,45-10 10/704 at Dallas 25 21 193 84.0 2 0 32 125.5 W.,24-20 91/61/2 N.Y., JETS 31 24 275 77.4 2 0 371 125.1 W.,27-10 10/71/109 at Detroit 30 23 277 76.6 3 1 471 123.9 W.,28-20 10/71/109 at Detroit 30 23 277 76.6 3 1 471 123.9 W.,28-20 10/71/109 at Detroit 30 23 277 76.6 3 1 471 123.9 W.,28-20 12/6009 OAKLAND 24 18 276 75.0 2 1 57 123.3 W.,29-20 12/6009 OAKLAND 24 18 276 75.0 2 1 57 123.3 W.,29-20 12/6009 OAKLAND 24 18 276 75.0 2 1 57 123.3 W.,29-20 12/6009 OAKLAND 24 18 276 75.0 2 1 57 123.3 W.,29-20 12/2009 GREEN BAY 46 29 503 63.0 3 0 601 121.9 W.,37-36 10/23/11 at Arizona 39 26 361 66.7 3 0 951 121.8 W.,32-20 10/23/11 at Arizona 32 22 77.7 3 0 27 121.0 W.,27-12 10/71/07 SEATTLE 22 18 206 81.8 1 0 25 120.8 W.,21-10 10/20/12 CLEVELAND 23 15 134 65.2 3 0 16 120.3 W.,21-10 11/71/13 DETROIT 45 29 367 64.4 4 0 471 119.4 W.,37-27 12/71/4 at Chorimati 39 25 350 64.1 3 0 941 118.5 W.,42-10 11/71/13 DETROIT 45 29 367 64.4 4 0 471 119.4 W.,37-27 12/71/4 at Chorimati 39 25 350 64.1 3 3 9 41 118.5 W.,42-10 11/71/13 DETROIT 45 29 367 66.0 1 0 46 120.0 47 119.4 W.,37-27 12/71/4 at Chorimati 39 25 350 64.1 3 3 9 41 119.4 W.,37-27 12/71/4 at Chorimati 39 25 350 64.1 3 3 9 41 41 41 41 41 41 41											
11/12/100 NEW ORLEANS 28											
12/615 NDIANAPOLIS 39											
10/31/104 NEWENGLAND											
10/17/104 al Dallas 25 21 193 84.0 2 0 32 125.5 W, 24-20											
9/16/12 N.Y. JETS 31 24 275 77.4 2 0 0 371 125.1 W. 27-10 12/26/04 BALTIMORE 19 14 221 73.7 2 1 361 125.1 W. 27-10 10/11/09 at Detroit 30 23 277 76.6 3 1 471 123.9 W. 28-20 12/6/09 OAKLAND 24 18 278 75.0 2 1 57 123.3 L, 27-24 11/11/6/15 CLEVELAND 33 22 379 66.7 3 1 64 123.2 W, 30-9 12/3/12 at Oakland 49 36 384 73.5 4 0 22 123.2 L, 34-31 12/20/09 GREN BAY 46 29 503 364.0 3 0 60t 121.9 W, 37-36 10/23/11 at Arizona 39 26 361 66.7 3 0 951 121.8 W, 32-20 10/28/11 at Arizona 39 26 361 66.7 3 0 951 121.8 W, 32-20 10/28/11 at Arizona 39 26 361 66.7 3 0 951 121.8 W, 32-20 10/28/11 at Arizona 39 26 361 66.7 3 0 951 121.8 W, 32-20 10/28/11 at Arizona 39 26 361 66.7 3 0 951 121.8 W, 32-20 10/28/11 at Arizona 39 26 361 66.7 3 0 951 121.8 W, 32-20 10/28/11 at Arizona 39 26 361 66.7 3 0 951 121.8 W, 32-20 10/28/11 at Arizona 39 26 361 66.7 3 0 951 121.8 W, 32-20 10/28/11 at Arizona 39 26 361 66.7 3 0 951 121.8 W, 32-20 10/28/11 at Arizona 39 26 361 66.7 3 0 951 121.8 W, 32-20 10/28/11 at Arizona 39 26 361 66.7 3 0 951 121.8 W, 32-20 10/28/11 at Arizona 39 26 361 66.7 3 0 951 121.8 W, 32-20 10/28/11 at Arizona 39 26 361 66.7 3 0 951 121.8 W, 32-20 10/28/11 at Arizona 39 26 361 66.7 3 0 951 121.8 W, 32-20 12/24/05 at Cleveland 20 13 226 65.0 1 0 46 120.0 W, 41-10 11/17/13 DETROIT 45 29 367 64.4 4 0 471 119.4 W, 37-27 12/27/14 at Cinocinnal 39 25 360 64.1 3 0 94t 118.5 W, 42-21 12/4/11 CINOCINNATI 23 15 176 65.2 2 0 45 117.3 W, 35-7 11/9/09 at Denver 29 21 233 72.4 3 1 35 116.0 W, 28-10 9/18/11 SEATTLE 30 22 288 73.3 1 0 53 115.7 W, 24-10 9/18/11 SEATTLE 30 22 288 73.3 1 0 53 115.7 W, 24-10 11/9/10 at Cleveland 23 12 161 52.2 4 0 40 114.3 W, 34-7 12/4/13 MIAMI 39 23 349 58.9 3 0 62 114.2 W, 38-11 11/2/14/14 at Carolina 30 22 288 73.3 1 0 551 113.8 W, 19-6 10/29/14 at Atlatiant 35 27 360 77.1 0 0 44 1112.0 W, 27-3 11/2/14/14 at Carolina 30 22 186 73.3 2 0 30 112.6 W, 37-19 11/2/14/14 at Carolina 30 22 186 73.3 2 0 30 112.6 W, 37-19 11/2/14/14 at Atlatiant 35 27 360 77.1 0 0 44 111.5 W, 27-3 11/24/14 at Atlatiant 35 27 360 77.1 0	10/17/04	at Dallas	25		193	84.0		0	32	125.5	
10/11/109	9/16/12	N.Y. JETS		24		77.4		0			W. 27-10
10/11/109	12/26/04	BALTIMORE	19	14	221	73.7	2	1	36t	125.1	W, 20-7
111/16/15 CLEVELAND 33 22 379 66.7 3 1 64 123.2 W., 30-9 9/23/12 at Oakland 49 36 384 73.5 4 0 22 123.2 L., 34-31 12/20/09 GREEN BAY 46 29 50.3 63.0 3 0 60t 121.9 W., 37-36 10/23/11 at Arizona 39 26 361 66.7 3 0 95t 121.8 W., 32-20 10/28/12 WASHINGTON 33 24 222 72.7 3 0 27 121.0 W., 27-12 10/7/07 SEATTLE 22 18 206 81.8 1 0 25 120.8 W., 21-0 12/30/12 CLEVELAND 23 15 134 65.2 3 0 16 120.3 W., 24-10 12/30/12 At Cleveland 20 13 226 65.0 1 0 46 120.0 W., 41-0 11/17/13 DETROIT 45 29 367 64.4 4 0 47t 119.4 W., 37-27 12/4/11 CINCINNATI 23 15 176 65.2 2 0 45 117.3 W., 35-7 11/9/09 at Denver 29 21 23.3 72.4 3 1 35 116.0 W., 28-10 9/18/11 SEATTLE 30 22 298 73.3 1 0 53 116.0 W., 28-10 9/18/11 SEATTLE 30 22 298 73.3 1 0 53 115.7 W., 24-10 11/17/10 CLEVELAND 23 12 161 52.2 4 0 40 40 47t 119.4 W., 35-7 11/9/09 at Denver 29 21 23.3 72.4 3 1 35 116.0 W., 28-10 9/18/11 SEATTLE 30 22 298 73.3 1 0 53 115.7 W., 24-10 11/9/11 TENNESSE 34 24 228 70.6 5 1 40t 116.2 W., 38-17 11/9/19 at Cleveland 23 12 161 52.2 4 0 40 40 414 34 40 47t 40 47t 40 47t 40 47t 40 47t 40 47t 40 47t 40 40 40 40 40 40 40 4	10/11/09	at Detroit	30	23	277	76.6	3	1	47t	123.9	W, 28-20
9/23/12 at Oakland 49 36 384 73.5 4 0 22 123.2 L, 34.31 12/22/109 GREEN BAY 46 29 50.3 63.0 3 0 60t 121.9 W, 37.36 10/23/11 at Arizona 39 26 361 66.7 3 0 95t 121.8 W, 32.20 10/28/11 WASHINGTON 33 24 222 72.7 3 0 27 121.0 W, 27.12 10/7/07 SEATTLE 22 18 206 81.8 1 0 25 120.8 W, 21.0 12/30/12 CLEVELAND 23 15 134 65.2 3 0 16 120.3 W, 24.10 9/28/14 TAMPA BAY 40 29 314 72.5 3 0 31 120.2 L, 27.24 12/24/15 at Cleveland 20 13 22.6 65.0 1 0 46 120.0 W, 41.0 11/17/13 DETROIT 45 29 367 64.4 4 0 0 47t 119.4 W, 37.27 12/7/14 at Cincinnati 39 25 35.0 64.1 3 0 94t 118.5 W, 42.21 12/44/11 CINCINNATI 23 15 17.6 65.2 2 0 45 117.3 W, 35.7 10/9/11 TENNESSEE 34 24 228 70.6 5 1 40t 116.2 W, 38.17 10/9/11 SEATTLE 30 22 298 73.3 1 3 5 115.7 W, 24.0 9/9/07 at Cleveland 39 12 161 52.2 4 0 40 114.3 W, 34.9 10/13/13 at N.Y. Jets 30 23 266 69.7 2 0 43 113.8 W, 34.9 10/13/13 at N.Y. Jets 30 23 264 76.7 1 0 55t 113.8 W, 30.23 10/13/13 at N.Y. Jets 30 23 264 76.7 1 0 55t 113.8 W, 30.23 10/13/13 at N.Y. Jets 30 23 264 76.7 1 0 55t 113.8 W, 36.1 10/13/13 at Cleveland 30 22 29 87 50.3 3 1 50 44 112.1 W, 20.12 12/23/10 CAROLINA 32 22 320 68.8 1 0 43t 111.5 W, 27.3 12/21/14 KANSAS CITY 25 18 220 72.0 1 0 44 112.1 W, 20.12 12/23/10 CAROLINA 32 22 320 68.8 1 0 43t 111.5 W, 27.3 12/21/14 KANSAS CITY 25 18 220 72.0 1 0 44 112.1 W, 20.12 12/23/10 CAROLINA 32 22 320 68.8 1 0 43t 111.5 W, 27.3 12/14/14 At Altanta 35 27 360 77.1 0 44 109.2 W, 27.20 12/14/14 At Altanta 35 27 360 77.1 0 0 44 109.2 W, 27.20 12/14/14 At Altanta 35 27 360 77.1 0 0 44 109.2 W, 27.20 12/14/14 At Altanta 35 27 360 77.1 0 0 49t 100.0 W, 21.9 10/14/19 At Altanta 35 27 360 77.1 0 0 49t 100.2 W, 27.20 12/14/14 At Altanta 35 27 360 77.1 0 0 49t 100.2 W, 27.20 12/14/14 At Altanta 35 27 360 77.1 0 0 49t 100.2 W, 27.20 12/14/14 At Altanta 35 27 360 77.1 0 0 49t 100.2 W, 27.20 12/14/14 At Altanta 35 27 360 77.1 0 0 49t 100.2 W, 27.20 12/14/14 At Altanta 35 27 360 77.1 0 0 49t 100.2 W, 27.20 12/14/14 At Altanta 35 27 360 77.1 0 0 49t 100.2 W, 27.20 12/14/14 At Altanta 35 27 360 77.1 0 0 49t	12/6/09	OAKLAND	24	18	278	75.0	2	1	57	123.3	L, 27-24
12/20/09 GREEN BAY	*11/15/15	CLEVELAND				66.7		1			
10/23/11	9/23/12	at Oakland	49		384			0	22	123.2	
10/28/12 WASHINGTON 33 24 222 72.7 3 0 27 121.0 W.27-12											
107/107 SEATTLE 22											
1230/12 CLEVELAND 23											
9/28/14 TAMPA BAY 40 29 314 72.5 3 0 31 120.2 L, 27-24 12/24/05 at Cleveland 20 13 226 65.0 1 0 46 120.0 W, 41-0 11/17/13 DETROIT 45 29 367 64.4 4 0 47t 1119.4 W, 37-27 12/7/14 at Cincinnati 39 25 350 64.1 3 0 94t 118.5 W, 42-21 12/4/11 CINCINNATI 23 15 176 65.2 2 0 45 117.3 W, 35-7 11/9/19 at Denver 29 21 233 72.4 3 1 35 116.0 W, 28-10 11/9/19 at Denver 29 21 233 72.4 3 1 35 116.0 W, 28-10 9/8/11 SEATTLE 30 22 298 73.3 1 0 53 115.7 W, 24-0 19/8/11 SEATTLE 30 22 298 73.3 1 0 53 115.7 W, 24-0 19/8/11 SEATTLE 30 22 298 73.3 1 0 53 115.7 W, 24-0 19/8/13 MIAMI 39 23 349 58.9 3 0 62 114.2 L, 34-28 10/20/14 HOUSTON 33 23 265 69.7 2 0 43 113.8 W, 30-23 10/13/13 at N.Y. Jets 30 23 264 76.7 1 0 55t 113.8 W, 19-6 10/18/09 CLEVELAND 35 23 417 65.7 2 1 52t 113.6 W, 28-14 10/17/10 CLEVELAND 27 16 257 59.3 3 1 50 112.7 W, 28-10 12/21/14 KANSAS CITY 25 18 220 72.0 1 0 44 112.1 W, 20-12 12/23/10 CAROLINA 32 22 300 68.8 1 0 43t 111.5 W, 27-3 12/21/14 At Atlanta 35 22 300 68.8 1 0 43t 111.5 W, 27-13 12/21/14 at Atlanta 35 27 360 77.1 0 44 112.1 W, 20-12 12/23/10 CAROLINA 32 22 300 68.8 1 0 43t 111.5 W, 27-13 12/21/14 at Atlanta 35 27 360 77.1 0 0 44 112.1 W, 20-12 12/23/10 CAROLINA 32 22 300 68.8 1 0 43t 111.5 W, 27-13 12/21/14 at Atlanta 35 27 360 77.1 0 0 44 112.1 W, 20-12 12/23/10 CAROLINA 32 22 320 68.8 1 0 43t 111.5 W, 27-13 11/17/04 PHILADELPHIA 18 11 183 61.1 2 1 47 109.3 W, 27-20 12/11/105 CHICAGO 20 13 173 65.0 1 0 44 109.2 W, 27-20 12/11/105 CHICAGO 20 13 173 66.0 77.1 0 0 44 109.2 W, 27-20 12/11/105 CHICAGO 20 13 173 66.0 77.1 0 0 44 109.2 W, 27-20 12/11/105 CHICAGO 20 13 173 66.0 77.1 0 0 49 100.2 W, 21-9 11/12/209 at Kansas City 42 32 398 76.2 3 2 41 109.0 W, 21-9 11/12/209 at Atlanta 35 27 360 77.1 0 0 49 100.2 W, 27-9 11/12/209 at Atlanta 35 27 360 77.1 0 0 49 100.2 W, 27-9 11/12/209 at Atlanta 35 27 360 77.1 0 0 49 100.2 W, 27-9 11/12/209 at Atlanta 35 27 360 77.1 0 0 49 100.2 W, 27-9 11/12/209 at Atlanta 35 24 290 66.6 4 2 40 108.0 L, 37-8 10/10/10/10 at Cleveland 36 26 273 72.2 1 0 30 103.1 W, 17-9 10/10/10 at											
12/24/05 at Cleveland 20 13 226 65.0 1 0 46 120.0 W, 41-0 11/17/13 DETROIT 45 29 367 64.4 4 0 47t 119.4 W, 37-27 12/7/114 at Cincinnati 39 25 350 64.1 3 0 94t 118.5 W, 42-21 12/4/11 CINCINNATI 23 15 176 65.2 2 0 45 117.3 W, 35-7 10/9/11 TENNESSEE 34 24 228 70.6 5 1 40t 116.2 W, 38-17 11/9/09 at Denver 29 21 233 72.4 3 1 35 116.0 W, 28-10 9/18/11 SEATTLE 30 22 298 73.3 1 0 53 116.7 W, 24-0 9/9/07 at Cleveland 23 12 161 52.2 4 0 40 114.3 W, 34-7 12/8/13 MIAMI 39 23 349 58.9 3 0 62 114.2 L, 34-28 10/20/14 HOUSTON 33 23 265 69.7 2 0 43 113.8 W, 30-23 10/13/13 at N.Y. Jets 30 23 264 76.7 1 0 55t 113.8 W, 19-6 10/18/09 CLEVELAND 35 23 417 65.7 2 1 52t 113.6 W, 28-10 9/21/14 at Carolina 30 22 196 73.3 2 0 30 112.6 W, 28-10 9/21/14 at Carolina 30 22 196 73.3 2 0 30 112.6 W, 37-19 12/21/14 At Carolina 30 22 196 73.3 2 0 30 112.6 W, 37-19 12/21/14 at Carolina 30 22 196 73.3 2 0 30 112.6 W, 37-19 12/21/14 at Carolina 30 22 196 73.3 2 0 30 112.6 W, 37-19 12/21/14 at Carolina 30 22 196 73.3 2 0 30 112.6 W, 37-19 12/21/14 At Carolina 30 22 196 73.3 2 0 30 112.6 W, 37-19 12/21/14 at Carolina 30 22 196 73.3 2 0 30 112.6 W, 37-19 12/21/14 at Carolina 30 22 196 73.3 2 0 30 112.6 W, 37-19 12/21/14 at Carolina 30 22 196 73.3 2 0 30 112.6 W, 37-19 12/21/14 at Carolina 30 22 196 73.3 2 0 30 112.6 W, 37-19 12/21/14 at Carolina 30 30 30 30 73.1 2 1 42 109.5 W, 27-3 11/17/04 PHILADELPHIA 18 11 183 61.1 2 1 47 109.3 W, 27-3 12/14/14 at Atlanta 35 27 360 77.1 0 0 44 109.2 W, 27-20 11/17/05 CHICAGO 20 13 173 65.0 1 0 45 109.0 W, 27-3 11/17/07 at Denver 35 24 290 68.6 4 2 40 108.0 L, 27-24 11/12/107 at Denver 35 24 290 68.6 4 2 40 108.0 L, 27-24 11/12/107 at Denver 35 24 290 68.6 4 2 40 108.0 L, 27-24 11/12/107 at Denver 35 24 290 68.6 4 2 40 108.0 L, 27-24 11/12/107 at Denver 35 24 290 68.6 4 2 40 108.0 L, 31-28 11/12/107 at Denver 35 24 290 68.6 4 2 40 108.0 L, 31-28 11/12/107 at Denver 35 24 290 68.6 4 2 40 108.0 L, 31-28 11/12/107 at Denver 35 24 290 68.6 4 2 40 108.0 L, 31-28 11/12/107 at Denver 35 24 290 68.6 4 2 40 108.0 L, 31-28 11											
11/17/13 DETROIT 45 29 367 64.4 4 0 47t 119.4 W, 37-27 12/71/14 at Cincinnati 39 25 350 64.1 3 0 94t 118.5 W, 42-21 12/4/11 CINCINNATI 23 15 176 65.2 2 0 45 117.3 W, 35-7 10/9/11 TENNESSEE 34 24 228 70.6 5 1 40t 116.2 W, 38-17 11/9/09 at Denver 29 21 233 72.4 3 1 35 116.0 W, 28-10 9/18/11 SEATTLE 30 22 298 73.3 1 0 53 115.7 W, 24-0 9/9/07 at Cleveland 23 12 161 52.2 4 0 40 114.3 W, 34-7 12/8/13 MIAMI 39 23 349 58.9 3 0 62 114.2 L, 34-28 10/20/14 HOUSTON 33 23 265 69.7 2 0 43 113.8 W, 30-23 10/13/13 at N.Y. Jets 30 23 264 76.7 1 0 55t 113.8 W, 19-6 10/18/09 CLEVELAND 35 23 417 65.7 2 1 52t 113.6 W, 28-14 10/17/10 CLEVELAND 27 16 257 59.3 3 1 50 112.7 W, 28-10 19/21/14 At Carolina 30 22 196 73.3 2 0 30 112.6 W, 37-19 12/21/14 KANSAS CITY 25 18 220 72.0 1 0 44 112.1 W, 20-12 12/23/10 CAROLINA 32 22 320 68.8 1 0 43t 111.5 W, 27-3 9/14/08 at Cleveland 20 13 179 65.0 1 0 48 110.2 W, 10-6 10/28/07 at Cincinnati 26 19 230 73.1 2 1 42 109.5 W, 24-13 11/7/04 PHILADELPHIA 18 11 183 6f.1 2 1 47 109.3 W, 27-3 12/14/14 at Atlanta 35 27 360 77.1 0 0 44 112.1 W, 20-12 11/12/09 at Kansas City 42 32 398 76.2 3 2 41 109.0 W, 27-9 11/12/209 at Kansas City 42 32 398 76.2 3 2 41 109.0 W, 27-9 11/12/209 at Kansas City 42 32 398 76.2 3 2 41 109.0 W, 27-9 11/12/209 at Kansas City 42 32 398 76.2 3 2 41 109.0 W, 27-9 11/12/209 at Kansas City 42 32 398 76.2 3 2 41 109.0 W, 27-9 11/12/209 at Kansas City 42 32 398 76.2 3 2 41 109.0 W, 27-9 11/12/209 at Kansas City 42 32 398 76.2 3 2 41 109.0 W, 27-9 11/12/209 at Kansas City 42 32 398 76.2 3 2 41 109.0 W, 27-9 11/12/209 at Kansas City 42 32 398 76.2 3 2 41 109.0 W, 27-9 11/12/209 at Kansas City 42 32 398 76.2 3 2 41 109.0 W, 27-9 11/12/209 at Kansas City 42 32 398 76.2 3 2 41 109.0 W, 27-9 11/12/209 at Kansas City 42 32 398 76.2 3 2 41 109.0 W, 27-9 11/12/209 at Kansas City 42 32 398 76.2 3 2 41 109.0 W, 27-9 10/10/10 at Denver 35 24 290 68.6 4 2 40 108.0 U, 27-7 24 10/19/08 at Cincinnati 28 17 160 73.9 1 0 19 107.2 W, 19-16 10/10/10 at Denver 35 24 290 68.6 4 2 40 108.0 W, 37-16 10/10/10 at											
12/7/14 at Cincinnati 39 25 350 64.1 3 0 94t 118.5 W, 42-21 12/4/11 CINCINNATI 23 15 176 65.2 2 0 45 117.3 W, 35-71 11/9/09 at Denver 29 21 233 72.4 3 1 35 116.0 W, 28-10 9/18/11 SEATTLE 30 22 298 73.3 1 0 53 115.7 W, 24-0 9/9/07 at Cleveland 23 12 161 52.2 4 0 40 114.3 W, 34-7 12/8/13 MIAMI 39 23 349 58.9 3 0 62 114.2 L, 34-28 10/20/14 HOUSTON 33 23 265 69.7 2 0 43 113.8 W, 30-23 10/13/13 at N.Y. Jets 30 23 264 76.7 1 0 55t 113.8 W, 19-6 10/18/09 CLEVELAND 27 16 257 59.3 3 1 50 112.7 W, 28-10 9/2/11/4 at Carolina 30 22 196 73.3 2 0 30 112.6 W, 37-19 12/21/14 at Carolina 30 22 320 68.8 1 0 441 112.1 W, 20-12 12/23/10 CAROLINA 32 22 320 68.8 1 0 43t 111.5 W, 27-3 11/7/06 CLEVELAND 26 19 230 73.1 2 1 42 109.5 W, 24-13 11/7/06 CLEVELAND 27 36 30 73.1 2 1 42 109.5 W, 24-13 11/7/06 CLEVELAND 27 36 60.7 2 0 48 110.2 W, 10-6 10/28/07 at Cincinnati 26 19 230 73.1 2 1 42 109.5 W, 24-13 11/7/06 CLEVELAND 21 16 231 76.2 1 42 109.5 W, 24-13 11/7/06 CLEVELAND 21 16 231 76.2 1 48 107.4 W, 34-23 10/23/07 at Cincinnati 28 17 216 60.7 2 0 50t 108.6 W, 38-10 10/21/07 at Denver 35 24 290 68.6 4 2 40 108.0 L, 37-28 10/21/07 at Denver 35 24 290 68.6 4 2 40 108.0 L, 37-28 10/21/07 at Denver 35 24 290 68.6 4 2 40 108.0 L, 37-28 10/21/07 at Denver 35 24 290 68.6 4 2 40 108.0 L, 37-28 10/21/07 at Denver 35 24 290 68.6 4 2 40 108.0 L, 37-28 10/21/07 at Denver 35 24 290 68.6 4 2 40 108.0 L, 37-28 10/21/07 at Denver 35 24 290 68.6 4 2 40 108.0 L, 37-28 10/21/07 at Denver 35 2											
12/4/11											
10/9/11 TENNESSEE 34 24 228 70.6 5 1 40t 116.2 W, 38-17 11/9/09 at Denver 29 21 233 72.4 3 1 35 116.0 W, 28-10 9/18/11 SEATTLE 30 22 298 73.3 1 0 53 115.7 W, 24-0 9/9/07 at Cleveland 23 12 161 52.2 4 0 40 114.3 W, 34-7 12/8/13 MIAMI 39 23 349 58.9 3 0 62 114.2 L, 34-28 10/20/14 HOUSTON 33 23 265 69.7 2 0 43 113.8 W, 30-23 10/13/13 at N.Y. Jets 30 23 264 76.7 1 0 55t 113.8 W, 19-6 10/18/09 CLEVELAND 35 23 417 65.7 2 1 52t 113.6 W, 28-14 10/17/10 CLEVELAND 27 16 257 59.3 3 1 50 112.7 W, 28-10 9/21/14 at Carolina 30 22 196 73.3 2 0 30 112.6 W, 37-19 12/21/14 At Carolina 30 22 196 73.3 2 0 30 112.6 W, 37-19 12/21/14 KANSAS CITY 25 18 220 72.0 1 0 44 112.1 W, 20-12 12/23/10 CAROLINA 32 22 320 68.8 1 0 43t 111.5 W, 27-3 9/14/08 at Cleveland 20 13 179 65.0 1 0 48 110.2 W, 10-6 10/28/07 at Cleveland 20 13 179 65.0 1 0 48 110.2 W, 27-3 11/7/04 PHILADELPHIA 18 11 183 61.1 2 1 47 109.3 W, 27-3 12/214/14 at Atlanta 35 27 360 77.1 0 0 44 109.2 W, 27-20 12/211/05 CHICAGO 20 13 173 65.0 1 0 45 109.0 W, 21-9 11/22/09 at Kansas City 42 32 398 76.2 3 2 41 109.0 L, 27-24 10/19/08 at Cincinnati 28 17 216 60.7 2 0 50t 108.6 W, 38-10 10/21/07 at Denver 35 24 290 68.6 4 2 40 108.0 L, 31-28 10/10/04 CLEVELAND 21 16 231 76.2 1 1 48 107.4 W, 34-23 10/20/13 BALTIMORE 23 17 160 73.9 1 0 19 107.2 W, 19-16 10/21/07 at Denver 35 24 290 68.6 4 2 40 108.0 L, 31-28 10/10/04 at Cincinnati 21 15 138 71.4 1 0 26 104.9 W, 19-14 10/51/4 at Jacksonville 36 26 273 72.2 1 0 30 103.1 W, 17-9											
11/9/09											
9/18/11 SEATTLE 30 22 298 73.3 1 0 53 115.7 W, 24-0 9/9/07 at Cleveland 23 12 161 52.2 4 0 40 114.3 W, 34-7 12/8/13 MIAMI 39 23 349 58.9 3 0 62 114.2 L, 34-28 10/20/14 HOUSTON 33 23 265 69.7 2 0 43 113.8 W, 30-23 10/13/13 at N.Y. Jets 30 23 264 76.7 1 0 55t 113.8 W, 19-6 10/18/09 CLEVELAND 35 23 417 65.7 2 1 52t 113.6 W, 28-14 10/17/10 CLEVELAND 27 16 257 59.3 3 1 50 112.7 W, 28-14 10/17/10 CLEVELAND 27 16 257 59.3 3 1 50 112.7 W, 28-19 12/21/14 KANSAS CITY 25 18 220 72.0 1 0 44 112.1 W, 20-12 12/23/10 CAROLINA 32 22 396 68.8 1 0 43t 111.5 W, 27-3 9/14/08 at Cleveland 20 13 179 65.0 1 0 48 110.2 W, 10-6 10/28/07 at Cincinnati 26 19 230 73.1 2 1 42 109.5 W, 24-13 11/7/04 PHILADELPHIA 18 11 183 61.1 2 1 47 109.3 W, 27-3 12/14/14 at Atlanta 35 27 360 77.1 0 0 44 109.2 W, 27-20 12/11/105 CHICAGO 20 13 173 65.0 1 0 45 109.0 W, 21-9 11/22/09 at Kansas City 42 32 398 76.2 3 2 41 109.0 W, 21-9 11/22/09 at Kansas City 42 32 398 76.2 3 2 41 109.0 W, 21-9 11/22/09 at Cincinnati 28 17 216 60.7 2 0 50t 108.6 W, 38-10 10/21/07 at Denver 35 24 290 68.6 4 2 40 108.0 L, 27-24 10/19/08 at Cincinnati 28 17 216 60.7 2 0 50t 108.6 W, 38-10 10/21/07 at Denver 35 24 290 68.6 4 2 40 108.0 L, 31-28 10/10/04 CLEVELAND 21 16 231 76.2 1 1 48 107.4 W, 34-23 10/20/13 BALTIMORE 23 17 160 73.9 1 0 19 107.2 W, 19-16 12/7/06 CLEVELAND 21 16 231 76.2 1 1 48 107.4 W, 34-23 10/20/13 BALTIMORE 23 17 160 73.9 1 0 19 107.2 W, 19-16 12/7/06 CLEVELAND 21 11 22/5 52.0 1 0 49t 106.2 W, 27-7 10/2/05 at San Diego 26 17 22/5 65.4 1 0 30 103.1 W, 17-9 11/2/104 at Cincinnati 21 15 138 71.4 1 0 26 104.9 W, 19-14 10/5/14 at Jacksonville 36 26 273 72.2 1 0 30 103.1 W, 17-9 11/2/104 at Cieveland 36 24 349 66.7 3 2 66 102.7 W, 28-12 11/2/104 at Cieveland 36 24 349 66.7 3 2 66 102.7 W, 28-12 11/2/104 at Cieveland 36 24 349 66.7 3 2 66 102.7 W, 28-12 11/2/104 at Cieveland 36 24 349 66.7 3 2 66 102.7 W, 28-12 11/2/104 at Cieveland 36 24 349 66.7 3 2 66 102.7 W, 28-12 11/2/104 at Cieveland 36 24 349 66.7 3 2 6 66 102.7 W, 28-12 11/2/104 at Cieveland 36 24 349 66.7 3 2											
9/9/07 at Cleveland 23 12 161 52.2 4 0 40 114.3 W, 34-7 12/8/13 MIAMI 39 23 349 58.9 3 0 62 114.2 L, 34-28 10/20/14 HOUSTON 33 23 265 69.7 2 0 43 113.8 W, 30-23 10/13/13 at N.Y. Jets 30 23 264 76.7 1 0 55t 113.8 W, 19-6 10/18/109 CLEVELAND 35 23 417 65.7 2 1 52t 113.6 W, 28-14 10/17/10 CLEVELAND 27 16 257 59.3 3 1 50 112.7 W, 28-10 9/21/14 at Carolina 30 22 196 73.3 2 0 30 112.6 W, 37-19 12/21/14 KANSAS CITY 25 18 220 72.0 1 0 44 112.1 W, 20-12 12/23/10 CAROLINA 32 22 320 68.8 1 0 43t 111.5 W, 27-3 9/14/08 at Cleveland 20 13 179 65.0 1 0 48 110.2 W, 10-6 10/28/07 at Cincinnati 26 19 230 73.1 2 1 42 109.5 W, 24-13 11/7/04 PHILADELPHIA 18 11 183 61.1 2 1 47 109.3 W, 27-3 12/14/14 at Atlanta 35 27 360 77.1 0 0 44 109.2 W, 27-20 11/22/109 at Kansas City 42 32 398 76.2 3 2 41 109.0 W, 21-9 11/22/107 at Denver 35 24 290 68.6 4 2 40 108.0 L, 31-28 10/10/107 at Denver 35 24 290 68.6 4 2 40 108.0 L, 31-28 10/10/107 at Denver 35 24 290 68.6 4 2 40 108.0 L, 31-28 10/10/107 BALTIMORE 23 17 160 73.9 1 0 19 107.2 W, 19-16 10/27/10 at San Diego 26 17 225 65.4 1 0 30 103.1 W, 17-9 11/27/106 CLEVELAND 21 11 225 52.0 1 0 49t 106.2 W, 27-7 10/2/05 at San Diego 26 17 225 65.4 1 0 30 103.1 W, 17-9 11/3/16 at Cleveland 36 24 349 66.7 3 2 66 102.7 W, 28-12 11/2/10 at Cleveland 36 24 349 66.7 3 2 66 102.7 W, 28-12 11/2/10 at Cleveland 36 24 349 66.7 3 2 66 102.7 W, 28-12 11/2/10 at Cleveland 36 24 349 66.7 3 2 66 102.7 W, 28-12 11/2/10 at Cleveland 36 24 349 66.7 3 2 66 102.7 W, 27-13 11/2/10 at Cleveland 36 24 349 66.7 3 2 66 102.7 W, 28-12 11/2/10 at Cleveland 36 24 349 66.7 3 2 66 102.7 W, 28-12 11/2/10 at Cleveland 36 24 349 66.7 3 2 66 102.7 W, 28-12 11/2/10 at Cleveland 36 24 349 66.7 3 2 66 102.7 W, 28-12 11/2/10 at Cleveland 36 24 349 66.7 3 2 66 102.7 W, 28-12 11/2/10 at Cleveland 36 24 349 66.7 3 2 66 102.7 W, 28-12 11/2/11 at Cleveland 36 24 349 66.7 3 2 66 102.7 W, 28-12 11/2/11 at Cleveland 36 24 349 66.7 3 2 66 102.7 W, 28-12 11/2/11 at Cleveland 36 24 349 66.7 3 2 66 102.7 W, 28-12 11/2/11 at Cleveland 34 22 217 64.7 2											
12/8/13											
10/20/14 HOUSTON 33 23 265 69.7 2 0 43 113.8 W, 30-23 10/13/13 at N.Y. Jets 30 23 264 76.7 1 0 55t 113.8 W, 19-6 10/18/09 CLEVELAND 35 23 417 65.7 2 1 52t 113.6 W, 28-14 10/17/10 CLEVELAND 27 16 257 59.3 3 1 50 112.7 W, 28-14 10/17/14 at Carolina 30 22 196 73.3 2 0 30 112.6 W, 37-19 12/2/3/10 CAROLINA 32 22 320 68.8 1 0 43t 111.5 W, 27-3 9/14/08 at Cieveland 20 13 179 65.0 1 0 48 110.2 W, 10-6 10/28/07 at Cincinnati 26 19 230 73.1 2 1 42 <td></td> <td></td> <td></td> <td></td> <td></td> <td></td> <td></td> <td></td> <td></td> <td></td> <td></td>											
10/13/13 at N.Y. Jets 30 23 264 76.7 1 0 55t 113.8 W, 19-6 10/18/09 CLEVELAND 35 23 417 65.7 2 1 52t 113.6 W, 28-14 10/17/10 CLEVELAND 27 16 257 59.3 3 1 50 112.7 W, 28-10 9/21/14 at Carolina 30 22 196 73.3 2 0 30 112.6 W, 37-19 12/21/14 KANSAS CITY 25 18 220 72.0 1 0 44 112.1 W, 20-12 12/23/10 CAROLINA 32 22 320 68.8 1 0 43t 111.5 W, 27-3 9/14/08 at Cleveland 20 13 179 65.0 1 0 48 110.2 W, 10-6 10/28/07 at Cincinnati 26 19 230 73.1 2 1 42 </td <td></td> <td></td> <td></td> <td></td> <td></td> <td></td> <td></td> <td></td> <td></td> <td></td> <td></td>											
10/18/09 CLEVELAND 35 23 417 65.7 2 1 52t 113.6 W, 28-14 10/17/10 CLEVELAND 27 16 257 59.3 3 1 50 112.7 W, 28-10 9/21/14 at Carolina 30 22 196 73.3 2 0 30 112.6 W, 37-19 12/21/14 KANSAS CITY 25 18 220 72.0 1 0 44 112.1 W, 20-12 12/23/10 CAROLINA 32 22 320 68.8 1 0 43t 111.5 W, 27-3 9/14/08 at Cleveland 20 13 179 65.0 1 0 48 110.2 W, 10-6 10/28/07 at Cincinnati 26 19 230 73.1 2 1 42 109.5 W, 24-13 11/7/04 PHILADELPHIA 18 11 183 61.1 2 1 47 109.3 W, 27-3 12/14/14 at Atlanta 35 27 360 77.1 0 0 44 109.2 W, 27-20 12/11/05 CHICAGO 20 13 173 65.0 1 0 45 109.0 W, 21-9 11/22/09 at Kansas City 42 32 398 76.2 3 2 41 109.0 L, 27-24 10/19/08 at Cincinnati 28 17 216 60.7 2 0 50t 108.6 W, 38-10 10/21/07 at Denver 35 24 290 68.6 4 2 40 108.0 L, 31-28 10/10/04 CLEVELAND 21 16 231 76.2 1 1 48 107.4 W, 34-23 10/20/13 BALTIMORE 23 17 160 73.9 1 0 19 107.2 W, 19-16 9/23/07 SAN FRANCISCO 20 13 160 65.0 1 0 49t 106.2 W, 37-16 12/7/06 CLEVELAND 21 11 225 52.0 1 0 49t 106.2 W, 37-16 12/7/06 CLEVELAND 21 11 225 52.0 1 0 49t 106.2 W, 37-16 12/7/06 CLEVELAND 21 11 225 52.0 1 0 49t 106.2 W, 37-16 12/7/06 CLEVELAND 21 15 138 71.4 1 0 26 104.9 W, 19-14 10/5/14 at Jacksonville 36 26 273 72.2 1 0 30 103.1 W, 17-9 1/3/16 at Cleveland 36 24 349 66.7 3 2 66 102.7 W, 28-12 11/24/13 at Cleveland 34 22 217 64.7 2 0 41t 102.2 W, 27-11 11/24/13 at Cleveland 34 22 217 64.7 2 0 41t 102.2 W, 27-11 11/24/13 at Cleveland 34 22 217 64.7 2 0 41t 102.2 W, 27-11 11/24/13 at Cleveland 34 22 217 64.7 2 0											
10/17/10 CLEVELAND 27 16 257 59.3 3 1 50 112.7 W, 28-10 9/21/14 at Carolina 30 22 196 73.3 2 0 30 112.6 W, 37-19 12/21/14 KANSAS CITY 25 18 220 72.0 1 0 44 112.1 W, 20-12 12/23/10 CAROLINA 32 22 320 68.8 1 0 43t 111.5 W, 27-3 9/14/08 at Cleveland 20 13 179 65.0 1 0 48 110.2 W, 10-6 10/28/07 at Cincinnati 26 19 230 73.1 2 1 42 109.5 W, 24-13 11/7/04 PHILADELPHIA 18 11 183 61.1 2 1 47 109.3 W, 27-3 12/14/14 at Atlanta 35 27 360 77.1 0 0 44 <td></td> <td></td> <td></td> <td></td> <td></td> <td></td> <td></td> <td></td> <td></td> <td></td> <td></td>											
9/21/14 at Carolina 30 22 196 73.3 2 0 30 112.6 W, 37-19 12/21/14 KANSAS CITY 25 18 220 72.0 1 0 44 112.1 W, 20-12 12/23/10 CAROLINA 32 22 320 68.8 1 0 43t 111.5 W, 27-3 9/14/08 at Cleveland 20 13 179 65.0 1 0 48 110.2 W, 10-6 10/28/07 at Cincinnati 26 19 230 73.1 2 1 42 109.5 W, 24-13 11/704 PHILADELPHIA 18 11 183 61.1 2 1 47 109.3 W, 27-3 12/14/14 at Atlanta 35 27 360 77.1 0 0 44 109.2 W, 27-20 12/11/05 CHICAGO 20 13 173 65.0 1 0 45 109.0 W, 21-9 11/22/09 at Kansas City 42 32 398 76.2 3 2 41 109.0 W, 21-9 11/22/09 at Kansas City 42 32 398 76.2 3 2 41 109.0 L, 27-24 10/19/08 at Cincinnati 28 17 216 60.7 2 0 50t 108.6 W, 38-10 10/21/07 at Denver 35 24 290 68.6 4 2 40 108.0 L, 31-28 10/10/04 CLEVELAND 21 16 231 76.2 1 1 48 107.4 W, 34-23 10/20/13 BALTIMORE 23 17 160 73.9 1 0 19 107.2 W, 19-16 9/23/07 SAN FRANCISCO 20 13 160 65.0 1 0 29 106.2 W, 37-16 12/7/06 CLEVELAND 21 11 225 52.0 1 0 49t 106.2 W, 37-16 12/7/06 CLEVELAND 21 11 225 52.0 1 0 49t 106.2 W, 37-16 12/7/06 CLEVELAND 21 15 138 71.4 1 0 26 104.9 W, 19-14 10/5/14 at Jacksonville 36 26 273 72.2 1 0 30 103.1 W, 17-9 1/3/16 at Cleveland 36 24 349 66.7 3 2 66 102.7 W, 28-12 11/24/13 at Cleveland 34 22 217 64.7 2 0 41t 102.2 W, 27-11											
12/21/14 KANSAS CITY 25 18 220 72.0 1 0 44 112.1 W, 20-12 12/23/10 CAROLINA 32 22 320 68.8 1 0 43t 111.5 W, 27-3 9/14/08 at Cleveland 20 13 179 65.0 1 0 48 110.2 W, 10-6 10/28/07 at Cincinnati 26 19 230 73.1 2 1 42 109.5 W, 24-13 11/7/04 PHILADELPHIA 18 11 183 61.1 2 1 47 109.3 W, 27-3 12/14/14 at Atlanta 35 27 360 77.1 0 0 44 109.2 W, 27-3 12/14/14 at Atlanta 35 27 360 77.1 0 0 44 109.2 W, 27-20 12/11/05 CHICAGO 20 13 173 65.0 1 0 45											
12/23/10 CAROLINA 32 22 320 68.8 1 0 43t 111.5 W, 27-3 9/14/08 at Cleveland 20 13 179 65.0 1 0 48 110.2 W, 10-6 10/28/07 at Cincinnati 26 19 230 73.1 2 1 42 109.5 W, 24-13 11/7/04 PHILADELPHIA 18 11 183 61.1 2 1 47 109.3 W, 27-3 12/14/14 at Atlanta 35 27 360 77.1 0 0 44 109.2 W, 27-20 12/11/05 CHICAGO 20 13 173 65.0 1 0 45 109.0 W, 27-20 11/22/09 at Kansas City 42 32 398 76.2 3 2 41 109.0 L, 27-24 10/19/08 at Cincinnati 28 17 216 60.7 2 0 50											
9/14/08 at Cleveland 20 13 179 65.0 1 0 48 110.2 W, 10-6 10/28/07 at Cincinnati 26 19 230 73.1 2 1 42 109.5 W, 24-13 11/7/04 PHILADELPHIA 18 11 183 61.1 2 1 47 109.3 W, 27-3 12/14/14 at Atlanta 35 27 360 77.1 0 0 44 109.2 W, 27-20 12/11/05 CHICAGO 20 13 173 65.0 1 0 45 109.0 W, 21-9 11/22/09 at Kansas City 42 32 398 76.2 3 2 41 109.0 L, 27-24 10/19/08 at Cincinnati 28 17 216 60.7 2 0 50t 108.6 W, 38-10 10/21/07 at Denver 35 24 290 68.6 4 2 40 108.0 L, 31-28 10/10/04 CLEVELAND 21 16 231 76.2 1 1 48 107.4 W, 34-23 10/20/13 BALTIMORE 23 17 160 73.9 1 0 19 107.2 W, 19-16 9/23/07 SAN FRANCISCO 20 13 160 65.0 1 0 29 106.2 W, 37-16 12/7/06 CLEVELAND 21 11 225 52.0 1 0 49t 106.2 W, 27-7 10/2/05 at San Diego 26 17 225 65.4 1 0 33 105.4 W, 24-22 11/21/04 at Cincinnati 21 15 138 71.4 1 0 26 104.9 W, 19-14 10/5/14 at Jacksonville 36 26 273 72.2 1 0 30 103.1 W, 17-9 1/3/16 at Cleveland 36 24 349 66.7 3 2 66 102.7 W, 28-12 11/24/13 at Cleveland 34 22 217 64.7 2 0 41t 102.2 W, 27-11											
10/28/07 at Cincinnati 26 19 230 73.1 2 1 42 109.5 W, 24-13 11/7/04 PHILADELPHIA 18 11 183 61.1 2 1 47 109.3 W, 27-3 12/14/14 at Atlanta 35 27 360 77.1 0 0 44 109.2 W, 27-20 12/11/05 CHICAGO 20 13 173 65.0 1 0 45 109.0 W, 21-9 11/22/09 at Kansas City 42 32 398 76.2 3 2 41 109.0 L, 27-24 10/19/08 at Cincinnati 28 17 216 60.7 2 0 50t 108.6 W, 38-10 10/21/07 at Denver 35 24 290 68.6 4 2 40 108.0 L, 31-28 10/10/04 CLEVELAND 21 16 231 76.2 1 1 48											
11/7/04 PHILADELPHIA 18 11 183 61.1 2 1 47 109.3 W, 27-3 12/14/14 at Atlanta 35 27 360 77.1 0 0 44 109.2 W, 27-20 12/11/05 CHICAGO 20 13 173 65.0 1 0 45 109.0 W, 21-9 11/22/09 at Kansas City 42 32 398 76.2 3 2 41 109.0 L, 27-24 10/19/08 at Cincinnati 28 17 216 60.7 2 0 50t 108.6 W, 38-10 10/21/07 at Denver 35 24 290 68.6 4 2 40 108.0 L, 31-28 10/10/04 CLEVELAND 21 16 231 76.2 1 1 48 107.4 W, 34-23 10/20/13 BALTIMORE 23 17 160 73.9 1 0 19 <td></td> <td></td> <td></td> <td></td> <td></td> <td></td> <td></td> <td></td> <td></td> <td></td> <td></td>											
12/14/14 at Atlanta 35 27 360 77.1 0 0 44 109.2 W, 27-20 12/11/05 CHICAGO 20 13 173 65.0 1 0 45 109.0 W, 21-9 11/22/09 at Kansas City 42 32 398 76.2 3 2 41 109.0 L, 27-24 10/19/08 at Cincinnati 28 17 216 60.7 2 0 50t 108.6 W, 38-10 10/21/07 at Denver 35 24 290 68.6 4 2 40 108.0 L, 31-28 10/10/04 CLEVELAND 21 16 231 76.2 1 1 48 107.4 W, 34-23 10/20/13 BALTIMORE 23 17 160 73.9 1 0 19 107.2 W, 19-16 9/23/07 SAN FRANCISCO 20 13 160 65.0 1 0 29 </td <td></td> <td></td> <td></td> <td></td> <td></td> <td></td> <td></td> <td></td> <td></td> <td></td> <td></td>											
12/11/05 CHICAGO 20 13 173 65.0 1 0 45 109.0 W, 21-9 11/22/09 at Kansas City 42 32 398 76.2 3 2 41 109.0 L, 27-24 10/19/08 at Cincinnati 28 17 216 60.7 2 0 50t 108.6 W, 38-10 10/21/07 at Denver 35 24 290 68.6 4 2 40 108.0 L, 31-28 10/10/04 CLEVELAND 21 16 231 76.2 1 1 48 107.4 W, 34-23 10/20/13 BALTIMORE 23 17 160 73.9 1 0 19 107.2 W, 19-16 9/23/07 SAN FRANCISCO 20 13 160 65.0 1 0 29 106.2 W, 37-16 12/7/06 CLEVELAND 21 11 225 52.0 1 0 49t <td></td> <td></td> <td></td> <td></td> <td></td> <td></td> <td></td> <td></td> <td></td> <td></td> <td></td>											
11/22/09 at Kansas City 42 32 398 76.2 3 2 41 109.0 L, 27-24 10/19/08 at Cincinnati 28 17 216 60.7 2 0 50t 108.6 W, 38-10 10/21/07 at Denver 35 24 290 68.6 4 2 40 108.0 L, 31-28 10/10/04 CLEVELAND 21 16 231 76.2 1 1 48 107.4 W, 34-23 10/20/13 BALTIMORE 23 17 160 73.9 1 0 19 107.2 W, 19-16 9/23/07 SAN FRANCISCO 20 13 160 65.0 1 0 29 106.2 W, 37-16 12/7/06 CLEVELAND 21 11 225 52.0 1 0 49t 106.2 W, 27-7 10/2/05 at San Diego 26 17 225 65.4 1 0 33 105.4 W, 24-22 11/21/04 at Cincinnati 21 15 138 71.4 1 0 26 104.9 W, 19-14 10/5/14 at Jacksonville 36 26 273											
10/19/08 at Cincinnati 28 17 216 60.7 2 0 50t 108.6 W, 38-10 10/21/07 at Denver 35 24 290 68.6 4 2 40 108.0 L, 31-28 10/10/04 CLEVELAND 21 16 231 76.2 1 1 48 107.4 W, 34-23 10/20/13 BALTIMORE 23 17 160 73.9 1 0 19 107.2 W, 19-16 9/23/07 SAN FRANCISCO 20 13 160 65.0 1 0 29 106.2 W, 37-16 12/7/06 CLEVELAND 21 11 225 52.0 1 0 49t 106.2 W, 27-7 10/2/05 at San Diego 26 17 225 65.4 1 0 33 105.4 W, 24-22 11/21/04 at Cincinnati 21 15 138 71.4 1 0 26											L, 27-24
10/21/07 at Denver 35 24 290 68.6 4 2 40 108.0 L, 31-28 10/10/04 CLEVELAND 21 16 231 76.2 1 1 48 107.4 W, 34-23 10/20/13 BALTIMORE 23 17 160 73.9 1 0 19 107.2 W, 19-16 9/23/07 SAN FRANCISCO 20 13 160 65.0 1 0 29 106.2 W, 37-16 12/7/06 CLEVELAND 21 11 225 52.0 1 0 49t 106.2 W, 27-7 10/2/05 at San Diego 26 17 225 65.4 1 0 33 105.4 W, 24-22 11/21/04 at Cincinnati 21 15 138 71.4 1 0 26 104.9 W, 19-14 10/5/14 at Jacksonville 36 26 273 72.2 1 0 30 <td< td=""><td></td><td></td><td></td><td></td><td></td><td></td><td></td><td></td><td></td><td></td><td></td></td<>											
10/10/04 CLEVELAND 21 16 231 76.2 1 1 48 107.4 W, 34-23 10/20/13 BALTIMORE 23 17 160 73.9 1 0 19 107.2 W, 19-16 9/23/07 SAN FRANCISCO 20 13 160 65.0 1 0 29 106.2 W, 37-16 12/7/06 CLEVELAND 21 11 225 52.0 1 0 49t 106.2 W, 27-7 10/2/05 at San Diego 26 17 225 65.4 1 0 33 105.4 W, 24-22 11/21/04 at Cincinnati 21 15 138 71.4 1 0 26 104.9 W, 19-14 10/5/14 at Jacksonville 36 26 273 72.2 1 0 30 103.1 W, 17-9 1/3/16 at Cleveland 36 24 349 66.7 3 2 66											
10/20/13 BALTIMORE 23 17 160 73.9 1 0 19 107.2 W, 19-16 9/23/07 SAN FRANCISCO 20 13 160 65.0 1 0 29 106.2 W, 37-16 12/7/06 CLEVELAND 21 11 225 52.0 1 0 49t 106.2 W, 27-7 10/2/05 at San Diego 26 17 225 65.4 1 0 33 105.4 W, 24-22 11/21/04 at Cincinnati 21 15 138 71.4 1 0 26 104.9 W, 19-14 10/5/14 at Jacksonville 36 26 273 72.2 1 0 30 103.1 W, 17-9 1/3/16 at Cleveland 36 24 349 66.7 3 2 66 102.7 W, 28-12 11/24/13 at Cleveland 34 22 217 64.7 2 0 41t 102.2 W, 27-11			21				1				
9/23/07 SAN FRANCISCO 20 13 160 65.0 1 0 29 106.2 W, 37-16 12/7/06 CLEVELAND 21 11 225 52.0 1 0 49t 106.2 W, 27-7 10/2/05 at San Diego 26 17 225 65.4 1 0 33 105.4 W, 24-22 11/21/04 at Cincinnati 21 15 138 71.4 1 0 26 104.9 W, 19-14 10/5/14 at Jacksonville 36 26 273 72.2 1 0 30 103.1 W, 17-9 1/3/16 at Cleveland 36 24 349 66.7 3 2 66 102.7 W, 28-12 11/24/13 at Cleveland 34 22 217 64.7 2 0 41t 102.2 W, 27-11	10/20/13	BALTIMORE		17							
12/7/06 CLEVELAND 21 11 225 52.0 1 0 49t 106.2 W, 27-7 10/2/05 at San Diego 26 17 225 65.4 1 0 33 105.4 W, 24-22 11/21/04 at Cincinnati 21 15 138 71.4 1 0 26 104.9 W, 19-14 10/5/14 at Jacksonville 36 26 273 72.2 1 0 30 103.1 W, 17-9 1/3/16 at Cleveland 36 24 349 66.7 3 2 66 102.7 W, 28-12 11/24/13 at Cleveland 34 22 217 64.7 2 0 41t 102.2 W, 27-11											
10/2/05 at San Diego 26 17 225 65.4 1 0 33 105.4 W, 24-22 11/21/04 at Cincinnati 21 15 138 71.4 1 0 26 104.9 W, 19-14 10/5/14 at Jacksonville 36 26 273 72.2 1 0 30 103.1 W, 17-9 1/3/16 at Cleveland 36 24 349 66.7 3 2 66 102.7 W, 28-12 11/24/13 at Cleveland 34 22 217 64.7 2 0 41t 102.2 W, 27-11	12/7/06	CLEVELAND	21	11	225	52.0	1		49t	106.2	W, 27-7
10/5/14 at Jacksonville 36 26 273 72.2 1 0 30 103.1 W, 17-9 1/3/16 at Cleveland 36 24 349 66.7 3 2 66 102.7 W, 28-12 11/24/13 at Cleveland 34 22 217 64.7 2 0 41t 102.2 W, 27-11											
1/3/16 at Cleveland 36 24 349 66.7 3 2 66 102.7 W, 28-12 11/24/13 at Cleveland 34 22 217 64.7 2 0 41t 102.2 W, 27-11											
11/24/13 at Cleveland 34 22 217 64.7 2 0 41t 102.2 W, 27-11											
											W, 28-12
12/17/06 at Carolina 17 10 125 58.8 1 0 21 101.3 W, 37-3											
	12/17/06	at Carolina	17	10	125	58.8	1	0	21	101.3	W, 37-3

10/3/04 9/7/14 10/5/08	CINCINNATI CLEVELAND at Jacksonville	25 34 41	17 23 26	174 365 309	68.0 67.6 63.4	1 1 3	0 1 1	30 41 48t	101.1 100.7 100.6	W, 28-17 W, 30-27 W, 26-21
	art vs. Cleveland					·				,
POSTSEA	SON - 3 (3-0)									
1/8/06	at Cincinnati	19	14	208	73.7	3	0	54	148.7	W, 31-17
1/22/06	at Denver	29	21	275	72.4	2	0	30	124.9	W, 34-17
1/15/11	BALTIMORE	32	19	226	59.4	2	0	58	101.8	W, 31-24
5 /			ROETHL		R IN CLOS			ING POSTS		
Date 10/17/04	Opponer at Dalla			Score 24-20		Resi	ult W	Marg	in -4	
11/21/04	at Cincinna			19-14			W		-5	
12/5/04	at Jacksonvill			17-16			W		-1	
12/18/05 1/15/05	at N.Y. Giant N.Y. JETS *			33-30 20-17			W W		-3 -3	
9/25/05	NEW ENGLAN			23-20			L		-3	
10/10/05	at San Dieg			24-22			W		-2	
10/31/05 1/15/06	BALTIMOR at Indianapolis			20-19 21-18			W W		-1 -3	
10/22/06	at Malanapolis		4	1-38 (OT)			L		-3	
11/19/06	at Clevelan			24-20			W		-4	
12/31/06 10/21/07	at Cincinna at Denve		2	23-17 (OT) 31-28			W L		-6 -3	
11/11/07	CLEVELAN			31-28			W		-3 -3	
11/18/07	at N.Y. Jet	ts	1	9-16 (OT)			L		-3	
11/26/07 1/5/08	MIAN JACKSONVILLE			3-0 31-29			W L		-3 -2	
9/14/08	at Clevelan			10-6			W		-2 -4	
9/29/08	BALTIMORE		2	23-20 (OT)			W		-3	
10/5/08 11/9/08	at Jacksonvill			26-21 24-20			W L		⊦5 -4	
11/16/08	SAN DIEG			11-10			W		-1 -1	
12/14/08	at Baltimor			13-9			W		-4	
2/1/08 9/10/09	vs. Arizona TENNESSE		1	27-23 3-10 (OT)			W W		-4 -3	
9/20/09	at Chicag		'	17-14			L		-3	
9/27/09	at Cincinna			23-20			L		-3	
11/22/09 12/6/09	at Kansas Cit OAKLAN	•		27-24 27-24			L L	•	-3 -3	
12/20/09	GREEN BA			27-26			w		·1	
12/27/09	BALTIMOR			23-20			W		-3	
10/24/10 11/8/10	at Mian at Cincinna			23-22 27-21			W W		-1 -6	
11/28/10	at Buffalo	*	1	9-16 (OT)			W	4	-3	
12/5/10 12/19/10	at Baltimor			13-10 22-17			W L		-3	
1/23/11	N.Y. JET N.Y. JETS			24-19			W		-5 -5	
2/5/11	vs. Green Bay	#		31-25			L		-6	
9/25/11 10/16/11	at Indianapoli JACKSONVILL			23-20 17-13			W W		⊦3 ⊦4	
11/6/11	BALTIMOR			23-20			L		-3	
11/27/11	at Kansas Cit			13-9			W		-4	
1/1/12 1/8/12	at Clevelan at Denver		2	13-9 29-23 (OT)			W L		-4 -6	
9/23/12	at Oaklan		2	34-31			Ĺ		-3	
10/7/12	PHILADELPHI.			16-14			W		-2	
10/11/12 11/4/12	at Tennesse at N.Y. Giant			26-23 24-20			L W		-3 -4	
11/4/12	KANSAS CITY		1	6-13 (OT)			W		- 4 -3	
12/16/12	at Dallas	S*		27-24 (OT)			L		-3	
12/23/12 10/20/13	CINCINNAT BALTIMOR			13-10 19-16			L W		-3 -3	
10/20/13	at Oaklan			21-18			L		-3	
11/28/13	at Baltimor	e		22-20			L		-2	
12/8/13 9/7/14	MIAN CLEVELANI			34-28 30-27			L W		-6 -3	
9/28/14	TAMPA BA			27-24			L		-3	

11/17/14	at Tennessee	27-24	W	+3
11/30/14	NEW ORLEANS	35-32	L	-3
9/27/15	at St. Louis	12-6	W	+6
11/1/15	CINCINNATI	16-10	L	-6
11/8/15	OAKLAND	38-35	W	+3
12/27/15	at Baltimore	20-17	L	-3
1/9/16	at Cincinnati#	18-16	W	+2

*Overtime #Postseason

Overall Record in Games Decided By Six Points or Less: 39-25

ROETHLISBERGER'S MISCELLANEOUS CAREER STATISTICS

Roethlisberger's Career Touchdown Passes (By Target): (294 Total) REGULAR SEASON – 272

Heath Miller (41); Hines Ward (40); Antonio Brown (38); Mike Wallace (29); Santonio Holmes (18); Jerricho Cotchery (12); Martavis Bryant (11); Emmanuel Sanders (11); Nate Washington (11); Matt Spaeth (7); Plaxico Burress (6); Markus Wheaton (6); Mewelde Moore (4); Willie Parker (4); Jerame Tuman (4); Le'Veon Bell (3); Najeh Davenport (3); Antwaan Randle El (3); Will Johnson (2); Rashard Mendenhall (2); Leonard Pope (2); Isaac Redman (2); Jay Riemersma (2); Verron Haynes (1); Darrius Heyward-Bey (1); Jesse James (1); David Johnson (1); Dan Kreider (1); Lance Moore (1); Quincy Morgan (1); Derek Moye (1); Michael Palmer (1); Weslye Saunders (1); Cedrick Wilson (1).

POSTSEASON - 22

Hines Ward (6); Heath Miller (4); Santonio Holmes (3); Martavis Bryant (2); Cedrick Wilson (2); Plaxico Burress (1); Jerricho Cotchery (1); Willie Parker (1); Antwaan Randle El (1); Mike Wallace (1).

Roethlisberger's Career Rushing Touchdowns: (18 Total)

REGULAR SEASON - 15

ILCOLAILO			
Date	Opponent	Play	Result
10/10/04	CLEVELAND	Roethlisberger 6-yd. run	W, 34-23
10/10/05	at San Diego	Roethlisberger 7-yd. run	W, 24-22
12/18/05	at Minnesota	Roethlisberger 3-yd. run	W, 18-3
1/1/06	DETROIT	Roethlisberger 7-yd. run	W, 35-21
12/7/06	CLEVELAND	Roethlisberger 2-yd. run	W, 27-7
12/17/06	at Carolina	Roethlisberger 1-yd. run	W, 37-3
11/11/07	CLEVELAND	Roethlisberger 30-yd. run	W, 31-28
12/2/07	CINCINNATI	Roethlisberger 6-yd. run	W, 24-10
11/3/08	at Washington	Roethlisberger 1-yd. run	W, 23-6
11/20/08	CINCINNATI	Roethlisberger 8-yd. run	W, 27-10
9/20/09	at Chicago	Roethlisberger 2-yd. run	L, 17-14
9/27/09	at Cincinnati	Roethlisberger 1-yd. run	L, 23-20
11/21/10	OAKLAND	Roethlisberger 16-yd. run	W, 35-3
12/23/10	CAROLINA	Roethlisberger 1-yd. run	W, 27-3
12/22/13	at Green Bay	Roethlisberger 13-yd. run	W, 38-31

POSTSEASON - 3

Date	Opponent	Play	Result
1/2/06	at Denver	Roethlisberger 4-yd. run	W, 34-17
2/5/06	vs. Seattle	Roethlisberger 1-yd. run	W, 21-10
1/23/11	N.Y. JETS	Roethlisberger 2-yd. run	W, 24-19

QB MIKE VICK

VICK'S CAREER 300-YARD PASSING GAMES (12)

				VICK'S C	,,		, ,,,,,,,,,,,,,,,,,,,,,,,,,,,,,,,,,,,,,	· (.	=,	
	<u>R SEASON – 12 (6</u>									
Date	Opponent		Cmp	Yds	Pct	TD	Int	Lg	Rtg	Result
12/22/02	DETROIT	38	20	337	52.6	2	1	60	89.5	W
11/20/05	TAMPA BAY	38	21	306	55.3	2	0	54	99.2	L
11/15/10	at Washington	28	20	333	71.4	4	0	88	150.7	W
11/28/10	at Chicago	44	29	333	65.9	2	1	30	94.2	L
12/2/10	HOUSTON	33	22	302	66.7	2	1	40	103.3	W
	SAN FRANCISCO	46	30	416	65.2	2	1	61	99.5	L
10/9/11	at Buffalo	40	26	315	65.0	2	4	35	66.1	L
9/9/12	at Cleveland	56	29	317	51.8	2	4	46	51.0	W
9/16/12	BALTIMORE	32	23	371	71.9	1	2	49	94.7	W
10/14/12	DETROIT	46	28	311	60.9	2	2	70	77.4	L
1/1/12	WASHINGTON	39	24	335	61.5	3	1	62	104.1	W
9/15/13	SAN DIEGO	36	23	428	63.9	2	0	70	123.4	L
				VICK'S	CAREER	8+ TOUCH	HDOWN GA	MES (7)		
	R SEASON - 7 (6-			V I		TD			D. ('	
Date	Opponent	Att	Comp	Yds	Pct	TD	Int	LG	Rating	Result
10/22/06	PITTSBURGH	30	18	232	60.0	4	2	31	96.1	W
10/29/06	at Cincinnati	27	19	291	70.4	3	0	32	142.7	W
12/16/06	DALLAS	24	16	237	66.7	4	1	52	121.0	L
9/26/10	at Jacksonville	31	17	291	54.8	3	0	61	119.2	W
11/15/10	at Washington	28	20	333	71.4	4	0	88	150.7	W
12/19/10	at N.Y. Giants	35	21	242	60.0	3	1	65	97.6	W
1/1/12	WASHINGTON	39	24	335	61.5	3	1	62	104.1	W
				VIC	Z'C 400 VAI	on nucu	INC CAME	C (44)		
REGUI AI	R SEASON - 10 (8	-2)		VICI	K'S 100-YAI	אט אטאח	ING GAME	3 (11)		
Date	Opponent	-,	Att		Yds		Avg		TDs	Resul
12/1/02	at Minnesota		10		173		17.3		2	W
12/7/03	CAROLINA		14		141		10.1		1	W
9/19/04	ST. LOUIS		12		109		9.1		0	W
10/31/04	at Denver		12		115		9.6		0	W
11/21/04	at N.Y. Giants		15		104		6.9		0	W
9/17/06	TAMPA BAY		14		127		9.1		1	W
10/1/06	ARIZONA		11		101		9.2		Ö	W
11/26/06	NEW ORLEANS		12		166		13.8		Ö	Ľ
9/12/10	GREEN BAY		11		103		9.4		Ö	Ĺ
12/19/10	at N.Y. Giants		10		130		13.0		1	W
,,	at iii. Gianto		10		100		10.0		•	**
POSTSE/	ASON - 1 (1-0)									
Date	Opponent		Att		Yds		Avg		TDs	Result
1/15/05	ST. LOUIS		8		119		14.9		0	W
			_		. _ :-					
DEC::: 1	D 054001 5 /5 /	۸۱	'	/ICK'S MU	LTIPLE RU	SHING TO	DUCHDOW	N GAMES	5 (5)	
REGULAI Date	R SEASON – 5 (5-)	J)	A 44		Yds		۸۰۰۰		TDa	Resul
	Opponent		Att				Avg		TDs	
	at New Orleans		10		91		9.1		2	W
10/27/02			10		173		17.3		2	W
10/27/02 12/1/02	at Minnesota		10						•	
10/27/02 12/1/02 10/24/05	at Minnesota N.Y. JETS		9		18		2.0		2	W
10/27/02 12/1/02	at Minnesota								2 2 2	W W W

RB Deangelo Williams

100 YARD G	AMES (RUSHING) – Regular	Season (22)					
Date	Opponent	Att		Yds	Avg	TD	s Result
11/19/06	ST. LOUIS	20		114	5.7	0	W
10/14/07	at Arizona	10		121	12.1	1	W
12/30/07	at Tampa Bay	20		121	6.1	2	W
10/5/08	KANSAS CITY	20		123	6.2	2	W
10/26/08	ARIZONA	17		108	6.4	1	W
11/9/08	at Oakland	19		140	7.4	1	W
11/16/08	DETROIT	14		120	8.6	2	W
11/23/08	at Atlanta	19		101	5.3	1	L
12/8/08	TAMPA BAY	19		186	9.8	2	W
12/21/08	at N.Y. Giants	24		108	4.5	4	L
12/28/08	at New Orleans	25		178	7.1	0	W
10/18/09	at Tampa Bay	30		152	5.1	2	
11/1/09	at Arizona	23		158	6.9	0	W
11/8/09	at New Orleans	21		149	7.1	2	L
11/19/09	MIAMI	13		122	9.4	0	L
10/09/11	NEW ORLEANS	9		115	12.8	1	L
12/30/12	at New Orleans	21		210	10.0	2	
9/22/13	N.Y. GIANTS	23		120	5.2	0	W
9/10/15	at New England	21		127	6.0	0	L
11/8/15	OAKLAND	27		170	6.3	2	
12/6/15	INDIANAPOLIS	26		134	5.2	0	W
12/27/15	at Baltimore	17		100	5.9	2	L
MIII TLTOU	CHDOWN GAMES – Regular	Season (15)					
Date	Opponent	Att		Yds	Avg	TD	s Result
12/30/07	at Tampa Bay	20		121	6.1	2	W
10/5/08	KANSAS CITY	20		123	6.2	3 (one red	
11/30/08	at Green Bay	21		72	3.4	4	W
11/16/08	DETROIT	14		120	8.6	2	W
12/8/08	TAMPA BAY	19		186	9.8	2	W
12/21/08	at N.Y. Giants	24		108	4.5	4	L
10/18/09	at Tampa Bay	30		152	5.1	2	W
11/8/09	at New Orleans	21		149	7.1	2	L
11/27/11	at Indianapolis	15		69	4.6	2	W
12/24/11	TAMPA BAY	7		66	9.4	2	W
12/30/12	at New Orleans	21		210	10.0	2	W
9/20/15	SAN FRANCISCO	20		77	3.9	3	W
11/8/15	OAKLAND	27		170	6.3	2	
12/13/15	at Cincinnati	23		76	3.3	2	
12/27/15	at Baltimore	17		100	5.9	2	L
100 VAPD C	AMES (RECEVING) – Regula	or Soccon (1)					
Date	Opponent	Yds	Rec	Avg	Lg	TD	Result
12/4/06	at Philadelphia	101	7	14.4	<u>-3</u> 41	1	L
	ATH MILLER						
	AMES – Regular Season (4)		D	A		TD	Da14
Date	Opponent	Yds	Rec	Avg	Lg 074	TD	Result
9/7/06	MIAMI	101	3	33.7	87t	1	W
12/20/09	GREEN BAY	118	7	16.9	27	0	W
10/26/14	INDIANAPOLS	112	7	16.0	49	1	W
11/1/15	CINCINNATI	105	10	10.5	25	0	L
MULTI-TOU	CHDOWN GAMES – Regular	Season (4)					
Date	Opponent	Rec	Yds	Avg	Lg	TD	Result
10/31/05	BALTIMORE	3	18	6.0	8t	2	W
10/21/07	at Denver	5	50	10.0	27	2	L
10/4/09	SAN DIEGO	8	70	8.8	18	2	W
9/23/12	at Oakland	8	60	7.5	16	2	L

40+ YARD RE	CEPTIONS – Regular Se	eason (6)					
Date	Opponent	Ĺģ	Result				
9/7/06	MIAMI	87t	W				
12/18/05	at Minnesota	50	W				
10/26/14	INDIANAPOLIS	49	W				
12/2/12	at Baltimore	43	W				
1/1/06	DETROIT	43	W				
11/22/09	at Kansas City	41	Ë				
	,		_				
	ORE RECEPTIONS - Re						. .
Date	Opponent	Rec	Yds	Avg	Lg	TD	Result
9/10/09	TENNESSEE	8	64	8.0	14	0	W
10/4/09	SAN DIEGO	8	70	8.8	18	2	W
11/22/09	at Kansas City	7	95	13.6	41	1	L
12/20/09	GREEN BAY	7	118	16.9	27	0	W
10/30/11	NEW ENGLAND	7	85	12.1	19	0	W
9/23/12	at Oakland	8	60	7.5	16	2	L
12/16/12	at Dallas	7	92	13.1	30t	1	L
11/17/13	DETROIT	8	67	8.4	21	0	W
11/28/13	at Baltimore	8	86	10.8	21	0	L
9/28/14	TAMPA BAY	10	85	8.5	19	1	L
10/26/14	INDIANAPOLIS	7	112	16.0	49	1	W
11/30/14	NEW ORLEANS	8	82	10.3	23	0	L
12/21/14	KANSAS CITY	7	68	9.7	17	0	W
9/10/15	at New England	8	84	10.5	18	0	L
11/1/15	CINCINNATI	10	105	10.5	25	0	L
12/13/15	at Cincinnati	10	66	6.6	13	0	W
SEVEN OR M	ORE RECEPTIONS – Po	eteaseon (1)					
Date	Opponent	Rec	Yds	Avg	Lg	TD	Result
1/8/08	JACKSONVILLE	8	85	10.6	- 9 16	1	L
170700	0,1011001111222	Ü	00	10.0	.0	•	_
WR AN	ITONIO BRO	<u>NWC</u>					
100 YARD GA	MFS – Regular Season	(25)					
	MES – Regular Season		Rec	Ava	lα	TD	Result
Date	Opponent	Yds	Rec 7	Avg 14.6	Lg 20	TD 0	Result W
	Opponent at Arizona	Yds 102	7	Avg 14.6 21.8	20	TD 0 0	Result W L
Date 10/23/11	Opponent	Yds	7 5	14.6		0	W
Date 10/23/11 11/6/11 12/8/11	Opponent at Arizona BALTIMORE CLEVELAND	Yds 102 109 151	7 5 5	14.6 21.8 30.2	20 32	0 0 1	W L W
Date 10/23/11 11/6/11	Opponent at Arizona BALTIMORE	Yds 102 109	7 5	14.6 21.8	20 32 79t	0 0	W L
Date 10/23/11 11/6/11 12/8/11 9/22/13	Opponent at Arizona BALTIMORE CLEVELAND CHICAGO	Yds 102 109 151 196	7 5 5 9	14.6 21.8 30.2 21.8	20 32 79t 45	0 0 1 2	W L W L
Date 10/23/11 11/6/11 12/8/11 9/22/13 11/11/13	Opponent at Arizona BALTIMORE CLEVELAND CHICAGO BUFFALO	Yds 102 109 151 196 104	7 5 5 9 6 7	14.6 21.8 30.2 21.8 17.3	20 32 79t 45 40	0 0 1 2 0	W L W L
Date 10/23/11 11/6/11 12/8/11 9/22/13 11/11/13 11/17/13	Opponent at Arizona BALTIMORE CLEVELAND CHICAGO BUFFALO DETROIT	Yds 102 109 151 196 104 147	7 5 5 9 6 7 5	14.6 21.8 30.2 21.8 17.3 21.0	20 32 79t 45 40 47t	0 0 1 2 0 2	W L W L W
Date 10/23/11 11/6/11 12/8/11 9/22/13 11/11/13 11/17/13 12/8/13	Opponent at Arizona BALTIMORE CLEVELAND CHICAGO BUFFALO DETROIT MIAMI	Yds 102 109 151 196 104 147 137 105 116	7 5 9 6 7 5 6	14.6 21.8 30.2 21.8 17.3 21.0 27.4 17.5 23.2	20 32 79t 45 40 47t 56	0 0 1 2 0 2 1	W L W L W
Date 10/23/11 11/6/11 12/8/11 9/22/13 11/11/13 11/17/13 12/8/13 12/22/13	Opponent at Arizona BALTIMORE CLEVELAND CHICAGO BUFFALO DETROIT MIAMI at Green Bay	Yds 102 109 151 196 104 147 137 105 116 131	7 5 9 6 7 5 6 5 7	14.6 21.8 30.2 21.8 17.3 21.0 27.4 17.5 23.2 18.7	20 32 79t 45 40 47t 56 36 41 27t	0 0 1 2 0 2 1	W L W L W W
Date 10/23/11 11/6/11 12/8/11 9/22/13 11/11/13 11/17/13 12/8/13 12/22/13 9/7/14 9/28/14 10/12/14	Opponent at Arizona BALTIMORE CLEVELAND CHICAGO BUFFALO DETROIT MIAMI at Green Bay CLEVELAND TAMPA BAY at Cleveland	Yds 102 109 151 196 104 147 137 105 116 131	7 5 9 6 7 5 6 5 7	14.6 21.8 30.2 21.8 17.3 21.0 27.4 17.5 23.2 18.7 16.9	20 32 79t 45 40 47t 56 36 41 27t 23	0 0 1 2 0 2 1 0 1 2	W L W L W W L W
Date 10/23/11 11/6/11 12/8/11 9/22/13 11/11/13 11/17/13 12/8/13 12/22/13 9/7/14 9/28/14 10/12/14 10/26/14	Opponent at Arizona BALTIMORE CLEVELAND CHICAGO BUFFALO DETROIT MIAMI at Green Bay CLEVELAND TAMPA BAY at Cleveland INDIANAPOLIS	Yds 102 109 151 196 104 147 137 105 116 131 118	7 5 9 6 7 5 6 5 7 7	14.6 21.8 30.2 21.8 17.3 21.0 27.4 17.5 23.2 18.7 16.9 13.3	20 32 79t 45 40 47t 56 36 41 27t 23 47t	0 0 1 2 0 2 1 0 1 2 0 2	W L W L W W L W
Date 10/23/11 11/6/11 12/8/11 9/22/13 11/11/13 11/17/13 12/8/13 12/22/13 9/7/14 9/28/14 10/12/14 10/26/14 11/2/14	Opponent at Arizona BALTIMORE CLEVELAND CHICAGO BUFFALO DETROIT MIAMI at Green Bay CLEVELAND TAMPA BAY at Cleveland INDIANAPOLIS BALTIMORE	Yds 102 109 151 196 104 147 137 105 116 131 118 133 144	7 5 9 6 7 5 6 5 7 7 10	14.6 21.8 30.2 21.8 17.3 21.0 27.4 17.5 23.2 18.7 16.9 13.3 13.1	20 32 79t 45 40 47t 56 36 41 27t 23 47t 54t	0 0 1 2 0 2 1 0 1 2 0 2	W L W L W W L W W L L W
Date 10/23/11 11/6/11 12/8/11 9/22/13 11/11/13 11/17/13 12/8/13 12/22/13 9/7/14 9/28/14 10/12/14 10/26/14 11/2/14 12/7/14	Opponent at Arizona BALTIMORE CLEVELAND CHICAGO BUFFALO DETROIT MIAMI at Green Bay CLEVELAND TAMPA BAY at Cleveland INDIANAPOLIS BALTIMORE at Cincinnati	Yds 102 109 151 196 104 147 137 105 116 131 118 133 144 117	7 5 9 6 7 5 6 5 7 7 10 11 9	14.6 21.8 30.2 21.8 17.3 21.0 27.4 17.5 23.2 18.7 16.9 13.3 13.1	20 32 79t 45 40 47t 56 36 41 27t 23 47t 54t 32	0 0 1 2 0 2 1 0 1 2 0 2 1 0	W L W W L L W W W W W W W W W W W W W W
Date 10/23/11 11/6/11 12/8/11 9/22/13 11/11/13 11/17/13 12/8/13 12/22/13 9/7/14 9/28/14 10/12/14 10/26/14 11/2/14 12/7/14	Opponent at Arizona BALTIMORE CLEVELAND CHICAGO BUFFALO DETROIT MIAMI at Green Bay CLEVELAND TAMPA BAY at Cleveland INDIANAPOLIS BALTIMORE at Cincinnati at Atlanta	Yds 102 109 151 196 104 147 137 105 116 131 118 133 144 117	7 5 9 6 7 5 6 5 7 7 10 11 9	14.6 21.8 30.2 21.8 17.3 21.0 27.4 17.5 23.2 18.7 16.9 13.3 13.1 13.0 12.3	20 32 79t 45 40 47t 56 36 41 27t 23 47t 54t 32 28	0 0 1 2 0 2 1 0 1 2 0 2 1 0 2	W L W L W W L W W W W
Date 10/23/11 11/6/11 12/8/11 9/22/13 11/11/13 11/17/13 12/8/13 12/22/13 9/7/14 9/28/14 10/12/14 10/26/14 11/2/14 12/7/14 12/14/14 12/28/14	Opponent at Arizona BALTIMORE CLEVELAND CHICAGO BUFFALO DETROIT MIAMI at Green Bay CLEVELAND TAMPA BAY at Cleveland INDIANAPOLIS BALTIMORE at Cincinnati at Atlanta CINCINNATI	Yds 102 109 151 196 104 147 137 105 116 131 118 133 144 117 123 128	7 5 9 6 7 5 6 5 7 7 10 11 9	14.6 21.8 30.2 21.8 17.3 21.0 27.4 17.5 23.2 18.7 16.9 13.3 13.1 13.0 12.3 18.3	20 32 79t 45 40 47t 56 36 41 27t 23 47t 54t 32 28 63t	0 0 1 2 0 2 1 0 1 2 0 2 1 0 2	W L W W L L W W W W W W W W
Date 10/23/11 11/6/11 12/8/11 9/22/13 11/11/13 11/17/13 12/8/13 12/22/13 9/7/14 9/28/14 10/12/14 10/26/14 11/2/14 12/7/14 12/14/14 12/28/14 9/10/15	Opponent at Arizona BALTIMORE CLEVELAND CHICAGO BUFFALO DETROIT MIAMI at Green Bay CLEVELAND TAMPA BAY at Cleveland INDIANAPOLIS BALTIMORE at Cincinnati at Atlanta CINCINNATI at New England	Yds 102 109 151 196 104 147 137 105 116 131 118 133 144 117 123 128 133	7 5 9 6 7 5 6 5 7 7 10 11 9 10 7	14.6 21.8 30.2 21.8 17.3 21.0 27.4 17.5 23.2 18.7 16.9 13.3 13.1 13.0 12.3 18.3	20 32 79t 45 40 47t 56 36 41 27t 23 47t 54t 32 28 63t 43	0 0 1 2 0 2 1 0 1 2 0 2 1 0 0 1	W L W L W W L L W W W W
Date 10/23/11 11/6/11 12/8/11 9/22/13 11/11/13 11/17/13 12/8/13 12/22/13 9/7/14 9/28/14 10/12/14 10/26/14 11/2/14 12/7/14 12/14/14 12/28/14 9/10/15	Opponent at Arizona BALTIMORE CLEVELAND CHICAGO BUFFALO DETROIT MIAMI at Green Bay CLEVELAND TAMPA BAY at Cleveland INDIANAPOLIS BALTIMORE at Cincinnati at Atlanta CINCINNATI at New England SAN FRANCISCO	Yds 102 109 151 196 104 147 137 105 116 131 118 133 144 117 123 128 133 195	7 5 9 6 7 5 6 5 7 7 10 11 9 10 7 9	14.6 21.8 30.2 21.8 17.3 21.0 27.4 17.5 23.2 18.7 16.9 13.3 13.1 13.0 12.3 18.3 14.8 21.7	20 32 79t 45 40 47t 56 36 41 27t 23 47t 54t 32 28 63t 43 59	0 0 1 2 0 2 1 0 1 2 0 2 1 0 0 1 1 2	W L W U W W U W W W U U W W W W W W W W
Date 10/23/11 11/6/11 12/8/11 9/22/13 11/11/13 11/17/13 12/8/13 12/22/13 9/7/14 9/28/14 10/12/14 10/26/14 11/2/14 12/7/14 12/14/14 12/28/14 9/10/15 9/20/15	Opponent at Arizona BALTIMORE CLEVELAND CHICAGO BUFFALO DETROIT MIAMI at Green Bay CLEVELAND TAMPA BAY at Cleveland INDIANAPOLIS BALTIMORE at Cincinnati at Atlanta CINCINNATI at New England SAN FRANCISCO at St. Louis	Yds 102 109 151 196 104 147 137 105 116 131 118 133 144 117 123 128 133 195 108	7 5 9 6 7 5 6 5 7 7 10 11 9 10 7 9	14.6 21.8 30.2 21.8 17.3 21.0 27.4 17.5 23.2 18.7 16.9 13.3 13.1 13.0 12.3 18.3 14.8 21.7 9.8	20 32 79t 45 40 47t 56 36 41 27t 23 47t 54t 32 28 63t 43 59 19	0 0 1 2 0 2 1 0 1 2 0 2 1 0 0 1 1 1 0	W L W W W W W W W W W W W W W W W W W W
Date 10/23/11 11/6/11 12/8/11 9/22/13 11/11/13 11/17/13 12/8/13 12/22/13 9/7/14 9/28/14 10/12/14 10/26/14 11/2/14 12/14/14 12/28/14 12/28/14 9/10/15 9/20/15 9/27/15 10/25/15	Opponent at Arizona BALTIMORE CLEVELAND CHICAGO BUFFALO DETROIT MIAMI at Green Bay CLEVELAND TAMPA BAY at Cleveland INDIANAPOLIS BALTIMORE at Cincinnati at Atlanta CINCINNATI at New England SAN FRANCISCO at St. Louis at Kansas City	Yds 102 109 151 196 104 147 137 105 116 131 118 133 144 117 123 128 133 195 108 124	7 5 9 6 7 5 6 5 7 7 10 11 9 10 7 9 9	14.6 21.8 30.2 21.8 17.3 21.0 27.4 17.5 23.2 18.7 16.9 13.3 13.1 13.0 12.3 18.3 14.8 21.7 9.8 20.7	20 32 79t 45 40 47t 56 36 41 27t 23 47t 54t 32 28 63t 43 59 19 41	0 0 1 2 0 2 1 0 1 2 0 2 1 0 0 1 1 0 1 1 0 0	W L W U W W U W W W U U W W W W W W W U U W W W W W W U U W W W W U U W W W U U W W W W U U W
Date 10/23/11 11/6/11 12/8/11 9/22/13 11/11/13 11/17/13 12/8/13 12/22/13 9/7/14 9/28/14 10/12/14 10/26/14 11/2/14 12/7/14 12/14/14 12/28/14 9/10/15 9/20/15 9/27/15 10/25/15 11/8/15	Opponent at Arizona BALTIMORE CLEVELAND CHICAGO BUFFALO DETROIT MIAMI at Green Bay CLEVELAND TAMPA BAY at Cleveland INDIANAPOLIS BALTIMORE at Cincinnati at Atlanta CINCINNATI at New England SAN FRANCISCO at St. Louis at Kansas City OAKLAND	Yds 102 109 151 196 104 147 137 105 116 131 118 133 144 117 123 128 133 195 108 124 284	7 5 9 6 7 5 6 5 7 7 10 11 9 10 7 9 9 11 6	14.6 21.8 30.2 21.8 17.3 21.0 27.4 17.5 23.2 18.7 16.9 13.3 13.1 13.0 12.3 18.3 14.8 21.7 9.8 20.7 16.7	20 32 79t 45 40 47t 56 36 41 27t 23 47t 54t 32 28 63t 43 59 19 41 59	0 0 1 2 0 2 1 0 1 2 0 2 1 0 0 1 1 0 1 1 0 0 0	W L W U W W U W W W U U W W W W W W W W
Date 10/23/11 11/6/11 12/8/11 9/22/13 11/11/13 11/17/13 12/8/13 12/22/13 9/7/14 9/28/14 10/12/14 10/26/14 11/2/14 12/14/14 12/28/14 12/14/14 12/28/14 9/10/15 9/20/15 9/27/15 11/8/15 11/15/15	Opponent at Arizona BALTIMORE CLEVELAND CHICAGO BUFFALO DETROIT MIAMI at Green Bay CLEVELAND TAMPA BAY at Cleveland INDIANAPOLIS BALTIMORE at Cincinnati at Atlanta CINCINNATI at New England SAN FRANCISCO at St. Louis at Kansas City OAKLAND CLEVELAND	Yds 102 109 151 196 104 147 137 105 116 131 118 133 144 117 123 128 133 195 108 124 284 139	7 5 9 6 7 5 6 5 7 7 10 11 9 10 7 9 11 6 17	14.6 21.8 30.2 21.8 17.3 21.0 27.4 17.5 23.2 18.7 16.9 13.3 13.1 13.0 12.3 18.3 14.8 21.7 9.8 20.7 16.7 13.9	20 32 79t 45 40 47t 56 36 41 27t 23 47t 54t 32 28 63t 43 59 19 41 59 56t	0 0 1 2 0 2 1 0 1 2 0 2 1 0 0 1 1 1 0 0 2 1 0 0 2 1	W L W U W W U W W W U U W W W W W W W W
Date 10/23/11 11/6/11 12/8/11 9/22/13 11/11/13 11/17/13 12/8/13 12/22/13 9/7/14 9/28/14 10/12/14 10/26/14 11/2/14 12/14/14 12/28/14 12/14/14 12/28/14 9/10/15 9/20/15 9/27/15 11/8/15 11/15/15 12/6/15	Opponent at Arizona BALTIMORE CLEVELAND CHICAGO BUFFALO DETROIT MIAMI at Green Bay CLEVELAND TAMPA BAY at Cleveland INDIANAPOLIS BALTIMORE at Cincinnati at Atlanta CINCINNATI at New England SAN FRANCISCO at St. Louis at Kansas City OAKLAND CLEVELAND INDIANAPOLIS	Yds 102 109 151 196 104 147 137 105 116 131 118 133 144 117 123 128 133 195 108 124 284 139 118	7 5 9 6 7 5 6 5 7 7 10 11 9 10 7 9 11 6 17 10 8	14.6 21.8 30.2 21.8 17.3 21.0 27.4 17.5 23.2 18.7 16.9 13.3 13.1 13.0 12.3 18.3 14.8 21.7 9.8 20.7 16.7 13.9 14.8	20 32 79t 45 40 47t 56 36 41 27t 23 47t 54t 32 28 63t 43 59 19 41 59 56t 48	0 0 1 2 0 2 1 0 1 2 0 2 1 0 0 1 1 1 0 0 2 1 0 0 2 1 0 0 0 0	W L W U W W W U W W W U U W W W W W W W
Date 10/23/11 11/6/11 12/8/11 9/22/13 11/11/13 11/17/13 12/8/13 12/22/13 9/7/14 9/28/14 10/12/14 10/26/14 11/2/14 12/14/14 12/28/14 12/14/14 12/28/14 9/10/15 9/20/15 9/27/15 11/8/15 11/15/15 12/20/15	Opponent at Arizona BALTIMORE CLEVELAND CHICAGO BUFFALO DETROIT MIAMI at Green Bay CLEVELAND TAMPA BAY at Cleveland INDIANAPOLIS BALTIMORE at Cincinnati at Atlanta CINCINNATI at New England SAN FRANCISCO at St. Louis at Kansas City OAKLAND CLEVELAND INDIANAPOLIS DENVER	Yds 102 109 151 196 104 147 137 105 116 131 118 133 144 117 123 128 133 195 108 124 284 139 118 189	7 5 9 6 7 5 6 5 7 7 10 11 9 10 7 9 11 6 17 10 8 16	14.6 21.8 30.2 21.8 17.3 21.0 27.4 17.5 23.2 18.7 16.9 13.3 13.1 13.0 12.3 18.3 14.8 21.7 9.8 20.7 16.7 13.9 14.8 11.8	20 32 79t 45 40 47t 56 36 41 27t 23 47t 54t 32 28 63t 43 59 19 41 59 56t 48 23t	0 0 1 2 0 2 1 0 1 2 0 2 1 0 0 1 1 1 0 0 2 1 0 0 2 1 0 0 0 0	W L W U W W W U U W W W U U W W W W W W
Date 10/23/11 11/6/11 12/8/11 9/22/13 11/11/13 11/17/13 12/8/13 12/22/13 9/7/14 9/28/14 10/12/14 10/26/14 11/2/14 12/14/14 12/28/14 12/14/14 12/28/14 9/10/15 9/20/15 9/27/15 11/8/15 11/15/15 12/6/15	Opponent at Arizona BALTIMORE CLEVELAND CHICAGO BUFFALO DETROIT MIAMI at Green Bay CLEVELAND TAMPA BAY at Cleveland INDIANAPOLIS BALTIMORE at Cincinnati at Atlanta CINCINNATI at New England SAN FRANCISCO at St. Louis at Kansas City OAKLAND CLEVELAND INDIANAPOLIS	Yds 102 109 151 196 104 147 137 105 116 131 118 133 144 117 123 128 133 195 108 124 284 139 118	7 5 9 6 7 5 6 5 7 7 10 11 9 10 7 9 11 6 17 10 8	14.6 21.8 30.2 21.8 17.3 21.0 27.4 17.5 23.2 18.7 16.9 13.3 13.1 13.0 12.3 18.3 14.8 21.7 9.8 20.7 16.7 13.9 14.8	20 32 79t 45 40 47t 56 36 41 27t 23 47t 54t 32 28 63t 43 59 19 41 59 56t 48	0 0 1 2 0 2 1 0 1 2 0 2 1 0 0 1 1 1 0 0 2 1 0 0 2 1 0 0 0 0	W L W U W W W U W W W U U W W W W W W W
Date 10/23/11 11/6/11 12/8/11 9/22/13 11/11/13 11/17/13 12/8/13 12/22/13 9/7/14 9/28/14 10/12/14 10/26/14 11/2/14 12/14/14 12/28/14 12/14/14 12/28/14 9/10/15 9/20/15 9/27/15 10/25/15 11/8/15 11/15/15 12/20/15 1/3/16	Opponent at Arizona BALTIMORE CLEVELAND CHICAGO BUFFALO DETROIT MIAMI at Green Bay CLEVELAND TAMPA BAY at Cleveland INDIANAPOLIS BALTIMORE at Cincinnati at Atlanta CINCINNATI at New England SAN FRANCISCO at St. Louis at Kansas City OAKLAND CLEVELAND INDIANAPOLIS DENVER at Cleveland	Yds 102 109 151 196 104 147 137 105 116 131 118 133 144 117 123 128 133 195 108 124 284 139 118 189 187	7 5 9 6 7 5 6 5 7 7 10 11 9 10 7 9 11 6 17 10 8 16 13	14.6 21.8 30.2 21.8 17.3 21.0 27.4 17.5 23.2 18.7 16.9 13.3 13.1 13.0 12.3 18.3 14.8 21.7 9.8 20.7 16.7 13.9 14.8 11.8 14.4	20 32 79t 45 40 47t 56 36 41 27t 23 47t 54t 32 28 63t 43 59 19 41 59 56t 48 23t 27	0 0 1 2 0 2 1 0 1 2 0 2 1 0 0 1 1 1 0 0 2 1 0 0 0 1	W L W U W W U W W W U U W W W W W W W W
Date 10/23/11 11/6/11 12/8/11 9/22/13 11/11/13 11/17/13 12/8/13 12/22/13 9/7/14 9/28/14 10/12/14 10/26/14 11/2/14 12/14/14 12/28/14 12/14/14 12/28/14 9/10/15 9/20/15 9/27/15 10/25/15 11/8/15 11/15/15 12/20/15 1/3/16 100 YARD GA Date	Opponent at Arizona BALTIMORE CLEVELAND CHICAGO BUFFALO DETROIT MIAMI at Green Bay CLEVELAND TAMPA BAY at Cleveland INDIANAPOLIS BALTIMORE at Cincinnati at Atlanta CINCINNATI at New England SAN FRANCISCO at St. Louis at Kansas City OAKLAND CLEVELAND INDIANAPOLIS DENVER at Cleveland	Yds 102 109 151 196 104 147 137 105 116 131 118 133 144 117 123 128 133 195 108 124 284 139 118 189 187	7 5 9 6 7 5 6 5 7 7 10 11 9 10 7 9 11 6 17 10 8 16 13	14.6 21.8 30.2 21.8 17.3 21.0 27.4 17.5 23.2 18.7 16.9 13.3 13.1 13.0 12.3 18.3 14.8 21.7 9.8 20.7 16.7 13.9 14.8 11.8 14.4	20 32 79t 45 40 47t 56 36 41 27t 23 47t 54t 32 28 63t 43 59 19 41 59 56t 48 23t 27	0 0 1 2 0 2 1 0 1 2 0 2 1 0 0 1 1 1 0 0 2 1 1 0 0 2 1 1	W L W L W W W L W W W W W W W W W W W W
Date 10/23/11 11/6/11 12/8/11 9/22/13 11/11/13 11/17/13 12/8/13 12/22/13 9/7/14 9/28/14 10/12/14 10/26/14 11/2/14 12/14/14 12/28/14 9/10/15 9/20/15 9/27/15 10/25/15 11/8/15 11/15/15 12/20/15 1/3/16 100 YARD GA Date 1/3/15	Opponent at Arizona BALTIMORE CLEVELAND CHICAGO BUFFALO DETROIT MIAMI at Green Bay CLEVELAND TAMPA BAY at Cleveland INDIANAPOLIS BALTIMORE at Cincinnati at Atlanta CINCINNATI at New England SAN FRANCISCO at St. Louis at Kansas City OAKLAND CLEVELAND INDIANAPOLIS DENVER at Cleveland MES – Postseason (2) Opponent BALTIMORE	Yds 102 109 151 196 104 147 137 105 116 131 118 133 144 117 123 128 133 195 108 124 284 139 118 189 187	7 5 9 6 7 5 6 5 7 7 10 11 9 10 7 9 9 11 6 17 10 8 16 13	14.6 21.8 30.2 21.8 17.3 21.0 27.4 17.5 23.2 18.7 16.9 13.3 13.1 13.0 12.3 18.3 14.8 21.7 9.8 20.7 16.7 13.9 14.8 11.8 14.4 Avg 13.0	20 32 79t 45 40 47t 56 36 41 27t 23 47t 54t 32 28 63t 43 59 19 41 59 56t 48 23t 27	0 0 1 2 0 2 1 0 1 2 0 2 1 0 0 1 1 1 0 0 2 1 1 0 0 2 1 1 0 0 0 0	W L W L W W U L W W W U L W W W W W W W
Date 10/23/11 11/6/11 12/8/11 9/22/13 11/11/13 11/17/13 12/8/13 12/22/13 9/7/14 9/28/14 10/12/14 10/26/14 11/2/14 12/14/14 12/28/14 12/14/14 12/28/14 9/10/15 9/20/15 9/27/15 10/25/15 11/8/15 11/15/15 12/20/15 1/3/16 100 YARD GA Date	Opponent at Arizona BALTIMORE CLEVELAND CHICAGO BUFFALO DETROIT MIAMI at Green Bay CLEVELAND TAMPA BAY at Cleveland INDIANAPOLIS BALTIMORE at Cincinnati at Atlanta CINCINNATI at New England SAN FRANCISCO at St. Louis at Kansas City OAKLAND CLEVELAND INDIANAPOLIS DENVER at Cleveland	Yds 102 109 151 196 104 147 137 105 116 131 118 133 144 117 123 128 133 195 108 124 284 139 118 189 187	7 5 9 6 7 5 6 5 7 7 10 11 9 10 7 9 11 6 17 10 8 16 13	14.6 21.8 30.2 21.8 17.3 21.0 27.4 17.5 23.2 18.7 16.9 13.3 13.1 13.0 12.3 18.3 14.8 21.7 9.8 20.7 16.7 13.9 14.8 11.8 14.4	20 32 79t 45 40 47t 56 36 41 27t 23 47t 54t 32 28 63t 43 59 19 41 59 56t 48 23t 27	0 0 1 2 0 2 1 0 1 2 0 2 1 0 0 1 1 1 0 0 2 1 1 0 0 2 1 1	W L W L W W W L W W W W W W W W W W W W

40+ YARD RECEPTIONS – Regular Season (22)						
Date	Opponent	Lg	Result			
12/8/11	CLEVELAND	79t	W			
12/28/14	CINCINNATI	63t	W			
12/23/12	CINCINNATI	60	L			
11/8/15	OAKLAND	59	W			
9/20/15	SAN FRANCISCO	59	W			
11/8/15	OAKLAND	57	W			
11/15/15	CLEVELAND	56t	W			
9/20/15	SAN FRANCISCO	56	W			
12/8/13	MIAMI	56	L			
11/2/14	BALTIMORE	54t	W			
12/6/15	INDIANAPOLIS	48	W			
10/26/14	INDIANAPOLIS	47t	W			
11/17/13	DETROIT	47t	W			
9/22/13	CHICAGO	45	L			
12/4/11	CINCINNATI	45	W			
12/8/13	MIAMI	43t	L			
11/8/15	OAKLAND	41	W			
10/25/15	at Kansas City	41	L			
9/7/14	CLEVELAND	41	W			
11/24/13	at Cleveland	41t	W			
11/11/13	BUFFALO	40	W			
1/1/12	at Cleveland	40	W			

40+ YARD RECEPTIONS – Postseason (3)

Date	Opponent	Lg	Result
1/9/16	at Cincinnati	60	W
1/15/11	BALTIMORE	58	W
1/3/15	BAI TIMORE	44	1

SEVEN OR MORE RECEPTIONS	– Regular S	Season (36)	
--------------------------	-------------	-------------	--

_	•					
	Rec		Avg			Result
	7				0	W
_					1	W
NEW YORK JETS	•				0	W
at Oakland	7			20	1	L
PHILADELPHIA	7			20	0	W
at Cincinnati	•			23	0	W
at Dallas	8			18	1	L
CHICAGO	9			45		L
at Minnesota (London)	12			15	0	L
at N.Y. Jets	9		9.6	16	0	W
at Oakland	9	82	9.1	21	0	L
DETROIT	7	147	21.0	47t	2	W
CLEVELAND	9		9.7		0	W
at Baltimore	7		12.9		0	L
at Carolina	10					W
TAMPA BAY	7	131	18.7	27t	2	L
at Cleveland	7	118	16.9	23	0	L
HOUSTON	9	90	10.0	30	0	W
INDIANAPOLIS	10	133		47t	2	W
BALTIMORE	11	144		54t	1	W
at Tennessee	9				1	W
NEW ORLEANS	8	97			2	L
at Cincinnati	9	117			0	W
at Atlanta	10	123	12.3	28	0	W
KANSAS CITY	7	72	10.3	19	1	W
CINCINNATI	7				1	W
					1	L
SAN FRANCISCO	9			59	1	W
at St. Louis	11		9.8	19	0	W
OAKLAND	17	284	16.7	59	0	W
CLEVELAND	10	139	13.9	56t		W
INDIANAPOLIS	8	118	14.8	48	2	W
at Cincinnati	7	87	12.4	26	0	W
DENVER	16	189			2	W
at Baltimore	7	61	8.7	27	0	L
at Cleveland	13	187	14.4	27	1	W
	Opponent at Arizona NEW ENGLAND NEW YORK JETS at Oakland PHILADELPHIA at Cincinnati at Dallas CHICAGO at Minnesota (London) at N.Y. Jets at Oakland DETROIT CLEVELAND at Baltimore at Carolina TAMPA BAY at Cleveland HOUSTON INDIANAPOLIS BALTIMORE at Tennessee NEW ORLEANS at Cincinnati at Atlanta KANSAS CITY CINCINNATI at New England SAN FRANCISCO at St. Louis OAKLAND CLEVELAND INDIANAPOLIS at Cincinnati DENVER at Baltimore	Opponent Rec at Arizona 7 NEW ENGLAND 9 NEW YORK JETS 7 at Oakland 7 PHILADELPHIA 7 at Cincinnati 7 at Dallas 8 CHICAGO 9 at Minnesota (London) 12 at N.Y. Jets 9 at Oakland 9 DETROIT 7 CLEVELAND 9 at Baltimore 7 at Carolina 10 TAMPA BAY 7 at Cleveland 7 HOUSTON 9 INDIANAPOLIS 10 BALTIMORE 11 at Tennessee 9 NEW ORLEANS 8 at Cincinnati 9 at Atlanta 10 KANSAS CITY 7 CINCINNATI 7 at N.Y. Jets 9 at St. Louis 11 OAKLAND 17 CLEVELAND <td>at Arizona 7 102 NEW ENGLAND 9 67 NEW YORK JETS 7 79 at Oakland 7 87 PHILADELPHIA 7 86 at Cincinnati 7 96 at Dallas 8 76 CHICAGO 9 196 at Minnesota (London) 12 88 at Oakland 9 82 DETROIT 7 147 CLEVELAND 9 87 at Baltimore 7 90 at Carolina 10 90 TAMPA BAY 7 131 at Cleveland 7 118 HOUSTON 9 90 INDIANAPOLIS 10 133 BALTIMORE 11 144 at Tennessee 9 91 NEW ORLEANS 8 97 at Cincinnati 9 133 SAN FRANCISCO 9 195 at St. Louis 11 108 OAKLAND 17 284 <</td> <td>Opponent Rec Yds Avg at Arizona 7 102 14.6 NEW ENGLAND 9 67 7.4 NEW YORK JETS 7 79 11.3 at Oakland 7 87 12.4 PHILADELPHIA 7 86 12.3 at Cincinnati 7 96 13.7 at Cincinnati 7 96 13.7 at Dallas 8 76 9.5 CHICAGO 9 196 21.8 at Minnesota (London) 12 88 7.3 at Minnesota (London) 12 88 7.3 at Minnesota (London) 12 88 7.3 at Minnesota (London) 12 88 7.3 at Minnesota (London) 12 88 7.3 at Minnesota (London) 12 88 7.3 at Minnesota (London) 12 88 7.3 at Minnesota (London) 12 88 7.3</td> <td>Opponent Rec Yds Avg Lg at Arizona 7 102 14.6 20 NEW ENGLAND 9 67 7.4 19 NEW YORK JETS 7 79 11.3 25 at Oakland 7 87 12.4 20 PHILADELPHIA 7 86 12.3 20 at Cincinnati 7 96 13.7 23 at Dallas 8 76 9.5 18 CHICAGO 9 196 21.8 45 at Minnesota (London) 12 88 7.3 15 at N.Y. Jets 9 86 9.6 16 at Oakland 9 82 9.1 21 DETROIT 7 147 21.0 47t CLEVELAND 9 87 9.7 24 at Baltimore 7 90 12.9 27 at Carolina 10 90 9.0 <t< td=""><td>Opponent Rec Yds Avg Lg TD at Arizona 7 102 14.6 20 0 NEW ENGLAND 9 67 7.4 19 1 NEW YORK JETS 7 79 11.3 25 0 at Oakland 7 87 12.4 20 1 PHILADELPHIA 7 86 12.3 20 0 at Cincinnati 7 96 13.7 23 0 at Cincinnati 7 96 13.7 23 0 at Dallas 8 76 9.5 18 1 CHICAGO 9 196 21.8 45 2 at Minnesota (London) 12 88 7.3 15 0 at N.Y. Jets 9 86 9.6 16 0 at Oavland 9 82 9.1 21 0 DETROIT 7 147 21.0 47t<!--</td--></td></t<></td>	at Arizona 7 102 NEW ENGLAND 9 67 NEW YORK JETS 7 79 at Oakland 7 87 PHILADELPHIA 7 86 at Cincinnati 7 96 at Dallas 8 76 CHICAGO 9 196 at Minnesota (London) 12 88 at Oakland 9 82 DETROIT 7 147 CLEVELAND 9 87 at Baltimore 7 90 at Carolina 10 90 TAMPA BAY 7 131 at Cleveland 7 118 HOUSTON 9 90 INDIANAPOLIS 10 133 BALTIMORE 11 144 at Tennessee 9 91 NEW ORLEANS 8 97 at Cincinnati 9 133 SAN FRANCISCO 9 195 at St. Louis 11 108 OAKLAND 17 284 <	Opponent Rec Yds Avg at Arizona 7 102 14.6 NEW ENGLAND 9 67 7.4 NEW YORK JETS 7 79 11.3 at Oakland 7 87 12.4 PHILADELPHIA 7 86 12.3 at Cincinnati 7 96 13.7 at Cincinnati 7 96 13.7 at Dallas 8 76 9.5 CHICAGO 9 196 21.8 at Minnesota (London) 12 88 7.3 at Minnesota (London) 12 88 7.3 at Minnesota (London) 12 88 7.3 at Minnesota (London) 12 88 7.3 at Minnesota (London) 12 88 7.3 at Minnesota (London) 12 88 7.3 at Minnesota (London) 12 88 7.3 at Minnesota (London) 12 88 7.3	Opponent Rec Yds Avg Lg at Arizona 7 102 14.6 20 NEW ENGLAND 9 67 7.4 19 NEW YORK JETS 7 79 11.3 25 at Oakland 7 87 12.4 20 PHILADELPHIA 7 86 12.3 20 at Cincinnati 7 96 13.7 23 at Dallas 8 76 9.5 18 CHICAGO 9 196 21.8 45 at Minnesota (London) 12 88 7.3 15 at N.Y. Jets 9 86 9.6 16 at Oakland 9 82 9.1 21 DETROIT 7 147 21.0 47t CLEVELAND 9 87 9.7 24 at Baltimore 7 90 12.9 27 at Carolina 10 90 9.0 <t< td=""><td>Opponent Rec Yds Avg Lg TD at Arizona 7 102 14.6 20 0 NEW ENGLAND 9 67 7.4 19 1 NEW YORK JETS 7 79 11.3 25 0 at Oakland 7 87 12.4 20 1 PHILADELPHIA 7 86 12.3 20 0 at Cincinnati 7 96 13.7 23 0 at Cincinnati 7 96 13.7 23 0 at Dallas 8 76 9.5 18 1 CHICAGO 9 196 21.8 45 2 at Minnesota (London) 12 88 7.3 15 0 at N.Y. Jets 9 86 9.6 16 0 at Oavland 9 82 9.1 21 0 DETROIT 7 147 21.0 47t<!--</td--></td></t<>	Opponent Rec Yds Avg Lg TD at Arizona 7 102 14.6 20 0 NEW ENGLAND 9 67 7.4 19 1 NEW YORK JETS 7 79 11.3 25 0 at Oakland 7 87 12.4 20 1 PHILADELPHIA 7 86 12.3 20 0 at Cincinnati 7 96 13.7 23 0 at Cincinnati 7 96 13.7 23 0 at Dallas 8 76 9.5 18 1 CHICAGO 9 196 21.8 45 2 at Minnesota (London) 12 88 7.3 15 0 at N.Y. Jets 9 86 9.6 16 0 at Oavland 9 82 9.1 21 0 DETROIT 7 147 21.0 47t </td

	MORE RECEPTIONS – Post		٧٨٠	A	1	TD	Decult	
Date	Opponent	Rec	Yds	Avg	Lg	TD	Result	
1/3/15 1/9/16	BALTIMORE at Cincipnati	9 7	117 119	13.0 17.0	44 60	0 0	L W	
1/9/10	at Cincinnati	1	119	17.0	60	U	VV	
MULTI-TOU	CHDOWN GAMES – Regula	r Season (9)						
Date	Opponent	Rec	Yds	Avg	Lg	TD	Result	
9/22/13	CHICAGO	9	196	21.8	45	2	L	
11/17/13	DETROIT	7	147	21.0	47t	2	W	
9/21/14	at Carolina	10	90	9.0	30	2	W	
9/28/14	TAMPA BAY	7	131	18.7	27t	2	L	
10/26/14	INDIANAPOLIS	10	133	13.3	47t	2	W	
11/30/14	NEW ORLEANS	9	87	12.1	21	2	L	
11/15/15	CLEVELAND	10	139	13.9	56t	2	W	
12/6/15	INDIANAPOLIS	8	118	14.8	48	2	W	
12/20/15	DENVER	16	189	11.8	23t	2	W	
KICKOFF RE	ETURNS OF 30+ YARDS (11)						
Date	Opponent		ards	Yard Line R	eturned to	Result of Er	suing Drive	
9/19/10	at Tennessee		89t			Touchdown		
10/9/11	TENNESSEE		52	PIT	50		(10-50; 5:17)	
9/11/11	at Baltimore		41	PIT	32		(10-68; 6:26)	
12/19/11	at San Francisco		36		PIT 30		(, ,	
10/31/11	NEW ENGLAND		34		PIT 32		(11-68; 5:52)	
10/16/11	JACKSONVILLE		34	PIT 25		Punt		
10/9/11	TENNESSEE		31	PIT :	PIT 23		Punt	
9/11/11	at Baltimore		31	PIT :	27	Punt		
9/11/11	at Baltimore	;	31	PIT	PIT 24			
12/24/11	ST. LOUIS		30	PIT 27		Suisham 49-yd. FG (9-42; 5:41)		
10/23/11	at Arizona		30	PIT 25		Suisham 41-yd. FG (8-52; 1:20)		
PUNT RETU	RNS OF 20+ YARDS (21)							
Date	Opponent ` ´	Υ	ards	Yard Line R	eturned to	Result of Er	suing Drive	
12/6/15	INDIANAPOLIS		71t		•	Return Touc	hdown	
12/28/14	CINCINNATI		71t		•	Return Touc	hdown	
12/15/13	CINCINNATI		67t			Return Touc	hdown	
12/4/11	CINCINNATI		60t			Return Touc		
11/10/13	BUFFALO		50	BUF			yd. FG (4-6, 1:36)	
10/27/13	at Oakland		44	PIT 2		Interception		
12/22/13	at Green Bay		41	GB 4		Punt	, <u> </u>	
9/18/11	SEATTLE		41	PIT 4		Touchdown		
9/16/13	at Cincinnati		40	CIN 3			yd. FG (4-8; 1:26)	
9/25/11	at Indianapolis		37	IND 3		Punt	(0.50.0.40)	
9/7/14	CLEVELAND		36	CLV		Touchdown	(2-50; 0:48)	
10/2/11	at Houston		33	HOU		Downs		
12/14/14	at Atlanta		31	PIT 4		Punt		
10/23/11	at Arizona		31	ARZ			yd. FG (7-19; 4:10)	
10/1/15 12/16/12	BALTIMORE at Dallas		29 29	PIT 4		Downs (Fumble o	n roturn)	
9/25/11	at Dallas		29 25	DAL : PIT 3		(Fumble o	ii ieluiii)	
11/3/13	at Indianapolis at New England		25 24	NE 4		Punt Touchdown	(5.46 2.18)	
11/3/13	BUFFALO		24 24	PIT 4		Touchdown	, ,	
9/19/10	at Tennessee		2 4 21	TEN		Punt	(U-JU, J.UJ)	
11/21/10	OAKLAND		20	PIT 4		End of Half		
11/21/10				1117		LIIG OF FIGH		

WR DARRIUS HEYWARD-BEY

Date	AMES – Regular Season (4)					
	Opponent	Yds	Rec	Avg	Lg	TD	Result
10/31/10	SEATTLE	105	5	21.0	69t	1	W
10/2/11	NEW ENGLAND	115	4	28.8	58	0	L
12/18/11	DETROIT	155	8	19.4	43t	1	L
1/1/12	SAN DIEGO	130	9	14.4	39	1	L
ΛΩ+ VARD RE	ECEPTIONS – Regular Se	ason (11)					
Date	Opponent	Lg	Result				
10/31/10	SEATTLE	69t	W				
1/3/16	at Cleveland	66	W				
10/21/12	JACKSONVILLE	59	W				
10/21/12	NEW ENGLAND	58	L				
12/6/12	DENVER	56t	Ĺ				
11/11/12	at Baltimore	55t	Ĺ				
12/24/11	at Kansas City	53	W				
11/4/12	TAMPA BAY	46	L				
9/10/15		43	Ĺ				
12/18/11	at New England DETROIT	43t	Ĺ				
9/20/15	SAN FRANCISCO	43t 41	W				
9/20/15	SAN FRANCISCO	41	VV				
40+ YARD RE	ECEPTIONS – Postseasor	ı (1)					
Date	Opponent	Lg	Result				
1/17/16	at Denver	58	L				
SEVEN OD M	IORE RECEPTIONS – Reg	ular Saasan <i>(</i>	3)				
Date	Opponent	Rec	Yds	Avg	Lg	TD	Result
10/9/11	at Houston	7	99	14.1	34t	1	W
12/18/11	DETROIT	8	155	19.4	43t	1	Ľ
1/1/12	SAN DIEGO	9	130	14.4	39	1	Ĺ
., .,	07111 21200	· ·	100		•		_
WR M	ARKUS WHE	<u>ATON</u>					
100 YARD GA	AMES – Regular Season (
		1)					
			Rec	Ava	La	TD	Result
Date 11/29/15	Opponent at Seattle	1) Yds 201	Rec 9	Avg 22.3	Lg 69t	TD 1	Result L
Date 11/29/15	Opponent at Seattle	Yds 201	9				
Date 11/29/15 SEVEN OR M	Opponent at Seattle ORE RECEPTIONS – Reg	Yds 201 Jular Season (9	22.3	69t	1	L
Date 11/29/15	Opponent at Seattle	Yds 201	9 1) Yds	22.3 Avg	69t Lg		
Date 11/29/15 SEVEN OR M	Opponent at Seattle ORE RECEPTIONS – Reg	Yds 201 Jular Season (9	22.3	69t	1	L
Date 11/29/15 SEVEN OR M Date 11/29/15	Opponent at Seattle ORE RECEPTIONS – Reg Opponent at Seattle	Yds 201 gular Season (* Rec 9	9 1) Yds	22.3 Avg	69t Lg	1 TD	L Result
Date 11/29/15 SEVEN OR M Date 11/29/15 40+ YARD RE	Opponent at Seattle ORE RECEPTIONS – Rec Opponent at Seattle ECEPTIONS – Regular Se	Yds 201 gular Season (* Rec 9	9 Yds 201	22.3 Avg	69t Lg	1 TD	L Result
Date 11/29/15 SEVEN OR M Date 11/29/15 40+ YARD RE Date	Opponent at Seattle ORE RECEPTIONS – Reg Opponent at Seattle ECEPTIONS – Regular Seattle Opponent	Yds 201 gular Season (* Rec 9 ason (7) Lg	9 Yds 201 Result	22.3 Avg	69t Lg	1 TD	L Result
Date 11/29/15 SEVEN OR M Date 11/29/15 40+ YARD RE Date 10/12/15	Opponent at Seattle IORE RECEPTIONS – Reg Opponent at Seattle ECEPTIONS – Regular Seattle Opponent at San Diego	Yds 201 gular Season (* Rec 9 ason (7) Lg 72t	9 Yds 201 Result W	22.3 Avg	69t Lg	1 TD	L Result
Date 11/29/15 SEVEN OR M Date 11/29/15 40+ YARD RE Date 10/12/15 11/29/15	Opponent at Seattle IORE RECEPTIONS – Reg Opponent at Seattle ECEPTIONS – Regular Seattle Opponent at San Diego at Seattle	Yds 201 gular Season (* Rec 9 ason (7) Lg 72t 69t	9 Yds 201 Result W L	22.3 Avg	69t Lg	1 TD	L Result
Date 11/29/15 SEVEN OR M Date 11/29/15 40+ YARD RE Date 10/12/15 11/29/15 9/20/15	Opponent at Seattle IORE RECEPTIONS – Reg Opponent at Seattle ECEPTIONS – Regular Sea Opponent at San Diego at Seattle SAN FRANCISCO	Yds 201 sular Season (* Rec 9 ason (7) Lg 72t 69t 48	9 Yds 201 Result W L W	22.3 Avg	69t Lg	1 TD	L Result
Date 11/29/15 SEVEN OR M Date 11/29/15 40+ YARD RE Date 10/12/15 11/29/15 9/20/15 11/2/14	Opponent at Seattle IORE RECEPTIONS – Reg Opponent at Seattle ECEPTIONS – Regular Se Opponent at San Diego at Seattle SAN FRANCISCO BALTIMORE	Yds 201 sular Season (* Rec 9 ason (7) Lg 72t 69t 48 47t	9 Yds 201 Result W L W W	22.3 Avg	69t Lg	1 TD	L Result
Date 11/29/15 SEVEN OR M Date 11/29/15 40+ YARD RE Date 10/12/15 11/29/15 9/20/15 11/2/14 11/29/15	Opponent at Seattle IORE RECEPTIONS – Reg Opponent at Seattle ECEPTIONS – Regular Se Opponent at San Diego at Seattle SAN FRANCISCO BALTIMORE at Seattle	Yds 201 sular Season (* Rec 9 ason (7) Lg 72t 69t 48 47t 41	9 Yds 201 Result W L W W L	22.3 Avg	69t Lg	1 TD	L Result
Date 11/29/15 SEVEN OR M Date 11/29/15 40+ YARD RE Date 10/12/15 11/29/15 9/20/15 11/2/14	Opponent at Seattle IORE RECEPTIONS – Reg Opponent at Seattle ECEPTIONS – Regular Se Opponent at San Diego at Seattle SAN FRANCISCO BALTIMORE	Yds 201 sular Season (* Rec 9 ason (7) Lg 72t 69t 48 47t	9 Yds 201 Result W L W W	22.3 Avg	69t Lg	1 TD	L Result
Date 11/29/15 SEVEN OR M Date 11/29/15 40+ YARD RE Date 10/12/15 11/29/15 9/20/15 11/2/14 11/29/15 1/3/16 9/7/14	Opponent at Seattle ORE RECEPTIONS – Reg Opponent at Seattle ECEPTIONS – Regular Se Opponent at San Diego at Seattle SAN FRANCISCO BALTIMORE at Seattle at Cleveland CLEVELAND	Yds 201 gular Season (** Rec 9 ason (7) Lg 72t 69t 48 47t 41 40 40	9 Yds 201 Result W L W W W W	22.3 Avg	69t Lg	1 TD	L Result
Date 11/29/15 SEVEN OR M Date 11/29/15 40+ YARD RE Date 10/12/15 11/29/15 9/20/15 11/2/14 11/29/15 1/3/16 9/7/14 KICKOFF RE	Opponent at Seattle IORE RECEPTIONS – Reg Opponent at Seattle ECEPTIONS – Regular Seattle ECEPTIONS – Regular Seattle SAN Diego at Seattle SAN FRANCISCO BALTIMORE at Seattle at Cleveland CLEVELAND TURNS OF 30+ YARDS (6)	Yds 201 sular Season (* Rec 9 ason (7) Lg 72t 69t 48 47t 41 40 40	9 Yds 201 Result W L W W W W W	22.3 Avg 22.3	69t Lg 69t	1 TD 1	Result L
Date 11/29/15 SEVEN OR M Date 11/29/15 40+ YARD RE Date 10/12/15 11/29/15 9/20/15 11/2/14 11/29/15 1/3/16 9/7/14 KICKOFF RE Date	Opponent at Seattle IORE RECEPTIONS – Reg Opponent at Seattle ECEPTIONS – Regular Se Opponent at San Diego at Seattle SAN FRANCISCO BALTIMORE at Seattle at Cleveland CLEVELAND TURNS OF 30+ YARDS (6) Opponent	Yds 201 sular Season (* Rec 9 ason (7) Lg 72t 69t 48 47t 41 40 40	9 Yds 201 Result W L W W W W Vards	22.3 Avg 22.3 Yard Line Ro	69t Lg 69t	TD 1	Result L
Date 11/29/15 SEVEN OR M Date 11/29/15 40+ YARD RE Date 10/12/15 11/29/15 9/20/15 11/2/14 11/29/15 1/3/16 9/7/14 KICKOFF RE Date 11/30/14	Opponent at Seattle IORE RECEPTIONS – Reg Opponent at Seattle ECEPTIONS – Regular Seattle ECEPTIONS – Regular Seattle ECEPTIONS – Regular Seattle SAN FRANCISCO BALTIMORE at Seattle at Cleveland CLEVELAND TURNS OF 30+ YARDS (6) Opponent NEW ORLEANS	Yds 201 sular Season (* Rec 9 ason (7) Lg 72t 69t 48 47t 41 40 40	9 Yds 201 Result W L W W W U W 4	22.3 Avg 22.3 Yard Line Re	69t Lg 69t eturned to 43	TD 1	Result L
Date 11/29/15 SEVEN OR M Date 11/29/15 40+ YARD RE Date 10/12/15 11/29/15 9/20/15 11/2/14 11/29/15 1/3/16 9/7/14 KICKOFF RE Date 11/30/14 11/9/14	Opponent at Seattle IORE RECEPTIONS – Reg Opponent at Seattle ECEPTIONS – Regular Se Opponent at San Diego at Seattle SAN FRANCISCO BALTIMORE at Seattle at Cleveland CLEVELAND TURNS OF 30+ YARDS (6 Opponent NEW ORLEANS at N.Y Jets	Yds 201 sular Season (* Rec 9 ason (7) Lg 72t 69t 48 47t 41 40 40	9 Yds 201 Result W L W W W L W W 1	22.3 Avg 22.3 Yard Line Re	69t Lg 69t eturned to 43 30	TD 1 Result of E Interception Interception	Result L
Date 11/29/15 SEVEN OR M Date 11/29/15 40+ YARD RE Date 10/12/15 11/29/15 9/20/15 11/2/14 11/29/15 1/3/16 9/7/14 KICKOFF RE Date 11/30/14 11/9/14 12/14/14	Opponent at Seattle IORE RECEPTIONS – Reg Opponent at Seattle ECEPTIONS – Regular Seattle ECEPTIONS – Regular Seattle ECEPTIONS – Regular Seattle SAN FRANCISCO BALTIMORE at Seattle at Cleveland CLEVELAND TURNS OF 30+ YARDS (6) Opponent NEW ORLEANS at N.Y Jets at Atlanta	Yds 201 sular Season (* Rec 9 ason (7) Lg 72t 69t 48 47t 41 40 40	9 Yds 201 Result W U W W W U W W W W W W W W W W W W W	Avg 22.3 Yard Line Re PIT 2 PIT 2	69t Lg 69t eturned to 43 30 26	TD 1 Result of E Interception Interception Punt	Result L
Date 11/29/15 SEVEN OR M Date 11/29/15 40+ YARD RE Date 10/12/15 11/29/15 9/20/15 11/2/14 11/29/15 1/3/16 9/7/14 KICKOFF RE Date 11/30/14 11/9/14 12/14/14 11/17/14	Opponent at Seattle IORE RECEPTIONS – Reg Opponent at Seattle ECEPTIONS – Regular Seattle ECEPTIONS – Regular Seattle ECEPTIONS – Regular Seattle SAN FRANCISCO BALTIMORE at Seattle at Cleveland CLEVELAND TURNS OF 30+ YARDS (6) Opponent NEW ORLEANS at N.Y Jets at Atlanta at Tennessee	Yds 201 sular Season (* Rec 9 ason (7) Lg 72t 69t 48 47t 41 40 40	9 Yds 201 Result W U W W W U W W Vards 41 34 32 32	22.3 Avg 22.3 Yard Line Re PIT PIT : PIT : PIT :	69t Lg 69t eturned to 43 30 26 32	TD 1 Result of E Interception Interception Punt Suisham FC	Result L nsuing Drive
Date 11/29/15 SEVEN OR M Date 11/29/15 40+ YARD RE Date 10/12/15 11/29/15 9/20/15 11/2/14 11/29/15 1/3/16 9/7/14 KICKOFF RE Date 11/30/14 11/9/14 12/14/14 11/17/14	Opponent at Seattle IORE RECEPTIONS – Reg Opponent at Seattle ECEPTIONS – Regular Seattle ECEPTIONS – Regular Seattle ECEPTIONS – Regular Seattle SAN FRANCISCO BALTIMORE at Seattle at Cleveland CLEVELAND TURNS OF 30+ YARDS (6) Opponent NEW ORLEANS at N.Y Jets at Atlanta at Tennessee CINCINNATI	Yds 201 sular Season (* Rec 9 ason (7) Lg 72t 69t 48 47t 41 40 40	9 Yds 201 Result W W W U W W Vards 41 34 32 32 31	Yard Line Report Pit 1	69t Lg 69t eturned to 43 30 26 32 26	TD 1 Result of E Interception Interception Punt Suisham FO Interception	Result L nsuing Drive
Date 11/29/15 SEVEN OR M Date 11/29/15 40+ YARD RE Date 10/12/15 11/29/15 9/20/15 11/2/14 11/29/15 1/3/16 9/7/14 KICKOFF RE Date 11/30/14 11/9/14 12/14/14 11/17/14	Opponent at Seattle IORE RECEPTIONS – Reg Opponent at Seattle ECEPTIONS – Regular Seattle ECEPTIONS – Regular Seattle ECEPTIONS – Regular Seattle SAN FRANCISCO BALTIMORE at Seattle at Cleveland CLEVELAND TURNS OF 30+ YARDS (6) Opponent NEW ORLEANS at N.Y Jets at Atlanta at Tennessee	Yds 201 sular Season (* Rec 9 ason (7) Lg 72t 69t 48 47t 41 40 40	9 Yds 201 Result W U W W W W Vards 41 34 32 32	22.3 Avg 22.3 Yard Line Re PIT PIT : PIT : PIT :	69t Lg 69t eturned to 43 30 26 32 26	TD 1 Result of E Interception Interception Punt Suisham FO Interception	Result L nsuing Drive

WR MARTAVIS BRYANT

10 OR MORE TACKLES – Regular Season (1)
Date Opponent
10/1/15 BALTIMORE

*****		. /					
400 VADD 04	MEO D						
	MES – Regular Season (5		_	_			
Date	Opponent	Yds	Rec	Avg	Lg	TD	Result
11/9/14	at N.Y. Jets	143	4	35.8	80t	1	L
12/7/14	at Cincinnati	109	4	27.3	94t	1	W
10/18/15	ARIZONA	137	6	22.8	88t	2	W
11/15/15	CLEVELAND	178	6	29.7	64	1	W
12/6/15	INDIANAPOLIS	114	4	28.5	68t	1	W
12/0/10	11 (13) (1) (1) (1)		•	20.0	001	•	• •
100 YARD GA	MES – Postseason (1)						
Date	Opponent	Yds	Rec	Avg	Lg	TD	Result
1/17/16	at Denver	154	9	17.1	52	0	
1/17/10	at Delivei	134	9	17.1	32	U	L
MIII TI TOUCI	IDOWN CAMES Desuite						
	HDOWN GAMES – Regula		V-I-	A	1	TD	D
Date	Opponent	Rec	Yds	Avg	Lg	TD	Result
10/26/14	INDIANAPOLIS	5	83	16.6	52	2	W
11/2/14	BALTIMORE	3	44	14.7	19t	2	W
SEVEN OR MO	ORE RECEPTIONS – Regu	ılar Season (2)					
Date	Opponent	Rec	Yds	Avg	Lg	TD	Result
12/13/15	at Cincinnati	7	49	7.0	18	0	W
12/20/15	DENVER	10	87	8.7	15	0	W
SEVEN OR MO	ORE RECEPTIONS - Post	season (1)					
Date	Opponent	Rec	Yds	Avg	Lg	TD	Result
1/17/16	at Denver	9	154	17.1	52	0	L
1/1//10	at Delivei	J	104	17.1	JZ	U	L
10∓ AVDU DE	CEPTIONS - Regular Sea	eon (10)					
			Result				
Date	Opponent	Lg					
12/7/14	at Cincinnati	94t	W				
10/18/15	ARIZONA	88t	W				
11/9/14	at N.Y. Jets	80t	L				
12/6/15	INDIANAPOLIS	68t	W				
11/15/15	CLEVELAND	64	W				
10/26/14	INDIANAPOLIS	52	W				
11/9/14	at N.Y. Jets	45	L				
11/15/15	CLEVELAND	44	w				
12/21/14	KANSAS CITY	44	W				
		40					
11/29/15	at Seattle	40	L				
40. VADD DE	OFFICIAL Parters	(4)					
	CEPTIONS – Postseason	· •	D 11				
Date	Opponent	Lg	Result				
1/17/16	at Denver	52	L				
DE CA	<u>MERON HEY</u>	WARD					
4 E CACKE OF	D MODE Domilor Secon	- (4)					
	R MORE – Regular Seasor	1 (1)	0		V-I- 14	-	N 14
Date	Opponent		Sacks		Yds. Lost	ŀ	Result
12/21/14	KANSAS CITY		1.5		10.0		W
10 OR MORE	TACKLES – Regular Seas	on (1)					
Date	Opponent	Tackles	;	U	Α	F	Result
12/8/13	MIAMI	12		8	4		L
DE ST	EDHUN TI IIT.	т					
<u>DE 311</u>	<u>EPHON TUIT</u>	<u>-</u>					
	R MORE – Regular Seasor	า (1)	_				
Date	Opponent		Sacks		Yds. Lost	F	Result
9/20/15	SAN FRANCISCO		1.5		7.0		W
1/3/16	at Cleveland		2.0		16.0		W

U 10

Result

L

Tackles

10

LB James Harrison

1.5 SACKS OR	MORE – Regular Season (1	8)			
Date	Opponent	Sacks		Yds. Lost	Result
11/5/07	BALTIMORE	3.5		25.5	W
9/7/08	HOUSTON	3.0		20.0	W
9/29/08	BALTIMORE	2.5		30.0	W
10/19/08	at Cincinnati	2.0		21.0	W
11/3/08	at Washington	1.5		13.5	W
11/30/08	at New England	2.0		8.0	W
10/4/09	SAN DIEGO	2.0		10.0	W
10/11/09	at Detroit	3.0		24.0	W
10/25/09	MINNESOTA	2.0		14.0	W
9/19/10	at Tennessee	2.0		18.0	W
					• • • • • • • • • • • • • • • • • • • •
10/17/10	CLEVELAND	2.0		2.0	W
11/21/10	OAKLAND	2.0		19.0	W
11/6/11	BALTIMORE	3.0		11.0	L
12/4/11	CINCINNATI	3.0		24.0	W
10/26/14	INDIANAPOLIS	2.0		15.0	W
11/2/14	BALTIMORE	2.0		15.0	W
12/21/14	KANSAS CITY	1.5		5.0	W
12/6/15	INDIANAPOLIS	3.0		21.0	W
12/0/10	1100000	0.0		21.0	•••
10 OR MORE TA	ACKLES - Regular Season	(5)			
Date	Opponent	Tackles	U	Α	Result
9/7/08	HOUSTON	10	7	3	W
11/9/08	INDIANAPOLIS	11	8	3	L
10/17/10	CLEVELAND	14	9	5	W
11/25/12	at Cleveland	11	10	1	Ľ
12/30/12	CLEVELAND	11	7	4	W
12/30/12	CLEVELAIND	11	,	4	VV
1.5 SACKS OR	MORE – Postseason (2)				
Date	Opponent	Sacks		Yds. Lost	Result
1/5/08	JACKSONVILLE	1.5		11.0	
1/15/11	BALTIMORE	3.0		21.0	W
17 107 11	D/ IL I IIII OT IL	0.0			• •
LB LAW	RENCE TIME	<u>IONS</u>			
1.5 SACKS OR	MORE – Regular Season (7))		Yds Lost	Result
1.5 SACKS OR I	MORE – Regular Season (7) Opponent) Sacks		Yds. Lost	Result
1.5 SACKS OR I Date 10/19/08	MORE – Regular Season (7 Opponent at Cincinnati) Sacks 2.0		12.0	W
1.5 SACKS OR I Date 10/19/08 10/18/09	MORE – Regular Season (7) Opponent at Cincinnati CLEVELAND	Sacks 2.0 2.0		12.0 16.0	W W
1.5 SACKS OR I Date 10/19/08 10/18/09 11/29/09	MORE – Regular Season (7) Opponent at Cincinnati CLEVELAND at Baltimore	Sacks 2.0 2.0 2.0 2.0		12.0 16.0 19.0	W W L
1.5 SACKS OR I Date 10/19/08 10/18/09 11/29/09 10/17/10	MORE – Regular Season (7) Opponent at Cincinnati CLEVELAND at Baltimore CLEVELAND	Sacks 2.0 2.0 2.0 2.0 2.0		12.0 16.0 19.0 10.0	W W L W
1.5 SACKS OR I Date 10/19/08 10/18/09 11/29/09 10/17/10 12/23/12	MORE – Regular Season (7) Opponent at Cincinnati CLEVELAND at Baltimore CLEVELAND CINCINNATI	Sacks 2.0 2.0 2.0 2.0 2.0 2.0		12.0 16.0 19.0 10.0 11.0	W W L W L
1.5 SACKS OR I Date 10/19/08 10/18/09 11/29/09 10/17/10 12/23/12 12/30/12	MORE – Regular Season (7) Opponent at Cincinnati CLEVELAND at Baltimore CLEVELAND CINCINNATI CLEVELAND	Sacks 2.0 2.0 2.0 2.0 2.0 2.0 2.0		12.0 16.0 19.0 10.0 11.0 16.0	W W L W L
1.5 SACKS OR I Date 10/19/08 10/18/09 11/29/09 10/17/10 12/23/12	MORE – Regular Season (7) Opponent at Cincinnati CLEVELAND at Baltimore CLEVELAND CINCINNATI	Sacks 2.0 2.0 2.0 2.0 2.0 2.0		12.0 16.0 19.0 10.0 11.0	W W L W L
1.5 SACKS OR I Date 10/19/08 10/18/09 11/29/09 10/17/10 12/23/12 12/30/12 1/3/16	MORE – Regular Season (7) Opponent at Cincinnati CLEVELAND at Baltimore CLEVELAND CINCINNATI CLEVELAND at Cleveland	Sacks 2.0 2.0 2.0 2.0 2.0 2.0 2.0 1.5		12.0 16.0 19.0 10.0 11.0 16.0	W W L W L
1.5 SACKS OR I Date 10/19/08 10/18/09 11/29/09 10/17/10 12/23/12 12/30/12 1/3/16	MORE – Regular Season (7) Opponent at Cincinnati CLEVELAND at Baltimore CLEVELAND CINCINNATI CLEVELAND at Cleveland ACKLES – Regular Season	Sacks 2.0 2.0 2.0 2.0 2.0 2.0 2.0 1.5		12.0 16.0 19.0 10.0 11.0 16.0	W W L W L W
1.5 SACKS OR IDate 10/19/08 10/18/09 11/29/09 10/17/10 12/23/12 12/30/12 1/3/16 10 OR MORE TADate	MORE – Regular Season (7) Opponent at Cincinnati CLEVELAND at Baltimore CLEVELAND CINCINNATI CLEVELAND at Cleveland ACKLES – Regular Season Opponent	Sacks 2.0 2.0 2.0 2.0 2.0 2.0 2.0 1.5 (39) Tackles	U	12.0 16.0 19.0 10.0 11.0 16.0	W W L W L W
1.5 SACKS OR IDate 10/19/08 10/18/09 11/29/09 10/17/10 12/23/12 12/30/12 1/3/16 10 OR MORE TADate 12/28/08	MORE – Regular Season (7) Opponent at Cincinnati CLEVELAND at Baltimore CLEVELAND CINCINNATI CLEVELAND at Cleveland ACKLES – Regular Season Opponent CLEVELAND	Sacks 2.0 2.0 2.0 2.0 2.0 2.0 1.5 Tackles 12	U 7	12.0 16.0 19.0 10.0 11.0 16.0	W W L W L W W
1.5 SACKS OR IDate 10/19/08 10/18/09 11/29/09 10/17/10 12/23/12 12/30/12 1/3/16 10 OR MORE TADate 12/28/08 11/15/09	MORE – Regular Season (7) Opponent at Cincinnati CLEVELAND at Baltimore CLEVELAND CINCINNATI CLEVELAND at Cleveland ACKLES – Regular Season Opponent CLEVELAND CINCINNATI	Sacks 2.0 2.0 2.0 2.0 2.0 2.0 1.5 (39) Tackles 12 11	U 7 5	12.0 16.0 19.0 10.0 11.0 16.0 16.0	W W L W L W W W
1.5 SACKS OR IDate 10/19/08 10/18/09 11/29/09 10/17/10 12/23/12 12/30/12 1/3/16 10 OR MORE TAD Date 12/28/08 11/15/09 12/10/09	MORE – Regular Season (7) Opponent at Cincinnati CLEVELAND at Baltimore CLEVELAND CINCINNATI CLEVELAND at Cleveland ACKLES – Regular Season Opponent CLEVELAND CINCINNATI CLEVELAND at Cleveland	Sacks 2.0 2.0 2.0 2.0 2.0 2.0 1.5 (39) Tackles 12 11 13	U 7 5 9	12.0 16.0 19.0 10.0 11.0 16.0 16.0	W W L W L W W W L L L L
1.5 SACKS OR IDate 10/19/08 10/18/09 11/29/09 10/17/10 12/23/12 12/30/12 1/3/16 10 OR MORE TADate 12/28/08 11/15/09	MORE – Regular Season (7) Opponent at Cincinnati CLEVELAND at Baltimore CLEVELAND CINCINNATI CLEVELAND at Cleveland ACKLES – Regular Season Opponent CLEVELAND CINCINNATI	Sacks 2.0 2.0 2.0 2.0 2.0 2.0 1.5 (39) Tackles 12 11 13 11	U 7 5 9 7	12.0 16.0 19.0 10.0 11.0 16.0 16.0	W W L W L W W W L
1.5 SACKS OR IDate 10/19/08 10/18/09 11/29/09 10/17/10 12/23/12 12/30/12 1/3/16 10 OR MORE TAD Date 12/28/08 11/15/09 12/10/09	MORE – Regular Season (7) Opponent at Cincinnati CLEVELAND at Baltimore CLEVELAND CINCINNATI CLEVELAND at Cleveland ACKLES – Regular Season Opponent CLEVELAND CINCINNATI CLEVELAND at Cleveland	Sacks 2.0 2.0 2.0 2.0 2.0 2.0 1.5 (39) Tackles 12 11 13	U 7 5 9	12.0 16.0 19.0 10.0 11.0 16.0 16.0	W W L W L W W W L L L L
1.5 SACKS OR IDate 10/19/08 10/18/09 11/29/09 10/17/10 12/23/12 12/30/12 1/3/16 10 OR MORE TAD Date 12/28/08 11/15/09 12/10/09 9/12/10	MORE – Regular Season (7) Opponent at Cincinnati CLEVELAND at Baltimore CLEVELAND CINCINNATI CLEVELAND at Cleveland ACKLES – Regular Season Opponent CLEVELAND CINCINNATI at Cleveland ATLANTA	Sacks 2.0 2.0 2.0 2.0 2.0 2.0 1.5 (39) Tackles 12 11 13 11	U 7 5 9 7	12.0 16.0 19.0 10.0 11.0 16.0 16.0	W W L W L W W W Result W L L W
1.5 SACKS OR IDate 10/19/08 10/18/09 11/29/09 10/17/10 12/23/12 12/30/12 1/3/16 10 OR MORE TADate 12/28/08 11/15/09 12/10/09 9/12/10 9/19/10 9/26/10	MORE – Regular Season (7) Opponent at Cincinnati CLEVELAND at Baltimore CLEVELAND CINCINNATI CLEVELAND at Cleveland ACKLES – Regular Season Opponent CLEVELAND CINCINNATI at Cleveland ATLANTA at Tennessee	(39) Tackles 12 11 13 11 15 12	U 7 5 9 7 13 5	12.0 16.0 19.0 10.0 11.0 16.0 16.0	W W L W L W W W Result W L L W W
1.5 SACKS OR IDate 10/19/08 10/18/09 11/29/09 10/17/10 12/23/12 12/30/12 1/3/16 10 OR MORE TADate 12/28/08 11/15/09 12/10/09 9/12/10 9/19/10 9/26/10 10/3/10	MORE – Regular Season (7) Opponent at Cincinnati CLEVELAND at Baltimore CLEVELAND CINCINNATI CLEVELAND at Cleveland ACKLES – Regular Season Opponent CLEVELAND CINCINNATI at Cleveland ATLANTA at Tennessee at Tampa Bay BALTIMORE	(39) Tackles 12 11 13 11 15	U 7 5 9 7 13 5	12.0 16.0 19.0 10.0 11.0 16.0 16.0 A 5 6 4 4 2 7 5	W W L W L W W W W W L L L W W W L
1.5 SACKS OR IDate 10/19/08 10/18/09 11/29/09 10/17/10 12/23/12 12/30/12 1/3/16 10 OR MORE TADAte 12/28/08 11/15/09 12/10/09 9/12/10 9/19/10 9/26/10 10/3/10 10/17/10	MORE – Regular Season (7) Opponent at Cincinnati CLEVELAND at Baltimore CLEVELAND CINCINNATI CLEVELAND at Cleveland ACKLES – Regular Season Opponent CLEVELAND CINCINNATI at Cleveland ATLANTA at Tennessee at Tampa Bay BALTIMORE CLEVELAND	(39) Tackles 12 11 13 11 15 12 15 14	U 7 5 9 7 13 5 10 10	12.0 16.0 19.0 10.0 11.0 16.0 16.0 A 5 6 4 4 2 7 5 4	W W L W L W W W Result W L L W W W
1.5 SACKS OR IDate 10/19/08 10/18/09 11/29/09 10/17/10 12/23/12 12/30/12 1/3/16 10 OR MORE TADate 12/28/08 11/15/09 12/10/09 9/12/10 9/19/10 9/26/10 10/3/10 10/17/10 10/31/10	MORE – Regular Season (7) Opponent at Cincinnati CLEVELAND at Baltimore CLEVELAND CINCINNATI CLEVELAND at Cleveland ACKLES – Regular Season Opponent CLEVELAND CINCINNATI at Cleveland ATLANTA at Tennessee at Tampa Bay BALTIMORE CLEVELAND at New Orleans	Sacks 2.0 2.0 2.0 2.0 2.0 2.0 1.5 (39) Tackles 12 11 13 11 15 12 15 14 11	U 7 5 9 7 13 5 10 10 9	12.0 16.0 19.0 10.0 11.0 16.0 16.0 A 5 6 4 4 2 7 5 4 2	W W L W L W W W W Result U L W W W U L W W W U L W U L
1.5 SACKS OR IDate 10/19/08 10/18/09 11/29/09 10/17/10 12/23/12 12/30/12 1/3/16 10 OR MORE TADAte 12/28/08 11/15/09 12/10/09 9/12/10 9/19/10 9/26/10 10/3/10 10/17/10 10/31/10 11/2/11	MORE – Regular Season (7) Opponent at Cincinnati CLEVELAND at Baltimore CLEVELAND CINCINNATI CLEVELAND at Cleveland ACKLES – Regular Season Opponent CLEVELAND CINCINNATI at Cleveland ATLANTA at Tennessee at Tampa Bay BALTIMORE CLEVELAND at New Orleans at Cleveland	Sacks 2.0 2.0 2.0 2.0 2.0 2.0 2.0 1.5 (39) Tackles 12 11 13 11 15 12 15 14 11 10	U 7 5 9 7 13 5 10 10 9 9	12.0 16.0 19.0 10.0 11.0 16.0 16.0 A 5 6 4 4 2 7 5 4 2 1	W W L W L W W W Result W L L W W W W W W W W
1.5 SACKS OR IDate 10/19/08 10/18/09 11/29/09 10/17/10 12/23/12 12/30/12 1/3/16 10 OR MORE TADate 12/28/08 11/15/09 12/10/09 9/12/10 9/19/10 9/26/10 10/3/10 10/17/10 10/31/10 11/2/11 9/11/11	MORE – Regular Season (7) Opponent at Cincinnati CLEVELAND at Baltimore CLEVELAND CINCINNATI CLEVELAND at Cleveland ACKLES – Regular Season Opponent CLEVELAND CINCINNATI at Cleveland ATLANTA at Tennessee at Tampa Bay BALTIMORE CLEVELAND at New Orleans at Cleveland at Baltimore	Sacks 2.0 2.0 2.0 2.0 2.0 2.0 1.5 (39) Tackles 12 11 13 11 15 12 15 14 11 10 10	U 7 5 9 7 13 5 10 10 9 9	12.0 16.0 19.0 10.0 11.0 16.0 16.0 A 5 6 4 4 2 7 5 4 2 1 0	W W L W L W W W W Result U L W W W W W W U L W U L W L
1.5 SACKS OR IDate 10/19/08 10/18/09 11/29/09 10/17/10 12/23/12 12/30/12 1/3/16 10 OR MORE TADate 12/28/08 11/15/09 12/10/09 9/12/10 9/19/10 9/26/10 10/3/10 10/17/10 10/31/10 11/2/11 9/11/11	MORE – Regular Season (7) Opponent at Cincinnati CLEVELAND at Baltimore CLEVELAND CINCINNATI CLEVELAND at Cleveland ACKLES – Regular Season Opponent CLEVELAND CINCINNATI at Cleveland ATLANTA at Tennessee at Tampa Bay BALTIMORE CLEVELAND at New Orleans at Cleveland at Baltimore at Kansas City	Sacks 2.0 2.0 2.0 2.0 2.0 2.0 1.5 (39) Tackles 12 11 13 11 15 12 15 14 11 10 10 10	U 7 5 9 7 13 5 10 10 9 9 10 9	12.0 16.0 19.0 10.0 11.0 16.0 16.0 A 5 6 4 4 2 7 5 4 2 1 0 1	W W L W L W W W W Result U L W W W W W W W U L W U W U W U W U W
1.5 SACKS OR IDate 10/19/08 10/18/09 11/29/09 10/17/10 12/23/12 12/30/12 1/3/16 10 OR MORE TADate 12/28/08 11/15/09 12/10/09 9/12/10 9/19/10 9/26/10 10/3/10 10/17/10 10/31/10 11/2/11 9/11/11 11/27/11 12/8/11	MORE – Regular Season (7) Opponent at Cincinnati CLEVELAND at Baltimore CLEVELAND CINCINNATI CLEVELAND at Cleveland ACKLES – Regular Season Opponent CLEVELAND CINCINNATI at Cleveland ATLANTA at Tennessee at Tampa Bay BALTIMORE CLEVELAND at New Orleans at Cleveland at Baltimore at Kansas City CLEVELAND	Sacks 2.0 2.0 2.0 2.0 2.0 2.0 1.5 (39) Tackles 12 11 13 11 15 12 15 14 11 10 10 10 10 10	U 7 5 9 7 13 5 10 10 9 9 10 9	12.0 16.0 19.0 10.0 11.0 16.0 16.0 A 5 6 4 4 2 7 5 4 2 1 0 1 3	W W L W L W W W W Result W L L W W W W W U U W W W U U W W U W W W W
1.5 SACKS OR IDate 10/19/08 10/18/09 11/29/09 10/17/10 12/23/12 12/30/12 1/3/16 10 OR MORE TADate 12/28/08 11/15/09 12/10/09 9/12/10 9/19/10 9/26/10 10/3/10 10/17/10 10/31/10 11/2/11 9/11/11 11/27/11 12/8/11 10/21/12	MORE – Regular Season (7) Opponent at Cincinnati CLEVELAND at Baltimore CLEVELAND CINCINNATI CLEVELAND at Cleveland ACKLES – Regular Season Opponent CLEVELAND CINCINNATI at Cleveland ATLANTA at Tennessee at Tampa Bay BALTIMORE CLEVELAND at New Orleans at Cleveland at Baltimore at Kansas City CLEVELAND at Cincinnati	Sacks 2.0 2.0 2.0 2.0 2.0 2.0 1.5 (39) Tackles 12 11 13 11 15 12 15 14 11 10 10 10 10 10 10	U 7 5 9 7 13 5 10 10 9 9 10 9 7 6	12.0 16.0 19.0 10.0 11.0 16.0 16.0 A 5 6 4 4 2 7 5 4 2 1 0 1 3 4	W W L W W W Result W L W W U U W W W W W W W U W W W W W W
1.5 SACKS OR IDate 10/19/08 10/18/09 11/29/09 10/17/10 12/23/12 12/30/12 1/3/16 10 OR MORE TADate 12/28/08 11/15/09 12/10/09 9/12/10 9/19/10 9/26/10 10/3/10 10/17/10 10/31/10 11/2/11 9/11/11 11/27/11 12/8/11 10/21/12 11/18/12	MORE – Regular Season (7) Opponent at Cincinnati CLEVELAND at Baltimore CLEVELAND CINCINNATI CLEVELAND at Cleveland ACKLES – Regular Season Opponent CLEVELAND CINCINNATI at Cleveland ATLANTA at Tennessee at Tampa Bay BALTIMORE CLEVELAND at New Orleans at Cleveland at Baltimore at Kansas City CLEVELAND at Cincinnati BALTIMORE	Sacks 2.0 2.0 2.0 2.0 2.0 2.0 2.0 1.5 (39) Tackles 12 11 13 11 15 12 15 14 11 10 10 10 10 10 10 10	U 7 5 9 7 13 5 10 10 9 9 10 9 7 6 5	12.0 16.0 19.0 10.0 11.0 16.0 16.0 A 5 6 4 4 2 7 5 4 2 1 0 1 3 4 5	W W L W U W W W W W L W W W W W U U W W U U W U U W U U W U U U W U U U W U
1.5 SACKS OR IDate 10/19/08 10/18/09 11/29/09 10/17/10 12/23/12 12/30/12 1/3/16 10 OR MORE TADate 12/28/08 11/15/09 12/10/09 9/12/10 9/19/10 9/26/10 10/3/10 10/17/10 10/31/10 11/2/11 9/11/11 11/27/11 12/8/11 10/21/12 11/18/12 11/25/12	MORE – Regular Season (7) Opponent at Cincinnati CLEVELAND at Baltimore CLEVELAND CINCINNATI CLEVELAND at Cleveland ACKLES – Regular Season Opponent CLEVELAND CINCINNATI at Cleveland ATLANTA at Tennessee at Tampa Bay BALTIMORE CLEVELAND at New Orleans at Cleveland at Baltimore at Kansas City CLEVELAND at Cincinnati BALTIMORE at Cleveland	Sacks 2.0 2.0 2.0 2.0 2.0 2.0 1.5 (39) Tackles 12 11 13 11 15 12 15 14 11 10 10 10 10 10 10 10 10 10 10 10 11 13	U 7 5 9 7 13 5 10 10 9 9 10 9 7 6 5 9	12.0 16.0 19.0 10.0 11.0 16.0 16.0 A 5 6 4 4 2 7 5 4 2 1 0 1 3 4 5 4	W W L W W W Result W L W W U U W W W W W W W U W W W W W W
1.5 SACKS OR IDate 10/19/08 10/18/09 11/29/09 10/17/10 12/23/12 12/30/12 1/3/16 10 OR MORE TADATE 12/28/08 11/15/09 12/10/09 9/12/10 9/19/10 9/26/10 10/3/10 10/17/10 10/31/10 11/2/11 11/27/11 12/8/11 10/21/12 11/18/12 11/25/12 12/9/12	MORE – Regular Season (7) Opponent at Cincinnati CLEVELAND at Baltimore CLEVELAND CINCINNATI CLEVELAND at Cleveland ACKLES – Regular Season Opponent CLEVELAND CINCINNATI at Cleveland ATLANTA at Tennessee at Tampa Bay BALTIMORE CLEVELAND at New Orleans at Cleveland at Baltimore at Kansas City CLEVELAND at Cincinnati BALTIMORE at Cleveland SAN DIEGO	Sacks 2.0 2.0 2.0 2.0 2.0 2.0 1.5 (39) Tackles 12 11 13 11 15 12 15 14 11 10 10 10 10 10 10 10 10 11 13 17	U 7 5 9 7 13 5 10 10 9 9 10 9 7 6 5	12.0 16.0 19.0 10.0 11.0 16.0 16.0 A 5 6 4 4 2 7 5 4 2 1 0 1 3 4 5 4 3	W W L W U W W W W W L W W W W W U U W W U U W U U W U U W U U U W U U U W U
1.5 SACKS OR IDate 10/19/08 10/18/09 11/29/09 10/17/10 12/23/12 12/30/12 1/3/16 10 OR MORE TADate 12/28/08 11/15/09 12/10/09 9/12/10 9/19/10 9/26/10 10/3/10 10/17/10 10/31/10 11/2/11 9/11/11 11/27/11 12/8/11 10/21/12 11/18/12 11/25/12	MORE – Regular Season (7) Opponent at Cincinnati CLEVELAND at Baltimore CLEVELAND CINCINNATI CLEVELAND at Cleveland ACKLES – Regular Season Opponent CLEVELAND CINCINNATI at Cleveland ATLANTA at Tennessee at Tampa Bay BALTIMORE CLEVELAND at New Orleans at Cleveland at Baltimore at Kansas City CLEVELAND at Cincinnati BALTIMORE at Cleveland	Sacks 2.0 2.0 2.0 2.0 2.0 2.0 1.5 (39) Tackles 12 11 13 11 15 12 15 14 11 10 10 10 10 10 10 10 10 10 10 10 11 13	U 7 5 9 7 13 5 10 10 9 9 10 9 7 6 5 9	12.0 16.0 19.0 10.0 11.0 16.0 16.0 A 5 6 4 4 2 7 5 4 2 1 0 1 3 4 5 4	W W L W W W W W Result W L L W W W W W U L W U L W L W L W L W

9/8/13 9/22/13 10/13/13 10/20/13 10/27/13 12/15/13 12/22/13 12/29/13 9/11/14 9/28/14 10/5/14 10/12/14 11/2/14 11/9/14 11/2/14 11/9/14 12/28/14 10/1/15 10/25/15 11/15/15 1/3/16	TENNESSEE CHICAGO at N.Y. Jets BALTIMORE at Oakland CINCINNATI at Green Bay CLEVELAND at Baltimore TAMPA BAY at Jacksonville at Cleveland HOUSTON BALTIMORE at N.Y. Jets KANSAS CITY CINCINNATI BALTIMORE at Kansas City CLEVELAND at Cleveland	11 10 10 20 12 10 10 12 12 10 11 11 13 13 11 11 10 10		6 7 6 17 5 5 8 9 10 7 8 5 11 7 7 9 7 7	5 3 4 3 7 5 2 3 3 2 3 3 5 1 4 6 4 4 1 3 3 3 3 3 3 3 3 3 3 3 3 3 3 3 3 3	
	KLES - Regular Season (1) Opponent vs. Minnesota (London)	Tackles 10		U 6	A 4	Result L
	KLES – Regular Season (2) Opponent at Baltimore SAN FRANCISCO at Baltimore	Tackles 11 15 13		U 8 11 5	A 3 4 8	Result L W L
10 OR MORE TAC Date 1/9/16	KLES – Postseason (1) Opponent at Cincinnati	Tackles 13		U 9	A 4	Result W
	PRE - Regular Season (1) Opponent at Cincinnati		Sacks 2.0		Yds. Lost 3.0	Result W
CB WILL 10 OR MORE TACE Date 9/20/09 10/25/09 11/29/09 11/10/13	KLES – Regular Season (4) Opponent at Chicago MINNESOTA at Baltimore BUFFALO	Tackles 10 11 12 10		U 10 11 12 10	A 0 0 0 0 0	Result L W L W
	VON BLAKE KLES – Regular Season (2) Opponent SAN FRANCISCO ARIZONA	Tackles 10 12		U 10 10	A 0 2	Result W W

S MIKE MITCHELL

10 OR MORE T	ACKLES - Regular Season	(1)					
Date	Opponent	Tackles	U	Α	Result		
11/18/12	NEW ORLEANS	13	7	6	L		
MULTIPLE INTERCEPTIONS – Regular Season (1)							
Date	Opponent	INTs		Yds.	Result		
10/13/13	at Minnesota	2		62	W		
S WILL	ALLEN						
10 OR MORE T	ACKLES – Regular Season	(2)					
Date	Opponent	Tackles	U	Α	Result		
9/27/09	N.Y. GIANTS	10	9	1	L		
9/15/15	CLEVELAND	11	9	2	W		
MULTIPLE INT	ERCEPTIONS – Regular Se	ason (1)					
Date	Opponent	INTs		Yds.	Result		
9/25/05	at Green Bay	2		26	W		
		_			• •		

MISCELLANEOUS DEFENSE

QUARTERBACK SACKS (48-311)

9/10	at New England	(2)	W. Allen (1-7), Dupree (1-0)
9/20	SAN FRANCISCO	(5)	Shazier (1-17), Heyward (1-7), Dupree (1-3), Tuitt (1.5-7), Moats (.5-3)
9/27	at St. Louis	(2)	Tuitt (1-2), Moats (1-8)
10/1	BALTIMORE	(5)	Timmons (1-0), Tuitt (1-5), Harrison (1-10), Spence (1-6), Heyward (1-0)
10/12	at San Diego	(2)	Jones (1-7), Dupree (1-4)
10/18	ARIZONA	(1)	Harrison (1-7)
10/25	at Kansas City	(2)	Shazier (0.5-3.5), Timmons (0.5-3.5), Heyward (1-5)
11/1	CINCINNATI	(3)	Shazier (0.5-2), Jones (0.5-2), McLendon (1-9), Dupree (1-0)
11/8	OAKLAND	(0)	
11/15	CLEVELAND	(6)	Timmons (1-10), Shazier (1-9), Heyward (1-3), Tuitt (1-8), Moats (0.5-3.5),
			Jones (0.5-3.5), TEAM (1-8)
11/29	at Seattle	(2)	Heyward (1-8), Gay (1-1)
12/6	INDIANAPOLIS	(5)	Harrison (3-21), Moats (1-8), W. Allen (1-5)
12/13	at Cincinnati	(3)	W. Allen (1-8), Williams (0.5-3), McCullers (0.5-3), Heyward (1-4)
12/20	DENVER	(2)	Timmons (1-7), Heyward (1-8)
12/27	at Baltimore	(1)	Boykin (1-9)
1/3	at Cleveland	(7)	Tuitt (2-16), Timmons (1.5-16), Blake (1-10), Moats (1-9), W. Allen (1-9),
			Shazier (0.5-3)

Player	<u>Total</u>
Heyward	7.0
Tuitt	6.5
Harrison	5.0
Timmons	5.0
Dupree	4.0
Moats	4.0
W. Allen	4.0
Shazier	3.5
Jones	2.0
Spence	1.0
McLendon	1.0
Gay	1.0
Boykin	1.0
Blake	1.0
TEAM	1.0
Williams	0.5
McCullers	0.5
Team Totals	48.0

QUARTERBACK HURRIES/PRESSURES (84)

9/10	at New England	(2)	W. Allen (1), Dupree (1)
9/20	SAN FRANCISCO	(8)	Shazier (1), Heyward (1), Dupree (1), Tuitt (2), Moats (1), Harrison (2)
9/27	at St. Louis	(3)	Tuitt (1), Moats (1), Harrison (1)
10/1	BALTIMORE	(8)	Timmons (1), Tuitt (1), Harrison (2), Spence (1), Heyward (2), Gay (1)
10/12	at San Diego	(2)	Jones (1), Dupree (1)
10/18	ARIZONA	(7)	Heyward (3), Moats (1), Harrison (1), Gay (1), Timmons (1)
10/25	at Kansas City	(7)	Shazier (2), Timmons (1), Mitchell (1), Heyward (1), Moats (1), Harrison (1)
11/1	CINCINNATI	(7)	Shazier (1), Timmons (1), Heyward (1), McLendon (1), Jones (1),
			Dupree (1), Harrison (1)
11/8	OAKLAND	(1)	Mitchell (1)
11/15	CLEVELAND	(6)	Timmons (1), Shazier (1), Heyward (1), Tuitt (1), Moats (1), Jones (1)
11/29	at Seattle	(4)	Heyward (2), Dupree (1), Gay (1)
12/6	INDIANAPOLIS	(7)	Harrison (3), Moats (2), Shazier (1), W. Allen (1)
12/13	at Cincinnati	(6)	Harrison (2), McCullers (1), Heyward (1), Williams (1), W. Allen (1)
12/20	DENVER	(4)	Dupree (1), Heyward (1), Shazier (1), Timmons (1)
12/27	at Baltimore	(4)	Boykin (1), Tuitt (1), Harrison (1), Moats (1)
1/3	at Cleveland	(8)	Tuitt (2), Harrison (1), Blake (1), Moats (1), Shazier (1), W. Allen (1),
			Timmons (1)

<u>Player</u>	Total
Harrison	15
Heyward	13
Moats	9
Shazier	8
Tuitt	8
Timmons	7
Dupree	6
W. Allen	4
Jones	3
Gay	3
Mitchell	2
Spence	1
McLendon	1
McCullers	1
Williams	1
Boykin	1
Blake	1
Team Totals	84

PASSES DEFENSED (77)

9/10	at New England	(1)	Timmons (1)
9/20	SAN FRANCISCO	(5)	Blake (1), Timmons (1), Mitchell (1), Gay (1), Boykin (1)
9/27	at St. Louis	(1)	W. Allen (1)
10/1	BALTIMORE	(5)	Blake (2), W. Allen (1), Mitchell (1), Cockrell (1)
10/12	at San Diego	(3)	Timmons (1), Golden (1), Blake (1)
10/18	ARIZONA	(8)	Cockrell (2), Mitchell (1), Williams (1), Gay (1), Timmons (1), Golden (1),
			Blake (1)
10/25	at Kansas City	(2)	Blake (1), Dupree (1)
11/1	CINCINNATI	(7)	Blake (1), Mitchell (2), Cockrell (1), Timmons (1), Heyward (1), Harrison (1)
11/8	OAKLAND	(8)	W. Allen (3), Cockrell (2), Blake (2), Timmons (1)
11/15	CLEVELAND	(2)	Mitchell (2), Gay (1)
11/29	at Seattle	(1)	McLendon (1)
12/6	INDIANAPOLIS	(7)	Boykin (2), Cockrell (2), Jones (1), Moats (1), Gay (1)
12/13	at Cincinnati	(5)	Shazier (1), Heyward (1), Tuitt (1), Golden (1), Gay (1),
12/20	DENVER	(10)	Shazier (3), W. Allen (2), Mitchell (1), Gay (1), Boykin (1), Moats (1),
			Golden (1)
12/27	at Baltimore	(4)	Cockrell (2), Boykin (1), Jones (1)
1/3	at Cleveland	(8)	Harrison (2), Blake (2), Cockrell (1), Gay (1), Mitchell (1), W. Allen (1)

<u>Player</u>	Total
Cockrell	11
Blake	11
Mitchell	9
W. Allen	8
Gay	7
Timmons	6
Boykin	5
Golden	4
Shazier	4
Harrison	3
Heyward	2
Moats	2
Jones	2
Williams	1
Dupree	1
McLendon	1
Tuitt	1
Team Totals	77

BLOCKED KICKS by Pittsburgh (1)

9/10	at New England	(0)	
9/20	SAN FRANCISCO	(0)	
9/27	at St. Louis	(0)	
10/1	BALTIMORE	(0)	
10/12	at San Diego	(0)	
10/18	ARIZONA	(0)	
10/25	at Kansas City	(0)	
11/1	CINCINNATI	(1)	Heyward Blocked FG (1)
11/8	OAKLAND	(0)	
11/15	CLEVELAND	(0)	
11/29	at Seattle	(0)	
12/6	INDIANAPOLIS	(0)	
12/13	at Cincinnati	(0)	
12/20	DENVER	(0)	
12/27	at Baltimore	(0)	
1/3	at Cleveland	(0)	

BLOCKED KICKS by Opponent (0)

9/10	at New England	(0)
9/20	SAN FRANCISCO	(0)
9/27	at St. Louis	(0)
10/1	BALTIMORE	(0)
10/12	at San Diego	(0)
10/18	ARIZONA	(0)
10/25	at Kansas City	(0)
11/1	CINCINNATI	(0)
11/8	OAKLAND	(0)
11/15	CLEVELAND	(0)
11/29	at Seattle	(0)
12/6	INDIANAPOLIS	(0)
12/13	at Cincinnati	(0)
12/20	DENVER	(0)
12/27	at Baltimore	(0)
1/3	at Cleveland	(0)

FORCED TURNOVERS & RESULTS

STEELERS GIVEAWAYS (28)

9/10	at New England	(1)	INT (Roethlisberger) – Punt (Allen)
9/20	SAN FRANCISCO	(0)	
9/27	at St. Louis	(1)	INT (Roethlisberger) – FG (Zuerlein)
10/1	BALTIMORE	(1)	INT (Vick) – TB (Wilson)
10/12	at San Diego	(0)	
10/18	ARIZONA	(0)	
10/25	at Kansas City	(3)	INT (Jones) - MISSED FG (Santos), INT (Jones) - RUSH TD (West),
			FUM (Jones) – END OF GAME
11/1	CINCINNATI	(3)	INT (Roethlisberger) – PUNT (Huber), INT (Roethlisberger) – PASS TD
			(Dalton to Green), INT (Nelson) – FG (Nugent)
11/8	OAKLAND	(2)	INT (Roethlisberger) – FUM (Murray), FUM (Brown) – INT (Carr)
11/15	CLEVELAND	(2)	FUM (Bryant) – PUNT (Lee), INT (Roethlisberger) – PASS TD (Manziel to
			Barnidge)
11/29	at Seattle	(4)	INT (Jones) – PASS TD (Wilson to Baldwin), INT (Roethlisberger) – RUSH
			TD (Rawls), INT (Roethlisberger) – PASS TD (Wilson to Kearse), INT
			(Jones) – END OF GAME
12/6	INDIANAPOLIS	(2)	FUM (Jones) - INT (Hasselbeck), FUM (Williams) - FG (Vinatieri)
12/13	at Cincinnati	(1)	INT (Roethlisberger) – INT (McCarron)
12/20	DENVER	(2)	INT (Roethlisberger) – RUSH TD (Osweiler), INT (Roethlisberger) –
			DOWNS
12/27	at Baltimore	(3)	INT (Roethlisberger) – FG (Tucker), INT (Roethlisberger) – RUSH TD
			(Allen), FUM (Williams) – END OF GAME
1/3	at Cleveland	(3)	FUM (Brown) – DOWNS, INT (Roethlisberger) – FG (Coons), INT
			(Roethlisberger) – INT (Davis)

STEELERS TAKEAWAYS (30)

9/10	at New England	(0)	
9/20	SAN FRANCISCO	(1)	FUM (Hyde) – RUSH TD (Williams)
9/27	at St. Louis	(1)	INT (Foles) - FG (Scobee)
10/1	BALTIMORE	(2)	INT (Flacco) -Punt (Berry), FUM (Flacco) - PASS TD (Vick to Heyward-Bey)
10/12	at San Diego	(2)	INT (Rivers) – RETURN TD (Blake), FUM (Gordon) – PUNT (Berry)
10/18	ARIZONA	(3)	FUM (Brown) – PASS TD (Jones to Bryant), INT (Palmer) – PUNT (Berry),
			INT (Palmer) – PASS TD (Jones to Bryant)
10/25	at Kansas City	(0)	
11/1	CINCINNATI	(2)	INT (Dalton) - PUNT (Berry), INT (Dalton) - INT (Roethlisberger)
11/8	OAKLAND	(4)	FUM (Murray) – Missed FG (Boswell), FUM (Jones) – PASS
			TD (Roethlisberger to James), INT (Carr) – Punt (Berry), FUM (Thigpen) –
			END OF GAME
11/15	CLEVELAND	(3)	FUM (Manziel) - FG (Boswell), FUM (Hawkins) - DOWNS, INT (Manziel) -
			INT (Roethlisberger)
11/29	at Seattle	(0)	
12/6	INDIANAPOLIS	(3)	INT (Hasselbeck) - FUM (Williams), INT (Hasselbeck) - FG (Boswell),
			FUM (Hasselbeck) – FG (Boswell)
12/13	at Cincinnati	(3)	INT (Dalton) - FG (Boswell), INT (McCarron) - RETURN TD (Gay),
			INT (McCarron) – RUSH TD (Williams)
12/20	DENVER	(2)	FUM (Hillman) - RUSH TD (Williams), INT (Osweiler) - PASS TD
			(Roethlisberger to Brown)
12/27	at Baltimore	(0)	
1/3	at Cleveland	(4)	INT (Davis) - FG (Boswell), FUM (Davis) - PASS TD
			(Roethlisberger to Wheaton), FUM (Mostert) – FG (Boswell), INT
			(Davis) – PUNT (Berry)

TURNOVER CHART

		-	FFENSI veaways	_		EFENS keaway	_	MISC. Fum/	Game	Season	AFC	NFL
		Fum	Int	Tot	Fum	Int	Tot	Rec	Net	Cumulative	Rank	Rank
9/10	at New England	0	1	1	0	0	0	0/0	-1	-1	9t	20t
9/20	SAN FRANCISCO	0	0	0	1	0	1	0/0	+1	0	7	13t
9/27	at St. Louis	0	1	1	0	1	1	0/0	0	0	6t	14t
10/1	BALTIMORE	0	0	0	1	1	2	0/0	+2	+2	6	11t
10/12	at San Diego	0	1	1	1	1	2	0/0	+1	+3	5	11t
10/18	ARIZONA	0	0	0	1	2	3	0/0	+3	+6	1t	1t
10/25	at Kansas City	1	2	3	0	0	0	0/0	-3	+3	4t	10t
11/1	CINCINNATI	0	3	3	0	2	2	0/0	-1	+2	7	13t
11/8	OAKLAND	0	1	1	2	1	3	1/1	+2	+4	3t	7t
11/15	CLEVELAND	1	1	2	2	1	3	0/0	+1	+5	3t	6t
	BYE WEEK									+5	3t	6t
11/29	at Seattle	0	4	4	0	0	0	0/0	-4	+1	6	13
12/6	INDIANAPOLIS	1	0	1	1	2	3	1/0	+1	+2	6t	12t
12/13	at Cincinnati	0	1	1	0	3	3	0/0	+2	+4	5	10
12/20	DENVER	0	2	2	1	1	2	0/0	0	+4	5t	10t
12/27	at Baltimore	1	2	3	0	0	0	0/0	-3	+1	6t	13t
1/3	at Cleveland	1	2	3	l 1	2	1	1/1	+1	+2	7	16

t = Tied for Position

WEEK-BY-WEEK RANKINGS

	OFFENSE								DEFENSE					
		AF	C Rank	ings	NF	L Rank	ings	AF	C Rank	ings	NFL	Rankin	ıgs	
		Rush	Pass	Tot.	Rush	Pass	Tot.	Rush	Pass	Tot.	Rush	Pass	Tot.	
Week	1	3	2	2	6	5	2	6	14	13	11t	24	21	
Week	2	9	2	*1	18	2	*1	5	14	13	12	27	26	
Week	3	10	2	4	21t	3	5	5	9	7	9	19	14	
Week	4	5	11	6	14	15	12	9	6	5	18	13	12	
Week	5	4	11	7	13	19	13	7	9	8	15	20	18	
Week	6	3	15	9	8	24	17	5	13	11	7	26	23	
Week	7	2	15	11	9	26	19	5	13	12	8	27	24	
Week	8	2	14	12	9	21	20	6	13	9	8	26	20	
Week	9	3	13	4	5	19	7	9	13	11	12	26	22	
Week	10	2	8	3	7	13	6	3	14	11	5	27	22	
Week	11	2	8	3	6	13	6	4	14	11	5	28	23	
Week	12	3	3	2	8	6	4	4	16	11	7	30	23	
Week	13	2	3	1	6	5	2	3	15	10	6	29	22	
Week	14	3	3	1	9	5	2	3	16	11	6	31	23	
Week	15	4	3	1	12	5	2	3	16	13	5	31	24	
Week	16	4	3	1	13	5	3	3	16	12	6	30	23	
Week	17	6	1	1	16	3	3	3	16	11	5	30	21	

t = Tied for Position

^{* =} League Leader

OPPOSING QUARTERBACKS VS. STEELERS

Date	Opponent	Quarterback	Att.	Comp.	Pct.	Yds.	Yds./Att	TD	Int	Sk	Yds. Lst	Rtg.
9/10	at New England	Tom Brady	32	25	78.1	288	9.0	4	0	2	7	143.8
9/20	SAN FRANCISCO	Colin Kaepernick	46	33	71.7	335	7.3	2	0	5	37	106.7
9/27	at St. Louis	Nick Foles	28	19	73.1	197	7.0	0	1	2	10	73.1
10/1	BALTIMORE	Joe Flacco	33	20	60.6	189	5.7	1	1	5	21	73.9
10/12	at San Diego	Philip Rivers	48	35	72.9	365	7.6	2	1	2	11	99.7
10/18	ARIZONA	Carson Palmer	45	29	64.4	421	9.4	1	2	1	7	83.7
10/25	at Kansas City	Alex Smith	32	21	65.6	251	7.8	2	0	2	12	99.9
11/1	CINCINNATI	Andy Dalton	38	23	60.5	231	6.1	1	2	3	13	64.7
11/8	OAKLAND	Derek Carr	44	24	54.5	301	6.8	4	1	0	0	96.9
11/15	CLEVELAND	Johnny Manziel	45	33	73.3	372	8.3	1	1	6	45	95.8
11/29	at Seattle	Russell Wilson	30	21	70.0	345	11.5	5	0	2	9	147.9
12/6	INDIANAPOLIS	Matt Hasselbeck	26	16	61.5	169	6.5	1	2	2	14	61.2
		Charlie Whitehurst	8	4	50.0	51	6.4	0	0	3	20	70.3
12/13	at Cincinnati	AJ McCarron	32	22	68.8	280	8.5	2	2	3	18	90.6
		Andy Dalton	5	3	60.0	59	11.8	0	1	0	0	61.7
12/20	DENVER	Brock Osweiler	44	21	47.8	296	6.7	4	1	2	15	83.1
12/27	at Baltimore	Ryan Mallett	41	28	68.3	274	6.7	1	0	1	9	95.0
1/3	at Cleveland	Austin Davis	46	24	52.2	240	5.2	0	2	7	63	49.2



2015 Final Postseason

Statistics

- ★ Statistics (Off./Def./Spec. Teams)
- **♦ Starting Lineups, Player Participation**
- → Individual Highs
- ↑ Drive Engineering, Scoring Drives
- ↑ Third/Fourth Down Conversions



DITTEDITORU CTERTEDE / WERV 10	/ TUDOUGU SUND	AY, JANUARY 17, 2016 / POSTSEASON
	/ IIIKOUGII BUND	* RUSHING No. Yds Avg Long TD
WON 1, LOST 1	62 257	
01/09 W 18-16 at Cincinnati		
01/17 L 16-23 at Denver		Bryant 3 84 28.0 44 0
Pitt.	Opp.	Todman 16 71 4.4 25 0
TOTAL FIRST DOWNS 37	38	TEAM 48 252 5.3 44 1
Rushing 10	11	OPPONENTS 57 200 3.5 38 2
Passing 20	23	* RECEIVING No. Yds Avg Long TD
Penalty 7	4	Bryant 14 183 13.1 52 1
3rd Down: Made/Att 4/25	8/30	Brown 7 119 17.0 60 0
3rd Down Pct. 16.		Toussaint 7 62 8.9 27 0
4th Down: Made/Att 1/3	1/2	Wheaton 7 53 7.6 24 0
4th Down Pct. 33.		Miller 3 14 4.7 5 0
POSSESSION AVG. 29:32	30:28	Heyward-Bey 2 64 32.0 58 0
TOTAL NET YARDS 765	603	Coates 2 61 30.5 37 0
Avg. Per Game 382.	5 301.5	James 1 22 22.0 22 0
Total Plays 128	139	Spaeth 1 1 1.0 1 0
Avg. Per Play 6.		TEAM 44 579 13.2 60 1
NET YARDS RUSHING 252	200	OPPONENTS 44 434 9.9 34 1
Avg. Per Game 126.	0 100.0	* INTERCEPTIONS No. Yds Avg Long TD
Total Rushes 48	57	Blake 1 35 35.0 35 0
NET YARDS PASSING 513	403	TEAM 1 35 35.0 35 0
Avg. Per Game 256.	5 201.5	OPPONENTS 1 0 0.0 0
Sacked/Yards Lost 7/66	4/31	* PUNTING No. Yds Avg Net TB In Lg B
Gross Yards 579	434	Berry 13 531 40.8 33.5 1 4 52 0
Att./Completions 73/44	78/44	TEAM 13 531 40.8 33.5 1 4 52 0
Completion Pct. 60.	3 56.4	OPPONENTS 12 537 44.8 40.8 1 6 57 0
Had Intercepted 1	1	* PUNT RETURNS Ret FC Yds Avg Long TD
PUNTS/AVERAGE 13/40.	8 12/44.8	Wheaton 4 0 20 5.0 12 0
NET PUNTING AVG. 13/33.	5 12/40.8	Brown 2 2 8 4.0 6 0
PENALTIES/YARDS 15/180	12/128	TEAM 6 2 28 4.7 12 0
FUMBLES/BALL LOST 4/2	6/3	OPPONENTS 3 4 76 25.3 42 0
TOUCHDOWNS 2	3	* KICKOFF RETURNS No. Yds Avg Long TD
Rushing 1	2	Wheaton 1 16 16.0 16 0
Passing 1	1	TEAM 1 16 16.0 16 0
Returns 0	0	OPPONENTS 2 50 25.0 28 0
* SCORE BY PERIODS Q1 Q2	Q3 Q4 OT PTS	* FIELD GOALS 1-19 20-29 30-39 40-49 50+
TEAM 7 9	12 6 0 34	Boswell 0/ 0 1/ 1 4/ 4 2/ 2 0/0
OPPONENTS 6 3	3 27 0 39	TEAM 0/ 0 1/ 1 4/ 4 2/ 2 0/0
* SCORING TD-Ru-Pa-Rt K-F	AT FG S PTS	OPPONENTS 0/ 0 1/ 1 1/ 1 3/ 3 1/1
Boswell 0 0 0 0 1/	1 7/70 22	Boswell: (39G,30G,34G,35G)(43G,28G,47G)
Bryant 1 0 1 0	0 6	TM: (39G,30G,34G,35G)(43G,28G,47G)
Toussaint 1 1 0 0	0 6	OPP: (36G)(28G,41G,51G,41G,45G)
TEAM 2 1 1 0 1/	1 7/70 34	
OPPONENTS 3 2 1 0 1/	1 6/60 39	
2-Pt Conv: TM 0-1, OPP 1-2		
SACKS: Harrison 2, Heyward 1,	Jar. Jones 1,	
TM 4, OPP 7		
FUM/LOST: Wheaton 2/1, Todman	1/0,	
Toussaint 1/1		
	Cmp Yds Cmp%	Yds/Att TD TD% Int Int% Long Sack/Lost Rating
Roethlisberger 68	42 568 61.	
L. Jones 5	2 11 40.	
TEAM 73	44 579 60.	
OPPONENTS 78	44 434 56.	

2015 PITTSBURGH STEELERS POSTSEASON DEFENSIVE/SPECIAL TEAMS STATISTICS

SPECIAL TEAMS STATISTICS

Player	U	Α	Tot	Sacks/Yds.	QΡ	Int./Yards	PD	FF	FR	U	Α	Tot	FF	FR	BL
Shazier	15	5	20	0/0	1	0/0	2	2	1	0	0	0	0	0	0
Gay	11	2	13	0/0	0	0/0	1	0	0	0	0	0	0	0	0
Harrison	9	2	11	2/9	2	0/0	0	0	0	0	0	0	0	0	0
Timmons	7	3	10	0/0	0	0/0	0	0	0	0	0	0	0	0	0
Jones	5	4	9	1/11	0	0/0	1	1	0	0	0	0	0	0	0
Allen	9	0	9	0/0	1	0/0	1	0	0	0	0	0	0	0	0
Tuitt	3	4	7	0/0	1	0/0	0	0	0	0	0	0	0	0	0
Dupree	4	2	6	0/0	0	0/0	0	0	0	0	0	0	0	0	0
Boykin	6	0	6	0/0	0	0/0	1	0	0	0	0	0	0	0	0
Mitchell	3	3	6	0/0	0	0/0	1	0	0	0	0	0	0	0	0
Moats	2	2	4	0/0	1	0/0	0	0	0	1	0	1	0	0	0
McLendon	4	0	4	0/0	0	0/0	0	0	0	0	0	0	0	0	0
Thomas, C.	1	1	2	0/0	0	0/0	0	0	1	0	0	0	0	0	0
Blake	2	0	2	0/0	0	1/35	1	0	0	0	0	0	0	0	0
Heyward	1	0	1	1/11	2	0/0	0	1	0	0	0	0	0	0	0
Williams	1	0	1	0/0	0	0/0	0	0	0	2	0	2	0	0	0
Golden	0	1	1	0/0	0	0/0	1	0	0	0	0	0	0	0	0
Cockrell	1	0	1	0/0	0	0/0	0	0	1	0	0	0	0	0	0
Thomas, S.	0	0	0	0/0	0	0/0	0	0	0	1	1	2	0	0	0
Garvin	0	0	0	0/0	0	0/0	0	0	0	0	2	2	0	0	0
Ventrone	0	0	0	0/0	0	0/0	0	0	0	0	1	1	0	0	0
TOTALS	84	29	113	4/31	8	1/35	9	4	3	4	4	8	0	0	0
OPPONENTS	83	24	107	7/66	11	1/0	11	3	2	4	4	8	0	0	0

2015 STARTING LINEUPS

OFFENSE

Opponent

	<u>WR</u>	<u>LT</u>	<u>LG</u>	<u>C</u>	<u>RG</u>	<u>RT</u>	<u>TE</u>	<u>WR</u>	<u>QB</u>	<u>RB</u>	<u>FB</u>
<u>Postseason</u>											
At Cincinnati (1/9)	Brown	Villanueva	Foster	Wallace	DeCastro	Gilbert	Miller	Heyward-Be	y Roethlisberger	Bryant (W	R) Wheaton (WR)
At Denver (1/17)	Bryant	Villanueva	Foster	Wallace	DeCastro	Gilbert	Miller	Spaeth (TE)	Roethlisberger	Toussai	nt Wheaton (WR)

DEFENSE

Opponent

	<u>LE</u>	<u>NT</u>	<u>RE</u>	LOLB	LILB	RILB	ROLB	LCB	<u>RCB</u>	<u>ss</u>	<u>FS</u>
<u>Postseason</u>											
At Cincinnati (1/9)	Heyward	McLendon	Tuitt	Dupree	Shazier	Timmons	Jones	Gay	Blake	W. Allen	Mitchell
At Denver (1/17)	Heyward	Boykin (CB) Tuitt	Dupree	Shazier	Timmons	Jones	Gay	Blake	W. Allen	Mitchell

2015 POSTSEASON PLAYER PARTICIPATION

Comoo	1 2				
Games	1 2 Jan Jan				
	9 17				
	9 11 @ @		2	015 Injury	2015
		Career	Consec.	015 Injury Games	Games/
	CIN DEN	G/S	G/S	Missed	Starts
		G/3	UIS	MISSEU	Starts
Names					
Adams, Mike	PUPPUP	1/0	0/0	2	0/0
Allen, Cortez	IR IR	0/0	0/0	2	0/0
Allen, Will	SS SS	8/2	5/2	0	2/2
Beachum, Kelvin	IR IR	1/1	0/0	2	0/0
Bell, Le'Veon	IR IR	0/0	0/0	2	0/0
Berry, Jordan	P P	2/0	2/0	0	2/0
Blake, Antwon	RCBRCB	3/2	3/2	0	2/2
Blanchflower, Rob	IR IR	0/0	0/0	2	0/0
Boswell, Chris	P P	2/0	2/0	0	2/0
Boykin, Brandon	P RCB	3/2	3/1	0	2/1
Brown, Antonio	WR SI	6/2	0/0	1	1/1
Bryant, Martavis	WR WR	3/2	3/2	0	2/2
Chickillo, Anthony	P P	2/0	2/0	0	2/2
Coates, Sammie	SI P	1/0	1/0	0	1/0
Cockrell, Ross	P P	2/0	2/0	0	2/0
	PS PS	0/0	0/0	0	0/0
Dangerfield, Jordan	RG RG	3/3	3/3	0	2/2
DeCastro, David		2/2	3/3 2/2		2/2 2/2
Dupree, Bud	LOLBLOLB PS PS	0/0	0/0	0 0	0/0
Feiler, Matt					
Finney, B.J.		0/0	0/0	0	0/0
Fort, L.J.	SI P	1/0	1/0	0	1/0
Foster, Ramon	LG LG	7/7	7/7	0	2/2
Frey, Isaiah	PS PS	0/0	0/0	0	0/0
Garvin, Terence	P P	3/0	3/0	0	2/0
Gay, William	LCBLCB	11/6	11/6	0	2/2
Geathers, Clifton	IR IR	2/0	0/0	2	0/0
Gilbert, Marcus	RT RT	4/4	4/4	0	2/2
Golden, Robert	P P	3/0	3/0	0	2/0
Golson, Senquez	IR IR	0/0	0/0	2	0/0
Gradkowski, Bruce	IR IR	1/0	1/0	2	0/0
Grant, Doran	SI SI	0/0	0/0	0	0/0
Grimble, Xavier	PS PS	0/0	0/0	0	0/0
Harrison, James	P P	16/9	13/0	0	2/0
Hatchie, Micah	IR IR	0/0	0/0	2	0/0
Heyward, Cameron	LDE LDE	4/3	4/3	0	2/2
Heyward-Bey, Darrius	WR P	4/2	3/0	0	2/1
Hubbard, Chris	DNPP	1/0	1/0	0	1/0
James, Jesse	P P	2/0	2/0	0	2/0
Johnson, Will	P SI	2/1	0/0	2	1/0
Jones, Jarvis	ROLBROLB	3/2	3/2	0	2/2

Bold denotes starter and position

Played Did Not Play DNP SI Inactive PS Practice Squad Reserve/PUP List
Reserve/Injured List
Reserve/Injured; Designated For Return PUP IR

DFR

2015 POSTSEASON PLAYER PARTICIPATION

Jan Jan Jan Jan Jan Jan Jan Jan Jan Jan	Games	1 2		
Names	Cumoc	Jan Jan		
Names				
Names				
Names		CIN DEN		
Dones, Landry P DNP DNP C2 C6 C6 C7 C7 C7 C7 C7 C7				
Legursky, Doug				
Lyons, Caushaud				
McCullers, Daniel P P P Q20 McLendon, Steve NT P Al/2 4/0 O 2/0 McLendon, Steve NT P P Al/2 4/0 O 2/0 Miller, Heath TE TE TE TE 15/15 0.0 0 2/0 Miller, Heath FS FS S 4/4 4/4 4/4 0 2/2 Moats, Arthur P P P 3/0 3/0 0 2/0 Miller, Stakim R R 0/0 0/0 0 <th< td=""><td></td><td></td><td></td><td></td></th<>				
McLendon, Steve NT P 442 470 0 271 Miller, Heath TE TE 15/15 0 2/2 Milchell, Mike FS FS 4/4 4/4 0 2/2 Moats, Arthur P P 3/0 3/0 0 2/0 Murphy, Tyler PS PS 0/0 0/0 0/0 0 0 Miscon, David IR IR 0/0 0/0 0 2 0/0 Nik, Roosevelt IR IR 0/0 0/0 0 2 0/0 Palmer, Kelvin IR IR 0/0 0/0 0				
Miller, Heath TE TE 15/15 0 2/2 Mitchell, Mike FS FS 4/4 4/4 0 2/2 Mitchell, Mike FS FS 3/0 3/0 0 2/0 Murphy, Tyler PS PS 0/0 0/0 0 0 0 Nik, Roosevell IR IR 0/0 0/0 0 2 0/0 Palmer, Kelvin IR IR 0/0 0/0 0 2 0/0 Palmer, Kelvin IR IR 0/0 0/0 0 2 0/0 Palmer, Kelvin IR IR 0 0/0 0/0 0 <th< td=""><td>•</td><td></td><td></td><td></td></th<>	•			
Mitchell, Mike				
Moats, Arthur P P Murphy, Tyler PS PS Nelson, David IR IR Nelson, David IR IR IR IR IR Nix, Roosevelt IR IR Palmer, Kelvin IR IR Ps PS 0/0 0/0 2 Palmer, Kelvin IR IR IR Palmer, Kelvin IR IR 0/0 0/0 2 0/0 Palmer, Kelvin IR IR IR 0/0 0/0 0				
Murphy, Tyler PS PS 00 00 0 00 Nelson, David IR IR 00 00 00 2 00 Nix, Roosevelt IR IR 00 00 00 2 00 Palmer, Kelvin IR IR 00 00 00 2 00 Phillips, Shakim PS PS 00 00 00 0 0 00 Roellisberger, Ben BR IR 00 00 0 0 00 00 Roethlisberger, Ben BR IR IR 00 0 0 00 00 0 00				
Nelson, Dávid IR IR IR 0/0 0/0 2 0/0 Nix, Roosevelt IR IR 0/0 0/0 2 0/0 Palmer, Kelvin IR IR 0/0 0/0 2 0/0 Palmer, Kelvin IR IR 0/0 0/0 0 0 Palmer, Kelvin IR IR 0/0 0/0 0 0 Pouncey, Maurkice DFR DFR 3/3 0/0 2 0/0 Roethlisberger, Ben BI IR IR 0/0 0/0 2 0/0 Shazier, Ryan LILBLILB 3/2 3/2 3/2 0 2/2 Spaeth, Matt P TE 10/8 10/1 0 2/1 Spaetce, Sean P P 3/1 3/0 0 2/0 Singily, Byron SI SI 0/0 0/0 0 0/0 Singily, Byron SI SI 8/0 <				
Nix, Roosevelt IR IR IR Q 00 2 00 Palmer, Kelvin IR IR 00 00 0 0 00 Pouncey, Maurkice DFR DFR 3/3 0/0 2 0/0 Roethilsberger, Ben OB 0B 17/17 17/17 0 2/2 Rogers, Eli IR IR 0/0 0/0 2 0/0 Shazier, Ryan LILBLILB 3/2 3/2 0 2/2 Spaeth, Matt P TE 10/8 10/1 0 2/1 Spence, Sean P P 3/1 3/0 0 2/0 Stingliy, Byron SI SI 8/0 0/0 0 0 0/0 Suisham, Shaun IR IR R 8/0 0/0 0 0 0/0 0 0 0 0 0 0 0 0 0 0 0 0 0 0				
Palmer, Kelvin IR IR IR 0/0 0/0 2 0/0 Phillips, Shakim PS PS 0/0 0/0 0 0/0 0/0 0 0/0 0/0 0 0/0 0/0 0 0/0 0/0 0 0/0 0/0 2 0/0 0/0 2 0/0 2 0/0 2 0/0 2 0/0 2 0/0 2 0/0 2 0/0 2 0/0 2 0/0 2 0/0 2 0/0 2 0/0 2 0/0 2 0/0 2 0/0 2 0 2 2 0/0 2 0/0 2 0/0 2 0/0 2 0/0 2 0/0 2 0/0 0				
Pouncey, Maurkice DFR DFR 3/3 0/0 2 0/0 Roethlisberger, Ben QB OB 17/17 17/17 0 2/2 Rogers, Eli IR IR 0/0 0/0 2 0/0 Shazier, Ryan LILBLILB 3/2 3/2 0 2/2 Speath, Matt P TE 10/8 10/1 0 2/1 Spence, Sean P P 3/1 3/0 0 2/0 Stingily, Byron SI SI 0/0 0/0 0 0 0/0 Suisham, Shaun IR IR 8/0 0/0 2 0/0 Thomas, Cam P P P 3/0 3/0 0 2/0 Thomas, Shamarko P P P 3/0 3/0 0 2/0 Timmons, Lawrence RILBRILB 11/7 11/7 0 2/2 1/0 Toure, Abou PS PS P 0	Palmer, Kelvin	IR IR	0/0 0/0	
Roethlisberger, Ben Rogers, Eli Rogers, Eli IR IR QB QB 17/17 17/17 0 2/2 Description Rogers, Eli IR IR IR IR 0/0 0/0 2 0/0 2/2 0 2/2 <t< td=""><td>Phillips, Shakim</td><td></td><td></td><td></td></t<>	Phillips, Shakim			
Rogers, Ell of Shazier, Ryan IR IR 0/0 0/0 2 0/0 Shazier, Ryan LILBLILB 3/2 3/2 0 2/2 Spaeth, Matt P TE 10/8 10/1 0 2/2 Spence, Sean P P 3/1 3/0 0 2/0 Stingily, Byron SI SI 0/0 0/0 0 0/0 Suisham, Shaun IR IR 8/0 0/0 2 0/0 Thomas, Cam P P 5/1 5/0 0 2/0 Timmons, Lawrence RILBRILB 11/7 11/7 0 2/2 Todman, Jordan P P 2/0 2/0 0 2/0 Tours, Abou PS PS 0/0 0/0 0 0/0 Tours, Abou PS PS 0/0 0/0 0/0 0/0 0/0 0/0 0/0 0/0 0/0 0/0 0/0 0/0 0/0				
Shazier, Ryan LILBLILB 3/2 3/2 0 2/2 Spaeth, Matt P TE 10/8 10/1 0 2/1 Spence, Sean P P 3/1 3/0 0 2/0 Stingily, Byron SI SI 0/0 0/0 0 0 0/0 Suisham, Shaun IR IR 8/0 0/0 2 0/0 Thomas, Cam P P 5/1 5/0 0 2/0 Thomas, Shamarko P P 3/0 3/0 0 2/0 Thomas, Lawrence RILBRILB 11/7 11/7 0 2/2 Todman, Jordan P P 2/0 0 0 0/0 0/0 0/0 0/0 2/0 0 2/2 0 0 0/0 0/0 0/0 0/0 0/0 0/0 0/0 0/0 0/0 0/0 0/0 0/0 0/0 0/0 0/0 0/0 0/0 <td></td> <td></td> <td></td> <td></td>				
Spaeth, Matt P TE 10/8 10/1 0 2/1 Spaece, Sean P P 3/1 3/0 0 2/0 Stingily, Byron SI SI 0/0 0/0 0 0/0 Suisham, Shaun IR IR R 8/0 0/0 2 0/0 Thomas, Cam P P P 5/1 5/0 0 2/0 Thomas, Shamarko P P P 3/0 3/0 0 2/0 Timmons, Lawrence RILBRILB 11/7 11/7 0 2/2 Toure, Abou P P P 2/0 2/0 0 2/0 Toure, Abou PS PS S 0 0/0 0/0 0 0/0 0 0/0 0 0/0 0 0/0 0 0/0 0 0/0 0 0/0 0 0/0 0 0/0 0 0/0 0/0 0/0				
Spence, Sean P P Stingily, Byron SI SI Stingily, Byron SI SI Suisham, Shaun IR IR IR IR 80 0/0 2 0/0 Thomas, Cam P P 5/1 5/0 0 2/0 Thomas, Shamarko P P P 11/7 11/7 0 2/2 Todman, Jordan P P P 2/0 2/0 0 2/0 Toure, Abou PS PS S 0/0 0/0 0 0/0 Toussaint, Fitzgerald P RB 4/1 4/1 0 2/1 Tuitt, Stephon RDE RDE 3/2 3/2 0 2/2 Van Dyk, Mitchell IR IR IR IR 0/0 0/0 2 0/0 Vick, Mike SI SI SI SI 0 0/0 0 2/2 Wallace, Cody	,			
Stingily, Byron SI SI O/O 0/O 0 0/O Suisham, Shaun IR IR 8/O 0/O 2 0/O Thomas, Cam P P 5/1 5/O 0 2/O Thomas, Shamarko P P 3/O 3/O 0 2/O Timmons, Lawrence RILBRILB 111/7 11/7 0 2/2 Todman, Jordan P P 2/O 2/O 0 2/O Toure, Abou PS PS 0/O 0/O 0 0/O 0 0/O 0 0/O 0 0/O 0 0/O 0 0/O 0 0/O 0 0/O 0 0/O 0 0 0/O 0 0/O 0 0 0/O 0 0 0/O 0 0 0/O 0 0 0/O 0/O 0 0 0/O 0 0 0/O 0 0/O 0				
Suisham, Shaun IR IR IR IR O/O 2 0/O Thomas, Cam P P P D 2/O 2/O 2/O 1/O 1/O 2/O 2/O 1/O 1/O 2/O 2/O 2/O 1/O 1/O 2/O 0 2/O 2/O 0 2/O 2/O 0 2/O 2/O 0 2/O 2/O 0 2/O 2/O 0 0 2/O 2/O 0 0 2/O 2/O 0 0 0/O 0 0 0/O 0 0 0/O 0 0 0/O 0 0 2/O 2/O 2/O 0 2/O 2/O 0 0 0 0 0 0 0 0 0 0 0 0 0 0 0 0 0				
Thomas, Cam P P Thomas, Shamarko P P Timmons, Lawrence RILBRILB 11/7 11/7 0 2/2 Todman, Jordan P P 2/0 2/0 0 2/0 Toure, Abou PS PS 0/0 0/0 0 0/0 0 0/0 0 0/0 0 0/0 0 0/0 0/0 0 0/0 0 0/0 0 0/0 0 0/0 0 0/0 0 0/0 0 0/0 0 0/0 0 0/0 0 0/0 0 0/0 0 0 0/0 2/2 0 2/2 0 2/2 0 0 2/2 0 0 2/2 0 <td></td> <td></td> <td></td> <td></td>				
Thomas, Shamarko P P Timmons, Lawrence RILBRILB 11/7 11/7 0 2/2 Todman, Jordan P P 0 0 0 2/0 Toure, Abou PS PS 0/0 0/0 0 0/0 0 0/0 0 0/0 0 0/0 0 0/0 0 0/0 0 0/0 0 0/0 0 0/0 0 0/0 0 0/0 0 0/0 0 0/0 0 0/0 0 0/0 0 0 0/0 2/2 0 0 2/2 0 0 2/2 0 0 2/2 0				
Timmons, Lawrence RILBRILB 11/7 11/7 0 2/2 Todman, Jordan P P 0 0 0 0 Toure, Abou PS PS 0/0 0/0 0 0 Toursaint, Fitzgerald P RB 4/1 4/1 0 2/1 Tuitt, Stephon RDE RDE 3/2 3/2 0 2/2 Van Dyk, Mitchell IR IR IR 0/0 0/0 2 0/0 Ventrone, Ross P P P 0 3/0 3/0 0 2/0 Vick, Mike SI SI SI 0/0 0 0 0/0 Villanueva, Alejandro LT LT LT LT LT LT LT U 2/2 2/2 0 2/2 Walton, L.T. SI SI 0 0/0 0 0 0 0 0 0 0 0 0 0 <t< td=""><td></td><td></td><td></td><td></td></t<>				
Todman, Jordan P P Toure, Abou PS PS Toure, Abou PS PS Toussaint, Fitzgerald P RB Tuitt, Stephon RDE RDE 3/2 3/2 0 2/2 Van Dyk, Mitchell IR		•		
Toure, Abou PS PS Toussaint, Fitzgerald P RB Tuitt, Stephon RDE RDE 3/2 3/2 0 2/2 Van Dyk, Mitchell IR IR 0/0 0/0 2 0/0 Ventrone, Ross P P 3/0 3/0 0 2/0 Vick, Mike SI SI SI 0/0 0 0/0 Villanueva, Alejandro LT LT LT LT 2/2 2/2 0 2/2 Wallace, Cody C C 3/2 3/2 0 2/2 Walton, L.T. SI SI SI 0/0 0/0 0 0/0 Warren, Greg P P 12/0 12/0 0 2/2 Wheaton, Markus WR WR WR 0 2/2 Williams, Vince P P 1 3/0 3/0 0 2/0				
Toussaint, Fitzgerald P RB 4/1 4/1 0 2/1 Tuitt, Stephon RDE RDE 3/2 3/2 0 2/2 Van Dyk, Mitchell IR IR 0/0 0/0 2 0/0 Ventrone, Ross P P 3/0 3/0 0 2/0 Vick, Mike SI SI SI 0/0 0 0/0 Villanueva, Alejandro LT LT LT LT 2/2 2/2 0 2/2 Wallace, Cody C C C 3/2 3/2 0 2/2 Walton, L.T. SI SI SI 0/0 0/0 0 0/0 Warren, Greg P P P 12/0 12/0 0 2/2 Wheaton, Markus WR WR 3/2 3/2 0 2/2 Williams, DeAngelo SI SI 3/0 3/0 0 2/0				
Van Dyk, Mitchell IR IR Ventrone, Ross P P Vick, Mike SI SI Villanueva, Alejandro LT LT Villanueva, Alejandro LT LT Wallace, Cody C C Walton, L.T. SI SI Warren, Greg P P Wheaton, Markus WR WR Williams, DeAngelo SI SI Williams, Vince P P		P RB	4/1 4/1	0 2/1
Ventrone, Ross P P 3/0 3/0 0 2/0 Vick, Mike SI SI SI 0/0 0 0/0 Villanueva, Alejandro LT LT LT 2/2 2/2 0 2/2 Wallace, Cody C C 3/2 3/2 0 2/2 Walton, L.T. SI SI SI 0/0 0/0 0 0/0 Warren, Greg P P P 12/0 12/0 0 2/2 Wheaton, Markus WR WR WR 3/2 3/2 0 2/2 Williams, DeAngelo SI SI SI 4/2 0/0 2 0/0 Williams, Vince P P 3/0 3/0 0 2/0	Tuitt, Stephon	RDERDE	3/2 3/2	0 2/2
Vick, Mike SI SI SI O/O O/O Villanueva, Alejandro LT LT LT LT Q 2/2 2/2 0 2/2 Wallace, Cody C C 3/2 3/2 0 2/2 Walton, L.T. SI SI SI O/O 0 0 0/0 Warren, Greg P P P 12/0 12/0 0 2/0 Wheaton, Markus WR WR 3/2 3/2 0 2/2 Williams, DeAngelo SI SI SI 4/2 0/O 2 0/O Williams, Vince P P 3/0 3/0 0 2/O	Van Dyk, Mitchell			
Villanueva, Alejandro LT <t< td=""><td></td><td></td><td></td><td></td></t<>				
Wallace, Cody C C 3/2 3/2 0 2/2 Walton, L.T. SI SI SI 0/0 0/0 0 0/0 Warren, Greg P P P 12/0 12/0 0 2/0 Wheaton, Markus WR WR 3/2 3/2 0 2/2 Williams, DeAngelo SI SI SI 4/2 0/0 2 0/0 Williams, Vince P P 3/0 3/0 0 2/0				
Walton, L.T. SI SI SI O/0 0/0 0 0/0 Warren, Greg P P 12/0 12/0 0 2/0 Wheaton, Markus WR WR 3/2 3/2 0 2/2 Williams, DeAngelo SI SI SI 0 2 0/0 Williams, Vince P P 3/0 3/0 0 2/0				
Warren, Greg P P 12/0 12/0 0 2/0 Wheaton, Markus WR WR 3/2 3/2 0 2/2 Williams, DeAngelo SI SI SI 4/2 0/0 2 0/0 Williams, Vince P P 3/0 3/0 0 2/0				
Wheaton, Markus WR WR 3/2 3/2 0 2/2 Williams, DeAngelo SI SI 4/2 0/0 2 0/0 Williams, Vince P P 3/0 3/0 0 2/0				
Williams, DeAngelo SI				
Williams, Vince P P 3/0 3/0 0 2/0				

Bold denotes starter and position

Р Played DNP Did Not Play SI PS Inactive Practice Squad Reserve/PUP List
Reserve/Injured List
Reserve/Injured; Designated For Return PUP IR

DFR

2015 POSTSEASON INDIVIDUAL HIGHS

OPP	ONENTS				STEELERS	
			RUSHING			
at DEN (1/17)	Ronnie Hillman	16	Rushes	17	Fitzgerald Toussaint	at CIN (1/9)
at DEN (1/17)	C.J. Anderson	72	Yards	65	Jordan Todman	at CIN (1/9)
at CIN (1/9)	Jeremy Hill	38	Long	40	Martavis Bryant	at DEN (1/17)
at CIN (1/9)	Jeremy Hill	1	TDs	1	Fitzgerald Toussaint	at DEN (1/17)
at DEN (1/17)	C.J. Anderson	1	. 20	•	r negorala rouccame	at B211 (1711)
at 2 = 11 (1,11)	0.017.11.00.001.	•				
			RECEIVING			
at CIN (1/9)	A.J. Green	5	Receptions	9	Martavis Bryant	at DEN (1/17)
at CIN (1/9)	Tyler Eifert	5				
at DEN (1/17)	Emmanuel Sanders	5				
at DEN (1/17)	Emmanuel Sanders	85	Yards	154	Martavis Bryant	at DEN (1/17)
at DEN (1/17)	Emmanuel Sanders	34	Long	60	Antonio Brown	at CIN (1/9)
at CIN (1/9)	A.J. Green	1	TDs	1	Martavis Bryant	at CIN (1/9)
			DACCING			
ot CINI (1/0)	AJ McCarron	41	PASSING Attempts	27	Pon Poethlisherger	ot DEN (1/17)
at CIN (1/9)		23	•	37	Ben Roethlisberger	at DEN (1/17)
at CIN (1/9)	AJ McCarron		Completions	24	Ben Roethlisberger	at DEN (1/17)
at DEN (1/17)	Peyton Manning	222	Yards	339	Ben Roethlisberger	at DEN (1/17)
at DEN (1/17)	Peyton Manning	34	Long	60	Ben Roethlisberger	at CIN (1/9)
at CIN (1/9)	AJ McCarron	1	TDs	1	Ben Roethlisberger	at CIN (1/9)
at CIN (1/9)	AJ McCarron	1	INTs	0		
			PUNT RETURNS			
at CIN (1/9)	Adam Jones	1	Returns	4	Markus Wheaton	at DEN (1/17)
at CIN (1/9)	Brandon Tate	1				(' '
at DEN (1/17)	Omar Bolden	1				
at DEN (1/17)	Omar Bolden	42	Yards	20	Markus Wheaton	at DEN (1/17)
at DEN (1/17)	Omar Bolden	42	Long	12	Markus Wheaton	at DEN (1/17)
(, ,		0	TDs	0		(, ,
			KICKOEL DETUDNO			
at CIN (1/0)	Adam Jones	2	KICKOFF RETURNS Returns	1	Markus Wheaton	at CIN (1/0)
at CIN (1/9)		2 5			Markus Wheaton	at CIN (1/9)
at CIN (1/9)	Adam Jones		Yards	16		at CIN (1/9)
at CIN (1/9)	Adam Jones	28 0	Long	16 0	Markus Wheaton	at CIN (1/9)
		U	TDs	U		
			PUNTS			
at CIN (1/9)	Kevin Huber	6	Punts	7	Jordan Berry	at CIN (1/9)
at DEN (1/17)	Britton Colquitt	6			•	,
at DEN (1/17)	Britton Colquitt	282	Yards	293	Jordan Berry	at CIN (1/9)
at DEN (1/17)	Britton Colquitt	47.0	Avg.	41.9	Jordan Berry	at CIN (1/9)
at CIN (1/9)	Kevin Huber	41.2	Net	37.0	Jordan Berry	at CIN (1/9)
at DEN (1/17)	Britton Colquitt	57	Long	52	Jordan Berry	at DEN (1/17)
at CIN (1/9)	Kevin Huber	3	In 20	3	Jordan Berry	at CIN (1/9)
at DEN (1/17)	Britton Colquitt	3			•	` ,
at DEN (1/17)	Britton Colquitt	1	Touchbacks	1	Jordan Berry	at DEN (1/17)
			INTERCEPTIONS			
at CIN (1/9)	Vontaze Burfict	1	INTERCEPTIONS Interceptions	1	Antwon Blake	at CIN (1/9)
	Vontaze Burfict	0	Long Return	35	Antwori Blake	at CIN (1/9)
at CIN (1/9)	vontaze bunict	0	TDs	35 0	Antwon blake	at CIN (1/9)
		U	103	U		
			TACKLES			
at CIN (1/9)	Rey Maualuga	10	Total	13	Ryan Shazier	at CIN (1/9)
at DEN (1/17)	Danny Trevathan	8	Solo	9	Ryan Shazier	at CIN (1/9)
at CIN (1/9)	Rey Maualuga	3	Assisted	4	Ryan Shazier	at CIN (1/9)
at DEN (1/17)	Derek Wolfe	3				
at CIN (1/9)	Vontaze Burfict	1	Sacks	1	James Harrison	at CIN (1/9)
at DEN (1/17)	Derek Wolfe	1		1	Jarvis Jones	at CIN (1/9)
at DEN (1/17)	DeMarcus Ware	1		1	Cameron Heyward	at CIN (1/9)
at DEN (1/17)	Antonio Smith	1		1	James Harrison	at DEN (1/17)

2015 DRIVE ENGINEERING

<u>Steelers</u>

POSTSEASON

	No.		M	issed	Blkd		Blkd						:	Scoring	1st
STEELERS	Drives	<u>TD</u>	<u>FG</u>	<u>FG</u>	<u>FG</u>	<u>Punt</u>	<u>Punt</u>	Downs	Fum.	<u>Int.</u>	Safety	<u>Time</u>	<u>Pts</u>	Effic.	<u>Drive</u>
Jan. 9 at CIN	14	1	4	0	0	7	0	0	1	1	0	0	18	35.7%	Punt
Jan. 17 at DEN	13	1	3	0	0	6	0	2	1	0	0	0	16	30.8%	Punt
TOTAL	27	2	7	0	0	13	0	2	2	1	0	0	32	33.3%	

Opponents

POSTSEASON

	No.		M	lissed	Blkd		Blkd						;	Scoring	1st
OPPONENTS	Drives	<u>TD</u>	<u>FG</u>	FG	FG	<u>Punt</u>	<u>Punt</u>	Downs	Fum.	<u>Int.</u>	Safety	<u>Time</u>	<u>Pts</u>	Effic.	<u>Drive</u>
Jan. 9 at CIN	15	2	1	0	0	6	0	0	3	1	0	2	16	20.0%	Punt
Jan. 17 at DEN	14	1	5	0	0	6	0	1	0	0	0	1	23	42.9%	FG
TOTAL	29	3	6	0	0	12	0	1	3	1	0	2	39	31.0%	
IOIAL	29	3	U	U	U	14	U		3		U	3	39	31.0/0	

2015 STEELERS SCORING DRIVES

POSTSEASON

					Drive	Score		Time
Opponent	Obtained	Scoring Play	Plays	Yards	Time	Pit-Opp	Qtr	<u>Remain</u>
Cincinnati	Interception	Boswell 39-yd. FG	6	20	2:30	3-0	2	2:27
Cincinnati	Punt	Boswell 30-yd. FG	9	63	1:16	6-0	2	0:33
Cincinnati	Fumble	Boswell 34-yd. FG	5	47	2:04	9-0	3	10:09
Cincinnati	Punt	Bryant 10-yd. pass from Roethlisberger	6	82	3:29	15-0	3	5:02
Cincinnati	Fumble	Boswell 35-yd. FG	9	74	1:09	18-16	4	0:14
Denver	Kickoff	Toussaint 1-yd. run	5	80	2:18	7-6	1	1:22
Denver	Punt	Boswell 43-yd. FG	7	60	3:53	10-6	2	10:19
Denver	Punt	Boswell 28-yd. FG	8	69	2:19	13-9	3	9:32
Denver	Kickoff	Boswell 47-yd. FG	4	51	0:34	16-23	4	0:19

2015 OPPONENTS SCORING DRIVES

POSTSEASON

					Drive	Score		Time
Opponent	Obtained	Scoring Play	Plays	Yards	Time	Pit-Opp	Qtr	Remain
Cincinnati	Punt	Hill 1-yd. run	3	46	0:50	15-7	4	13:57
Cincinnati	Punt	Nugent 36-yd. FG	13	70	5:59	15-10	4	5:12
Cincinnati	Punt	Green 25-yd. pass from McCarron	9	74	1:09	15-16	4	1:50
Denver	Punt	McManus 28-yd. FG	5	20	1:57	0-3	1	11:21
Denver	Punt	McManus 41-yd. FG	4	8	1:26	0-6	1	3:40
Denver	Punt	McManus 51-yd. FG	11	62	3:14	10-9	2	0:00
Denver	Punt	McManus 41-yd. FG	7	30	3:08	13-12	3	2:45
Denver	Fumble	Anderson 1-yd. run	13	65	6:52	13-20	4	3:00
Denver	Downs	McManus 45-yd. FG	4	3	0:56	13-23	4	0:53

THIRD/FOURTH DOWN CONVERSIONS

POSTSEASON

Data	Opponent		D DOWN	Det		TH DOWN	
<u>Date</u>	<u>Opponent</u>	<u>Made</u>	Att.	Pct.	<u>Made</u>	Att.	Pct.
1/9/16	STEELERS	2	13	15%	1	1	100%
	at Cincinnati	5	15	33%	1	1	100%
1/17/16	STEELERS	2	12	17%	0	2	0%
	at Denver	3	15	20%	0	1	0%
	STEELERS	4	25	16%	1	3	33%
	OPPONENTS	8	30	27%	1	2	50%



2015 Final Postseason

Miscellaneous Statistics

- ♦ Steelers/Opponents Long Plays
- ★ Game-by-Game Off./Def./Spec. Teams
- → Top Individual Performances
- Opening Drives By-The-Half
- ↑ Individual Statistics By-The-Half
- Quarterback Sacks/Hurries/Pressures
- Passes Defensed/Blocked Kicks
- ★ Forced Turnovers-Results/Game-By-Game
- ♦ Opposing Quarterbacks vs. Steelers



STEELERS POSTSEASON LONG PLAYS

Min. passing/kickoff returns 25 yards; runs/punt returns 15 yards

STEELERS (10)

Runs	(4)
------	-----

44 yards	Martavis Bryant	at Cincinnati (1/9)
40 yards	Martavis Bryant	at Denver (1/17)
25 yards	Jordan Todman	at Cincinnati (1/9)
15 yards	Fitzgerald Toussaint	at Denver (1/17)

Passes (6)

60 yards	Ben Roethlisberger to Antonio Brown	at Cincinnati (1/9)
58 yards	Ben Roethlisberger to Darrius Heyward-Bey	at Denver (1/17)
52 yards	Ben Roethlisberger to Martavis Bryant	at Denver (1/17)
37 yards	Ben Roethlisberger to Sammie Coates	at Denver (1/17)
37 yards	Ben Roethlisberger to Markus Wheaton	at Cincinnati (1/9)
27 yards	Ben Roethlisberger to Fitzgerald Toussaint	at Cincinnati (1/9)

Punt Returns (0)

Kickoff Returns (0)

OPPONENT POSTSEASON LONG PLAYS

Min. passing/kickoff returns 25 yards; runs/punt returns 15 yards

OPPONENTS (9)

Runs	(3)

38 yards	Jeremy Hill	at Cincinnati (1/9)
34 yards	C.J. Anderson	at Denver (1/17)
17 yards	Giovani Bernard	at Cincinnati (1/9)

Passes (3)

34 yards	Peyton Manning to Emmanuel Sanders	at Denver (1/17)
31 yards	Peyton Manning to Bennie Fowler	at Denver (1/17)
*25 yards	AJ McCarron to A.J. Green	at Cincinnati (1/9)

Punt Returns (2)

42 yards	Omar Bolden	at Denver (1/17)
24 yards	Adam Jones	at Cincinnati (1/9)

Kickoff Returns (1)

28 vards	Adam Jones	at Cincinnati (1/9)

^{*}Touchdown

^{*}Touchdown

2015 POSTSEASON GAME-BY-GAME OFFENSE

		.
Games	1	2
	Jan	Jan
	9	17
	@	@
	CIN	DEN
Points	18	16
1st Quarter	0	7
2nd Quarter	6	3
3rd Quarter	9	3
4th Quarter	3	3
Overtime	0	0
First Downs	21	16
Rushing	6	4
Passing	10	10
Penalty	5	2
3rd Down Eff.	2-13	2-12
Percentage	15%	17%
4th Down Eff.	1-1	0-2
Percentage	100%	0%
Total Net Yards	369	396
Plays	69	59
Avg./Play	5.3	6.7
Net Yards Rush	167	85
Plays	29	19
Avg./Play	5.8	4.5
Net Yards Pass.		
	202	311
Sack/loss	4/38	3/28
Gross Yards	240	339
Att./Comp.	36/20	37/24
Int.	1	0
Avg./Play	5.1	7.8
Punts/Avg.	7/41.9	6/39.7
Blocked	0	0
Punt Ret./Yds.	2/8	4/20
Kickoff Ret./Yds.	1/16	0/0
Int. Ret./Yds.	1/0	0/0
Penalties/Yds.	10/142	5-38
Fumbles/Lost	2/1	2/1
Touchdowns	1	1
Rushing	0	1
Passing	1	0
Returns	0	0
Fumbles	0	0
Interceptions	0	0
Safeties Allowed	0	0
PAT/Att.	0/0	1/1
FG/Att.	4/4	3/3
2PT/Att.	0/1	0/0
Time of Poss.	30:37	
Give/Take Rat.	2/4	
Avg. Drive Start	PIT 24	PIT 20

2015 POSTSEASON GAME-BY-GAME DEFENSE

	201	.
Games	1	2
	Jan	Jan
	9	17
	@ CIN	@ DEN
	CIN	DEN
Points Allowed	16	23
1st Quarter	0	6
2nd Quarter	0	3
3rd Quarter	0	3
4th Quarter	0	11
Overtime	16	0
First Downs	19	19
Rushing	5	6
Passing	11	12
Penalty	3	1
3rd Down Eff.	5-15	3-15
Percentage	33%	20%
4th Down Eff.	1-1	0-1
Percentage	100%	0%
Total Net Yards	279	324
Plays	68	71
Avg./Play	4.1	4.6
Net Yards Rush	91	109
Plays	24	33
Avg./Play	3.8	3.3
Net Yards Pass.	188	215
Sack/loss	3/24	1/7
Gross Yards	212	222
Att./Comp.	41/23	37/21
Int.	1 1	0
Avg./Play	4.3	5.7
Punts/Avg.	6/42.5	6/47.0
Blocked	0	0
Punt Ret./Yds.	2/34	1/42
Kickoff Ret./Yds.	2/50	0/0
Int. Ret./Yds.	1/35	0/0
Penalties/Yds.	8/79	4/49
FF/FR	4/3	0/0
TD's Allowed	2	1
Rushing	1	1
Passing	1	0
Returns	0	0
Defense	0	0
Safeties	0	0
PAT/Att.	1/1	1/1
FG/Att.	1/1	5/5
2PT/Att.	0/1	1/1
Time of Poss.	29:23	
Take/Give Rat.	4/2	0/1
		DEN 36
Avg. Drive Start	CIN 31	DEIA 20

2015 POSTSEASON GAME-BY-GAME SPECIAL TEAMS

201	J 1 (<i>5</i> 010
Games	Jan 9 @ CIN	Jan 17 @ DEN
PUNTS Punts/Avg. Yards Long Blocked Touchback Fair Catch 50+ 120 KICKS	7/41.9 293 47 0 0 3 0 3	6/39.7 238 52 0 1 1 1
PAT/Att. 2-PT/Att. Safeties Points FIELD GOALS	0/0 0/1 0 0	1/1 0/0 0 1
Made/Att. Long Blocked Points RETURNS	4/4 39 0 12	3/3 47 0 9
Punt Ret./Yds. Long Kickoff Ret./Yds Long	2/8 6 s. 1/16 16	4/20 12 0/0 0

TOP POSTSEASON INDIVIDUAL PERFORMANCES

TOP STEELERS PERFORMANCES IN 2015

Rushing Yards (100 o Player	or More) Opponent	Date	No.	Yds.	Avg.	LG	TD			
Receiving Yards (100	•				_					
Player	Opponent	Date	No.	Yds.	Avg.	LG	TD			
Martavis Bryant	at Denver	1/17	9	154	17.1	52	0			
Antonio Brown	at Cincinnati	1/9	7	119	17.0	60	0			
Passing Yards (300 c	or More) Opponent	Date	Att.	Comp.	Yds.	TD	Int.	Rtg.		
Ben Roethlisberger	at Denver	1/17	37	24	339	0	0	94.3		
TOP OPPONENT INDIVIDUAL PERFORMANCES IN 2015										
Rushing Yards (100 o Player	or More) Opponent	Date	No.	Yds.	Avg.	LG	TD			
Receiving Yards (100 Player	or More) Opponent	Date	No.	Yds.	Avg.	LG	TD			
Passing Yards (300 o Player	or More) Opponent	Date	Att.	Comp.	Yds.	TD	Int.	Rtg.		

2015 POSTSEASON OPENING DRIVES (STEELERS)

1st HALF 2nd HALF

<u>STEELERS</u>	<u>POINTS</u>	1ST DOWNS	<u>YDS</u>	<u>POINTS</u>	1 ST DOWNS	<u>YDS</u>
Jan. 9 at CIN	0	0	3	3	1	47
Jan. 17 at DEN	0	0	0	3	2	69
TOTAL	0	0	3	6	3	116

2015 POSTSEASON OPENING DRIVES (Opponents)

1st HALF 2nd HALF

<u>OPPONENTS</u>	<u>POINTS</u>	1ST DOWNS	<u>YDS</u>	<u>POINTS</u>	1ST DOWNS	<u>YDS</u>
Jan. 9 CIN	0	0	8	0	2	42
Jan. 17 at DEN	3	1	20	0	1	15
TOTAL	3	1	28	0	3	57

DEANGELO WILLIAMS...BY THE HALF

	FIRST HALF								COND	HΔIF		
Date 1/9 1/17	Opponent at Cincinnati at Denver	Att	Yds	Avg	Lg	TD	INACTIVE INACTIVE	Att	Yds	Avg	Lg	TD
	N TOTALS	0	0	0.0	0	0	INACTIVE	0	0	0.0	0	0
					ı	RECEIVI	NG					
			FI	RST HAL	F			SF	COND	HΔIF		
Date	Opponent	Rec	Yds	Avg	 Lg	TD		Rec	Yds	Avg	Lg	TD
1/9	at Cincinnati			_	-		INACTIVE			_	_	
1/17 SEASON	at Denver N TOTALS	0	0	0.0	0	0	INACTIVE	0	0	0.0	0	0
JORDAN TODMANBY THE HALF												
			FI	RST HAL	_F			SE	COND	HALF		
Date	Opponent	Att	Yds	Avg	Lg	TD		Att	Yds	Avg	Lg	TD
1/9 1/17	at Cincinnati at Denver	6 3	35 6	5.8 2.0	14 3	0 0		5 2	30 0	6.0 0.0	25 5	0
	N TOTALS	9	41	4.6	14	0		7	30	4.3	25	0
WILL JOHNSONBY THE HALF												
			FI	RST HAL	F			SF	COND	HAI F		
Date	Opponent	Att	Yds	Avg	Lg	TD		Att	Yds	Avg	Lg	TD
1/9 1/17	at Cincinnati at Denver	0	0	0.0	0	0	INACTIVE	0	0	0.0	0	0
	N TOTALS	0	0	0.0	0	0	INACTIVE	0	0	0.0	0	0
					ı	RECEIVI	NG					
				DOT !!!!				0.5	- COND			
Date	Opponent	Rec	Yds	RST HAL Avg	_⊦ Lg	TD		Rec	COND Yds	HALF Avg	Lg	TD
1/9	at Cincinnati	0	0	0.0	0	0		0	0	0.0	0	0
1/17 SEASON	at Denver N TOTALS	0	0	0.0	0	0	INACTIVE	0	0	0.0	0	0
			FITZO	BERAL	D TO	USSA	NTBY TH	E HAI	_F			
			FI	RST HAL	_F			SE	COND	HALF		
Date	Opponent	Att	Yds	Avg	Lg	TD		Att	Yds	Avg	Lg	TD
1/9 1/17	at Cincinnati at Denver	11 8	38 32	3.5 4.0	9 15	0 1		6 4	20 7	3.3 1.8	7 9	0 0
	NTOTALS	19	70	3.7	15	1		10	27	2.7	9	Ŏ
					I	RECEIVI	NG					
			FI	RST HAL	_F			SE	COND	HALF		
Date	Opponent	Rec	Yds	Avg	Lg	TD		Rec	Yds	Avg	Lg	TD
1/9 1/17	at Cincinnati at Denver	2 2	43 0	21.5 0.0	27 1	0 0		2 1	17 2	8.5 2.0	10 2	0 0
	N TOTALS	4	43	10.8	27	0		3	19	6.3	10	0

ANTONIO BROWN...BY THE HALF

			FI	RST HAI	F			SE	COND	HAI F		
Date	Opponent	Rec	Yds	Avg	Lg	TD		Rec	Yds	Avg	Lg	TD
1/9 1/17	at Cincinnati at Denver	4	40	10.0	23	0	INACTIVE	3	79	26.3	60	0
	N TOTALS	4	40	10.0	23	0		3	79	26.3	60	0
			MA	ARKUS	S WHE	ATON	BY THE H	IALF				
			FI	RST HAI	LF			SE	COND	HALF		
Date	Opponent	Rec	Yds	Avg	Lg	TD		Rec	Yds	Avg	Lg	TD
1/9 1/17	at Cincinnati at Denver	2 2	23 6	11.5 3.0	24 8	0 0		0 3	0 24	0.0 8.0	0 13	0
SEASOI	N TOTALS	4	29	7.3	24	0		3	24	8.0	13	0
MARTAVIS BRYANTBY THE HALF												
			FI	RST HAI	LF			SE	COND	HALF		
Date	Opponent	Rec	Yds	Avg	Lg	TD		Rec	Yds	Avg	Lg	TD
1/9 1/17	at Cincinnati at Denver	1 2	4 30	4.0 15.0	4 23	0 0		4 7	25 124	6.3 17.7	10t 52	1
SEASOI	N TOTALS	3	34	11.3	23	0		11	149	13.5	52	1
RUSHING												
	_			RST HAI					COND			
Date 1/9	Opponent at Cincinnati	Att 0	Yds 0	Avg 0.0	Lg 0	TD 0		Att 1	Yds 44	Avg 44.0	Lg 44	TD 0
1/17	at Denver	2	40	20.0	40	0		0	0	0.0	0	0
SEASOI	N TOTALS	2	40	20.0	40	0		1	44	44.0	44	0
			DAR	RIUS H	IEYW/	ARD-B	EYBY TH	E HAI	LF			
	_	_		RST HAI				_	COND			
Date 1/9	Opponent at Cincinnati	Rec 0	Yds 0	Avg 0.0	Lg 0	TD 0		Rec 0	Yds 0	Avg 0.0	Lg 0	TD 0
1/17	at Denver	1	58	58.0	58	0		1	6	6.0	6	0
SEASOI	N TOTALS	1	58	58.0	58	0		1	6	6.0	6	0
			S	AMMI	E COA	ATES	.BY THE HA	ALF				
				RST HAI					COND			
Date 1/9	Opponent at Cincinnati	Rec	Yds	Avg	Lg	TD	INACTIVE	Rec	Yds	Avg	Lg	TD
1/17	at Denver N TOTALS	1 1	37 37	37.0 37.0	37 37	0 0		1 1	24 24	24.0 24.0	24 24	0 0
				HEATI	H MILI	LER	BY THE HA	LF				
	_			RST HAI		_			COND			
Date 1/9	Opponent at Cincinnati	Rec 2	Yds 9	Avg 4.5	Lg 5	TD 0		Rec 0	Yds 0	Avg 0.0	Lg 0	TD 0
1/17	at Denver	0	0	0.0	0	0		1	5	5.0	5	0
SEASOI	N TOTALS	2	9	4.5	5	0		1	5	5.0	5	0

MATT SPAETH...BY THE HALF

			FI	RST HA	LF		SECOND HALF						
Date	Opponent	Rec	Yds	Avg	Lg	TD			Rec	Yds	Avg	Lg	TD
1/9 1/17	at Cincinnati at Denver	0 1	0 1	0.0 1.0	0 1	0 0			0	0 0	0.0 0.0	0 0	0 0
	N TOTALS	1	1	1.0	1	0			0	0	0.0	0	0
JESSE JAMESBY THE HALF													
			FI	RST HA	LF				SI	ECOND	HALF		
Date	Opponent	Rec	Yds	Avg	Lg	TD			Rec	Yds	Avg	Lg	TD
1/9 1/17	at Cincinnati at Denver	0 0	0 0	0.0 0.0	0 0	0 0			0 1	0 22	0.0 22.0	0 22	0
	N TOTALS	0	Ō	0.0	Ō	Ö			1	22	22.0	22	Ō
BEN ROETHLISBERGERBY THE HALF													
FIRST		A.,	•	D. (V.I.	TD	1		Di-				
Date 1/9	Opponent at Cincinnati	Att 20	Cmp 11	Pct 55.0	Yds 119	TD 0	Int 0	Lg 27	Rtg 72.7				
1/17	at Denver	15	9	60.0	132	Ő	Ö	58	88.8				
SEASO	N TOTALS	35	20	57.1	251	0	0	58	79.6				
SECON	ID HALE												
Date	ID HALF Opponent	Att	Cmp	Pct	Yds	TD	Int	Lg	Rtg				
1/9	at Cincinnati	11	7	63.6	110	1	0	60	127.1				
1/17 SEASO!	at Denver N TOTALS	22 33	15 22	68.2 66.7	207 317	0 1	0 0	52 60	98.1 107.8				
JLAJOI	TIOTALS	33	ZZ	00.1	317	'	U	00	107.0				
						RUSHIN	IG						
			FI	RST HA	LF				SI	ECOND	HALF		
Date	Opponent of Cincinneti	Att 0	Yds 0	Avg	Lg	TD			Att	Yds	Avg	Lg	TD
1/9 1/17	at Cincinnati at Denver	0	0	0.0 0.0	0 0	0 0			0 0	0 0	0.0 0.0	0 0	0 0
SEASO	NTOTALS	0	0	0.0	0	0			0	0	0.0	0	0
				MIK	E VIC	KBY	THE	HALF	•				
FIRST I	_	Att	Стр	Pct	Yds	TD	Int	۱a	Rtg				
1/9	Opponent at Cincinnati	All	Cilip	ru		ACTIVE	IIIL	Lg	ixig				
1/17	at Denver	•	•	0.0		ACTIVE	^	•	0.0				
SEASU	N TOTALS	0	0	0.0	0	0	0	0	0.0				
SECON	ID HALE												
Date	ID HALF Opponent	Att	Cmp	Pct	Yds	TD	Int	Lg	Rtg				
1/9	at Cincinnati				INA	ACTIVE		J					
1/17 SEASOI	at Denver N TOTALS	0	0	0.0	IN/ 0	ACTIVE 0	0	0	0.0				
		•	•	•.•	•	·	·	·	0.0				
						RUSHIN	IG						
			FI	RST HA	LF				SI	ECOND	HALF		
Date	Opponent	Att	Yds	Avg	Lg	TD			Att	Yds	Avg	Lg	TD
1/9 1/17	at Cincinnati at Denver							ACTIVE					
	N TOTALS	0	0	0.0	0	0	INF	TOTIVE	0	0	0.0	0	0

LANDRY JONES...BY THE HALF

FIRST I	HALF								
Date	Opponent	Att	Cmp	Pct	Yds	TD	Int	Lg	Rtg
1/9	at Cincinnati	0	0	0.0	0	0	0	Ō	0.0
1/17	at Denver	0	0	0.0	0	0	0	0	0.0
SEASON TOTALS		0	0	0.0	0	0	0	0	0.0
	D HALF	A (0	D. (V.I.	TD	1	1	D/-
Date	Opponent	Att	Cmp	Pct	Yds	TD	Int	Lg	Rtg
1/9	at Cincinnati	0	0	0.0	0	0	0	0	0.0
1/17	at Denver	5	2	40.0	11	0	1	7	8.3
SEASON	N TOTALS	5	2	40.0	11	0	1	7	8.3

RUSHING

FIRST HALF							SECOND HALF					
Date	Opponent	Att	Yds	Avg	Lg	TD	Att	Yds	Avg	Lg	TD	
1/9	at Cincinnati	0	0	0.0	Ō	0	0	0	0.0	Ō	0	
1/17	at Denver	0	0	0.0	0	0	0	0	0.0	0	0	
SEASC	EASON TOTALS 0 0 0.0 0 0 0 0.0				0	0						

POSTSEASON MISCELLANEOUS DEFENSE

QUARTERBACK SACKS (4-31)

1/9 at Cincinnati (3) Harrison (1-2), Jones (1-11), Heyward (1-11)

1/17 at Denver (1) Harrison (1-7)

Individual Totals

<u>Player</u>	Total
Harrison	2.0
Jones	1.0
Heyward	1.0
Team Totals	4.0

QUARTERBACK HURRIES/PRESSURES (8)

1/9 at Cincinnati (5) Heyward (2), Moats (1), Harrison (1), Shazier (1)

1/17 at Denver (3) Tuitt (1), Allen (1), Harrison

Individual Totals

Player	Total
Heyward	2
Harrison	2
Moats	1
Shazier	1
Tuitt	1
Allen	1
Team Totals	8

PASSES DEFENSED (9)

1/9 at Cincinnati (4) Shazier (2), Blake (1), Golden (1)

1/17 at Denver (5) Gay (1), Allen (1), Jones (1), Boykin (1), Mitchell (1),

Player	Total
Shazier	2
Gay	1
Allen	1
Jones	1
Boykin	1
Mitchell	1
Blake	1
Golden	1
Team Totals	9

BLOCKED	KICKS b	y Pittsburgh	(0)
DECONED		y i illəbulqii	10

1/9	at Cincinnati	(0)
1/17	at Denver	(0)

BLOCKED KICKS by Opponent (0)

1/9	at Cincinnati	(0)
1/17	at Denver	(0)

FORCED TURNOVERS & RESULTS

STEELERS GIVEAWAYS (3)

1/9	at Cincinnati	(2)	FUM (Wheaton) - INT (McCarron), INT (Jones) - FUM (Hill)
1/17	at Denver	(1)	FUM (Toussaint) – RUSH TD (Anderson)

STEELERS TAKEAWAYS (4)

1/9	at Cincinnati	(4)	INT (McCarron) – FG (Boswell), FUM (McCarron) – FG (Boswell), FUM (Bernard) – PUNT (Berry), FUM (Hill) – FG (Boswell)
1/17	at Denver	(0)	

TURNOVER CHART

		OFFENSE			DE	DEFENSE						
		Giveaways			Ta	Takeaways			Game	Season	AFC	NFL
		Fum	Int	Tot	Fum	Int	Tot	Red	Net	Cumulative	Rank	Rank
1/9	at Cincinnati	1	1	2	3	1	4	0/0	+2	+2	2	2

t = Tied for Position

WEEK-BY-WEEK RANKINGS

			DEFENSE											
		AFC Rankings			NFL Rankings			AF	AFC Rankings			NFL Rankings		
		Rush	Pass	Tot.	Rush	Pass	Tot.	Rush	Pass	Tot.	Rush	Pass	Tot.	
Week	1	*1	*1	1	*1	*1	3	1	3	2	3	5	4	

t = Tied for Position

^{* =} League Leader

OPPOSING QUARTERBACKS VS. STEELERS

											Yds.	
Date	Opponent	Quarterback	Att.	Comp.	Pct.	Yds.	Yds./Att	TD	Int	Sk	Lst	Rtg.
1/9	at Cincinnati	AJ McCarron	41	23	56.1	212	5.2	1	1	3	24	68.3
1/17	at Denver	Peyton Manning	37	21	56.8	222	6	0	0	1	7	74.4



2015 Steelers

Postseason History

- **♦ Steelers In the Postseason**
- ♦ Steelers Postseason Experience
- ♦ Steelers Postseason Records
- **♦ Steelers Postseason Game Summaries**



PITTSBURGH STEELERS IN THE POSTSEASON (34-24)

Year	Record	Game	Date	Opponent	Att.	Steelers	Opp.	Result
1947	8-4	Eastern Division Playoff	12/21/47	Philadelphia	35,729	0	21	L
1962	9-5	Playoff Bowl	1/6/63	Detroit	36,284	10	17	L
1972*	11-3	AFC Divisional Playoff	12/23/72	Oakland	50,327	13	7	W
		AFC Championship	12/31/72	Miami	50,845	17	21	L
1973	10-4	AFC Divisional Playoff	12/22/73	at Oakland	52,646	14	33	L
1974*+	10-3-1	AFC Divisional Playoff	12/22/74	Buffalo	49,841	32	14	W
		AFC Championship	12/29/74	at Oakland	53,800	24	13	W
		Super Bowl IX	1/12/75	Minnesota	80,997	16	6	W
1975*+	12-2	AFC Divisional Playoff	12/27/75	Baltimore	49,557	28	10	W
		AFC Championship	1/4/76	Oakland	50,609	16	10	W
		Super Bowl X	1/18/76	Dallas	80,187	21	17	W
1976*	10-4	AFC Divisional Playoff	12/19/76	at Baltimore	59,296	40	14	W
		AFC Championship	12/26/76	at Oakland	53,821	7	24	L
1977*	9-5	AFC Divisional Playoff	12/24/77	at Denver	75,059	21	34	L
1978*+	14-2	AFC Divisional Playoff	12/30/78	Denver	50,230	33	10	w
		AFC Championship	1/7/79	Houston	50,725	34	5	W
		Super Bowl XIII	1/21/79	Dallas	79,484	35	31	w
1979*+	12-4	AFC Divisional Playoff	12/30/79	Miami	50,214	34	14	W
1010	12 7	AFC Championship	1/6/80	Houston	50,475	27	13	w
		Super Bowl XIV	1/20/80	L.A. Rams	103,985	31	19	W
1982	6-3	AFC Tournament	1/9/83	San Diego	53,546	28	31	L
1983*	10-6	AFC Divisional Playoff	1/1/84	at L.A. Raiders	90,380	10	38	L
1903 1984*	9-7		12/30/84		74,981	24	17	w
1904	9-1	AFC Champional Playoff	1/6/85	at Denver at Miami	7 4,961 76,029	2 4 28	45	
4000	0.7	AFC Wild Cord Corns						OT W
1989	9-7	AFC Wild Card Game	12/31/89	at Houston	58,306	26	23	
4000*	44.5	AFC Divisional Playoff	1/7/90	at Denver	75,868	23	24	L
1992*	11-5	AFC Divisional Playoff	1/9/93	Buffalo	60,407	3	24	L
1993	9-7	AFC Wild Card Game	1/8/94	at Kansas City	75,868	24	27	OT L
1994*	12-4	AFC Divisional Playoff	1/7/95	Cleveland	58,185	29	9	W
		AFC Championship	1/15/95	San Diego	61,545	13	17	L
1995*+	11-5	AFC Divisional Playoff	1/6/96	Buffalo	50,072	40	21	W
		AFC Championship	1/14/96	Indianapolis	61,062	20	16	W
		Super Bowl XXX	1/28/96	Dallas	76,347	17	27	L
1996*	10-6	AFC Wild Card Game	12/29/96	Indianapolis	58,078	42	14	W
		AFC Divisional Playoff	1/5/97	at New England	60,188	3	28	L
1997*	11-5	AFC Divisional Playoff	1/3/98	New England	61,228	7	6	W
		AFC Championship	1/11/98	Denver	61,382	21	24	L
2001*	13-3	AFC Divisional Playoff	1/20/02	Baltimore	63,976	27	10	W
		AFC Championship	1/27/02	New England	64,704	17	24	L
2002#	10-5-1	AFC Wild Card Game	1/5/03	Cleveland	62,595	36	33	W
		AFC Divisional Playoff	1/11/03	at Tennessee	68,809	31	34	OT L
2004#	15-1	AFC Divisional Playoff	1/15/05	N.Y. Jets	64,915	20	17	OT W
		AFC Championship	1/23/05	New England	65,242	27	41	L
2005+	11-5	AFC Wild Card Game	1/8/06	at Cincinnati	65,870	31	17	W
		AFC Divisional Playoff	1/15/06	at Indianapolis	57,449	21	18	w
		AFC Championship Game	1/22/06	at Denver	76,174	34	17	W
		Super Bowl XL	2/5/06	Seattle	68,206	21	10	W
2007#	10-6	AFC Wild Card Game	1/5/08	Jacksonville	63,629	29	31	ï
2008#+	12-4	AFC Divisional Playoff	1/11/09	San Diego	63,899	35	24	w
2000#1	12-4	AFC Championship Game	1/18/09	Baltimore	65,350	23	14	W
		Super Bowl XLIII						
2010#	40.4		2/1/09	Arizona Paltimore	70,774	27	23	W
2010#	12-4	AFC Champional Playoff	1/15/11	Baltimore	64,879	31	24	W
		AFC Championship Game	1/23/11	New York Jets	66,662	24	19	W
0044		Super Bowl XLV	2/6/11	Green Bay	103,219	25	31	L
2011	12-4	AFC Wild Card Game	1/8/12	at Denver	75,970	23	29	OT L
2014#	11-5	AFC Wild Card Game	1/3/15	Baltimore	62,780	17	30	L
2015	10-6	AFC Wild Card Game	1/9/16	at Cincinnati	63,257	18	16	W
		AFC Divisional Playoff	1/17/16	at Denver	79,956	23	16	L

PLAYOFF BERTHS SINCE 1970 MERGER

*AFC Central Champion

Bold = Win

CONSECUTIVE PLAYOFF VICTORIES

+AFC Champion

#AFC North Champion

DIVISION TITLES SINCE 1970 MERGER

PITTSBURGH	28
Dallas	27
Minnesota	26
San Francisco	24
Indianapolis	22
Miami	22
Denver	22
New England	22

New England (2002-05)	10
Green Bay (1961-62, 1965-67)	9
PITTSBURGH (1974-76)	7
San Francisco (1988-90)	
Dallas (1992-94)	7
Denver (1997-1998)	7

PITTSBURGH	21
San Francisco	19
Dallas	18
Minnesota	17
New England	17
Indianapolis	
Denver	15
Miami	13
Oakland	13

STEELERS POSTSEASON EXPERIENCE

STEELERS WITH POSTSEASON EXPERIENCE AS STEELERS (48):

17 games	(1)	-	QB Ben Roethlisberger
15 games	(2)	-	LB James Harrison, TE Heath Miller
12 games	(1)	-	LS Greg Warren
11 games	(2)	-	CB William Gay, LB Lawrence Timmons
10 games	(1)	-	TE Matt Spaeth
7 games	(1)	-	G Ramon Foster
6 games	(3)	-	S Will Allen, WR Antonio Brown, C/G Doug Legursky
4 games	(3)	-	OT Marcus Gilbert, DE Cameron Heyward, DT Steve McLendon
3 games	(19)	-	CB Antwon Blake, WR Martavis Bryant, G David DeCastro, LB Terence Garvin,
			S Robert Golden, WR Darrius Heyward-Bey, LB Jarvis Jones, DT Daniel
			McCullers, S Mike Mitchell, LB Arthur Moats, LB Ryan Shazier, LB Sean Spence,
			DT Cam Thomas, S Shamarko Thomas, DE Stephon Tuitt, S Ross Ventrone,
			C/G Cody Wallace, WR Markus Wheaton, LB Vince Williams
2 games	(11)	-	P Jordan Berry, K Chris Boswell, CB Brandon Boykin, LB Anthony Chickillo, CB
			Ross Cockrell, LB Bud Dupree, TE Jesse James, FB Will Johnson, RB Jordan
			Todman, RB Fitzgerald Toussaint, OT Alejandro Villanueva
1 game	(4)	-	WR Sammie Coates, LB L.J. Fort, C/G Chris Hubbard, QB Landry Jones

STEELERS WITH POSTSEASON EXPERIENCE ON OTHER NFL TEAMS (9):

6 games (1) - QB Mike Vick (Atlanta/Philadelphia) 4 games (1) - RB DeAngelo Williams (Carolina)

2 games (3) - S Will Allen (Tampa Bay), DT Cam Thomas (San Diego), RB Fitzgerald

Toussaint (Baltimore)

1 game (4) - CB Brandon Boykin (Philadelphia), WR Darrius Heyward-Bey (Indianapolis), LB

James Harrison (Cincinnati), S Mike Mitchell (Carolina)

STEELERS WITH NO POSTSEASON EXPERIENCE (3):

Doran Grant, OT Byron Stingily, DE L.T. Walton

NOTES:

- **LB James Harrison** (ankle) missed the 2005 Divisional Game and the 2005 AFC Championship Game.
- **S Will Allen** (knee) missed the 2010 AFC Championship Game.
- C Maurkice Pouncey (ankle) missed Super Bowl XLV, the 2011 AFC Wild Card Game and was on the team's Reserve/Injured List for the 2015 postseason (leg).
- **CB Cortez Allen** (shoulder) missed the 2011 AFC Wild Card Game, was on the team's Reserve/Injured List for the 2014 postseason (thumb) and was on the team's Reserve/Injured List for the 2015 postseason (knee).
- QB Bruce Gradkowski did not play in the Tampa Bay Buccaneers (2007) or Cincinnati Bengals postseason games (2011-2012) and was on the Steelers' Reserve/Injured List for the 2015 postseason (finger).
- **RB Le'Veon Bell** (knee) missed the 2014 Wild Card Game and was on the team's Reserve/Injured List for the 2015 postseason (knee).
- RB DeAngelo Williams (foot) missed the 2015 Wild Card Game and 2015 Divisional Playoff.
- FB Will Johnson (hamstring) missed the 2015 Divisional Playoff.
- WR Antonio Brown (concussion) missed the 2015 Divisional Playoff.
- OT Mike Adams (back) was on the team's Reserve/PUP List for the 2015 postseason.
- T/G Kelvin Beachum (knee) was on the team's Reserve/Injured List for the 2015 postseason.
- FB Roosevelt Nix (Foot) was on the team's Reserve/Injured List for the 2015 postseason.
- K Shaun Suisham (knee) was on the team's Reserve/Injured List for the 2015 postseason.

INDIVIDUAL RECORDS

SERVICE

MOST GAMES

Mel Blount (1970-83)

 Terry Bradshaw (1970-83)
 Franco Harris (1972-83)

 Larry Brown (1972-83)

 Hines Ward (1998-2011)

SCORING

MOST TOTAL POINTS

CAREER

Franco Harris (1972-83)
Jeff Reed (2003-10)
Roy Gerela (1971-78)
John Stallworth (1974-87)

GAME

Franco Harris (12-22-74 vs. Buffalo)
Norm Johnson (1-6-96 vs. Buffalo)
Gary Anderson (12-31-89 at Houston)

MOST TOUCHDOWNS

CAREER

17 Franco Harris (1972-83) 12 John Stallworth (1974-87) 10 Hines Ward (1998-2011) 9 Lynn Swann (1974-82) Jerome Bettis (1996-05)

GAME

3 Franco Harris (12-22-74 vs. Buffalo)

2 Reggie Harrison (12-19-76 at Baltimore) Lynn Swann (12-19-76 at Baltimore) Franco Harris (12-30-78 vs. Denver) John Stallworth (1-21-79 vs. Dallas)

Franco Harris (1-20-80 vs. Los Angeles Rams)

Frank Pollard (12-30-84 at Denver)
John Stallworth (1-6-85 at Miami)
Bam Morris (1-6-96 vs. Buffalo)
Kordell Stewart (12-29-96 vs. Indianapolis)
Jerome Bettis (12-29-96 vs. Indianapolis)
Amos Zereoue (1-20-02 vs. Baltimore)
Hines Ward (1-11-03 at Tennessee)
Willie Parker (1-11-09 vs. San Diego)

Rashard Mendenhall (1-15-11 vs. Baltimore)

MOST FIELD GOALS

CAREER

Jeff Reed (2003-10)
 Roy Gerela (1971-78)
 Gary Anderson (1982-94)
 Norm Johnson (1997)

GAME

Gary Anderson (12-31-89 at Houston)
 Norm Johnson (1-6-95 vs. Buffalo)
 Chris Boswell (1-9-16 at Cincinnati)

Italics - Super Bowl Performance

3 Gary Anderson (1-7-90 at Denver)
Jeff Reed (1-11-03 at Tennessee)
Jeff Reed (1-18-09 vs. Baltimore)
Shaun Suisham (1-8-12 at Denver)
Shaun Suisham (1-3-15 vs. Baltimore)
Chris Boswell (1-17-16 at Denver)

MOST CONSECUTIVE FIELD GOALS

CAREER

13 Gary Anderson (12-31-89 at Houston through 1-15-95 vs. San Diego)

LONGEST FIELD GOAL

Gary Anderson (12-31-89 at Houston)
Norm Johnson (12-29-96 vs. Indianapolis)

Gary Anderson (12-31-89 at Houston)
Jeff Reed (1-22-06 at Denver)
Shaun Suisham (1-3-15 vs. Baltimore)
Chris Boswell (1-17-16 at Denver)

Norm Johnson (1-28-96 vs. Dallas)
Kris Brown (1-20-02 vs. Baltimore)
Jeff Reed (1-18-09 vs. Baltimore)

MOST FIELD GOAL ATTEMPTS

CAREER

27 Roy Gerela (1971-78)
19 Gary Anderson (1982-94)
18 Jeff Reed (2002-10)
12 Norm Johnson (1995-97)

GAME

A Roy Gerela (1-18-76 vs. Dallas)
Roy Gerela (1-7-79 vs. Houston)
Gary Anderson (12-30-84 at Denver)
Gary Anderson (12-31-89 at Houston)
Norm Johnson (1-6-96 vs. Buffalo)
Chris Boswell (1-9-16 at Cincinnati)

Roy Gerela (12-23-72 vs. Oakland)
Roy Gerela (12-31-72 vs. Miami)
Roy Gerela (1-4-76 vs. Oakland)
Matt Bahr (1-6-80 vs. Houston)
Gary Anderson (1-7-90 at Denver)
Norm Johnson (1-14-96 vs. Indianapolis)
Kris Brown (1-20-02 vs. Baltimore)
Jeff Reed (1-18-09 vs. Baltimore)
Shaun Suisham (1-8-12 at Denver)
Shaun Suisham (1-3-15 vs. Baltimore)
Chris Boswell (1-17-16 at Denver)

MOST EXTRA POINTS

CAREER

37 Jeff Reed (2003-10)36 Roy Gerela (1971-78)

GAME

Roy Gerela (1-21-79 vs. Dallas)
 Jeff Reed (1-11-09 vs. San Diego)

 Roy Gerela (1-21-79 vs. Baltimore)
 Roy Gerela (12-27-75 at Baltimore)

Bold – Current Players

Roy Gerela (1-7-79 vs. Houston) Matt Bahr (1-20-80 vs. Los Angeles Rams) Gary Anderson (1-9-83 at San Diego) Gary Anderson (1-6-85 at Miami) Norm Johnson (1-6-96 vs. Buffalo) Norm Johnson (12-29-96 vs. Indianapolis) Jeff Reed (1-5-03 vs. Cleveland) Jeff Reed (1-8-06 at Cincinnati) Jeff Reed (1-22-06 at Denver) Shaun Suisham (1-15-11 vs. Baltimore)

MOST EXTRA POINT ATTEMPTS

CAREER

38 Roy Gerela (1971-78) 37 Jeff Reed (2002-2010) 23 Gary Anderson (1982-94)

GAME

Rov Gerela (1-21-79 vs. Dallas) Matt Bahr (12-30-79 vs. Miami) Jeff Reed (1-11-09 vs. San Diego) 4 12 times, last time by Shaun Suisham (1-15-11 vs. Baltimore)

RUSHING

MOST YARDS RUSHING

CAREER

1.556 Franco Harris (1972-83) Jerome Bettis (1996-05) 674 480 Rocky Bleier (1968, 1970-80) 471 Willie Parker (2004-09)

GAME

Franco Harris (1-12-75 vs. Minnesota) 158 Franco Harris (12-27-75 vs. Baltimore) 153 Willie Parker (1-11-09 vs. San Diego) 146 133 Barry Foster (1-7-95 vs. Cleveland) 132 Franco Harris (12-19-76 at Baltimore) 121 Rashard Mendenhall (1-23-11 vs. N.Y. Jets) Isaac Redman (1-8-12 at Denver) 120 Merril Hoge (1-7-90 at Denver) Franco Harris (12-29-74 at Oakland) 111 Bam Morris (1-6-96 vs. Buffalo) 106 105 Franco Harris (12-30-78 vs. Denver) Jerome Bettis (1-11-98 vs. Denver) 104 Barry Foster (1-9-93 vs. Buffalo) 102 Jerome Bettis (12-29-96 vs. Indianapolis)

MOST RUSHING ATTEMPTS

CAREER

400 Franco Harris (1972-83) 199 Jerome Bettis (1996-05) 141 Rocky Bleier (1968, 1970-80) 127 Willie Parker (2005-09) 75 Bam Morris (1994-95) 64 Barry Foster (1990-94)

GAME

Franco Harris (1-12-75 vs. Minnesota) 34 29 Franco Harris (12-29-74 at Oakland) 28 Franco Harris (12-24-77 at Denver)

27	Franco Harris (12-27-75 vs. Baltimore)
	Jerome Bettis (1-15-05 vs. N.Y. Jets)
	Willie Parker (1-11-09 vs. San Diego)
	Rashard Mendenhall (1-23-11 vs. N.Y. Jets)
25	Leroy Thompson (1-8-94 at Kansas City)
	Bam Morris (1-6-96 vs. Buffalo)
	Jerome Bettis (12-29-96 vs. Indianapolis)
	Jerome Bettis (1-3-98 vs. New England)

MOST RUSHING TOUCHDOWNS

CAREER

16 Franco Harris (1972-83) 9 Jerome Bettis (1996-05) Rocky Bleier (1968, 1970-80) 4 Bam Morris (1994-96) Kordell Stewart (1995-02) Amos Zereoue (2001-02) Rashard Mendenhall (2008-15)

GAME

Franco Harris (12-22-74 vs. Buffalo) Franco Harris (12-29-74 at Oakland) 2 Reggie Harrison (12-19-76 at Baltimore) Franco Harris (12-30-78 vs. Denver) Franco Harris (1-20-80 vs. L.A. Rams) Frank Pollard (12-30-84 at Denver) Bam Morris (1-6-96 vs. Buffalo) Kordell Stewart (12-29-96 vs. Indianapolis) Jerome Bettis (12-29-96 vs. Indianapolis) Amos Zereoue (1-20-02 vs. Baltimore) Najeh Davenport (1-5-08 vs. Jacksonville) Willie Parker (1-11-09 vs. San Diego) Rashard Mendenhall (1-15-11 vs. Baltimore)

HIGHEST AVERAGE PER RUSH (Min. 20 Attempts)

CAREER

Isaac Redman (2010-2013) 7.1 6.3 Merril Hoge (1987-93) 5.3 Terry Bradshaw (1970-83) 4.7 Walter Abercrombie (1983-1984) 4.4 Barry Foster (1990-94) 4.3 Tim Worley (1989) Reggie Harrison (1974-1976) 4.0 Franco Harris (1972-83) 3.9

LONGEST RUNS FROM SCRIMMAGE

75 Willie Parker (2-5-06 vs. Seattle) 50 Franco Harris (12-19-76 at Baltimore) 49 Merril Hoge (12-31-89 at Houston) 45 Merril Hoge (1-7-90 at Denver) 44 Martavis Bryant (1-9-16 at Cincinnati) Kordell Stewart (1-3-98 vs. New England) 40 Martavis Bryant (1-17-16 at Denver) 36 Amos Zereoue (1-5-03 vs. Cleveland) 35 Rashard Mendenhall (1-23-11 vs. N.Y. Jets) 34 Kordell Stewart (1-27-02 vs. New England)

Neil O'Donnell (1-28-96 vs. Dallas) 25 Neil O'Donnell (1-14-96 vs. Indianapolis) **PASSING** Ben Roethlisberger (2-6-11 vs. Green Bay) **MOST YARDS PASSING** Kordell Stewart (1-27-02 vs. New England) 24 **CAREER** 23 Neil O'Donnell (1-8-94 at Kansas City) 4.052 Ben Roethlisberger (2004-15) 3,833 Terry Bradshaw (1970-83) MOST CONSECUTIVE PASSES COMPLETED Terry Bradshaw (1-9-83 vs. San Diego) **GAME** LONGEST PASS COMPLETIONS 367 Tommy Maddox (1-5-03 vs. Cleveland) 349 Neil O'Donnell (1-15-95 vs. San Diego) 76t Terry Bradshaw to Frank Lewis (12-19-76 at Baltimore) 339 Ben Roethlisberger (1-17-16 at Denver) 75t Terry Bradshaw to John Stallworth Ben Roethlisberger (1-5-08 vs. Jacksonville) (1-21-79 vs. Dallas) 337 Ben Roethlisberger (1-3-15 vs. Baltimore) Terry Bradshaw to John Stallworth (1-20-80 vs. L.A. Rams) 334 73t 325 Terry Bradshaw (1-9-83 vs. San Diego) 318 Terry Bradshaw (1-21-79 vs. Dallas) HIGHEST COMPLETION PERCENTAGE 312 Mark Malone (1-6-85 at Miami) CAREER (min. 25 pass attempts) Terry Bradshaw (1-20-80 vs. Los Angeles Rams) 309 Ben Roethlisberger (321-522, 2004-15) 61.5% Mike Tomczak (29-50, 1993-1997) 58.0% MOST PASSING ATTEMPTS 57.9% Neil O'Donnell (133-232, 1990-95) **CAREER** 57.3% Tommy Maddox (51-89, 2002-2005) 522 Ben Roethlisberger (2004-15) 57.2% Terry Bradshaw (261-456, 1970-83) Terry Bradshaw (1970-83) 456 273 Neil O'Donnell (1990-95) **GAME** 142 Kordell Stewart (1995-02) 83.3% Mike Kruczek (5-6, 12-19-76 at Baltimore) 89 Tommy Maddox (2001-02) 73.7% Ben Roethlisberger (14-19, 1-8-06 at Cincinnati) 71 Ben Roethlisberger (21-29, 1-22-06 at Denver) Mark Malone (1980-87) 72.4% 62 Bubby Brister (1986-89) 71.8% Terry Bradshaw (28-39, 1-9-83 vs. San Diego) 50 Mike Tomczak (1993-97) 71.0% Ben Roethlisberger (21-30, 2-1-09 vs. Arizona) MOST TOUCHDOWN PASSES **GAME** 54 Neil O'Donnell (1-15-95 vs. San Diego) **CAREER** 49 Neil O'Donnell (1-28-96 vs. Dallas) 30 Terry Bradshaw (1970-83) Tommy Maddox (1-5-03 vs. Cleveland) 48 22 Ben Roethlisberger (2004-15) 45 Ben Roethlisberger (1-3-15 vs. Baltimore) 9 Neil O'Donnell (1990-95) 42 Ben Roethlisberger (1-5-08 vs. Jacksonville) Kordell Stewart (1-27-02 vs. New England) **GAME** Neil O'Donnell (1-8-94 at Kansas City) Terry Bradshaw (1-21-79 vs. Dallas) 41 Neil O'Donnell (1-14-96 vs. Indianapolis) 3 Terry Bradshaw (12-19-76 at Baltimore) Tommy Maddox (1-11-03 at Tennessee) Mark Malone (1-6-85 at Miami) Ben Roethlisberger (2-6-11 vs. Green Bay) 40 Neil O'Donnell (1-8-94 at Kansas City) Ben Roethlisberger (1-8-12 at Denver) Tommy Maddox (1-5-03 vs. Cleveland) 39 Terry Bradshaw (1-9-83 vs. San Diego) Ben Roethlisberger (1-8-06 at Cincinnati) Terry Bradshaw (12-24-77 at Denver) 37 Ben Roethlisberger (1-17-16 at Denver) MOST PASSES HAD INTERCEPTED 36 Mark Malone (1-6-85 at Miami) CAREER Kordell Stewart (1-11-98 vs. Denver) 26 Terry Bradshaw (1970-83) 19 Ben Roethlisberger (2004-15) MOST PASSES COMPLETED **GAME** CAREER 321 Ben Roethlisberger (2004-15) Terry Bradshaw (12-22-73 at Oakland) 261 Terry Bradshaw (1970-83) Terry Bradshaw (1-4-76 vs. Oakland) Neil O'Donnell (1990-95) 158 Terry Bradshaw (12-24-77 at Denver) 69 Kordell Stewart (1995-02) Terry Bradshaw (1-20-80 vs. Los Angeles Rams) 51 Tommy Maddox (2001-02) Mark Malone (1-6-85 at Miami) Neil O'Donnell (1-28-96 vs. Dallas) **GAME** Kordell Stewart (1-11-98 vs. Denver) 32 Neil O'Donnell (1-15-95 vs. San Diego) Kordell Stewart (1-27-02 vs. New England)

Ben Roethlisberger (1-3-15 vs. Baltimore)

Ben Roethlisberger (1-5-08 vs. Jacksonville)

Tommy Maddox (1-5-03 vs. Cleveland)

Terry Bradshaw (1-9-83 vs. San Diego)

31 30

29

28

Tommy Maddox (1-5-03 vs. Cleveland)

Ben Roethlisberger (1-23-05 vs. New England)

Ben Roethlisberger (1-5-08 vs. Jacksonville)

RECEIVING

MOST RECEPTIONS

CAREER

- 88 Hines Ward (1998-2011)
- 57 John Stallworth (1974-87)
- 51 Franco Harris (1972-83)
- 49 Heath Miller (2005-15)
- 48 Lynn Swann (1974-82)
- 43 Ernie Mills (1991-97)
- 31 Andre Hastings (1993-96)
- 27 Antwaan Randle El (2002-05, 2010)
- 26 Antonio Brown (2010-15)

Yancey Thigpen (1992-97)

GAME

- 11 Franco Harris (1-9-83 vs.San Diego)
 - Hines Ward (1-5-03 vs. Cleveland)
- John Stallworth (12-30-78 vs. Denver) Andre Hastings (1-28-96 vs. Dallas)
 - Hines Ward (1-15-05 vs. N.Y. Jets)
 - Hines Ward (1-5-08 vs. Jacksonville)
- 9 Santonio Holmes (2-1-09 vs. Arizona) Mike Wallace (2-6-11 vs. Green Bay)

Antonio Brown (1-3-15 vs. Baltimore) Martavis Bryant (1-17-16 at Denver)

MOST YARDS RECEIVING

CAREER

- 1,181 Hines Ward (1998-2011) 1.054 John Stallworth (1974-87)
- 907 Lynn Swann (1974-82)
- 587 Heath Miller (2005-15)
- Ernie Mills (1991-1997)
- 504 Franco Harris (1972-83)
- 396 Antonio Brown (2010-15)
- 378 Plaxico Burress (2001-2004)
- GAME
 - 161 Lynn Swann (1-18-76 vs. Dallas)
 - 156 John Stallworth (12-30-78 vs. Denver)
 - 154 Martavis Bryant (1-17-16 at Denver)
 - Hines Ward (1-5-08 vs. Jacksonville)
 - 131 Santonio Holmes (2-1-09 vs. Arizona)
 - 124 Lynn Swann (1-21-79 vs. Dallas)
 - 123 Hines Ward (2-5-06 vs. Seattle)
 - 121 John Stallworth (1-20-80 vs. Los Angeles Rams)
 - 119 Antonio Brown (1-9-16 at Cincinnati)
 - 117 Ernie Mills (1-7-95 vs. Cleveland)
 - Antonio Brown (1-3-15 vs. Baltimore)

MOST TOUCHDOWNS RECEIVING

CAREER

- 12 John Stallworth (1974-87)
- 10 Hines Ward (1998-2011)
- 9 Lynn Swann (1974-82)
- 4 Heath Miller (2005-15)
- 3 Santonio Holmes (2006-2009)

Plaxico Burress (2001-2004)

GAME

2 Lynn Swann (12-19-73 at Baltimore) John Stallworth (1-21-79 vs. Dallas)

John Stallworth (1-6-85 at Miami) Hines Ward (1-11-03 at Tennessee)

MOST CONSECUTIVE GAMES WITH A RECEPTION

John Stallworth (12-29-74 at Oakland to 1-6-85 at

Miami\

Hines Ward (1-20-02 vs. Baltimore – 2-6-11 vs. Green Bay)

Lynn Swann (12-27-75 vs. Baltimore to 1-9-83 vs. San Diego)

SPECIAL TEAMS

MOST PUNTS

CAREER

- 49 Bobby Walden (1968-77)
- 36 Josh Miller (1996-2001)
- 26 Craig Colquitt (1978-81, 83-84)

Chris Gardocki (2004-2005)

GAME

- Josh Miller (1-5-97 at New England, 1-3-98 vs. New England)
- 8 Craig Colquitt (1-1-84 at Los Angeles Raiders)
- 7 Jordan Berry (1-9-16 at Cincinnati)

Mitch Berger (1-18-09 vs. Baltimore)

Bobby Walden (12-26-76 at Oakland)

Bobby Walden (1-12-75 vs. Minnesota)

6 Mark Royals (1-8-94 at Kansas City)

Bobby Walden (12-23-72 vs. Oakland)

Josh Miller (1-20-02 vs. Baltimore)

Josh Miller (1-27-02 vs. New England) Tom Rouen (1-11-03 at Tennessee)

Jordan Berry (1-17-16 at Denver)

HIGHEST PUNTING AVERAGE (Minimum 10 punts)

CAREER

- 47.4 Jeremy Kapinos (2010-2011)
- 42.9 Chris Gardocki (2004-2005)
- 42.5 Mitch Berger (2008)
- 42.1 Craig Colquitt (1978-81, 1983-84)
- 42.0 Josh Miller (1996-97)
- 41.7 Mark Royals (1992-94)

GAME

- 53.0 Craig Colquitt (1-7-79 vs.Houston)
- 51.3 Bobby Walden (12-31-72 vs. Miami)
- 51.0 Craig Colquitt (1-6-80 vs. Houston)
- 51.0 Jeremy Kapinos (2-6-11 vs. Green Bay)
- 48.7 Chris Gardocki (2-5-06 vs. Seattle)

		-	
LONGEST PUN	TS	9.5	Glen Edwards (1971-77)
66	Craig Colquitt (1-6-80 vs. Houston)	8.5	Theo Bell (1976, 1978-80)
62	Jeremy Kapinos (1-8-12 at Denver)	7.7	Lynn Swann (1974-82)
61	Bobby Walden (12-23-72 vs. Oakland)	7.5	Jim Smith (1977-82)
60	Bobby Walden (12-31-72 vs. Miami)	7.5	01111 0111101 (1377-02)
00		САМЕ	
50	Chris Gardocki (2-5-06 vs. Seattle)	GAME	Contania Halman (4.44.00 va. Cara Diama)
59	Bobby Walden (1-18-76 vs. Dallas)	36.5	Santonio Holmes (1-11-09 vs. San Diego)
	Josh Miller (12-29-96 vs. Indianapolis)	21.0	Jack Deloplaine (12-30-78 vs. Denver)
56	Jeremy Kapinos (2-6-11 vs. Green Bay)	20.0	Glen Edwards (12-22-73 at Oakland)
55	Rick Engles (12-24-77 at Denver)	19.5	Will Blackwell (1-3-98 vs. New England)
	Mark Royals (1-15-95 vs. San Diego)	19.3	Antwaan Randle El (1-5-03 vs. Cleveland)
	Rohn Stark (1-28-96 vs. Dallas)	17.7	Andre Hastings (1-14-96 vs. Indianapolis)
	Jeremy Kapinos (1-15-11 vs. Baltimore)	17.0	Mike Collier (12-27-75 vs. Baltimore)
	50.0)	16.3	Troy Edwards (1-20-02 vs. Baltimore)
MOST PUNT RI	ETURNS	10.0	Troy Lawards (1 20 02 vo. Baltimoro)
CAREER		LONGEST	FPUNT RETURNS
26	Antwaan Randle El (2002-05, 2010)	67t	Santonio Holmes (1-11-09 vs. San Diego)
23	Theo Bell (1976, 1978-80)	66t	Antwaan Randle El (1-5-03 vs. Cleveland)
		58	
14	Glen Edwards (1971-77)		Will Blackwell (1-3-98 vs. New England)
12	Lynn Swann (1974-82)	35	Troy Edwards (1-20-02 vs. Baltimore)
		33	Andre Hastings (1-14-96 vs. Indianapolis)
GAME		31	Jahine Arnold (12-29-96 vs. Indianapolis)
6	Theo Bell (1-7-79 vs. Houston)	30	Theo Bell (1-7-79 vs. Houston)
5	Theo Bell (1-21-79 vs. Dallas)		
	Jim Smith (12-24-77 at Denver)	MOST KICKOF	F RETURNS
	Jahine Arnold (1-5-97 at New England)	CAREER	
	Antwaan Randle El (1-15-06 at Indianapolis)	17	Ernie Mills (1991-96)
	7 intwaari Tarialo Er (1 10 00 at malanapolio)	16	Larry Anderson (1978-81)
MOST VADDS	PUNT RETURNS	11	
	FUNI RETURNS	11	Ike Taylor (2003-2014)
CAREER	A 1 D II - EL (0000 05 0040)	40	Antonio Brown (2010-15)
288	Antwaan Randle El (2002-05, 2010)	10	Rod Woodson (1987-94)
195	Theo Bell (1976, 1978-80)		Antwaan Randle El (2002-2005, 2010)
133	Glen Edwards (1971-77)	9	Preston Pearson (1972-1974)
111	Jahine Arnold (1996)	8	Steve Davis (1972-74)
103	Santonio Holmes (2006-09)	7	Troy Edwards (1999-01)
GAME		GAME	
91	Theo Bell (1-7-79 vs. Houston)	5	Larry Anderson (1-20-80 vs. Los Angeles Rams)
78	Will Blackwell (1-3-98 vs. New England)		Rich Erenberg (1-6-85 at Miami)
77	Jahine Arnold (12-29-96 vs. Indianapolis)		Ernie Mills (1-5-97 at New England)
	Antwaan Randle El (1-5-03 vs. Cleveland)		Troy Edwards (1-27-02 vs. New England)
73	Santonio Holmes (1-11-09 vs. San Diego)		Najeh Davenport (1-5-08 vs. Jacksonville)
65	Troy Edwards (1-20-02 vs. Baltimore)	4	Preston Pearson (12-22-73 at Oakland)
		4	
53	Andre Hastings (1-14-96 vs. Indianapolis)		Larry Anderson (1-6-80 vs. Houston)
50	Antwaan Randle El (1-15-06 at Indianapolis)		Larry Anderson (1-9-83 vs. San Diego)
			Henry Odom (1-1-84 at Los Angeles Raiders)
	OOWNS PUNT RETURNS		Rod Woodson (12-31-89 at Houston)
CAREER			Charles Johnson (1-15-95 vs. San Diego)
1	Antwaan Randle El (1-5-03 vs. Cleveland)		Ernie Mills (1-14-96 vs. Indianapolis, 1-28-96 vs. Dallas)
	Santonio Holmes (1-11-09 vs. San Diego)		Will Blackwell (1-3-98 vs. New England)
			Hank Poteat (1-5-03 vs. Cleveland)
GAME			Antonio Brown (1-15-11 vs. Baltimore)
1	Antwaan Randle El (1-5-03 vs. Cleveland)		Antonio Brown (2-6-11 vs. Green Bay)
ı			Antonio biowii (2-0-11 vs. Gideli bay)
	Santonio Holmes (1-11-09 vs. San Diego)	MOST KICKOL	FF RETURN YARDS
UICUEST AVE	DAGE DED DIINT DETUDN		T NETUKN TAKUS
	RAGE PER PUNT RETURN	CAREER	Lawry Anderson (1070-04)
CAREER	0 () () () () () ()	387	Larry Anderson (1978-81)
14.7	Santonio Holmes (2006-09)	354	Ernie Mills (1991-996)
13.4	Troy Edwards (2001)	241	Antonio Brown (2010-15)
12.0	Andre Hastings (1993-95)	206	Preston Pearson (1971-74)
11 1	Jahine Arnold 1996-97)		

11.1

Jahine Arnold 1996-97)

Antwaan Randle El (2002-05, 2010)

TSEASON RECORDS

	PITTSBURGH STEELER	S POS
GAME		GAM
162	Larry Anderson (1-20-80 vs. Los Angeles Rams)	10
106	Rich Erenberg (1-6-85 at Miami)	4
99	Ernie Mills (1-5-97 at New England)	3
96	Ernie Mills (1-14-96 vs. Indianapolis)	3
88	Antonio Brown (2-6-11 vs. Green Bay)	
86	Troy Edwards (1-27-02 vs. New England)	
	Lee Mays (1-11-03 at Tennessee)	
85	Antonio Brown (1-15-11 vs. Baltimore)	3
		3 3
MOST TOUCH	DOWNS / KICKOFF RETURNS	2
CAREER		
0		
		MOST TO
GAME		CARI
0		
	RAGE PER KICKOFF RETURN	
CAREER	TI D II (4070 4070 00)	GAM

HIGHEST AVER	AGE PER KICKOFF RETURN
CAREER	
38.0	Theo Bell (1976, 1978-80)
27.3	Mike Collier (1975)
27.0	Lee Mays (2002-2004)
25.6	Steve Davis (1972-74)
24.2	Larry Anderson (1978-81)
22.9	Preston Pearson (1970-74)
GAME	
32.4	Larry Anderson (1-20-80 vs. Los Angeles Rams)
31.5	Preston Pearson (12-31-72 vs. Miami)
30.0	Steve Davis (12-22-74 vs. Buffalo)

LONGEST KICKOFF RETURNS

45 Larry Anderson (1-20-80 vs. Los Angeles Rams) 38 Antonio Brown (2-6-11 vs. Green Bay) 36 Ernie Mills (1-5-97 at New England) Ike Taylor (1-8-06 at Cincinnati)

INTERCEPTIONS

MOST INTERCEPTIONS

CAREER

Jack Ham (1971-82) 5 Mike Wagner (1971-80) 4 Mel Blount (1970-83) Levon Kirkland (1992-1997)

GAME

Jack Ham (12-29-74 at Oakland) Mike Wagner (1-4-76 vs. Oakland) Brent Alexander (1-20-02 vs. Baltimore)

MOST INTERCEPTION RETURN YARDS

CAREER

100	James Harrison (2002-2012, 2014-15)
91	Mike Wagner (1971-80)
89	Glen Edwards (1971-77)
59	Mel Blount (1970-83)
58	Troy Polamalu (2003-2014)
56	Ike Taylor (2003-2014)
46	Chad Scott (1997-02)

GAME	
100	James Harrison (2-1-09 vs. Arizona)
40	Troy Polamalu (1-18-09 vs. Baltimore)
37	J.T. Thomas (12-29-74 at Oakland)
35	Antwon Blake (1-9-16 at Cincinnati)
	Glen Edwards (1-18-76 vs. Dallas)
	Mike Wagner (1-4-76 vs. Oakland)
	J.T. Thomas (1-18-76 vs. Dallas)
32	Brent Alexander (1-20-02 vs. Baltimore)
31	Ike Taylor (1-5-08 vs. Jacksonville)
28	Eric Williams (12-30-84 at Denver) Glen Edwards (12-31-72 vs. Miami)

DUCHDOWNS / INTERCEPTION RETURNS

EER 1

James Harrison (2-1-09 vs. Arizona) Troy Polamalu (1-18-09 vs. Baltimore)

ИE

James Harrison (2-1-09 vs. Arizona) 1 Troy Polamalu (1-18-09 vs. Baltimore)

LONGEST INTERCEPTION RETURNS

100t	James Harrison (2-1-09 vs. Arizona)
40t	Troy Polamalu (1-18-09 vs. Baltimore)
37	J.T. Thomas (12-29-74 at Oakland)
35	Antwon Blake (1-9-16 at Cincinnati)
	Glen Edwards (1-18-76 vs. Dallas)
	J.T. Thomas (1-18-76 vs. Dallas)
	Mike Wagner (1-4-76 vs. Oakland)
32	Brent Alexander (1-20-02 vs. Baltimore)
31	lke Taylor (1-5-08 vs. Jacksonville)
28	Eric Williams (12-30-84 at Denver)
	Glen Edwards (12-31-72 vs. Miami)

TEAM RECORDS

SCORING

MOST POINTS SCORED

42 vs. Indianapolis (12-29-96) 40 vs. Buffalo (1-6-96), at Baltimore (12-19-76) vs. Cleveland (1-5-03) 36

35 vs. Dallas (1-21-79) vs. San Diego (1-11-09)

MOST POINTS SCORED BY OPPONENT

at Miami (1-6-85) 45 41 vs. New England (1-23-05) 38 at Los Angeles Raiders (1-1-84) 34 2 times, last time at Tennessee (1-11-03)

FEWEST POINTS SCORED

vs. Buffalo (1-9-93) at New England (1-5-97) 7 at Oakland (12-26-76) vs. New England (1-3-98)

at Los Angeles Raiders (1-1-84)

13 vs. Oakland (12-23-72) vs. San Diego (1-15-95)

10

FEWEST POINTS SCORED BY OPPONENT

- 5 vs. Houston (1-7-79)
- 6 2 times, last time vs. New England (1-3-98)
- 7 vs. Oakland (12-23-72)
- 9 vs. Cleveland (1-7-95)
- 10 vs. Denver (12-30-78)
 - vs. Baltimore (12-27-75)
 - vs. Oakland (1-4-76)
 - vs. Baltimore (1-20-02)
 - vs. Seattle (2-5-06)

MOST POINTS SCORED BY BOTH TEAMS

- 73 at Miami (1-6-85, Mia. 45, Pitt. 28)
- 69 vs. Cleveland (1-5-03, Pitt. 36, Cle. 33)
- 68 vs. New England (1-23-05, N.E. 41, Pitt. 27)
- 66 vs. Dallas (1-21-79, Pitt. 35, Dal. 31)
- 65 at Tennessee (1-11-03, Tenn. 34, Pitt. 31)
- 61 vs. Buffalo (1-6-96, Pitt. 40, Buf. 21)

FEWEST POINTS SCORED BY BOTH TEAMS

- 13 vs. New England (1-3-98, Pitt. 7, NE 6)
- 20 at Oakland (12-23-72, Pitt. 13, Oak. 7)
- 22 vs. Minnesota (1-12-75, Pitt. 16, Minn. 6)
- 26 vs. Oakland (1-4-76, Pitt. 16, Oak. 10)
- 27 vs. Buffalo (1-9-93, Buff. 24, Pitt. 3)
- 30 vs. San Diego (1-15-95, S.D. 17, Pitt. 13)

MOST TOUCHDOWNS SCORED

- 5 5 times, last time vs. San Diego (1-11-09)
- 4 11 times, last time vs. Baltimore (1-15-11)
- 3 15 times, last time vs. Green Bay (2-6-11)

MOST TOUCHDOWNS SCORED BY OPPONENT

- 6 at Miami (1-6-85)
- 5 2 times, last time vs. New England (1-23-05)
- 4 7 times, last time vs. Green Bay (2-6-11)
- 3 15 times, last time vs. Baltimore (1-3-15)

MOST TOUCHDOWNS RUSHING

- 5 vs. Indianapolis (12-29-96)
- 3 6 times, last time vs. Baltimore (1-15-11)

MOST TOUCHDOWNS RUSHING BY OPPONENT

- 4 2 times, last time vs. Cleveland (1-5-03)
- 3 at New England (1-5-97)

MOST TOUCHDOWNS PASSING

- 4 vs. Dallas (1-21-79)
- 3 5 times, last time at Cincinnati (1-8-06)
- 2 15 times, last time vs. Green Bay (2-6-11)

MOST TOUCHDOWNS PASSING BY OPPONENT

- 4 at Miami (1-6-85)
- 3 5 times, last time vs. Green Bay (2-6-11)

MOST DEFENSIVE TOUCHDOWNS

1 6 times, last time vs. N.Y. Jets (1-23-11)

MOST DEFENSIVE TOUCHDOWNS BY OPPONENT

11 times, last time vs. Green Bay (2-6-11)

MOST PATS/ATTEMPTS

- 5/5 vs. Dallas (1-21-79)
 - vs. Indianapolis (12-29-96)
 - vs. San Diego (1-11-09)
- 4/4 10 times, last time vs. Baltimore (1-15-11)

MOST PATS/ATTEMPTS BY OPPONENT

- 6/6 at Miami (1-6-85)
- 5/5 2 times, last time vs. New England (1-23-05)
- 4/4 8 times, last time vs. Green Bay (2-6-11)

MOST FIELD GOALS

- 4 4 times, last time at Cincinnati (1-9-16)
- 3 5 times, last time at Denver (1-17-16)
- 2 16 times, last time vs. Arizona (2-1-09)

MOST FIELD GOALS BY OPPONENT

- 5 at Denver (1-17-16)
- 4 at Oakland (12-22-73)
- 3 4 times, last time vs. Baltimore (1-3-15)

MOST FIELD GOAL ATTEMPTS

4 5 times, last time at Cincinnati (1-9-16)

FIRST DOWNS

MOST FIRST DOWNS

- 30 vs. Cleveland (1-5-03)
- 29 at Baltimore (12-19-76)
 - vs. Buffalo (12-22-74)
- 27 vs. Miami (12-30-79)
- 26 vs. San Diego (1-9-83)
- 25 at Denver (12-30-84)
 - vs. Dallas (1-28-96)

MOST FIRST DOWNS BY OPPONENT

- 29 2 times, last time at Tennessee (1-11-03)
- 28 2 times, last time at Kansas City (OT) (1-8-94)
- 24 2 times, last time at L.A. Raiders (1-1-84)
- 23 2 times, last time vs. Arizona (2-1-09)
- 22 at Houston (OT) (12-31-89)
- 21 vs. Cleveland (1-5-03)
- 20 2 times, last vs. Seattle (2-5-06)

MOST FIRST DOWNS BY BOTH TEAMS

- 55 vs. San Diego (1-9-83, S.D. 29, Pitt. 26)
- 51 vs. Cleveland (1-5-03, Pitt. 30, Clev. 21)
- 50 2 times, last time at Tennessee
 - (1-11-03, Pitt. 21, Ten. 29)
- 49 at Kansas City (OT) (1-8-94, K.C. 28, Pitt. 21)
- 46 vs. Denver (1-11-98, Den. 23, Pitt. 23)
- 45 at Baltimore (12-19-76, Pitt. 26, Balt. 19)
- 44 vs. Buffalo (12-22-74, Pitt. 29, Buff. 16)
- 43 2 times, last time vs. Arizona (2-1-09, Ari. 23, Pitt. 20)

FEWEST FIRST DOWNS

- 11 vs. Baltimore (1-18-09)
- 12 at New England (1-5-97)
- 13 4 times, last time at Oakland (12-26-76)
- 14 vs. Seattle (2-5-06)
- 15 at Oakland (12-22-73)

FEWEST FIRST DOWNS BY OPPONENT

- 7 vs. Baltimore (1-20-02)
- 8 vs. Indianapolis (12-29-96)
- 9 vs. Minnesota (1-12-75)
- 10 3 times, last time vs. Cleveland (1-7-95)
- 11 vs. Houston (1-6-80)
- 12 vs. Baltimore (1-15-11)

MOST FIRST DOWNS RUSHING

- 18 vs. Buffalo (12-22-74)
- 16 vs. Indianapolis (12-29-96)
- 14 vs. Miami (12-30-79), vs. Cleveland (1-7-95)
- 13 vs. Baltimore (12-27-75)

MOST FIRST DOWNS RUSHING BY OPPONENT

- 14 at Oakland (12-22-73)
- 13 at Los Angeles Raiders (1-1-84)
- 11 vs. Miami (12-31-72)
- 10 2 times, last time at Tennessee (1-11-03)

FEWEST FIRST DOWNS RUSHING

- 1 vs. Baltimore (1-18-09)
- 2 vs. Dallas (1-21-79)
- 3 2 times, last time vs. Cleveland (1-5-03)
- 4 5 times, last time at Denver (1-17-16)

FEWEST FIRST DOWNS RUSHING BY OPPONENT

- 0 3 times, last time vs. Baltimore (1-20-02)
- 1 2 times, last time vs. San Diego (1-11-09)
- 2 7 times, last time vs. N.Y. Jets (1-23-11)
- 3 3 times, last time vs. Cleveland (1-7-95)

MOST FIRST DOWNS PASSING

- 24 vs. Cleveland (1-5-03)
- 19 vs. San Diego (1-9-83)
- 17 2 times, last time vs. Jacksonville (1-5-08)
- 15 5 times, last time vs. Dallas (1-28-96)

MOST FIRST DOWNS PASSING BY OPPONENT

- 20 vs. Arizona (2-1-09)
- 19 2 times, last time at Kansas City (OT) (1-8-94)
- 4 times, last at Tennessee (1-11-03)
- 15 2 times, last time vs. Seattle (2-5-06)

FEWEST FIRST DOWNS PASSING

- 3 vs. Baltimore (12-27-75)
- 4 vs. Minnesota (1-12-75)
- 6 3 times, last time vs. Dallas (1-18-76)

FEWEST FIRST DOWNS PASSING BY OPPONENT

- 3 vs. Houston (1-7-79)
- 4 3 times, last time vs. Baltimore (12-27-75)
- 5 2 times, last time vs. Jacksonville (1-5-08)

MOST FIRST DOWNS BY PENALTY (BENEFITING STEELERS)

- 5 3 times, last time at Cincinnati (1-9-16)
- 4 3 times, last time vs. N.Y. Jets (1-23-11)
- 3 5 times, last time vs. Baltimore (1-15-11)

MOST FIRST DOWNS BY PENALTY (BENEFITING OPPONENT)

- 4 2 times, last time vs. San Diego (1-9-83)
- 3 6 times, last time at Cincinnati (1-9-16)
- 2 18 times, last time vs. Baltimore (1-15-11)

NET YARDS

MOST NET YARDS GAINED

- 526 at Baltimore (12-19-76)
- 455 at Miami (1-6-85)
- 438 vs. Buffalo (12-22-74)
- 432 vs. Cleveland (1-5-03)
- 425 vs. Denver (12-30-78)

MOST NET YARDS GAINED BY OPPONENT

- 569 at Miami (1-6-85)
- 479 vs. San Diego (1-9-83)
- 447 vs. Cleveland (1-5-03)
 - at Denver (1-8-12)
- 430 at Tennessee (1-11-03)
- 413 at Los Angeles Raiders (1-1-84)

FEWEST NET YARDS GAINED

- 213 at New England (1-5-97)
- 223 at Oakland (12-22-73)
- 237 at Oakland (12-26-76)
- 240 vs. Buffalo (1-9-93)
- 250 vs. Miami (12-31-72)
- 263 vs. Baltimore (1-15-11)

FEWEST NET YARDS GAINED BY OPPONENT

- 123 vs. Minnesota (1-12-75)
- 126 vs. Baltimore (1-15-11)
- 142 vs. Houston (1-7-79)
- 146 vs. Indianapolis (12-29-96)
- 150 vs. Baltimore (1-20-02)

TOTAL PLAYS

MOST TOTAL PLAYS

- 84 vs. Dallas (1-28-96)
- 80 2 times, last time vs. San Diego (1-15-95)
- 78 vs. Buffalo (1-6-96)
- 76 at Denver (12-24-77)
- 3 times, last vs. Jacksonville (1-5-08)
- 73 3 times, last vs. Baltimore (1-20-02)

MOST TOTAL PLAYS BY OPPONENT

- 82 at Tennessee (1-11-03)
- 81 at Kansas City (OT) (1-8-94)
- 77 vs. Seattle (2-5-06)
- 76 vs. Oakland (1-4-76)
- 73 3 times, last time vs. Baltimore (1-18-09)
- 71 3 times, last time at Denver (1-17-16)

FEWEST TOTAL PLAYS

- 56 2 times, last time vs. Seattle (2-5-06)
- 58 3 times, last time vs. Arizona (2-1-09)
- 59 2 times, last time vs. Baltimore (12-27-75)

FEWEST TOTAL PLAYS BY OPPONENT

- 47 3 times, last time vs. San Diego (1-15-95)
- 50 2 times, last time vs. Dallas (1-28-96)
- 2 times, last time vs. San Diego (1-11-09)
- 52 3 times, last time vs. Indianapolis (12-29-96)
- 53 at Baltimore (12-19-76)
 - vs. Baltimore (1-15-11)
- 2 times, last time vs. Jacksonville (1-5-08)
- 55 2 times, last time vs. Baltimore (1-3-15)

RUSHING

MOST YARDS GAINED RUSHING

- 249 vs. Minnesota (1-12-75)
- 238 vs. Cleveland (1-7-95)
- 235 vs. Buffalo (12-22-74)
- 231 vs. Indianapolis (12-29-96)
- 225 at Baltimore (12-19-76)
- 224 at Oakland (12-29-74)

MOST YARDS GAINED RUSHING BY OPPONENT

- 232 at Oakland (12-22-73)
- 195 vs. Denver (1-11-98)
- 194 at New England (1-5-97)
- 193 vs. Miami (12-31-72)
- 188 at Los Angeles Raiders (1-1-84)

FEWEST YARDS GAINED RUSHING

- 43 vs. Jacksonville (1-5-08)
- 52 vs. Baltimore (1-18-09)
- 58 2 times, last time vs. Arizona (2-1-09)
- 65 at Oakland (12-22-73)
- 3 times, last time vs. Indianapolis (1-14-96)
- 67 at Tennessee (1-11-03)
- 68 vs. Baltimore (1-3-15)

FEWEST YARDS GAINED RUSHING BY OPPONENT

- 15 vs. San Diego (1-11-09)
- 17 vs. Minnesota (1-12-75)
- 22 vs. Baltimore (1-20-02)
- 24 vs. Houston (1-6-80)
- 25 vs. Miami (12-30-79)
- 29 at Oakland (12-29-74)
- 33 vs. Arizona (2-1-09)
- 35 vs. Baltimore (1-15-11)

MOST RUSHING ATTEMPTS

- 57 vs. Minnesota (1-12-75)
- 51 vs. Cleveland (1-7-95)
- 51 2 times, last time vs. Indianapolis (12-29-96)
- 50 at Oakland (12-29-74)
- 49 vs. Baltimore (1-20-02)
- 47 vs. Houston (1-7-79)

MOST RUSHING ATTEMPTS BY OPPONENT

- 55 at Oakland (12-22-73)
- 51 at Oakland (12-26-76)
- 49 vs. Miami (12-31-72)
- 41 vs. Baltimore (12-27-75)

FEWEST RUSHING ATTEMPTS

- 17 vs. Cleveland (1-7-95)
- 19 vs. Baltimore (1-3-15)
- 20 3 times, last time at Tennessee (1-11-03)
- 21 at Oakland (12-26-76)
- 22 vs. New England (1-27-02)
- three times, last time at Denver (1-8-12)

FEWEST RUSHING ATTEMPTS BY OPPONENT

- 11 vs. Baltimore (1-20-02)
- 12 2 times, last time vs. Arizona (2-1-09)
- 14 at Indianapolis (1-15-06)
- 15 vs. Green Bay (2-6-11)
- 18 vs. Baltimore (1-15-11)
- 19 vs. New England (1-3-98)

PASSING

MOST NET YARDS GAINED PASSING

- 349 vs. San Diego (1-15-95)
- 343 vs. Cleveland (1-5-03)
- 325 vs. San Diego (1-9-83)
- 319 vs. Baltimore (1-3-15)
- 312 vs. Miami (1-6-85)
- 311 at Denver (1-17-16)
- 309 vs. L.A. Rams (1-20-80)
- 301 at Baltimore Colts (12-19-76)

MOST NET YARDS GAINED PASSING BY OPPONENT

- 435 at Miami (1-6-85)
- 409 vs. Cleveland (1-5-03)
- 374 vs. Arizona (2-1-09)
- 333 vs. San Diego (1-9-83)
- 331 at Tennessee (1-11-03)
- 316 at Denver (1-8-12)
- 315 at Houston (OT) (12-31-89)

FEWEST NET YARDS GAINED PASSING

- 43 vs. Philadelphia (12-21-47)
- 76 vs. Baltimore (12-27-75)
- 84 vs. Minnesota (1-12-75)
- 90 at New England (1-5-97)
- 95 at Oakland (12-29-74)
- 111 vs. Buffalo (1-9-93)

Italics – Super Bowl Performance Bold – Current Players

FEWEST NET YARDS GAINED PASSING BY OPPONENT

- 63 at Oakland (12-26-76)
- 70 vs. Houston (1-7-79)
- 72 vs. Baltimore (12-27-75)
- 78 vs. Oakland (12-23 72)
- 91 vs. Baltimore (1-15-11)

MOST PASS ATTEMPTS

- 54 vs. San Diego (1-15-95)
- 49 vs. Dallas (1-28-96)
- 48 vs. Cleveland (1-5-03)
 - vs. Baltimore (1-3-15)
- 42 3 times, last time vs. Jacksonville (1-5-08)
- 41 2 times, last time at Tennessee (1-11-03)
- 40 vs. Green Bay (2-6-11)
 - at Denver (1-8-12)
- 39 2 times, last time at New England (1-5-97)

MOST PASS ATTEMPTS BY OPPONENT

- 49 vs. Seattle (2-5-06)
- 48 at Houston (OT) (12-31-89)
- 44 3 times, last time at Tennessee (1-11-03)
- 43 2 times, last time vs. Arizona (2-1-09)
- 42 vs. Oakland (1-4-76)

FEWEST PASS ATTEMPTS

- 13 vs. Baltimore (12-27-75)
- 14 vs. Minnesota (1-12-75)
- 17 at Oakland (12-29-74)
- 19 3 times, last time vs. N.Y. Jets (1-23-11)

FEWEST PASS ATTEMPTS BY OPPONENT

- 16 2 times, last time vs. Miami (12-31-72)
- 17 at Oakland (12-22-73)
- 20 at Denver (1-7-90)
- 21 vs. Jacksonville (1-5-08)
 - at Denver (1-8-12)
- 22 3 times, last time vs. San Diego (1-15-95)

MOST PASS COMPLETIONS

- 33 vs. Baltimore (1-3-15)
- 32 vs. San Diego (1-15-95)
- 30 vs. Cleveland (1-5-03)
- 29 vs. Jacksonville (1-5-08)
- 28 2 times, last time vs. Dallas (1-28-96)
- 25 vs. Indianapolis (1-14-96)
- 25 vs. Green Bay (2-6-11)

MOST PASS COMPLETIONS BY OPPONENT

- 31 vs. Arizona (2-1-09)
- 29 2 times, last time at Houston (OT) (12-31-89)
- 27 at Tennessee (OT) (1-11-03)
- 26 2 times, last time vs. Seattle (2-5-06)
- 25 at Cincinnati (1-8-06)

FEWEST PASS COMPLETIONS

- 8 2 times, last time at Oakland (12-29-74)
- 9 2 times, last time vs. Minnesota (1-12-75)
- 10 3 times, last time vs. N.Y. Jets (1-23-11)

FEWEST PASS COMPLETIONS BY OPPONENT

- 8 vs. Baltimore (12-27-75)
- 9 vs. Jacksonville (1-5-08)
- 10 3 times, last time at Denver (1-8-12)
- 11 5 times, last time vs. San Diego (1-15-95)

MOST PASSES ATTEMPTED BY BOTH TEAMS

- 1 vs. Cleveland (1-5-03, Pitt. 48, Clev. 43)
- at Kansas City (OT) (1-8-94, K.C. 44, Pitt. 42)
- 85 at Tennessee (1-11-03, Tenn. 44, Pitt. 41)
- 3 times, last time vs. New England (1-27-02, Pitt. 42, N.E. 39)
- 77 at Cincinnati (1-9-16, Pitt. 36, Cin. 41)

MOST PASSES HAD INTERCEPTED

- 3 10 times, last time vs. Jacksonville (1-5-08)
- 2 14 times, last time vs. Baltimore (1-3-15)
- 1 15 times, last time at Cincinnati (1-9-16)
- 0 18 times, last time at Denver (1-17-16)

MOST PASSES HAD INTERCEPTED FROM OPPONENT

- 5 vs. Houston (1-7-79)
- 3 6 times, last time vs. Baltimore (1-18-09)
- 2 13 times, last time vs. Jacksonville (1-5-08)
- 1 16 times, last time at Cincinnati (1-9-16)
- 0 21 times, last time at Denver (1-17-16)

MOST QB SACKS ALLOWED

- 7 vs. Buffalo (1-9-93)
- 6 vs. Jacksonville (1-5-08)
 - vs. Baltimore (1-15-11)
- 5 at Los Angeles Raiders (1-1-84)
 - at Denver (1-8-12)
 - vs. Baltimore (1-3-15)
- 4 3 times, last time vs. Baltimore (1-18-09)

MOST QB SACKS ON OPPONENT

- vs. Dallas (1-18-76)
- 6 vs. Denver (12-30-78)
- 5 times, last time vs. Baltimore (1-15-11)
- 4 10 times, last time vs. San Diego (1-11-09)
- 3 9 times, last time at Cincinnati (1-9-16)

PUNTING

MOST PUNTS

- 9 at New England (1-5-97), vs. New England (1-3-98)
- 8 at Los Angeles Raiders (1-1-84)
- 7 5 times, last time at Cincinnati (1-9-16)

MOST PUNTS BY OPPONENT

- 9 vs. Baltimore (12-27-75)
- 8 3 times, last time vs. Baltimore (1-20-02)
- 7 times, last time vs. Baltimore (1-18-09)

FEWEST PUNTS

- 1 3 times, last time vs. N.Y. Jets (1-23-11)
- 2 6 times, last time vs. Indianapolis (12-29-96)
- 3 10 times, last time vs. Baltimore (1-3-15)

FEWEST PUNTS BY OPPONENT

- 1 vs. San Diego (1-9-83)
- 4 times, last time vs. Baltimore (1-3-15)
- 3 at Cincinnati (1-8-06)

HIGHEST PUNTING AVERAGE

- 53.0 vs. Houston (1-7-79)
- 51.3 vs. Miami (12-31-72)
- 51.0 vs. Houston (1-6-80)
- 51.0 vs. Green Bay (2-6-11)
- 48.7 vs. Seattle (2-5-06)
- 48.5 vs. Baltimore (1-15-11)

HIGHEST PUNTING AVERAGE BY OPPONENT

- 53.8 vs. Baltimore (1-15-11)
- 50.2 vs. Seattle (2-5-06)
- 50.0 vs. Indianapolis (1-14-96)
 - vs. Jacksonville (1-5-08)
- 48.0 vs. Oakland (1-9-83)
- 47.2 vs. San Diego (1-11-09)
- 47.0 at Denver (1-17-16)

PENALTIES

MOST PENALTIES

- 12 at Baltimore (12-19-76)
- 11 vs. Denver (12-30-78)
- 10 2 times, last time at Cincinnati (1-9-16)

MOST PENALTIES BY OPPONENT

- 12 vs. New England (1-27-02)
- 11 vs. Arizona (2-1-09)
- 9 5 times, last time at Indianapolis (1-15-06)
- 8 5 times, last time at Cincinnati (1-9-16)

MOST YARDS PENALIZED

- 142 at Cincinnati (1-9-16)
- 114 vs. Baltimore (1-3-15)
- 111 vs. San Diego (1-15-95)
- 107 vs. Minnesota (1-12-75)
- 93 vs. Baltimore (1-15-11)
- 88 2 times, last time at Baltimore (12-19-76)

MOST YARDS PENALIZED BY OPPONENT

- 106 vs. Arizona (2-1-09)
- 104 2 times, last time vs. San Diego (1-11-09)
- 92 at Tennessee (1-11-03)
- 90 at Cincinnati (1-8-06)
- 89 vs. Dallas (1-21-79)

FUMBLES

MOST FUMBLES

- 6 vs. Houston (1-7-79)
- 5 vs. Oakland (1-4-76)
- 4 4 times, last time vs. Buffalo (1-9-93)

MOST FUMBLES BY OPPONENT

- 6 vs. Houston (1-7-79)
- 5 at Cincinnati (1-9-16)
- 4 3 times, last time vs. Houston (1-6-80)
- 3 8 times, last time vs. Baltimore (1-18-09)

MOST FUMBLES LOST

- 5 vs. Oakland (1-4-76)
- 3 3 times, last time vs. Miami (12-30-79)
- 2 6 times, last time vs. Baltimore (1-15-11)

MOST FUMBLES LOST BY OPPONENT

- 4 vs. Houston (1-7-79)
- 3 4 times, last time at Cincinnati (1-9-16)
- 2 11 times, last time vs. Baltimore (1-15-11)

STEELERS

Oakland

1947 NFL Divisional Game

Philadelphia 21, Pittsburgh 0 December 21, 1947

PHILADELPHIA — The Eagles of coach Earle (Greasy) Neale were on the rise, destined to play the next three NFL title games, whereas Jock Sutherland's Steelers—the last of the Single-Wing offenses to make the playoffs—would have only one winning season in the next decade and that is how each played.

The Eagles capitalized early on a Pittsburgh error. Pete Pihos blocked a punt by Bob Cifers, and the Eagles gained possession at the Steelers' 14. Two plays later, Tommy Thompson threw a 15-yard touchdown pass to Steve Van Buren. The next period, Thompson went to the air again and found Jack Ferrante for 28 yards and a score that made it 14-0.

In the third quarter, the punting game again got the Steelers into trouble. Cifers outkicked his coverage and Bosh Pritchard wound his way through the Pittsburgh defense, going 79 yards for the final score.

Going into the game the Steelers were torn by controversy. The players demanded an extra paycheck for the playoff. Although they got their money, they outraged their coach Jock Sutherland, who proceeded to hold his pre-game practices outdoors in the snow and ice.

GAME SUMMARY

RS	0 7	0 7	0 7	0 0	0 21
Q	PLAY				SCORE
1	Van Buren 15 pass fron	n Thompson (Pa	atton kick)		0-7
2	Ferrante 28 pass from	Thompson (Pat	ton kick)		0-14
3	Pritchard 79 punt return	(Patton kick)			0-21
	Q 1 2 3	7 Q PLAY 1 Van Buren 15 pass from 2 Ferrante 28 pass from	7 7 Q PLAY 1 Van Buren 15 pass from Thompson (P	7 7 7 Q PLAY 1 Van Buren 15 pass from Thompson (Patton kick) 2 Ferrante 28 pass from Thompson (Patton kick)	7 7 7 0 Q PLAY 1 Van Buren 15 pass from Thompson (Patton kick) 2 Ferrante 28 pass from Thompson (Patton kick)

1962 Playoff Bowl Detroit 17, Pittsburgh 10 January 6, 1963

MIAMI — The Steelers and Lions met in the third game of what was known as the Playoff Bowl. From 1960-66, the Playoff Bowl was played in Miami, Fla., consisting of the runners-up in each division. Detroit won its third consecutive Playoff Bowl, a 17-10 victory over the Steelers.

In what was a very physical game, the Steelers lost three key starters throughout the game. Halfback Willie Daniel sustained a concussion and a broken jaw, eventual Hall-of-Fame fullback John Henry Johnson left the game with a concussion, and tackle Dan James fractured his leg.

The Lions had the only scoring opportunity of the first quarter, however, a Wayne Walker 27-yard field goal attempt was wide left. He had a second chance in the second quarter and connected to give the Lions a 3-0 lead. The Steelers answered with a five-yard touchdown run by Dick Hoak, giving them a 7-3 lead. Detroit scored on their following drive thanks to a 20-yard pass from Milt Plum to Ken Webb, to give the Lions a 10-7 lead at halftime.

The Steelers tied the game halfway through the third quarter when Lou Michaels kicked a 40-yard field goal.

Detroit clinched the game with an 80-yard, four-play drive. Plum hit Dan Lewis for a gain of 73 yards. Then Ken Webb clinched the victory for the Lions with a three-yard touchdown run.

Bobby Layne replaced Ed Brown at quarterback with 7:46 remaining in the game and almost completed a Steelers' comeback. However, his effort fell short. Layne did complete 4-of-8 passes for 69 yards and one interception.

GAME SUMMARY 0 7 3

10

Lions		0 10	7	0	17
TEAM	Q	PLAY			SCORE
DET	2	Walker 27 FG			0-3
PIT	2	Hoak 5 run (Michaels kick)			7-3
DET	2	Webb 20 pass from Plum (Walker	kick)		7-10
DIT	3	Michaels 40 FG	•		10-10

1972 AFC Divisional Playoff

Pittsburgh 13, Oakland 7 December 23, 1972 (50,350)

PITTSBURGH — Two unusual plays, one perhaps the oddest—and certainly the most controversial—in the long history of professional football, provided most of the offense in the final two minutes of what had been a tension-filled defensive struggle.

Field goals of 18 and 20 yards by Roy Gerela had given Pittsburgh a 6-0 lead. QB Ken Stabler erased it as he scrambled 30 yards on a broken play to put Oakland in front with one minute and 13 seconds remaining.

Down to their last play, the Steelers were 60 yards from the Oakland goal when rookie Franco Harris made an incredible shoetop catch off a ricocheted pass and ran 42 yards for the TD.

The dispute on the game-winning play centered on whether the flight of the ball was altered by the contact of Oakland's Jack Tatum or the Steelers' John "Frenchy" Fugua.

GAME SUMMARY

STEELERS		0 0 3	10	13	
TEAM	Q	PLAY	DRIVE	SCORE	
PIT	3	Gerela 18 FG	12-78, 5:08	3-0	
PIT	4	Gerela 29 FG	5-13, 2:15	6-0	
OAK	4	Stabler 30 run (Blanda kick)	12-80, 2:29	6-7	
PIT	4	Harris 60 pass from Bradshaw (Gerela kick)	6-80, 1:13	13-7	

TEAM STATISTICS

	Raiders	Steelers
First Downs	13 (9-4-0)	13 (7-6-0)
Third Downs	5-16 (31%)	6-18 (33%)
Total Net Yards	216	252
Plays-Avg.	65-3.5	64-4.0
Rushing Yards	138	108
AttAvg.	31-4.5	36-3.0
Passing Yards	78	144
Sacked by Opp.	4-24	3-31
PassAttComp	. 30-12-2	25-11-1
Punts-Avg.	7-45.1	7-48.2
Penalties	2-15	1-5
Fumbles-Lost	3-2	0-0

INDIVIDUAL STATISTICS

RUSHING: Pit. – Harris 18-64; Fuqua 16-25; Bradshaw 2-19. **Oak.** – Hubbard 14-44; Smith 14-57; Davis 2-7; Stabler 1-30, 1 TD.

PASSING: Pit. – Bradshaw 25-11-1, 175 1 TD. **Oak**. – Lamonica 18-6-2, 45; Stabler 12-6-0, 57.

RECEIVING: Pit. – Shanklin 3-55; Harris 5-96, 1 TD; McMakin 1-9; Young 1-4; Fuqua 1-11. Oak. – Hubbard 1-2; Biletnikoff 3-28; Smith 2-8; Chester 3-40; Otto 1-5; Banaszak 1-12: Siani 1-7.

1972 AFC Championship

Miami 21, Pittsburgh 17 December 31, 1972 (50,350)

PITTSBURGH — The Steelers stumbled on the last step to a Super Bowl berth when QB Bob Griese rallied the unbeaten Miami Dolphins.

Actually, the outcome may have been determined on a trick play. With the Steelers leading 7-0 by virtue of a TD the first time they had the ball, Larry Seiple ran 37 yards on a fake punt deep into Pittsburgh territory.

The play took away the Steelers' early momentum and led to the Dolphins tying score. After a field goal early in the third quarter gave Pittsburgh its last lead, Griese took over from Earl Morrall and drove his team 80 yards for the go-ahead TD.

A blocked field goal attempt paved the way for Miami's third TD. Terry Bradshaw made it necessary as he returned to the game after suffering a first quarter head injury. He completed four straight passes for 71 yards to pull his team within four points, but two interceptions ended Pittsburgh's Cinderella season.

GAME SUMMARY

STEELERS		us 7	0	3	7	21 17
TEAM	Q	PLAY			DRIVE	SCORE
PIT	1	Mullins recovered Bradsh	aw fumble in end	zone (Gerela kick)	11-48, 6:44	7-0
MIA	2	Csonka 9 pass from Mo	rrall (Yepremian	kick)	6-54, 3:03	7-7
PIT	3	Gerela 14 FG			9-73, 4:00	10-7
MIA	3	Kiick 2 run (Yepremian I	kick)		12-80, 6:29	10-14
MIA	4	Kiick 3 run (Yepremian I	kick)		11-49, 5:22	10-21
PIT	4	Young 12 pass from Bra	dshaw (Gerela	kick)	4-71, 2:04	17-21

TEAM STATISTICS

	Dolphins	Steelers	RUSHING: Mia
First Downs	19 (11-6-2)	13 (6-6-1)	Seiple 1-37; Kiick 8-
Third Downs	9-20 (45%)	5-12 (42%)	Fuqua 8-47; Bradsh
Total Net Yards	314	250	
Plays-Avg.	65-4.8	46-5.4	PASSING: Mia
Rushing Yards	193	128	Griese 5-3-0, 70. P
AttAvg.	49-3.9	26-4.9	TD; Hanratty 10-5-0
Passing Yards	121	122	
PassAttComp	. 16-10-1	20-10-2	RECEIVING: Mia.
Punts-Avg.	4-35.5	4-51.3	Csonka 1-9, 1 TD;
Penalties-Yds.	2-19	4-30	Pit Young 4-54,
Fumbles-Lost	0-0	2-0	2-3; McMakin 1-22;

INDIVIDUAL STATISTICS

RUSHING: Mia. - Morris 16-76; Csonka 24-68; Seiple 1-37; Kiick 8-12, 2 TD. **Pit.** - Harris 16-76; Fuqua 8-47; Bradshaw 2-5.

PASSING: Mia. - Morrall 11-7-1, 51, 1 TD; Griese 5-3-0, 70. **Pit**. - Bradshaw 10-5-2, 80, 1 TD; Hanratty 10-5-0, 57.

10-2 **RECEIVING: Mia.** - Fleming 5-50; Warfield 2-63; 51.3 Csonka 1-9, 1 TD; Mandich 1-5; Morris 1-(-6). 4-30 **Pit.** - Young 4-54, 1 TD; Shanklin 2-49; Harris 2-3; McMakin 1-22; Brown 1-9.

1973 AFC Wild Card Game

Oakland 33, Pittsburgh 14 December 22, 1973 (51,110)

OAKLAND, **Calif.** — The Raiders got a full measure of revenge for three straight losses to the Steelers, including one on the opening round of the AFC playoffs in 1972.

Oakland drove 80 yards for a touchdown the first time they had the ball and quarterback Ken Stabler mixed a strong inside running game with accurate short passes, a pattern he was to follow all afternoon.

A Steelers' touchdown late in the second quarter narrowed the halftime score to 10-7.

The Raiders added field goals on their first two third-quarter possessions. Two plays after the second one Willie Brown picked off a Terry Bradshaw pass in the flat and returned it 54 yards to put the game out of reach.

A fourth George Blanda field goal preceded Bradshaw's second touchdown pass—a 26-yarder to Frank Lewis.

GAME SUMMARY

STEELERS		0	7	0	7	
Raiders			7	3	13	10
TEAM	Q	PLAY				SCORE
OAK	1	Hubbard 1 run (Bla	nda kick)			0-7
OAK	2	Blanda 25 FG				0-10
PIT	2	Pearson 4 pass fro	m Bradsha	aw (Gerela kick)	7-10
OAK	3	Blanda 31 FG				7-13
OAK	3	Blanda 22 FG				7-16
OAK	3	Brown 54 Intercept	ion return	(Blanda kick)		7-23
OAK	4	Blanda 10 FG				7-26
PIT	4	Lewis 26 pass from	n Bradshav	v (Gerela kick)		14-26
OAK	4	Hubbard 1 run (Bla	nda kick)			14-33

TEAM STATISTICS

	Steelers	Raiders
irst Downs	15 (2-10-3)	24 (14-8-2
hird Downs	5-11 (45%)	10-17 (59%
otal Net Yards	223	361
lays-Avg.	46-4.8	74-4.8
Rushing Yards	65	232
ttAvg.	20-3.2	55-4.2
assing Yards	158	129
assAttComp	25-12-3	17-14-0
unts-Avg.	5-41.6	2-39.0
enalties-Yds.	4-60	9-75

INDIVIDUAL STATISTICS

33

RUSHING: Pit. – Harris 10-29; Pearson 4-14; Fuqua 3-13; Bradshaw 3-9. **Oak**. – Hubbard 20-91, 2 TD; Smith 17-73; Davis 12-48; Banaszak 5-17; Moore 1-3.

PASSING: Pit. – Bradshaw 12-25-3, 167, 2 TD. **Oak.** – Stabler 14-17-0, 142.

RECEIVING: Pit. – Lewis 4-70, 1 TD, Fuqua 4-52; B. Pearson 2-7 1 TD; P. Pearson 1-24; Williams 1-14. Oak. – Siani 5-68; Moore 3-26; Smith 2-10; Hubbard 1-17; Biletnikoff 1-8; Branch 1-8; Banaszak 1-5.

Pittsburgh Steelers Playoff Summaries

1974 AFC Divisional Playoff

Pittsburgh 32, Buffalo 14 December 22, 1974 (48,321)

PITTSBURGH — The Steelers' offense took the pressure off their defensive teammates early by exploding for four second-quarter touchdowns as Terry Bradshaw played one of the finest games of his pro career.

Trailing 7-3 after young Joe Ferguson led the Bills on a well-executed 56-yard drive, the Steelers went ahead for good when Bradshaw connected with Rocky Bleier for a 27-yard scoring toss. Before the halftime intermission, Franco Harris ripped off three touchdown runs in less than five minutes to tie an NFL record and put the game out of Buffalo's reach.

Harris' middle score was set up by Lynn Swann's sensational diving catch on the Buffalo four-yard line that was the game's biggest play and probably the turning point.

The game's most crucial turnover, a Jim Braxton fumble after he had run 30 yards into Steelers' territory, preceded that Pittsburgh series

The big halftime margin forced the Bills out of their normal ball-control offense and Ferguson was greatly handicapped as he threw 15 times in the second half against a stacked defense. While Buffalo played catch-up, the Steelers were content to run the ball. Bradshaw threw just five times in the final half.

GAME SUMMARY

TEAM	Q	PLAY	SCORE
PIT	1	Gerela 21 FG	0-3
BUF	1	Seymour 22 pass from Ferguson (Leypoldt kick)	7-3
PIT	2	Bleier 27 pass from Bradshaw (kick failed)	7-9
PIT	2	Harris 1 run (Gerela kick)	7-16
PIT	2	Harris 4 run (kick failed)	7-22
PIT	2	Harris 1 run (Gerela kick)	7-29
BUF	3	Simpson 3 pass from Ferguson (Leypoldt kick)	14-29
PIT	4	Gerela 22 FG	14-32

TEAM STATISTICS

Bills

STEELERS

	Bills	Steelers
First Downs	15 (5-10-0)	29 (18-9-2)
Third Downs	3-11 (27%)	7-14 (50%)
Total Net Yards	264	438
Plays-Avg.	47-5.6	72-6.1
Rushing Yards	100	235
AttAvg.	21-4.8	51-4.6
Passing Yards	164	203
PassAttComp	. 26-11-0	21-12-0
Punts-Avg.	5-39.4	3-38.7
Penalties-Yds.	3-15	2-10

INDIVIDUAL STATISTICS

RUSHING: Buf. - Simpson 15-49; Braxton 5-48; Ferguson 1-3. Pit. - Harris 24-74, 2 TD; Bradshaw 5-48; Bleier 14-45; Davis 5-32; Swann 2-24; Gilliam 1-12.

PASSING: Buf. - Ferguson 26-11-0, 164, 2 TD.

PASSING: Buf. - Ferguson 26-11-0, 164, 2 TD. **Pit.** - Bradshaw 19-12-0 203, 1 TD; Gilliam 2-0-0.

RECEIVING: Buf. - Hill 4-59; Simpson 3-37; Seymour 2-35; Rasha 1-25; Braxton 1-8. **Pit.** - Swann 3-60; Bleier 3-54, 1 TD; Lewis 2-18; Brown 1-29; McMakin 1-22; Shanklin 1-15; Harris 1-5.

1974 AFC Championship Pittsburgh 24, Oakland 13 December 29, 1974

OAKLAND, Calif. — The Steelers combined the power running of Franco Harris and Rocky Bleier with a defense that held the Raiders to an incredible 29 yards rushing and intercepted three Ken Stabler passes en route to a 24-13 victory.

(53,513)

The Steelers took command of the game after Stabler combined with Cliff Branch on a 38-yard touchdown pass to give the Raiders a 10-3 lead in the third quarter.

The teams had traded first half field goals. Taking the kickoff following Branch's score, the Steelers grinded out 61 yards in nine plays with Harris blasting up the middle for eight yards and the touchdown on the first play of the fourth quarter. Jack Ham's second interception of the day paved the way to the Steelers' winning score. He returned it 24 yards to the Oakland nine.

Terry Bradshaw, who played another outstanding game, hit Lynn Swann in the end zone for the touchdown. The Raiders added a second field goal but it was the end of the line for them as the Steeler defense totally dominated the line of scrimmage.

J.T. Thomas' interception with just over a minute to play ended any Oakland comeback hopes. Harris followed with a 21-yard touchdown run.

GAME SUMMARY

Raiders		3 0		7	3	13	
TEAM	Q	PLAY			DRIVE	SCORE	
OAK	1	Blanda 40 FG			7-41, 2:45	0-3	
PIT	2	Gerela 23 FG			9-50, 5:12	3-3	
OAK	3	Branch 38 pass from Stabler (Blanda kick)		8-80, 4:10	3-10	
PIT	4	Harris 8 run (Gerela kick)			9-61, 4:59	10-10	
PIT	4	Swann 6 pass from Bradshaw	(Gerela kick))	4-9, 1:23	17-10	
OAK	4	Blanda 24 FG			9-85, 4:00	17-13	
PIT	4	Harris 21 run (Gerela kick)			2-24, 0:13	24-13	

TEAM STATISTICS

CTEEL EDG

14

Steelers	Raiders
20 (11-7-2)	15 (0-13-2)
9-16 (56%)	4-13 (31%)
305	278
67-4.6	57-4.8
224	29
50-4.5	21-1.4
81	249
17-8-1	36-19-3
4-41.0	5-43.4
4-30	5-60
3-2	0-0
	20 (11-7-2) 9-16 (56%) 305 67-4.6 224 50-4.5 81 17-8-1 4-41.0 4-30

INDIVIDUAL STATISTICS

RUSHING: Pit. - Harris 29-111, 2 TD; Bleier 18-98; Bradshaw 3-15. **Oak**. - Davis 10-16; Banaszak 3-7; Hubbard 7-6; Stabler 1-0

PASSING: Pit. - Bradshaw 17-8-1, 95, 1 TD. **Oak.** - Stabler 36-19-3 271, 1 TD.

RECEIVING: Pit. - Brown 2-37; Bleier 2-25; Swann 2-17, 1 TD; Stallworth. Oak. - Branch 9-186, 1 TD; Moore 4-32; Biletnikoff 3-45; Davis 2-8; Banaszak 1-0.

1975 AFC Divisional Playoff

Pittsburgh 28, Baltimore 10 **December 27, 1975** (49,053)

PITTSBURGH — Franco Harris ran for an AFC playoff record 153 vards but it was Mel Blount's interception late in the third guarter that provided the Steelers with the impetus to overcome a 10-7 Baltimore lead, propelling the Steelers to a 28-10 victory.

Following Jack Ham's interception, the Steelers put together a 61-yard, four-play drive, highlighted by Frank Lewis' sensational one-handed 34-yard catch, to take a 7-0 lead late in the first guarter.

Playing without regular quarterback Bert Jones, the Colts used a Lloyd Mumphord interception to tie the game on Marty Domres' pass to Glenn Doughty.

Another turnover, one of four by the Steelers, a fumble by Harris at his own 19, gave the Colts a field goal and their only lead of the game. Three minutes later Blount made his steal and Bleier scored standing up on the first play.

The Pittsburgh defense stiffened, holding the Colts without a first down on their next three possessions. The Steelers put it out of reach with Terry Bradshaw's gutty two-yard touchdown run which capped a 39-yard drive.

Then Andy Russell scored on a record 93-yard fumble return following a Ham sacking of Jones who had returned at the start of the final quarter.

GAME SUMMARY

STEE	LEF	RS 7	0	3 7	14	10 28
TEAM	Q	PLAY			DRIVE	SCORE
PIT	1	Harris 8 run (Gerela kick)			4-61, 1:30	7-0
BAL	1	Doughty 5 pass from Dom	res (Linhart kick)		5-19, 2:33	7-7
BAL	3	Linhart 24 FG			7-15, 2:54	7-10
PIT	3	Bleier 7 run (Gerela kick)			1-7, 0:05	14-10
PIT	4	Bradshaw 2 run (Gerela l	kick)		7-39, 2:21	21-10
PIT	4	Russell 93 fumble return (Gerela kick)		_	28-10

TEAM STATISTICS						
	Colts	Steelers	RU			
First Downs	10 (4-4-2)	16 (13-3-0)	Jone			
Third Downs	6-21 (28%)	4-12 (33%)	Pit			
Total Net Yards	154	287	Brads			
Plays-Avg.	68-2.3	59-4.9				
Rushing Yards	82	211	PAS			
AttAvg.	41-2.3	43-4.9	11-2-			
Passing Yards	72	76				
PassAttComp	22-8-2	13-8-2	RE			
Punts-Avg.	9-40.1	4-39.8	McCa			
Fumbles-Lost	2-1	3-3	Swar			
Penalties-Yds.	6-53	5-45				

INDIVIDUAL STATISTICS

JSHING: Bal. - Mitchell 26-63; Domres 4-17; es 2-6: Olds 5-6: McCauley 3-3: Carr 1-(-13). - Harris 27-153, 1 TD; Bleier 12-28, 1 TD; Ishaw 3-22: Collier 1-8. SSING: Bal. - Jones 11-6-0, 91; Domres -2, 9, 1 TD. Pit. - Bradshaw 13-8-2, 103. CEIVING: Bal. - Mitchell 4-20: Doughty 2-63: auley 1-9; Kennedy 1-8. Pit. - Lewis 3-65; nn 2-15; Bleier 2-14; Brown 1-9.

1975 AFC Championship

Pittsburgh 16, Oakland 10 January 4, 1976 (49,103)

PITTSBURGH — In a game that was not decided until the final play, the Steelers overcame eight turnovers, including a lost onside kick, which gave the Raiders a final opportunity to win, for a 16-10

The game was played on an icy field with temperatures in the teens and strong, gusty winds.

Oakland intercepted two passes in the first guarter but the best they could get out of them was a missed 38-yard field goal. The Steelers took advantage of the initial Raider turnover, the first of Mike Wagner's two interceptions and a 20-yard return, to get on the board with a field goal.

The Steelers missed two field-goal attempts, 44- and 48-yard tries, in a third quarter in which the Raiders committed three turnovers to the Steelers' one.

Franco Harris completed a 70-yard drive when he found the middle jammed and swung around his left side for 25 yards scoring the game's first TD on the second play of the final quarter.

Ken Stabler responded with a 60-yard, six-pass drive to reduce the Steeler lead to three again.

Another Oakland fumble, which Jack Lambert grabbed for his third recovery of the game on the Oakland 25, set up the final Steelers score. While the Steelers were running out the clock, Harris fumbled and the Raiders guickly moved into position for a 41-yard field goal. The Steelers committed their third fumble in the final five minutes of the game on the ensuing onside kickoff but time ran out on the Raiders.

GAME SUMMARY

Raiders STEELERS		ıs.	0	0 3	0	10 13	10 16	
TEAM	Q	PLAY				DRIVE	SCORE	
PIT	2	Gerela 36 FG				5-31, 2:29	3-0	
PIT	4	Harris 25 run (Gerela	kick)			5-70, 2:15	10-0	
OAK	4	Siani 14 pass from St	abler (Bl	landa kick)		6-60, 1:45	10-7	
PIT	4	Stallworth 20 pass fro	m Brads	shaw (snap fumb	oled)	3-25, 1:18	16-7	
OAK	4	Blanda 41 FG				6-41, 1:14	16-10	

TEA	M STATIS	STICS	INDIVIDUAL STATISTICS
	Raiders	Steelers	RUSHING: Oak Banaszak 8-33; Hubba
First Downs	18 (3-13-2)	16 (5-10-1)	10-30; C. Davis 13-29; J. Phillips 1-1. Pit Har
Third Downs	7-18 (39%)	5-13 (38%)	27-79; Bradshaw 2-22; Bleier 10-16.
Total Net Yards	321	332	
Plays-Avg.	76-4.2	64-5.2	PASSING: Oak Stabler 42-18-2, 246, 1 T
Rushing Yards	93	117	Pit Bradshaw 25-15-3, 215, 1 TD.
AttAvg.	32-2.9	39-3.0	
Passing Yards	228	215	RECEIVING: Oak Siani 5-80, 1 TD; Casp
PassAttComp	. 42-18-2	25-15-3	5-67; Branch 2-56; Banaszak 2-12; Moo
Punts-Avg.	8-37.8	4-38.5	2-12; Hart 1-16; C. Davis 1-3. Pit Harris 5-5
Fumbles-Lost	4-3	5-5	Grossman 4-36; Swann 2-45; Stallworth 2-30
Penalties-Yds.	4-40	3-32	TD; Lewis 1-33; Brown 1-13.

aszak 8-33; Hubbard Phillips 1-1. Pit. - Harris eier 10-16.

ni 5-80, 1 TD; Casper naszak 2-12; Moore 1-3. Pit. - Harris 5-58; -45: Stallworth 2-30.

Pittsburgh Steelers Playoff Summaries

1976 AFC Divisional Playoff

Pittsburgh 40, Baltimore 14 **December 19, 1976** (60,020)

PITTSBURGH — The Steelers struck quick with a 76-yard touchdown pass from Terry Bradshaw to Frank Lewis on the game's third play en route to setting league marks for total vardage and a then-team postseason record for points, with a 40-14 win.

Terry Bradshaw played the finest game of his career, setting then-personal highs by completing 78 percent of his passes for three touchdowns.

The Steelers scored five of the first six times they had the ball and their 17-point second guarter sealed the victory.

First-half interceptions by Mike Wagner and Glen Edwards and five quarterback sacks, two by Andy Russell on successive plays, paced the defense.

However, the victory was a very costly one, which would take its toll one week later.

Both Franco Harris and Rocky Bleier suffered injuries which sidelined them for the AFC title game. Harris was hurt early in the third quarter after rushing for 132 yards. Frenchy Fuqua and Reggie Harrison picked up the slack, making large contributions rushing and receiving.

GAME SUMMARY 17

Colts		7	0	0	7	14
TEAM	Q	PLAY			DRIVE	SCORE
PIT	1	Lewis 76 pass from B	radshaw (kick	failed)	3-78, 1:28	6-0
PIT	1	Gerela 45 FG			8-50, 4:06	9-0
BAL	1	Carr 17 pass from Jor	nes (Linhart ki	ck)	9-69, 5:04	9-7
PIT	2	Harrison 1 run (Gerela	a kick)		6-32, 3:00	16-7
PIT	2	Swann 29 pass from I	Bradshaw (Ge	rela kick)	5-54, 1:45	23-7
PIT	2	Gerela 25 FG			5-39, 0:36	26-7
PIT	4	Swann 11 pass from E	Bradshaw (Ge	rela kick)	9-68, 4:34	33-7
BAL	4	Leaks 1 run (Linhart k	rick)		9-65, 3:17	33-14
PIT	4	Harrison 10 run (Man	sfield kick)		5-50, 3:04	40-14

TEAM STATISTICS INDIVIDUAL STATISTICS

29 (12-15-2) 9-10 (90%) 526 65-8.1	16 (4-8-4) 4-9 (44%) 170
` 526	` 17Ó
65-8.1	E2 2 0
	53-3.2
225	71
40-5.6	23-3.1
301	99
. 24-19-0	25-11-2
1-33	4-40.5
2-1	0-0
12-8	7-59
	40-5.6 301 . 24-19-0 1-33 2-1

STEELERS

RUSHING: Pit. - Harris 18-132; Fuqua 11-54; Harrison 10-40, 2 TD; Bleier 1-(-1). Bal. - Mitchell 16-55; Leaks 4-12, 1 TD; McCauley 1-1; Jones

14

40

PASSING: Pit. - Bradshaw 18-14-0, 264, 3 TD; Kruczek 6-5-0, 44. Bal. - Jones 25-11-2, 144 1 TD

RECEIVING: Pit. - Swann 5-77, 2 TDs: Harrison 4-37; Harris 3-24; Lewis 2-103, 1 TD; Fugua 2-34; Bell 2-25; Stallworth 1-8. Bal. - Mitchell 5-42, Chester 3-42; Carr 2-35; Doughty 1-25.

1976 AFC Championship Oakland 24, Pittsburgh 7

December 26, 1976 (53,739)

OAKLAND, Calif. - The Steelers and Raiders met for a fifth straight year in the playoffs and third season in a row for the AFC title.

The Raiders ended the Steelers seven-game postseason winning streak with a surprisingly strong running game and the timely passing of Ken Stabler, which they parlayed with a tenacious defense onto a 24-7 victory.

Oakland grabbed a 10-point lead on a pair of Steelers' errors. A partially blocked punt led to a field goal and an interception on a deflection that was returned to the one yard-line set up a touchdown.

Forced to throw because of injuries to Franco Harris and Rocky Bleier, neither of whom played, the Steelers fought back and on their next possession and went 75 yards with all but 16 coming through the air. However, the Raiders matched it by storming 69 yards to score with 23 seconds left in the half.

After their 63-yard scoring drive in the third guarter, the Raiders were content to play conservatively while the desperate Steelers were forced to play catch-up, something they were unable to do

GAME SUMMARY

Raider	s	3 14 7	0	24
TEAM	Q	PLAY	DRIVE	SCORE
OAK	1	Mann 39 FG	7-38, 3:20	0-3
OAK	2	Davis 1 run (Mann kick)	3-1, 5:30	0-10
PIT	2	Harrison 3 run (Mansfield kick)	8-75, 5:00	7-10
OAK	2	Bankston 4 pass from Stabler (Mann kick)	14-69, 4:04	7-17
OAK	3	Banaszak 5 pass from Stabler (Mann kick)	12-63, 6:47	7-24

TEAM STATISTICS INDIVIDUAL STATISTICS

TEAM STATISTICS						
	Steelers	Raiders				
First Downs	13 (3-8-2)	15 (7-7-1)				
Third Downs	4-14 (28%)	7-18 (39%)				
Total Net Yards	237	220				
Plays-Avg.	59-4.0	68-3.3				
Rushing Yards	72	157				
AttAvg.	21-3.4	51-3.1				
Passing Yards	165	63				
PassAttComp	. 35-14-1	16-10-0				
Punts-Avg.	7-37.3	7-44				
Fumbles-Lost	1-0	2-0				
Penalties-Yds.	5-29	7-34				

STEELERS

RUSHING: Pit. - Harrison 11-44. 1 TD: Fugua 8-24; Bradshaw 1-4; Cunningham 1-0. Oak. - Van Eeghen 22-66: Davis 11-54, 1 TD: Banaszak 15-46: Garrett 2-4: Casper 1-(-13).

PASSING: Pit. - Bradshaw 35-14-1, 176, Oak. -Stabler 16-10-0, 88, 2 TD; Rae 0-0-0, 0.

RECEIVING: Pit. - Cunningham 4-36; Swann 3-58; Fugua 2-11; Harrison 2-10; Brown 1-32; Stallworth 1-18: Lewis 1-11 Oak - Branch 3-46: Bankston 2-11, 1 TD; Davis 2-7; Van Eeghen 1-14: Banaszak 1-5. 1 TD: Casper 1-5.

1977 AFC Divisional Playoff

Denver 34, Pittsburgh 21 **December 24, 1977** (75,011)

DENVER — Making the same mistakes that typified their play during the regular season, the Steelers were eliminated in the opening round of the playoffs for the first time since 1973, losing to Denver 34-21.

Pittsburgh lost the football on four turnovers plus a blocked punt. which accounted for 24 of Denver's points. The blocked punt and a Franco Harris fumble set up short scoring drives of 17 and 10 yards which kept the Broncos in the game in the first half when the Steelers held a 183-44 edge in offensive vardage. Both Steelers touchdowns came on long, time-consuming drives in the second guarter as Harris ran for 82 yards in the first half with 60 of them coming during the two scoring efforts.

In the second half, the Steelers deserted their productive running game and rushed the ball just nine times with Harris getting it five times after carrying on 23 occasions in the initial 30 minutes. They were outgained by Denver, 214-121.

After stopping the Broncos four times from inside the two-yard line in the third quarter, the Steelers could not get out of the hole that led to Denver's third score, a first down pass for 30 yards.

The Steelers had one more comeback attempt left as they came from behind for the third time to even the score on a 60-yard, fourplay march with all but one of the yards coming through the air.

After that, Pittsburgh got just one first down on its final three possessions and turned the ball over twice on interceptions to set up Denver's last 10 points.

The lone positive note for the Steelers was Harris becoming the first pro player to gain 1,000 yards in postseason play, pushing his total to 1.050.

GAME SUMMARY

STEE	LEF	RS 0	14	0	7	21
Broncos 7			7	7	13	34
TEAM	Q	PLAY			DRIVE	SCORE
DEN	1	Lytle 7 run (Turner kick)			4-17, 1:18	0-7
PIT	2	Bradshaw 1 run (Gerela kic	k)		11-56, 5:10	7-7
DEN	2	Armstrong 10 run (Turner ki	ck)		1-10, 0:43	7-14
PIT	2	Harris 1 run (Gerela kick)			9-65, 2:23	14-14
DEN	3	Odoms 30 pass from Morto	n (Turner kick)		4-41, 0:51	14-21
PIT	4	Brown 1 pass from Bradsha	w (Gerela kick)		4-61, 1:42	21-21
DEN	4	Turner 44 FG			7-39, 2:29	21-24
DEN	4	Turner 35 FG			4-2, 0:36	21-27
DEN	4	Dolbin 34 pass from Morton	(Turner kick)		2-33, 0:13	21-34

TEAM STATISTICS

	Steelers	Broncos
First Downs	18 (10-8-0)	15 (5-9-1)
Third Downs	11-22 (50%)	4-13 (31%)
Total Net Yards	304	258
Plays-Avg.	76-4.0	61-4.2
Rushing Yards	127	103
AttAvg.	39-3.3	37-2.8
Passing Yards	177	155
PassAttCom	p. 37-19-3	23-11-0
Punts-Avg.	6-34.0	5-37.6
Fumbles-Lost	2-1	3-1
Penalties-Yds.	10-67	3-20

INDIVIDUAL STATISTICS

RUSHING: Pit. - Harris 28-92, 1 TD; Bleier 7-14; Bradshaw 4-21, 1 TD. Den. - Lvtle 12-26, 1 TD: Keyworth 5-20; Jensen 4-13; Armstrong 11-44, 1 TD: Morton 5-0

PASSING: Pit. - Bradshaw 37-19-3, 177, 1 TD. Den. - Morton 23-11-0. 164. 1 TD.

RECEIVING: Pit. - Harris 4-20; Cunningham 3-42: Swann 1-6: Stallworth 4-80: Bleier 2-10: Brown 1-1, 1 TD; Maxson 3-11; Grossman 1-7. Den. - Jensen 2-33: Odoms 5-43. 1 TD: Moses 2-45; Armstrong 1-9; Dolbin 1-34, 1 TD.

1978 AFC Divisional Playoff

Pittsburgh 33, Denver 10 **December 30, 1978** (48,921)

PITTSBURGH — Playing their first playoff game at home in three years, the Steelers advanced to the AFC Championship game for the fourth time in six years with one of their best overall performances ever in postseason play, defeating Denver, 33-10.

After falling behind 3-0, the Steelers scored touchdowns on backto-back possessions to assume a commanding lead and were never seriously threatened thereafter.

The offense gained 425 yards, while Terry Bradshaw had a postseason career-high of 272 yards passing and was aided by the great touchdown receptions of John Stallworth and Lynn Swann, both of whom took balls away from Denver defenders in the end zone. Stallworth set a then-NFL Divisional Playoff record with his 10 catches. Franco Harris added to four NFL postseason records he already held. He increased his totals to 1,155 yards, 282 rushing attempts, five 100-yard games and 12 touchdowns.

The Pittsburgh defense was no less than devastating, completely shutting down the Broncos' running game and marking the sixth straight game in which it did not allow 100 yards rushing. This forced Denver to go to a passing game and resulted in six quarterback

Joe Greene took away the Broncos early second-half momentum when he blocked a field goal attempt. Then Stallworth and Swann settled the issue with two big catches in a 32-second span of the fourth guarter. Sandwiched between those two plays was Rick Upchurch's fumble on the kickoff following Stallworth's big play. which Dennis Winston recovered

GAME SUMMARY

Bronc STEE		3 7 RS 6 13	0 0	0 14	10 33
TEAM	Q	PLAY		DRIVE	SCORE
DEN	1	Turner 37 FG		5-6, 3:41	0-3
PIT	1	Harris 1 run (kick failed)		8-66, 3:14	6-3
PIT	2	Harris 18 run (Gerela kick)		4-43, 2:05	13-3
PIT	2	Gerela 24 FG		8-38, 2:20	16-3
DEN	2	Preston 3 run (Turner kick)		4-49, 1:00	16-10
PIT	2	Gerela 27 FG		7-45, 1:42	19-10
PIT	4	Stallworth 48 pass from Bradshaw (Ge	rela kick)	4-71, 2:14	26-10
PIT	4	Swann 38 pass from Bradshaw (Gerela	a kick)	2-29, 0:39	33-10

TEAM STATISTICS

	Broncos	Steelers
First Downs	15 (5-8-2)	24 (9-11-4)
Third Downs	3-14 (21%)	6-14 (43%)
Total Net Yards	218	425
Plays-Avg.	55-3.9	69-6.1
Rushing Yards	87	153
AttAvg.	27-3.2	40-3.8
Passing Yards	131	272
PassAttComp	. 22-12-0	29-16-1
Punts-Avg.	6-34	2-36
Fumbles-Lost	2-2	4-1
Penalties-Yds.	8-104	11-88

INDIVIDUAL STATISTICS

RUSHING: Den. - Keyworth 6-12; Lytle 5-6 Canada 1-3; Perrin 6-6; Preston 4-14, 1 TD; Weese 4-43; Armstrong 1-3. Pit. - Harris 24-105, 2 TD; Bleier 8-26; Bradshaw 2-4; Thornton 2-4; Moser 2-6; Smith 1-4; Deloplaine 1-4. PASSING: Den. - Morton 5-3-0, 34: Weese

16-8-0, 118; Dilts 1-1-0, 16. Pit. - Bradshaw 29-16-1, 272, 2 TD.

RECEIVING: Den. - Moses 2-33; Dolbin 4-77; Lytle 1-(-1); Perrin 2-16; Odoms 1-24; Preston 2-19. Pit. - Stallworth 10-156, 1 TD; Grossman 4-64; Swann 2-52, 1 TD.

Pittsburgh Steelers Playoff Summaries

1978 AFC Championship

Pittsburgh 34, Houston 5 January 7, 1979 (49,417)

PITTSBURGH — The Steelers won their third AFC Championship in five years with an awesome offensive and defensive display, defeating the Houston Oilers, 34-5.

The game was played in a cold, steady rain which contributed to an NFL postseason record of 12 fumbles.

The Steelers built a 14-3 lead on touchdown runs by Franco Harris (seven yards) and Rocky Bleier (17 yards). They broke the game open with a 17-point burst in the last 52 seconds of the first half by capitalizing on three Houston fumbles. Both touchdowns in this span came on Terry Bradshaw passes to John Stallworth and Lynn Swann.

The Steelers quarterback was spectacular in completing 11-of-19 attempts for 200 yards while Dan Pastorini, his counterpart. was harassed by the Pittsburgh defense and the weather. He was intercepted five times and sacked on four occasions, and the tremendous Steelers pass rush forced him to throw most of the time under severe pressure.

Rookie Earl Campbell, the NFL's leading rusher, was limited to 26 yards on 15 carries in the first half and finished the game with just 62 yards on 22 attempts.

The Steelers' dominance was best exhibited by the first half yardage totals of 287 to 54. All-Pro linebacker Jack Ham was a standout with an interception, two fumble recoveries and a sack. The Steelers enjoyed great field position most of the game that was aided by 90 yards in interception returns and 91 yards on Theo Bell's six punt returns.

GAME SUMMARY

Oilers STEELERS		0 14	0 0	5 34		
TEAM	Q	PLAY			DRIVE	SCORE
PIT	1	Harris 7 run (Gerela kick)			5-57, 1:14	7-0
PIT	1	Bleier 17 run (Gerela kick)			2-17, 0:38	14-0
HOU	2	Fritsch 19 FG			5-16, 1:18	14-3
PIT	2	Swann 29 pass from Brads	shaw (Ge	rela kick)	4-69, 0:25	21-3
PIT	2	Stallworth 17 pass from Br	adshaw (Gerela kick)	2-17, 0:13	28-3
PIT	2	Gerela 37 FG	,	•	3-5, 0:14	31-3
PIT	3	Gerela 22 FG			6-9, 2:32	34-3
HOU	3	Washington tackled Bleier	for safety	,	_ '	34-5

TEAM STATISTICS

Steelers

First Downs	10 (5-3-2)	21 (8-11-2)
Third Downs	1-11 (9%)	1-9 (11%)
Total Net Yards	142	379
Plays-Avg.	56-3.0	66-5.7
Rushing Yards	72	179
AttAvg.	26-2.8	47-3.8
Passing Yards	70	200
PassAttComp.	26-12-5	19-11-2
Punts-Avg.	6-39.5	1-53
Fumbles-Lost	6-4	6-3
Penalties-Yds.	5-48	4-32

INDIVIDUAL STATISTICS

RUSHING: Hou. - Campbell 22-62; Woods 1-9: Coleman 1-(-5): Wilson 2-6. Pit. - Harris 20-51, 1 TD: Bleier 10-45, 1 TD: Bradshaw 7-29: Deloplaine 3-28; Thornton 3-22; Moser 3-7; Kruczek 1-(-3). PASSING: Hou. - Pastorini 26-12-5, 96, Pit. -

Bradshaw 19-11-2, 200, 2 TD; Kruczek 0-0-0, 0.

RECEIVING: Hou. - Caster 5-44; Wilson 5-33; Coleman 1-15: Campbell 1-4. Pit. - Swann 4-98. 1 TD; Grossman 2-43; Bleier 4-42; Stallworth 1-17 1 TD

1979 AFC Divisional Playoff

Pittsburgh 34, Miami 14 **December 30, 1979** (50,214)

PITTSBURGH — The Steelers were flawless in the first quarter, controlling the football for more than 13 minutes and scoring touchdowns the first three times they had the ball en route to a 34-14 victory. Miami was able to run just seven plays for a net of two yards.

Pittsburgh converted four of four third-down plays in the opening period and was successful on 11-of-14 the entire game. In directing the three early drives. Terry Bradshaw completed 7-of-9 passes.

With a big cushion, the defense never gave Miami a chance, stopping the Dolphins without a score twice in the second guarter when they had first downs inside the Pittsburgh 10-yard line. Dennis Winston's interception ended one drive and a great goal-line stand

At halftime the Steelers held a 229-35 edge in yardage and a 15-4 margin in first downs. For the game, the Dolphins, a ball-control team, rushed for 25 yards on 22 carries with 21 of those yards coming in the final quarter.

It was the fourth straight postseason game in which the Steelers had scored over 30 points. Bradshaw set a personal postseason record with 21 completions, and Franco Harris was the leading rusher for the 12th time in 15 postseason games increasing his all-time lead total to 1,357 yards and scored his 15th touchdown, another postseason record. The victory was the Steelers' 15th straight at home and sixth postseason win in a row at Three Rivers Stadium.

GAME SUMMARY

Dolphins		0	0	7	7	14
STEEL	ERS	20	0	7	7	34
TEAM	Q	PLAY			DRIVE	SCORE
PIT	1	Thornton 1 run (Bahr k	ick)		13-62, 6:53	7-0
PIT	1	Stallworth 17 pass from	n Bradshaw (I	kick blocked)	9-62, 1:55	13-0
PIT	1	Swann 20 pass from B	radshaw (Bah	nr kick)	6-56, 2:28	20-0
MIA	3	Harris 7 pass from Grie	ese (Von Scha	amann kick)	2-11, 0:49	20-7
PIT	3	Bleier 1 run (Bahr kick))		12-69, 3:53	27-7
PIT	4	Harris 5 run (Bahr kick)			9-43, 5:08	34-7
MIA	4	Csonka 1 run (Von Sch	namann kick)		13-76, 5:48	34-14

TEAM STATISTICS

Dolphins Steelers First Downs 16 (2-11-3) 27 (14-12-1) Third Downs 7-19 (36%) 11-14 (78%) Total Net Yards 379 Plays-Avg. 65-3.8 72-5.3 Rushing Yards 25 159 Att.-Avg. 65-3.8 72-5.3 Passing Yards 224 220 Pass -Att -Comp 40-22-2 31-21-0 Punts-Ava. 4-36.3 2-29.5 Fumbles-Lost 0-0 Penalties-Yds 4-35

INDIVIDUAL STATISTICS

RUSHING: Mia. - Csonka 10-20. 1 TD: Williams 8-1; Davis 2-12; Griese 1-1; Roberts 1-(-9). Pit. -Harris 21-83. 1 TD: Thornton 12-52. 1 TD: Bleier 4-13. 1 TD: Hawthorne 2-15: Anderson 1-(-4) PASSING: Mia. - Griese 26-14-1, 118, 1 TD:

Strock 14-8-1, 125, Pit. - Bradshaw 31-21-0

RECEIVING: Mia. - Williams 6-26; Moore 5-93; Harris 3-61. 1 TD: Nathan 3-27: Davis 2-24: Hardy 2-12. Pit. - Stallworth 6-86, 1 TD; Smith 4-41; Harris 5-32; Swann 3-37, 1 TD; Thornton 3-34.

1979 AFC Championship Pittsburgh 27, Houston 13

January 6, 1980 (50,475)

PITTSBURGH — The Steelers won their fourth AFC Championship in six years in a hard-fought, physical game over the Houston Oilers that was much closer than the 27-13 final score indicates, typifying the rivalry that exists between the AFC Central rivals.

Even though the statistics favored the Steelers, their last touchdown came in the final minute and the final score was their largest margin of the game.

Terry Bradshaw continued his spectacular postseason play, converting 13-of-19 third-down opportunities, and the defense did not allow a touchdown, holding the Oilers to just 24 yards rushing and Earl Campbell to 15 yards on 17 attempts.

Houston jumped in front when Vernon Perry stopped a promising drive with an interception which he returned 75 yards for a score. The teams traded field goals on back-to-back possessions.

Bradshaw guided his team to touchdowns on their next two chances which gave the Steelers a lead they never surrendered although it was seriously threatened late in the third quarter when the officials ruled Mike Renfro did not have possession on what appeared to be a tying touchdown pass. The Oilers settled for a field goal which the Steelers soon matched.

A fumble led to Pittsburgh's last score.

Bradshaw's two touchdown passes gave him a postseason career total of 26, an NFL record, increasing his yardage record to 3,199. Franco Harris was the leading rusher for the 13th time in 16 postseason games and increased his rushing yardage to 1,442, another NFL mark. The win was the Steelers 16th straight at home and seventh playoff win in a row at Three Rivers Stadium.

GAME SUMMARY

Oilers STEELERS		7 3	3 14	0 0	3 10	13 27
Q	PLAY				DRIVE	SCORE
1	Perry 75 interception	n return (Fritsch kick)		_	0-7
1	Bahr 21 FG				7-36, 3:06	3-7
2	Fritsch 27 FG				8-72, 4:33	3-10
2	Cunningham 16 pas	s from B	radshaw (Bahr k	(ick)	10-67, 4:31	10-10
2	Stallworth 20 pass f	rom Brad	lshaw (Bahr kick	()	6-49, 3:22	17-10
4	Fritsch 23 FG				12-81, 6:42	17-13
4	Bahr 39 FG				11-55, 4:55	20-13
4	Bleier 4 run (Bahr ki	ck)			9-45, 4:52	27-13
	Q 1 1 2 2 2 4 4	PLAY Perry 75 interception Bahr 21 FG Fritsch 27 FG Cunningham 16 pas Stallworth 20 pass f Fritsch 23 FG Bahr 39 FG	Q PLAY 1 Perry 75 interception return (1 Bahr 21 FG 2 Fritsch 27 FG 2 Cunningham 16 pass from B 2 Stallworth 20 pass from Brace 4 Fritsch 23 FG 4 Bahr 39 FG	Q PLAY 1 Perry 75 interception return (Fritsch kick) 1 Bahr 21 FG 2 Fritsch 27 FG 2 Cunningham 16 pass from Bradshaw (Bahr kick) 2 Stallworth 20 pass from Bradshaw (Bahr kick) 4 Fritsch 23 FG 4 Bahr 39 FG	Q PLAY 1 Perry 75 interception return (Fritsch kick) 1 Bahr 21 FG 2 Fritsch 27 FG 2 Cunningham 16 pass from Bradshaw (Bahr kick) 2 Stallworth 20 pass from Bradshaw (Bahr kick) 4 Fritsch 23 FG 4 Bahr 39 FG	Q PLAY DRIVE 1 Perry 75 interception return (Fritsch kick) — 1 Bahr 21 FG 7-36, 3:06 2 Fritsch 27 FG 8-72, 4:33 2 Cunningham 16 pass from Bradshaw (Bahr kick) 10-67, 4:31 2 Stallworth 20 pass from Bradshaw (Bahr kick) 6-49, 3:22 4 Fritsch 23 FG 12-81, 6:42 4 Bahr 39 FG 11-55, 4:55

TEAM STATISTICS

	Oilers	Steelers
irst Downs	11 (2-7-2)	22 (9-13-0)
hird Downs	3-11 (27%)	13-19 (68%)
otal Net Yards	227	358
lays-Avg.	52-4.4	69-5.2
Rushing Yards	24	161
ttAvg.	22-1.1	36-4.5
assing Yards	203	197
assAttComp	. 29-20-1	30-18-1
unts-Avg.	4-30	3-51
umbles-Lost	4-2	1-1
enalties-Yds.	2-10	5-34

INDIVIDUAL STATISTICS

RUSHING: Hou. - Campbell 17-15; Wilson 4-9; Caster 1-0. Pit. - Harris 21-85; Bleier 13-52, 1 TD; Bradshaw 1-25; Thornton 1-(-1).

PASSING: Hou. - Pastorini 28-19-1, 203, 1 TD; Nielsen 1-1-0, 9. **Pit.** - Bradshaw 30-18-1, 219, 2 TD.

RECEIVING: Hou. - Wilson 7-60; Carpenter 5-23; Renfro 3-52; Coleman 2-46; Merkens 1-12; Campbell 1-11; Barber 1-8. Pit. - Harris 6-50, Swann 4-64; Stallworth 3-52, 1 TD; Bleier 3-39; Cunningham 2-14, 1 TD.

1982 AFC Tournament San Diego 31, Pittsburgh 28 January 9, 1983

PITTSBURGH — The Steelers ended their 50th season with one of their most bitter losses ever, a 31-28 defeat to the San Diego Chargers.

(53,546)

Dan Fouts threw two short touchdown passes to Kellen Winslow in the final nine minutes after the Steelers had taken an 11-point lead early in the fourth quarter.

Terry Bradshaw played one of the greatest games of his career, completing 25 of his first 28 passes, including 15 in a row, but threw two interceptions, which knocked the Steelers out of the playoffs.

The initial interception came on a first down play from the San Diego 29-yard line on the first play after the two-minute warning in the second quarter with the Steelers leading, 14-10. Bruce Laird returned the interception 35 yards and the Chargers drove 64 yards to take their first lead, 17-14.

The last and most costly interception came with 11 minutes to play and the Steelers holding a 28-17 margin. This one was returned by Jeff Allen to the Pittsburgh 29-yard line from where the Chargers scored on five plays plus an important holding penalty which nullified a Mel Blount interception.

After two Steelers first downs on the next series, John Goodson's 20-yard punt gave San Diego decent field position and they capitalized on the winning score.

The game started on a bizarre note when rookie Guy Ruff recovered James Brooks' fumble off the opening kickoff in the end zone to set an NFL record for the quickest score at the start of the game.

GAME SUMMARY

Chargers STEELERS				3 14	14 0	0 7	14 7	31 28	
	TEAM	Q	PLAY				DRIVE	SCORE	
	PIT	1	Ruff recovered Bro	oks fumb	le in end zone (A	nderson kid	ck) —	7-0	
	SD	1	Benirschke 25 FG				11-91, 4:21	7-3	
	PIT	1	Bradshaw 1 run (A	nderson k	kick)		9-71, 5:06	14-3	
	SD	2	Brooks 18 run (Ber	nirschke k	tick)		11-80, 4:53	14-10	
	SD	2	Sievers 10 pass fro	m Fouts	(Benirschke kick)	1	7-64, 1:18	14-17	
	PIT	3	Cunningham 2 pas	s from Br	adshaw (Anderso	on kick)	8-74, 4:40	21-17	
	PIT	4	Stallworth 9 pass fr	rom Brads	shaw (Anderson	kick)	10-86, 6:37	28-17	
	SD	4	Winslow 8 pass fro	m Fouts ((Benirschke kick)		5-29, 2:19	28-24	
	SD	4	Winslow 2 pass fro	m Fouts ((Benirschke kick)		8-64, 2:59	28-31	

TEAM STATISTICS

	Chargers	Steelers
First Downs	29 (6-19-4)	26 (6-19-1)
Third Downs	9-14 (64%)	6-12 (50%)
Total Net Yards	479	422
Plays-Avg.	71-6.7	62-6.8
Rushing Yards	146	97
AttAvg.	29-5.0	23-4.2
Passing Yards	333	325
PassAttComp	. 42-21-0	39-28-2
Punts-Avg.	1-48	2-32.5
Fumbles-Lost	3-2	1-0
Penalties-Yds.	6-51	6-54

INDIVIDUAL STATISTICS

RUSHING: S.D. - Muncie 25-126; Brooks 3-20, 1 TD; Cappelletti 1-0. Pit. - Harris 10-35; Pollard 9-47; Hawthorne 2-3; Bradshaw 2-12, 1 TD.

PASSING: S.D. - Fouts 42-27-0, 333, 3 TD. **Pit**. - Bradshaw 39-28-2, 325, 2 TD.

RECEIVING: S.D. - Chandler 9-124; Winslow 7-102, 2 TD; Joiner 5-68; Sievers 2-17, 1 TD; Muncie 1-12; Fitzkee 1-8; Brooks 1-4; Cappelletti 1-(-2). Pit. - Harris 11-71; Stallworth 8-116, 1 TD; Cunningham 5-55, 1 TD; Pollard 2-29; Smith 1-40; Swann 1-14.

Pittsburgh Steelers Playoff Summaries

1983 AFC Divisional Playoff

Los Angeles 38, Pittsburgh 10 January 1, 1984 (90,334)

LOS ANGELES — For the second straight year, the Steelers were eliminated in the first round of the playoffs, losing 38-10, to the Los Angeles Raiders. The defeat was their fifth in the last six games and their sixth straight to the Raiders.

After taking the lead on an impressive 78-yard drive, which produced three first downs, the Pittsburgh offense struggled for the balance of the game.

On their first scoring series, the Steelers elected to kick a field goal rather than try for a touchdown inches from the Raider goal line. The march was highlighted by a spectacular 44-yard reception by Wayne Capers. The Raiders took the lead the next time the Steelers had the ball when Lester Hayes stepped in front of a Cliff Stoudt to Calvin Sweeney sideline pass. Los Angeles scored on its next possession and added a field goal with six seconds remaining in the first half.

The Raiders scored the first three times they had the ball in the second half with drives of 72, 58, and 65 yards, while the Steelers settled for a 58-yard scoring pass from Stoudt to John Stallworth.

It was a record-tying 10th touchdown reception for Stallworth and the eighth straight playoff game in which he had scored to extend his own NFL mark.

The attendance of 90,334 was the largest postseason crowd in NFL history other than a Super Bowl and the second largest to ever see the Steelers play.

GAME SUMMARY

Raiders		S	7	10	21	0	38	
	TEAM	Q	PLAY			DRIVE	SCORE	
	PIT	1	Anderson 17 FG			8-78, 3:29	3-0	
	LA	1	Hayes 18 interception re	eturn (Bahr	kick)	_	3-7	
	LA	2	Allen 4 run (Bahr kick)			9-80, 4:23	3-14	
	LA	2	Bahr 45 FG			7-43, 0:57	3-17	
	LA	3	King 9 run (Bahr kick)			9-72, 4:55	3-24	
	LA	3	Allen 49 run (Bahr kick)			2-58, 0:48	3-31	
	PIT	3	Stallworth 58 pass from	Stoudt (And	derson kick)	4-75, 1:19	10-31	
	LA	3	Hawkins 2 run (Bahr kid	k)		10-65, 4:41	10-38	

TEAM STATISTICS

STEELERS

First Downs	17 (9-8-0	24 (13-9-2)
Third Downs	4-14 (29%)	5-13 (38%)
Total Net Yards	331	413
Plays-Avg.	64-5.2	68-6.1
Rushing Yards	162	188
AttAvg.	32-5.1	33-5.7
Passing Yards	169	225
PassAttComp	. 27-13-1	34-21-0
Punts-Avg.	8-40.9	6-41.3
Fumbles-Lost	2-1	2-0
Penalties-Yds.	4-30	2-15

INDIVIDUAL STATISTICS

0

10

Raiders (13-9-2) RUSHING: Pit. - Stoudt 9-50; Pollard 9-37; Abercrombie 6-36; F. Harris 6-33; Odom 1-4; T. Harris 1-2. L.A. - Allen 13-121, 2 TD; Hawkins 10-25, 1 TD; King 6-20, 1 TD; Plunkett 2-23; Guy 1-2; Wilson 1-(-3).

PASSING: Pit. - Stoudt 20-10-1, 187, 1 TD; Malone 7-3-0, 22. L.A. - Plunkett 34-21-0, 232.

RECEIVING: Pit. - F. Harris 4-31; Capers 2-54; Cunningham 2-32; Sweeney 2-24; Stallworth 1-58, 1 TD; Odom 1-6; Abercrombie 1-4. L.A.

Cunningnam 2-32; Sweeney 2-24; Stallworth 1-58, 1 TD; Odom 1-6; Abercrombie 1-4. **L.A.** - Christensen 7-88; Branch 6-76; Allen 5-38; Barnwell 3-30.

1984 AFC Divisional Playoff

Pittsburgh 24, Denver 17 December 30, 1984 (74,981)

DENVER — The Steelers overcame a near-disastrous start, a blocked punt and three missed field goals to earn their first postseason win since Super Bowl XIV, a 24-17 victory over Denver.

Eric Williams' interception and 28-yard return to the two-yard line with three and a half minutes to go set up the winning touchdown, scored on a gutty two-yard plunge by Frank Pollard. Twice the Steelers came back from seven point deficits and their three scoring drives prior to the final TD averaged almost 70 yards while the Broncos, meanwhile, never traveled more than 46 yards for their 17 points.

The game opened with Mark Malone losing two fumbles in Pittsburgh's first two possessions. However, Malone rebounded from his early miscues to complete six-of-eight passes on the Steelers' two scoring drives that gave them a halftime lead, 10-7.

A blocked punt on Pittsburgh's first second half possession gave Denver the ball on the four-yard line but for the second time inside their own 10, the Steeler defense stiffened and the Broncos had to settle for a field goal. The next time the Broncos had the ball they broke the 10-10 tie with their most impressive offensive series of the game with the touchdown coming on a John Elway bullet to Steve Watson, the Denver offensive hero with 11 receptions. After a 10-yard touchdown reception by Louis Lipps on which he broke several tackles, the Broncos managed only two first downs the rest of the game.

Two plays after a Gary Anderson missed field goal attempt, Williams turned the game around again with his big interception. Pollard with 99 yards and Abercrombie with 75 had postseason career highs rushing while Gary Dunn had his first career interception in the second quarter to end a Denver threat on the four-yard line.

GAME SUMMARY

STEELERS Broncos		0 10 7 7 0 10	7 0	24 17
TEAM	Q	PLAY	DRIVE	SCORE
DEN	1	Wright 9 pass from Elway (Karlis kick)	5-22, 8:30	0-7
PIT	2	Anderson 28 FG	12-62, 0:04	3-7
PIT	2	Pollard 1 run (Anderson kick)	8-78, 13:46	10-7
DEN	3	Karlis 21 FG	4-0, 2:50	10-10
DEN 3 V		Watson 20 pass from Elway (Karlis kick)	6-46, 7:45	10-17
PIT 3 Lipps 10 pa		Lipps 10 pass from Malone (Anderson kick)	7-66, 11:41	17-17
PIT	4	Pollard 2 run (Anderson kick)	3-2, 13:01	17-24

TEAM STATISTICS

Broncos Steelers First Downs 15 (4-11-0) 25 (12-13-0) Third Downs 4-13 (31%) 5-13 (39%) Total Net Yards 381 250 Plays-Avg. 64-3.9 70-5.4 Rushing Yards 51 169 22-2.3 Att.-Avg. 40-4.2 Passing Yards 212 28-17-0 Pass -Att -Comp 38-20-2 Punts-Avg. 4-42.3 3-28.3 Fumbles-Lost 2-0 1-5 Penalties-Yds.

INDIVIDUAL STATISTICS

RUSHING: Pit. - Pollard 16-99, 2 TD; Abercrombie 17-75; Veals 1-1; Lipps 1-0; Malone 5-(-6). Den. - Winder 15-37; Elway 4-16; Willhite 1-1; Parros 1-0; Watson 1-(-3).

PASSING: Pit. – Malone 28-17-0, 224 1 TD. **Den.** – Elway 37-19-2, 184 2 TD; Willhite 1-1-0, 52.

RECEIVING: Pit. – Lipps 5-86, 1 TD; Pollard 4-48; Stallworth 3-38; Abercrombie 3-18; Cunningham 1-19; Thompson 1-15. Den. – Watson 11-177, 1 TD; Winder 4-22; Wright 2-16, 1 TD; Willhite 2-12; Alexander 1-9.

1984 AFC Championship

Miami 45, Pittsburgh 28 January 6, 1985 (76,029)

MIAMI — Dan Marino set AFC Championship game records with 421 yards passing and four touchdowns to lead the Dolphins to a 45-28 victory over Pittsburgh.

Eleven of Marino's 21 completions were for 20 yards or more and three were at least 40 yards, as the Steelers secondary could not contain the ultra-quick Dolphin receivers and three of their touchdown drives took less than two minutes to complete.

The Steelers controlled the ball on the ground most of the first half but after they had taken a 14-10 lead on John Stallworth's NFL record 11th touchdown reception in postseason, the Dolphins scored two touchdowns in the last 2:52 of the half and added another one on their first possession of the second half.

Following the scoring barrage, the Steelers were forced to open up their offense and stray away from their ball-control game which was very effective in the first 30 minutes and had accounted for 123 yards rushing and a four-minute edge in possession time. If there was a turning point, it came with a minute and a half left in the first half and Miami holding a 17-14 lead when Mark Malone suffered his third interception which the Dolphins quickly converted into a touchdown and a 10-point margin.

From the end of the first half to their first series of the fourth guarter, the Dolphins scored on five straight possessions. The 1,024 total yards by both teams was an AFC title game record as was the 50 first downs. Stallworth added to his touchdown reception mark with a tumbling third-quarter touchdown reception that brought the Steelers to within 10 points. Marino answered with 80 and 66-vard drives to put the game out of reach. Malone had career-highs with 20 completions and 312 yards passing.

GAME SUMMARY

	SIEEL	_Er	(3	1	1	1	1	20
Dolphins 7 17 14						7	45	
	TEAM	Q	PLAY				DRIVE	SCORE
	MIA	1	Clayton 40 pass from	n Marin	o (von Schamar	nn kick)	4-67, 7:15	0-7
	PIT	1	Erenberg 7 run (And	lerson k	tick)		7-66, 11:30	7-7
	MIA	2	von Schamann 26 F	von Schamann 26 FG				7-10
	PIT	2 Stallworth 65 pass from Malone (Anderson kick)				3-71, 12:08	14-10	
	MIA	2	Duper 41 pass from	Marino	(von Schamann	kick)	5-77, 13:30	14-17
	MIA	2	Nathan 2 run (von S	chamar	nn kick)		5-35, 14:24	14-24
	MIA	3	Duper 36 pass from	Marino	(von Schamann	ı kick)	4-78, 1:48	14-31
	PIT	3	Stallworth 19 pass fr	om Mal	lone (Anderson	kick)	9-72, 7:05	21-31
	MIA	3	Bennett 1 run (von S	Schama	nn kick)		10-80, 13:20	21-38
	MIA	4	Moore 6 pass from I	Marino (von Schamann	kick)	9-66, 3:55	21-45
	PIT	4	Capers 29 pass fron	n Malon	e (Anderson kic	k)	5-84, 14:35	28-45

TEAM STATISTICS

STEEL EDS

ILAMOTATION						
	Dophins	Steelers				
First Downs	28 (10-18-0)	22 (8-14-0)				
Third Downs	4-11 (36%)	6-11 (54%)				
Total Net Yards	569	455				
Plays-Avg.	71-8.0	68-6.7				
Rushing Yards	134	143				
AttAvg.	38-3.5	32-4.5				
Passing Yards	435	312				
PassAttCom	p. 33-22-1	36-20-3				
Punts-Avg.	2-42.5	3-43.7				
Fumbles-Lost	1-1	2-1				
Penalties-Yds	3-25	3_30				

INDIVIDUAL STATISTICS

IEA	IVISIAII	31103	INDIVIDUAL STATISTICS
	Dophins	Steelers	RUSHING: Pit Abercrombie 15-68; Pollare
t Downs	28 (10-18-0)	22 (8-14-0)	11-48; Erenberg 6-27, 1 TD. Mia Nathan 19-64
rd Downs	4-11 (36%)	6-11 (54%)	1 TD; Bennett 8-33, 1 TD; Johnson 10-39; Stroc
al Net Yards	569	455	1-(-2).
ys-Avg.	71-8.0	68-6.7	
shing Yards	134	143	PASSING: Pit. Malone 36-20-3, 312, 3 TD. Mia
-Avg.	38-3.5	32-4.5	- Marino 32-21-1, 421, 4 TD; Nathan 1-1-0, 9.
ssing Yards	435	312	
sAttCom	p. 33-22-1	36-20-3	RECEIVING: PitStallworth 4-111, 2 TD
nts-Avg.	2-42.5	3-43.7	Erenberg 5-59; Lipps 3-45; Sweeney 3-42; Pollard
الممأ مماطم	1 1	0.4	

INDIVIDUAL CIATIONIC
RUSHING: Pit Abercrombie 15-68; Pollard 11-48; Erenberg 6-27, 1 TD. Mia Nathan 19-64, 1 TD; Bennett 8-33, 1 TD; Johnson 10-39; Strock 1-(-2).
PASSING: Pit. Malone 36-20-3, 312, 3 TD. Mia.

orth 4-111, 2 TD: veeney 3-42; Pollard 3-13; Capers 1-29; Abercrombie 1-13. Mia. -Nathan 8-114; Duper 5-148, 2 TD; Clayton 4-95 1 TD; Moore 2-34, 1 TD; Hardy 2-16; Rose 1-28.

1989 AFC Wild Card Game

Pittsburgh 26, Houston 23 (OT) **December 31, 1989** (58,306)

HOUSTON — Houston attempted and missed a 55-yard field goal on their first possession and had a punt blocked by linebacker Jerry Olsavsky on their second to set up running back Tim Worley's nine-vard touchdown run which came on a fourth-and-one situation to set the tone for a 26-23 overtime win.

Both teams then added three field goals each before the Oilers staged a fourth-quarter comeback.

Quarterback Warren Moon hit wide receiver Ernest Givins with touchdown passes of 19 and nine yards to put Houston ahead 23-16 with 6:02 left in the game. The Steelers then marched 82 yards on 11 plays, including a 22-yard reverse by wide receiver Dwight Stone, to tie the score at 23-23 with 46 seconds remaining.

In overtime, Pittsburgh got the ball first but was forced to punt after three plays, giving Houston possession at their own 45-yard line. On the Oilers' first play, running back Lorenzo White ran left and fumbled when hit by cornerback Rod Woodson, who recovered the ball at the Houston 46. Five plays later, Gary Anderson booted a 50-yard field goal to end the game at 3:26 of overtime.

Anderson's field goal broke two Steelers postseason records, for most in a game (four) and longest. Running back Merril Hoge became the second Steelers running back to rush for 100 yards in a postseason game, while the Oilers' Givins finished with 11 receptions for 136 yards and two touchdowns.

GAME SUMMARY

3

10

14

TEAM	Q	PLAY	DRIVE	SCORE
PIT	1	Worley 9 run (Anderson kick)	5-32, 12:07	7-0
HOU	2	Zendejas 26 FG	18-87, 5:53	7-3
HOU	2	Zendejas 35 FG	5-24, 8:50	7-6
PIT	2	Anderson 25 FG	8-78, 13:03	10-6
HOU	3	Zendejas 26 FG	4-6, 3:30	10-9
PIT	3	Anderson 30 FG	7-30, 11:55	13-9
PIT	4	Anderson 48 FG	9-33, 0:30	16-9
HOU	4	Givins 18 pass from Moon (Zendejas kick)	10-80, 5:46	16-16
HOU	4	Givins 9 pass from Moon (Zendejas kick)	5-38, 8:58	16-23
PIT	4	Hoge 1 run (Anderson kick)	11-82, 14:14	23-23
PIT	5	Anderson 50 FG	5-14, 3:26	26-23

TEAM STATISTICS

STEELERS

Oilers

	Steelers	Oile
First Downs	17 (8-9-0)	22 (2-18-
Third Downs	3-14 (21%)	8-18 (44%
Total Net Yards	289	38
Plays-Avg.	64-4.5	73-5
Rushing Yards	177	6
AttAvg.	30-5.9	25-2
Passing Yards	112	31
PassAttComp	. 33-15-0	48-29
Punts-Avg.	6-25.3	4-33
-umbles-Lost	1-1	3
Penalties-Yds.	5-40	8-4

INDIVIDUAL STATISTICS

26

23

RUSHING: Pit. - Hoge 17-100, 1 TD; Worley 11-54, 1 TD; Stone 1-22; Brister 1-1. Hou. Pinkett 8-26; White 7-13; Rozier 5-12; Moon 3-12; Highsmith 2-2.

PASSING: Pit. - Brister 33-15-0 127. Hou. -Moon 48-29-0 315 2 TD

RECEIVING: Pit. - Worley 4-23; Mularkey 3-40: Hoge 3-26: Lipps 3-24: HIII 1-7: Stock 1-7. Hou. - Givins 11-136 2 TD: Hill 6-98: Pinkett 3-24; Highsmith 3-21; Jeffires 3-16; Duncan 2-15: Rozier 1-5

Pittsburgh Steelers Playoff Summaries

1989 Divisional Playoff Denver 24, Pittsburgh 23 January 7, 1990 (75,868)

DENVER — The Steelers dominated Denver throughout the game before falling behind by one point with 2:27 remaining, and suffered a 24-23 loss. A fumbled snap from shotgun formation on third down led to the defeat and eliminated them from advancing to the AFC Championship game.

The Steelers produced a season-high 404 offensive vards including 180 total yards by running back Merril Hoge, but Denver marched 71 yards in nine plays on a fourth-quarter drive for the winning touchdown.

The Steelers had a lead throughout the game, opening with the first of Gary Anderson's three field goals. In the second quarter, Hoge swept left end untouched for a seven-yard touchdown run that extended the Steelers' lead to 10-0 and capped a 93-yard drive that began with a 45-yard run by Hoge.

The Broncos responded with a 12-play, 75-yard drive with running back Melvin Bratton scoring the first of his two one-yard touchdown

Wide receiver Louis Lipps gave Pittsburgh a 10-point lead again with a nine-yard touchdown catch from Bubby Brister, but the Broncos tied the score at 17-17 on wide receiver Vance Johnson's 37-yard reception. Anderson's 35- and 32-yard field goals extended the Steelers' lead to six before Bratton's touchdown and the PAT put Denver ahead, 24-23.

Hoge became the first Steelers player to have consecutive 100vard rushing games in postseason as he ran 10 times for 100 yards in the first half. Anderson set a team record with his seventh consecutive field goal in postseason, while Brister's 65.5 percent completion rate (19 of 29) was the fourth highest in team history for a game.

GAME SUMMARY

STEELERS			* .	-	3	3	23	
	Bronco	os	0 1	0	7	7	24	
	TEAM	Q	PLAY			DRIVE	SCORE	
	PIT	1	Anderson 32 FG			13-65	3-0	
	PIT	2	Hoge 7 run (Anderson kick)			5-93	10-0	
	DEN	2	Bratton 1 run (Treadwell kick)			12-75	10-7	
	PIT	2	Lipps 9 pass from Brister (Anderson kick)			12-77	17-7	
	DEN	2	Treadwell 43 FG			3-41	17-10	
	DEN	3	Johnson 37 pass from Elway	/ (Treadwell ki	ck)	1-37	17-17	
	PIT	3	Anderson 35 FG			10-62	20-17	
	PIT	4	Anderson 32 FG			10-34	23-17	
	DEN	4	Bratton 1 run (Treadwell kick	()		9-71	23-24	

TEAM STATISTICS

	Ottobiois	Di onico.
First Downs	19 (7-12-0)	19 (8-9-2
Third Downs	9-15 (60%)	6-10 (60%
Total Net Yards	404	364
Plays-Avg.	61-6.6	52-7.0
Rushing Yards	175	138
AttAvg.	32-5.5	31-4.
Passing Yards	229	226
PassAttComp	. 29-19-0	20-12-1
Punts-Avg.	2-43.0	4-37.
Fumbles-Lost	2-2	1-0
Penalties-Yds.	8-50	2-19

INDIVIDUAL STATISTICS

RUSHING: Pit. - Hoge 16-120, 1 TD; Worley 13-50; Brister 2-4; Lipps 1-1. Den. - Humphrey 18-85; Elway 7-44; Sewell 1-6; Bratton 4-3, 2 TD; Winder 1-0 PASSING: Pit. - Brister 29-19-0 229. 1 TD. Den. - Elway 20-12-1 239, 1 TD. RECEIVING: Pit. - Hoge 8-60; Lipps 3-29, 1 TD;

Stone 3-18. Mularkey 2-36: Worley 1-33: Stock 1-30; Thompson 1-23. Den. - Jackson 5-111; Johnson 3-85, 1 TD; Young 2-22; Nattiel 1-15; Humphrey 1-6.

1992 AFC Divisional Playoff Buffalo 24, Pittsburgh 3 January 9, 1993

(60,407)

PITTSBURGH — Ten years to the day since their last home playoff game, the Steelers fell victim to turnovers and a tough Buffalo defense in front of a then-Three Rivers Stadium-record crowd of 60.407, for a 24-3 loss.

Gary Anderson's 38-yard field goal on their first drive was the extent of Pittsburgh's scoring as Neil O'Donnell threw two interceptions, fumbled once and was sacked seven times in his first action since December 6.

The Bills' first touchdown came on a one-yard pass from Frank Reich to offensive lineman Mitch Frerotte while the Steelers lost two interceptions and a fumble in the first half to fall behind 7-3. Buffalo scored on their first three possessions of the second half while the Steelers punted twice, failed to convert a fourth-down attempt and gave the ball up on downs following an aborted field goal try on their four second-half drives.

A turning point in the game came in the middle of the third quarter when left cornerback Richard Shelton stepped in front of Don Beebe but was unable to make the interception with an open field in front of him. James Lofton caught a 17-yard scoring pass on the next play to give the Bills a 14-3 lead.

The Steelers got inside the Buffalo 20 only twice and got a field goal, but Buffalo capitalized with three touchdowns on three trips inside the Pittsburgh 20.

Thurman Thomas was held to 54 yards rushing although Kenneth Davis gained 104 yards on 10 carries. Barry Foster countered with 104 vards on 20 carries in his first postseason game.

GAME SUMMARY

Bills STEELERS		0 7 3 0		7 0	10 0	24 3	
TEAM	Q	PLAY			DRIVE	SCORE	
PIT	1	Anderson 38 FG			9-33, 4:32	3-0	
BUF	2	Frerotte 1 pass from F	Reich (Christie	kick)	9-59, 4:31	3-7	
BUF	3	Lofton 17 pass from R	teich (Christie	kick)	13-80, 6:44	3-14	
BUF	4	Christie 43 FG (Christ	ie kick)		10-44, 5:49	3-17	
BUF	4	Gardner 1 run (Christi	e kick)		8-86, 5:20	3-24	

TEAM STATISTICS

Steelers 18 (7-10-1) First Downs 19 (7-11-1) Third Downs 8-14 (57%) 6-12 (50%) Total Net Yards 325 24Ó 63-3.8 Plays-Avg. 63-5.2 Rushing Yards 129 Att.-Avg. 39-4.3 27-4.8 Passing Yards Pass.-Att.-Comp. 23-16-0 29-15-2 Punts-Avg. 4-423 3-37.3 Fumbles-Lost 0-0 4-33 2-23 Penalties-Yds.

INDIVIDUAL STATISTICS

RUSHING: Pit. - Foster 20-104; O'Donnell 4-26: Thompson1-3: Stone 1(-4): Royals 1-0. **Buf.** – Thomas 19-54; Gardner 7-22, 1 TD; Davis 10-104; Reed 1-(-8); Reich 2-(-3).

PASSING: Pit. - O'Donnell 29-15-2, 163. Buf. - Reich 23-16-0, 160, 2 TD.

RECEIVING: Pit. - Mills 8-93: Davenport 3-54: Stone 1-9; Foster 3-7. Buf. - Metzelaars 2-11; Beebe 6-72; Thomas 3-25; Frerotte1-1, 1 TD; Lofton 2-29 1 TD; McKeller 2-22.

1993 Wild Card Game

Kansas City 27, Pittsburgh 24 (OT) January 8, 1994 (74,515)

KANSAS CITY — The Steelers never trailed until Nick Lowery's 32-yard field goal 11:03 into overtime clinched the 27-24 Kansas

Scoring on their first drive. Pittsburgh held a 10-point lead at halftime before the Chiefs came back with 17 second-half points. tying the Steelers at 17-17 in the fourth quarter and at 24-24 with 1:43 left in the game.

The final tying touchdown was set up on a blocked punt by the Chiefs' Keith Cash, which was returned 31 yards by Fred Jones to the Pittsburgh nine-yard line.

From there, on fourth-and-goal, Joe Montana found Tim Barnett in the back of the end zone with his only touchdown pass.

The Steelers were then forced to punt again, and the Chiefs drove to the Pittsburgh 25 with an opportunity to take the lead, but Lowery's 43-yard field goal try was wide right with 12 seconds remaining.

In overtime, both teams punted on their first possession before Kansas City marched 66 yards in 11 plays to the Pittsburgh 14, setting up Lowery's game-winner.

Neil O'Donnell threw three touchdown passes, one each to tight ends Adrian Cooper and Eric Green as well as wide receiver Ernie Mills, while completing 23-of-42 attempts for 286 yards. Despite throwing incomplete on his first seven passes, Montana completed 28 of 42 for 276 yards and was sacked four times, three by Gerald

The Steelers converted nine of 19 third-down plays with a good mix of runs and passes, and had a possession advantage of 32:08 to 27:52 in regulation, but the Chiefs held the ball for 8:13 in overtime and limited the Steelers to just 2:50.

GAME SUMMARY

STEEL	_ER	RS 7	10	0	7	0	24	
Chiefs	•	7	7 0 3 14				27	
TEAM	Q	PLAY				DRIVE	SCORE	
PIT	1	Cooper 10 pass fr	om O'Donnell	(Anderson I	kick)	9-66, 5:00	7-0	
KC	1	Birden 23 pass fro	Birden 23 pass from Krieg (Lowry kick)			7-75, 2:21	7-7	
PIT	2	Anderson 30 FG	Anderson 30 FG			15-63, 7:05	10-7	
PIT	2	Mills 26 from O'De	Mills 26 from O'Donnell (Anderson kick)			6-51, 0:37	17-7	
KC	3	Lowery 23 FG				11-49, 5:11	17-10	
KC	4	Allen 2 run (Lowe	ry kick)			9-80, 5:18	17-17	
PIT	4	Green 22 pass fro	m O'Donnell	(Anderson ki	ck)	9-74, 4:47	24-17	
KC	4	Barnett 7 pass fro	m Montana (L	owery kick)		4-9, 0:46	24-24	
KC	5	Lowery 32 FG				11-66, 5:59	24-27	

TEAM STATISTICS

	Steelers	Chiefs
irst Downs	21 (5-15-1)	28 (7-19-2)
hird Downs	9-19 (47%)	4-13 (31%)
otal Net Yards	369	401
lays-Avg.	80-4.6	81-5.0
ushing Yards	97	125
ttAvg.	35-2.8	33-3.8
assing Yards	272	276
assAttComp	. 42-23-0	44-29-0
unts-Avg.	7-38.3	6-44.8
umbles-Lost	1-0	0-0
enalties-Yds.	5-40	5-25

INDIVIDUAL STATISTICS

RUSHING: Pit. - Thompson 25-60: Hoge 6-27: Stone 3-11; O'Donnell 1-(-1). K.C. - Allen 21-67 1 TD; Anders 5-27; Montana4-13; McNair 2-9;

PASSING: Pit. - O'Donnell 42-23-0, 286 3 TD. K.C. - Montana 43-28-0, 276 1 TD: Krieg

RECEIVING: Pit. - Graham 7-96; Mills 4-60, 1 TD: Hoge 3-43: Stone 3-36: Thompson 3-4: Green 2-37, 1 TD; Cooper 1-10, 1 TD. K.C. -Cash 7-56; Birden 6-72, 1 TD; Allen 4-29; Anders 3-30; Barnett 3-30, TD; Davis 2-47; Hayes 2-11; Hughes 1-15; McNair 1-9.

1994 AFC Divisional Playoff

Pittsburgh 29, Cleveland 9 **January 7, 1995** (58, 185)

PITTSBURGH — Pittsburgh scored on its first three possessions on drives of 65, 53 and 74 yards en route to a 29-9 victory at Three

The Browns made it 17-3 with a 22-yard Matt Stover field goal. Pittsburgh got one more opportunity when Tim McKyer intercepted Vinny Testaverde on the Cleveland 27 yard-line and returned it to the six, with 46 seconds remaining in the half. Three plays later, Pittsburgh took a 24-3 halftime lead when Neil O'Donnell hit Yancey Thigpen for a nine-yard grab.

The Steelers added a 40-yard Anderson field goal in the third guarter and a safety by Carnell Lake in the fourth guarter.

Cleveland drove into Pittsburgh territory just three times in 12 possessions. The Steelers outgained Cleveland 424 yards to 186, 23 first downs to 10 and had 42:27 to 17:33 advantage in time of

The victory was Pittsburgh's first playoff win in five years

GAME SUMMARY

STEEL	.ER	RS	3	21	3	2	29	
TEAM	Q	PLAY				DRIVE	SCORE	
PIT	1	Anderson 29 FG				13-65, 7:20	3-0	
PIT	2	Green 2 pass from C	Donnell (Ar	nderson kick)		8-53, 4:37	10-0	
PIT	2	Williams 26 run (And	erson kick)			6-74, 3:10	17-0	
CLE	2	Stover 22 FG				6-25, 2:27	17-3	
PIT	2	Thigpen 9 pass from	O'Donnell (Anderson kick)		3-6, 0:20	24-3	
PIT	3	Anderson 40 FG				14-72, 7:52	27-3	
CLE	4	McCardell 20 pass fr	om Testaver	de (pass failed))	3-73, 0:43	27-9	
PIT	4	Testaverde sacked b	y Lake for a	safety		_	29-9	

TEAM STATISTICS

Browns

	Browns	Steelers
First Downs	10 (3-6-1)	23 (14-9-0)
Third Downs	2-11 (18%)	8-15 (53%)
Fourth Downs	1-2 (50%)	0-0 (0%)
Total Net Yards	186	424
Plays-Avg.	50-3.7	75-5.7
Rushing Yards	55	238
AttAvg.	17-3.2	51-4.7
Passing Yards	131	186
Sacked by Opp.	2-13	0-0
PassAttComp	. 31-13-2	23-16-0
Punts-Avg.	5-38	5-38.2
Penalties	2-17	4-50
-umbles-Lost	0-0	2-1
Time of Poss.	17:33	42:27

INDIVIDUAL STATISTICS

RUSHING: Cle. - Byner 9-43: Hoard 3-8: Metcalf 5-4. Pit. - Foster 24-133: Morris 22-60: Williams 2-43, 1 TD; Tomczak 3-2.

PASSING: Cle. - Testaverde 31-13-2, 144, 1 TD. Pit. - O'Donnell 23-16-0, 186, 2 TD.

RECEIVING: Cle. - Jackson 3-47; McCardell 3-47 1 TD: Metcalf 2-18: Carrier 2-8: Byner 1-14: Hoard 1-5: Kinchen 1-5. Pit. - Mills 5-117: Williams 4-20; Green 3-21, 1 TD; Hastings 2-18; Thigpen 2-10, 1 TD.

Pittsburgh Steelers Playoff Summaries

1994 AFC Championship

San Diego 17, Pittsburgh 13 January 15, 1995 (61,545)

PITTSBURGH — The Chargers used a goal-line stand in the final two minutes to deal Pittsburgh a heart-breaking 17-13 loss before a record crowd of 61.545 at Three Rivers Stadium.

Pittsburgh opened the game with a 13-play, 67-yard drive to take a 7-0 lead. Twice the Steelers advanced inside San Diego's 20-yard line but only came away with two Gary Anderson field goals.

Pittsburgh led 13-3 until midway through the third guarter when Chargers' quarterback Stan Humphries connected with Alfred Pupunu for a 43-yard score.

The Steelers, who nearly doubled San Diego's offensive output in all categories, didn't fall behind until there were less than six minutes remaining in the game. A San Diego false start penalty on Harry Swayne nullified a third-down defensive stand to give the Chargers one more chance. On third-down and in need of 14 yards, Humphries hit Tony Martin with a 43-yard score with Tim McKeyer in coverage to give the Chargers a 17-13 lead.

The Steelers began their final drive at their 17 yard-line to the Chargers' three. On fourth down and three yards, San Diego linebacker Dennis Gibson batted down the scoring strike intended for Barry Foster. San Diego controlled the clock for the game's final minute.

GAME SUMMARY

STEELERS		7 3 3	0	13
TEAM	Q	PLAY	DRIVE	SCORE
PIT	1	Williams 16 run (Anderson kick)	13-67, 7:32	7-0
SD	2	Carney 20 FG	6-77, 3:11	7-3
PIT	2	Anderson 39 FG	12-51, 3:32	10-3
PIT	3	Anderson 23 FG	9-50, 3:22	13-3
SD	3	Pupunu 43 pass from Humphries (Carney kid	ck) 5-64, 2:34	13-10
SD	4	Martin 43 pass from Humphries (Carney kick	8-80, 4:44	13-17

TEAM STATISTICS Chargers

	Chargers	Steelers
First Downs	13 (4-8-1)	22 (4-17-1)
Third Downs	3-11 (27%)	11-20 (55%)
Fourth Downs	0-0 (0%)	2-3 (67%)
Total Net Yards	226	415
Plays-Avg.	47-4.8	80-5.2
Rushing Yards	66	66
AttAvg.	24-2.8	26-2.5
Passing Yards	160	349
Sacked by Opp.	1-5	0-0
PassAttComp.	22-11-1	54-32-0
Punts-Avg.	5-38.4	5-44.4
Penalties	3-15	8-111
Fumbles-Lost	0-0	3-1
Time of Poss.	22:47	37:13

INDIVIDUAL STATISTICS

RUSHING: S.D. - Means 20-69; Humphries 4-(-3). Pit. - Foster 20-47: Williams 3-16: Morris 2-2; O'Donnell 1-1

PASSING: S.D. - Humphries 22-11-1, 165, 2 TD. Pit. - O'Donnell 54-32-0, 349, 1 TD.

RECEIVING: S.D. - Pupunu 4-76, 1 TD; Means 2-19: Jefferson 2-16: Martin 1-43. 1 TD: Mitchell 1-19; 1-(-8). Pit. - Mills 8-106; Williams 7-45, 1 TD; Hastings 5-55; Green 4-80; Thigpen 3-35; Foster 3-12; Hayes 1-16; Morris 1-0.

1995 AFC Divisional Playoff

Pittsburgh 40, Buffalo 21 January 6, 1996 (59,072)

PITTSBURGH — The Pittsburgh Steelers dealt the Buffalo Bills their worst postseason loss in non-Super Bowl play with a 40-21 defeat in Three Rivers Stadium.

Pittsburgh scored on five of their seven first-half possessions. including touchdowns by John L. Williams and Ernie Mills on their first two drives. Buffalo added a Thurman Thomas touchdown at 49 seconds before the half, but Pittsburgh closed the half with Norm Johnson's third field goal to take a 23-7 halftime lead.

It seemed the game might turn into a rout when Pittsburgh marched to the Bills' four yard-line on the first possession of the second half, but the drive ended with a Greg Evans interception.

The Steelers added a record (tied) fourth field goal by Norm Johnson in the third quarter to take a 19-point lead.

Buffalo battled back with a touchdown pass from Jim Kelly to Thurman Thomas to cut the lead to less than a touchdown with over 11 minutes remaining in the game. Pittsburgh responded with a 76-yard drive that included key third-down receptions by Yancey Thigpen for 21 yards and Andre Hastings for 17 yards. Bam Morris finished off the drive with a 13-yard touchdown run.

Interceptions by Jerry Olsavsky and Levon Kirkland ended the Bills' next two drives, the latter at the Bills' 17 yard-line. Four plays later, the Steelers added a second Bam Morris touchdown and gained a 40-21 advantage at the two-minute warning.

The 40 points scored tied a then Steelers postseason game high (40, Dec. 19, 1976 at Baltimore). The offense ran 78 plays, second most all-time postseason, and the line allowed no sacks for the 12th time in postseason history.

GAME SUMMARY

Bills STEELERS		0 7	7 16	7 3	7 14	21 40
TEAM	Q	PLAY			DRIVE	SCORE
PIT	1	Williams 1 run (Johns	on kick)		9-76, 5:31	7-0
PIT	2	Mills 10 pass from O'	Donnell (Johns	on kick)	10-58, 5:23	14-0
PIT	2	Johnson 45 FG			5-16, 1:14	17-0
PIT	2	Johnson 38 FG			4-8, 1:43	20-0
BUF	2	Thomas 1 run (Christie kick)			4-49, 0:55	20-7
PIT	2	Johnson 34 FG			5-53, 0:38	23-7
PIT	3	Johnson 39 FG			4-4, 0:56	26-7
BUF	3	Cline 2 pass from Var	n Pelt (Christie	kick)	4-42, 2:00	26-14
BUF	4	Thomas 9 pass from	Kelly (Christie	kick)	6-36, 2:46	26-21
PIT	4	Morris 13 run (Johnso	on kick)		9-76, 5:07	33-21
PIT	4	Morris 2 run (Johnson	n kick)		4-23, 1:48	40-21

TEAM STATISTICS

0-0 (0%)

62-4 0

21-4.5

94

156

2-6

5-39.8

5-25

3-1

21:56

Fourth Downs

Plays-Avg.

Att.-Avg.

Total Net Yards

Rushing Yards

Passing Yards

Sacked by Opp.

Punts-Avg.

Fumbles-Lost

Time of Poss.

Penalties

Pass.-Att.-Comp. 39-18-3

RUSHING: Buf. - Thomas 13-46. 1 TD: Tasker Bills Steelers First Downs 18 (6-11-1) 23 (8-15-15) 1-40; Holmes 4-14; Van Pelt 2-8; Mohr 1-(-14). Third Downs 3-12 (25%) 5-16 (31%) Pit. - Morris 25-106. 2 TD: Pegram 8-33: Stewart

0-0 (0%)

0-0

1-0

38:04

35-19-2

PASSING: Buf. - Kelly 29-14-3, 135, 1 TD; Van 78-5.2 147 Pelt 10-4-1, 27, 1 TD. Pit. - O'Donnell 35-19-2, 43-3.4 262. 1 TD. 262

RECEIVING: Buf. - Johnson 5-28; Cline 3-36, 1 TD: Brooks 3-28: Thomas 3-12. 1 TD: Tasker 5-32.8 2-38; Reed 2-20. **Pit**. - Mills 5-66, 1 TD; Thigpen 3-77: Hastings 3-39: Stewart 2-27: Pegram 2-21: Morris 2-7; Hayes 1-17; Williams 1-8.

INDIVIDUAL STATISTICS

1-5: Williams 4-3. 1 TD: Mills 1-3: O'Donnell 4-(-3)

1995 AFC Championship

Pittsburgh 20, Indianapolis 16 January 14, 1996 (61,062)

PITTSBURGH — The Pittsburgh Steelers exorcised the demons of the 1994 AFC Championship game with a 20-16 heart-stopper over the Indianapolis Colts to advance to the Super Bowl.

For the second straight year it was a pass on the game's final play that determined Pittsburgh's Super Bowl future. A Hail Mary pass by Colts' quarterback Jim Harbaugh to Aaron Bailey was batted away by DB Randy Fuller to send the Steelers to Arizona.

The game was reminiscent of the 1995 AFC Championship game. The Steelers had a 10-6 advantage at halftime with a five-yard touchdown pass from Neil O'Donnell to Kordell Stewart in the closing seconds of the half and a first quarter Norm Johnson field goal.

The Colts' scoring came from the foot of kicker Cary Blanchard. Indianapolis added a third field goal on their opening drive in the third quarter to pull within one point.

The Steelers countered with a second Norm Johnson field goal, but found themselves behind 16-13 after Jim Harbaugh hit Floyd Turner for a 47-yard touchdown strike with 8:46 remaining in the game.

The Steelers and the Colts traded punts as the clock slipped to 3:03 and Pittsburgh took over the ball at their own 33 yard-line. After a fourth-down reception by Andre Hastings, O'Donnell hit Ernie Mills along the right sideline for a 37-yard gain to advance to the Colts' one-yard line. Two plays later, Bam Morris punched in the go-ahead touchdown.

However, the Colts weren't ready to be corralled. Starting at his own 16-yard line, Jim Harbaugh led Indianapolis to the Pittsburgh 29-yard line before throwing the "Hail Mary" pass with just five seconds left in the game.

GAME SUMMARY

Colts STEELERS			96	3 3	3 7	3 3	7 7	16 20	
	SIEELEKS			3	,	3	,		
	TEAM	Q	PLAY				DRIVE	SCORE	
	IND	1	Blanchard 34 FG				4-7, 1:58	0-3	
	PIT	1	Johnson 31 FG				11-40, 5:53	3-3	
	IND	2	Blanchard 36 FG				17-80, 7:27	3-6	
	PIT	2	Stewart 5 pass from	O'Donnel	ll (Johnson kick))	10-61, 5:03	10-6	
	IND	3	Blanchard 37 FG				10-61, 5:03	10-9	
	PIT	3	Johnson 36 FG				7-44, 3:17	13-9	
	IND	4	Turner 47 pass from Harbaugh (Blanchard kick)			k)	4-70, 2:11	13-16	
	PIT	4	Morris 1 run (Johnso	n kick)			8-67, 1:29	20-16	

TEAM STATISTICS

	Colts	Steelers
First Downs	16 (4-12-0)	21 (6-12-3)
Third Downs	5-15 (33%)	6-14 (43%)
Fourth Downs	1-1 (100%)	1-1 (100%)
Total Net Yards	186	285
Plays-Avg.	50-3.7	66-4.3
Rushing Yards	83	80
AttAvg.	23-3.6	24-4.3
Passing Yards	245	205
Sacked by Opp.	3-22	1-0
PassAttComp	. 34-21-0	41-25-1
Punts-Avg.	4-50	4-38.8
Penalties	5-57	4-25
Fumbles-Lost	1-0	0-0
Time of Poss.	30:36	29:24

INDIVIDUAL STATISTICS

RUSHING: Ind. - Warren 15-53; Harbaugh 6-29; Crockett 1-2; Humphrey 1-(-1). Pit. - Pegram 10-46; Stewart 4-12; Morris 7-9; Williams 1-6; Mills 1-5; O'Donnell 1-2.

PASSING: Ind. - Harbaugh 33-21, 267, 1 TD; Warren 1-0-0. **Pit.** - O'Donnell 41-25-1, 205, 1 TD.

RECEIVING: Ind. - Dawkins 7-96; Warren 7-37; Turner 3-73; Crockett 2-22; Dilger 1-30; Bailey 1-9. Pit. - Thigpen 6-65; Williams 4-21; Morris 4-11; Mills 3-52; Hastings 3-21; Stewart 2-18; Holliday 1-8; Bruener 1-6; Pegram 1-3.

1996 AFC Wild Card Game

Pittsburgh 42, Indianpolis 14 December 29, 1996 (61,062)

PITTSBURGH — The Steelers overcame two first-half turnovers to score the most points in Steelers playoff history and the team's most decisive postseason win in 18 years with a 42-14 victory against Indianapolis.

The team scored the game's first 13 points and final 29 with a ground attack that ranked fourth in Steelers postseason history.

The Steelers took a 10-0 lead with Norm Johnson field goal and Kordell Stewart's one-yard touchdown scamper that was set up by a Jahine Arnold 31-yard punt return. Pittsburgh added a 50-yard Johnson field goal to start the second guarter.

Indianapolis responded with 14 unanswered points for a 14-13 halftime lead.

Pittsburgh regained the momentum on the opening drive of the second half. Starting from their own nine-yard line, the Steelers marched 91 yards in 16 plays while running 9:30 off the clock. The drive ended with a Jerome Bettis touchdown and a Stewart to John Farguhar two-point conversion.

The Steelers offense churned out 228 yards in the second half, while the defense held the Colts to 22 second-half yards and two first downs. Included in the Steelers three fourth-quarter touchdowns was Witman's 31-yard rushing touchdown which was his first NFL touchdown and second-longest postseason touchdown run in Steelers' history.

Five rushing touchdowns was a single-game postseason record. It was the fourth time in a Steeler playoff history they had a 100-yard rusher and 100-yard receiver in a game. The Steelers' 42 points was their highest point total in the postseason.

GAME SUMMARY

Colts STEELER		0 RS 10	14 3	0 8	0 21	14 42
TEAM	Q	PLAY			DRIVE	SCORE
PIT	1	Johnson 29 FG			8-51, 3:26	3-0
PIT	1	Stewart 1 run (Johnson kick)			4-31, 1:39	10-0
PIT	2	Johnson 50 FG			7-26, 2:25	13-0
IND	2	Daniels 59 interception return	(Blanchard kic	k)	-	13-7
IND	2	Bailey 9 pass from Harbaugh	(Blanchard kick	()	4-60, 1:50	13-14
PIT	3	Bettis 1 run (Stewart pass to I	Farquhar)		16-91, 9:30	21-14
PIT	4	Bettis 1 run (Johnson kick)			5-18, 2:13	28-14
PIT	4	Witman 31 run (Johnson kick)	Witman 31 run (Johnson kick)			34-14
PIT	4	Stewart 3 run (Johnson kick)		7-40, 3:14	42-14	

TEAM STATISTICS

	Coits	Steelers
irst Downs	8 (0-7-1)	24 (16-7-1
hird Downs	5-15 (33%)	6-12 (50%
ourth Downs	0-1 (0%)	0-0 (0%
otal Net Yards	146	407
lays-Avg.	52-2.8	73-5.6
ushing Yards	41	23′
ttAvg.	15-2.7	51-4.
assing Yards	105	176
acked by Opp.	4-35	0-0
ass AttComp.	33-13-1	22-14-2
unts-Avg.	8-42.4	2-41.5
enalties	6-30	3-19
umbles-Lost	1-1	2-
ime of Poss.	22:24	37:36

INDIVIDUAL STATISTICS

RUSHING: Ind. – Faulk 9-25; Groce 2-11; Harbaugh 3-6; Warren 1-(-1). Pit. – Bettis 25-102, 2 TD; Stewart 9-48, 2 TD; Witman 7-48; 1 TD; McAfee 5-21; Hastings 2-7; Mills 1-4; Lester 1-2; Tomczak 1-(-1).

PASSING: Ind. - Harbaugh 32-12-1, 134, 1 TD; Justin 1-1-0, 6. **Pit**. - Tomczak 21-13-2, 176; Stewart 1-1-0, 0.

RECEIVING: Ind. – Harrison 3-71; Stablein 3-28; Faulk 3-10; Dawkins 2-18; Baily 1-9, 1 TD; Dilger 1-4. **Pit.** – Johnson 5-109; Hastings 3-30; Botkin 2-26; Lester 2-7; Bettis 1-4; McAfee 1-0.

Pittsburgh Steelers Playoff Summaries

1996 AFC Divisional Playoff

New England 28, Pittsburgh 3 January 5, 1997 (60,188)

FOXBORO, Mass. — The Steelers playoff hopes ended on a fog enshrouded field in Foxboro and a 28-3 defeat.

It was a game of big plays from the opening drive. Unfortunately, the Patriots made them and scored on three of their first four possessions.

Quarterback Drew Bledsoe hit Terry Glenn for a 53-yard gain against Rod Woodson on New England's first play from scrimmage. One play later, Curtis Martin made the score, 7-0.

The Steelers second possession ended with their second punt. New England used a short field to gain a 14-0 lead with a Bledsoe to Keith Byars 34-yard touchdown reception.

New England added an exclamation point when Martin broke a 78-yard touchdown run to open the second quarter. Pittsburgh's struggling offense gained just 29 yards in 13 plays in three first-quarter possessions. They fared no better in the second quarter, converting just one of seven third-down plays.

Jerome Bettis, despite two pulled groin muscles, tried to carry the ground attack. The Steelers turned a Chad Brown interception into a Norm Johnson field goal, giving them their only points of the day. But two second-half interceptions, including one that led to a third Martin touchdown, kept the Steelers from making a rally.

GAME SUMMARY

Patriots		14	7	0	7	28
TEAM	Q	PLAY			DRIVE	SCORE
NE	1	Martin 2 run (Vinatieri kick)			2-55, 0:51	0-7
NE	1	Byars 34 pass from Bledsoe (Vinatieri kick)			4-59, 1:59	0-14
NE	2	Martin 78 run (Vinatieri kick)			1-78, 0:12	0-21
PIT	3	Johnson 29 FG			5-26, 2:50	3-21
NE	4	Martin 23 run (Vinatieri kick)			6-61, 3:49	3-28

TEAM STATISTICS

	Steelers	Patriots
First Downs	12 (7-5-0)	17 (9-6-2)
Third Downs	3-18 (17%)	5-13 (38%)
Fourth Downs	2-4 (50%)	0-1 (0%)
Total Net Yards	213	346
Plays-Avg.	69-3.1	60-5.8
Rushing Yards	123	194
AttAvg.	27-4.6	32-6.1
Passing Yards	90	152
Sacked by Opp.	3-20	2-15
PassAttComp	. 39-16-2	26-15-2
Punts-Avg.	9-42	7-43.6
Penalties	3-15	2-21
Fumbles-Lost	0-0	0-0
Time of Poss.	28:39	31:21

STEELERS

INDIVIDUAL STATISTICS

RUSHING: Pit. - Bettis 13-43; McAfee 5-30; Tomczak 2-20; Stewart 4-19; Witman 3-11. **N.E.** - Martin 19-166, 3 TD; Meggett 2-18; Byars 2-8; Greier 5-7; Zolak 3-(-4); Bledsoe 1(-2)

PASSING: Pit. - Tomczak 29-16-2, 110; Stewart 10-0-0. N.E. - Bledsoe 24-14-2, 164, 1 TD; Zolak 2-1-0. 3.

RECEIVING: Pit. - Hastings 5-35; Botkin 2-20; Arnold 2-16; Mills 2-15; McAfee 2-7; Bettis 2-(-1); Witman 1-(-2). **N.E.** - Byars 4-53, 1 TD; Glenn 3-69; Coates 3-18; Jefferson 3-18; Martin 2-9.

1997 AFC Divisional Playoff

Pittsburgh 7, New England 6 January 3, 1998 (61,228)

PITTSBURGH — The Steelers defeated the New England Patriots for the second time in three weeks, 7-6, in the AFC Divisional Playoff.

Pittsburgh forced four turnovers, including two in the final 1:44 of the game, and advanced to the AFC Championship for the third time in four years.

The Steelers struck early when Kordell Stewart scampered around left end and raced 40 yards for a touchdown on the team's opening possession with 9:49 left in the first quarter. The drive began when rookie cornerback Chad Scott intercepted quarterback Drew Bledsoe and returned it 27 yards to the Steelers 38.

New England was limited to a pair of short field goals by Adam Vinatieri and fell two games short of a return to the Super Bowl.

Linebacker Jason Gildon recovered a pair of fumbles for the Steelers. The second recovery came after backup left end Mike Vrabel stripped Bledsoe of the ball, and Gildon pounced on it at the Pittsburgh 34 with 1:44 to play.

The Patriots got back the ball in the final seconds before linebacker Levon Kirkland intercepted a long pass by Bledsoe to seal the win.

GAME SUMMARY

STEELERS		7 0 0		0	0	7
TEAM	Q	PLAY			DRIVE	SCORE
PIT	1	Stewart 40 run (Johnson	kick)		8-62, 3:41	7-0
NE	2	Vinatieri 31 FG			10-65, 3:37	7-3
NE	4	Vinatieri 46 FG			10-52, 4:44	7-6

TEAM STATISTICS

Patriots

	Patriots	Steelers
First Downs	15 (1-14-0)	16 (6-8-2)
Third Downs	6-15 (40%)	8-18 (44%)
Fourth Downs	0-0 (0%)	0-1 (0%)
Total Net Yards	280	279
Plays-Avg.	65-4.3	70-4.0
Rushing Yards	36	145
AttAvg.	19-1.9	37-3.9
Passing Yards	244	134
Sacked by Opp.	2-20	2-0
Pass AttComp.	44-23-2	31-14-1
Punts-Avg.	7-42	9-32.7
Penalties	7-68	5-41
Fumbles-Lost	2-2	0-0
Time of Poss.	24:23	35:37

INDIVIDUAL STATISTICS

RUSHING: Pit. – Stewart 11-68 1 TD; Bettis 25-67; McAfee 1-10. **N.E.** – Shaw 10-22; Cullors 7-18; Bledsoe 2(-4).

PASSING: Pit. - Stewart 31-14-1, 134. **N.E.** - Bledsoe 44-23-2. 264.

RECEIVING: Pit. – Hawkins 4-28; Thigpen 3-54; Johnson 3-28; Lester 2-3; Blackwell 1-14; Bettis 1-7. N.E. – Jefferson 9-104; Glenn 5-96; Brisby 3-37; Byars 2-1; Shaw 1-13; Brown 1-6; Gash 1-6; Cullors 1-1.

1997 AFC Championship

Denver 24, Pittsburgh 21 January 11, 1998 (61,382)

PITTSBURGH — John Elway passed for two touchdowns in the final 1:47 of the first half to help Denver build a 24-14 lead, while the Broncos defense forced four turnovers by Pittsburgh quarterback Kordell Stewart to propel Denver to a 24-21 victory against the Steelers in the AFC Championship Game.

The Steelers, who were hosting the AFC Championship for the third time in four years under coach Bill Cowher, had a 14-7 lead after a Kordell Stewart 33-yard touchdown run in the first quarter.

Stewart was 6-of-17 for 69 yards with two interceptions in the first half. He finished 18-of-36 for 201 yards with three interceptions and a fumble

The only score of the second half was a 15-yard touchdown pass from Stewart to Charles Johnson that pulled the Steelers within 24-21 with 2:46 left in the fourth quarter. The touchdown capped a 10-play, 79-yard drive in just 2:57.

Because Pittsburgh had all three timeouts left, Cowher opted not to attempt an on-side kick. But just after the two-minute warning on a third-and-six play, Elway drilled an 18-yard pass to tight end Shannon Sharpe to the Denver 33 with Jason Gildon in coverage. On the next play, Elway rolled right and flipped a 10-yard pass to Ed McCaffrey. Davis then broke off a 19-yard run with less than 50 seconds remaining to seal the win.

GAME SUMMARY

STEEL	ER	S 7	7	0	7	21	
TEAM	Q	PLAY			DRIVE	SCORE	
DEN	1	Davis 8 run (Elam kick)			6-72, 3:15	0-7	
PIT	1	Stewart 33 run (Johnson kick)			6-65, 3:02	7-7	
PIT	2	Bettis 1 run (Johnson kick)			11-68, 4:46	14-7	
DEN	2	Elam 43 FG			11-45, 4:22	14-10	
DEN	2	Griffith 15 pass from Elway (Elam kick)			5-80, 2:53	14-17	
DEN	2	McCaffrey 1 pass from Elway (Ela	am kick)		4-54, 0:30	14-24	
PIT	4	C. Johnson 14 pass from Stewart	t (Johnson kick	()	10-79, 2:57	21-24	

TEAM STATISTICS

Broncos

	Broncos	Steelers
First Downs	23 (6-15-2)	23 (8-13-2)
Third Downs	8-14 (57%)	6-11 (55%)
Fourth Downs	0-0 (0%)	0- (0%)
Total Net Yards	345	354
Plays-Avg.	63-5.5	66-5.4
Rushing Yards	150	161
AttAvg.	30-5.0	27-6.0
Passing Yards	195	193
Sacked by Opp.	2-15	3-8
PassAttComp	. 31-18-1	36-18-3
Punts-Avg.	5-31.4	4-42
Penalties	4-21	4-71
Fumbles-Lost	2-1	1-1
Time of Poss.	30:01	29:59

RUSHING: Pit. – Bettis 23-104, 1 TD; Stewart 3-44, 1 TD; McAfee 1-12. Den. – Davis 26-139, 1 TD; Elway 2-9; Hebron 2-2.

INDIVIDUAL STATISTICS

24

PASSING: Pit. – Stewart 36-18-3, 201, 1 TD. **Den.** – Elway 31-18-1, 210, 3 TD.

RECEIVING: Pit. – Thigpen 6-92; Hawkins 4-30; Johnson 3-34; Blackwell 2-19; Bruener 1-16; Lester 1-7; Bettis 1-3. **Den**. – Smith 6-87; McCaffery 5-37, 1 TD; Sharpe 3-49; Griffith 2-26, 1 TD; Hebron 1-9; Davis 1-2.

2001 AFC Divisional Playoff

Pittsburgh 27, Baltimore 10 January 20, 2002 (63,976)

PITTSBURGH — The Steelers advanced to the AFC Championship Game by dominating the Baltimore Ravens during a 27-10 victory at Heinz Field.

Starting running back Jerome Bettis missed the game due to an adverse reaction to pain medication that he received prior to the game.

However, the Steelers' defense dominated the game, limiting Baltimore to only 22 yards rushing and 150 yards total, while intercepting Ravens quarterback Elvis Grbac three times, including two interceptions in the end zone by free safety Brent Alexander.

Steelers' cornerback Chad Scott intercepted Grbac's first pass of the game to set up Kris Brown's 21-yard field goal that gave Pittsburgh a 3-0 first quarter lead.

Pittsburgh extended their lead to 10-0 later in the quarter when running back Amos Zereoue capped a 51-yard drive with a one-yard touchdown run.

Zereoue's second touchdown, also from one yard out, increased the Steelers' lead to 17-0 midway through the second quarter. Brown's 46-yard field goal on Pittsburgh's next drive gave the Steelers a 20-0 advantage with 3:46 left in the first half.

A 26-yard field goal by Baltimore kicker Matt Stover made the score 20-3 at halftime. Jermaine Lewis' 88-yard punt return for a touchdown in the third guarter pulled the Ravens to within 20-10.

Pittsburgh made the final score 27-10 when quarterback Kordell Stewart completed a 32-yard touchdown pass to wide receiver Plaxico Burress early in the fourth quarter.

GAME SUMMARY

Ravens STEELERS			RS	0 3 7 10 10 0	0 7	10 27
	TEAM	Q	TIME	PLAY	DRIVE	SCORE
	PIT	1	9:07	Brown 21 FG	7-40; 4:16	7-0
	PIT	1	3:49	Zereoue 1 run (Brown kick)	7-51; 3:13	10-0
	PIT	2	5:43	Zereoue 1 run (Brown kick)	6-43; 3:27	17-0
	PIT	2	3:46	Brown 46 FG	4-6; 1:33	20-0
	BAL	2	0:51	Stover 26 FG	11-57; 2:55	20-3
	BAL	3	7:18	J. Lewis 88 punt return (Stover kick)	- ; -	20-10
	PIT	4	14:11	Burress 32 pass from Stewart (Brown kick)	12-83; 5:54	27-10

TEAM STATISTICS

	Ravens	Steelers
st Downs	7 (0-6-1)	21 (11-8-2
rd Downs	1-12 (8%)	7-16 (44%
th Downs	1-1 (100%)	0-0 (0%
otal Net Yards	150	297
lays-Avg.	51-2.9	73-4.1
Rushing Yards	22	154
ttAvg.	11-2.0	49-3.1
assing Yards	128	143
acked by Opp.	3-25	2-1
ass-AttComp.	37-18-3	22-12-1
unts-Avg.	8-37.4	5-41.6
enalties	6-70	6-40.3
umbles-Lost	1-1	3-0
ime of Poss.	19:15	40:45

INDIVIDUAL STATISTICS

RUSHING: Bal. — Allen 4-11; Brookins 4-6; Williams 3-5. **Pit.** — Zereoue 24-63, 2 TD; Fuamatu-Ma'afala 12-30; Stewart 10-30; Edwards 1-23; Ward 1-6; Witman 1-2.

PASSING: Bal. — Grbac 37-18-3, 153. **Pit.** — Stewart 22-12-1, 154, 1 TD.

RECEIVING: Bal. — Sharpe 5-56; Taylor 4-27; Williams 4-24; Allen 3-11; Stokley 1-27; Ismail 1-8. Pit. — Burress 5-84, 1 TD; Ward 3-37; Zereoue 2-13; Shaw 1-14; Edwards 1-6.

Pittsburgh Steelers Playoff Summaries

2001 AFC Championship Game

New England 24, Pittsburgh 17 January 27, 2002 (64,704)

PITTSBURGH — After trailing 21-3 in the third quarter, a Steelers' comeback fell short as Pittsburgh was defeated by the Patriots, 24-17, ending their Super Bowl hopes.

Despite the anticipated return of running back Jerome Bettis, the Steelers ground game never got rolling against a Patriots defense that held Pittsburgh's league leading rushing attack to a season-low 58 yards.

New England jumped out to a 7-0 lead after a penalty nullified a 64-yard Josh Miller punt and Troy Brown returned the second kick 55 yards for a touchdown in the first quarter. The Steelers responded with a 10-play, 65-yard drive that ended with Kris Brown booting a 30-yard field goal to cut the Patriots' lead to 7-3.

With two minutes left in the first half, New England quarterback Tom Brady was forced out of the game with an ankle injury after completing a 28-yard pass to Troy Brown on a key third-down play. Drew Bledsoe came in and moved the offense 40-yards in four plays, capped by an 11-yard touchdown pass to David Patten, giving the Patriots to take a 14-3 halftime lead.

Things continued to look glum for Pittsburgh when Kris Brown's 34-yard field goal attempt was blocked by defensive lineman Brian Mitchell and recovered by Troy Brown who lateraled the ball to Antwan Harris for a 49-yard return for a touchdown to give New England a 21-3 advantage.

The Steelers offense then found their rhythm, scoring on the next two possessions with touchdown runs (1, 11) by Jerome Bettis and Amos Zereoue, respectively, pulling Pittsburgh within 21-17 through three quarters.

New England kicker Adam Vinatieri's 44-yard field goal early in the fourth quarter put the Patriots up 24-17 with 11:12 left. The Steelers were forced to punt on the ensuing drive and Kordell Stewart was intercepted in their final two possessions.

GAME SUMMARY

,	STEELERS		RS	0 3 14			0	17	
7	TEAM	Q	TIME	PLAY			DRIVE	SCORE	
١	N.E.	1	3:42	T. Brown 55 punt return			—; —	7-0	
F	PIT	2	13:33	K. Brown 30 FG			10-65; 5:09	7-3	
1	N.E.	2	0:58	Patten 11 pass from Ble	dsoe (Vir	natieri kick)	7-70; 1:44	14-3	
١	N.E.	3	8:51	Harris 49 return of block	ed FG (V	/inatieri kick)	—; —	21-3	
F	PIT	3	5:11	Bettis 1 run (Brown kick))		8-79; 3:40	21-10	
F	PIT	3	1:29	Zereoue 11 run (Brown	kick)		5-32; 1:41	21-17	
1	N.E.	4	11:12	Vinatieri 44 FG			11-45; 5:17	24-17	

TEAM STATISTICS

Patriots

	ratiiots	Steeler
1st Downs	15 (4-11-0)	23 (4-14-5
3rd Downs	6-17 (35%)	4-14 (29%
4 th Downs	0-1 (0%)	0-0 (0%
Total Net Yards	259	30
Plays-Avg.	68-3.8	67-4.
Rushing Yards	67	5
AttAvg.	25-2.7	22-2.
Passing Yards	192	24
Sacked by Opp.	4-25	3-
Pass-AttComp.	39-22-0	42-24-
Punts-Avg.	7-39.1	6-43.
Penalties	12-87	3-2
Fumbles-Lost	0-0	2-
Time of Poss.	30:55	29:0

INDIVIDUAL STATISTICS

3

24

RUSHING: N.E. - Smith 15-47; Redmond 3-13; Brady 2-3; Edwards 1-3; Bledsoe 4-1. Pit. - Stewart 8-41; Zereoue 4-11, 1 TD; Bettis 9-8, 1 TD; Ward 1-(-2).

PASSING: N.E. - Bledsoe 21-10-0, 102, 1 TD; Brady 18-12-0, 115. Pit. - Stewart 42-24-3, 255.

RECEIVING: N.E. - Brown 8-121; Patten 4-39, 1 TD; Edwards 4-26; Johnson 2-22; Wiggins 2-7; Redmond 2-2. Pit. - Ward 6-64; Burress 5-67; Zereoue 4-50; Bettis 2-23; Edwards 2-16; Kreider 2-13; Cushing 1-10; Shaw 1-9; Tuman 1-3.

2002 AFC Wild Card Game

Pittsburgh 36, Cleveland 33 January 5, 2003 (63,976)

PITTSBURGH — The Steelers rallied from a 13-point, fourth-quarter deficit to defeat the Cleveland Browns, 36-33, in one of the most thrilling games in team history.

The Steelers overcame three early turnovers and several big plays by Cleveland to register the come-from-behind victory. Pittsburgh trailed 24-7 in the third quarter and 33-21 in the fourth before scoring two touchdowns in the final 3:06 to win.

The Browns led 14-0 after a touchdown run by RB William Green and a 32-yard TD pass by QB Kelly Holcomb to WR Dennis Northcutt.

Steelers' rookie WR Antwaan Randle El muffed a punt earlier that set up a Browns' score, but he rebounded to return his next punt 66 yards for a touchdown to make the score, 14-7. It was the longest postseason punt return in Steelers' history and the first punt return for a touchdown in the postseason by a Steeler.

The Browns increased their lead to 24-7 on a 31-yard field goal by K Phil Dawson and a 15-yard touchdown pass.

Steelers QB Tommy Maddox, who threw for a team postseasonrecord 367 yards and three touchdowns, connected with WR Plaxico Burress for a six-yard touchdown pass with 3:50 left in the third quarter to close the score to 24-14.

A 22-yard touchdown pass by Holcomb increased Cleveland's lead to 33-21 after a failed two-point conversion attempt.

Maddox led Pittsburgh on a 10-play, 77-yard drive, capped off by a five-yard TD pass to WR Hines Ward to pull within five, 33-28.

Pittsburgh forced the Browns to punt and then drove 61 yards in 1:41, culminating with a three-yard touchdown run by RB Chris Fuamatu-Ma'afala. Randle EI then completed a pass to Tuman for the two-point conversion to give the Steelers a 36-33 lead.

GAME SUMMARY

OTEEL EDG				,	10	-	9	33	
STEELERS 0 7						1	22	36	
	TEAM	Q	TIME	PLAY			DRIVE	SCORE	
	CLE	1	13:44	Green 1 run (Daw	vson kick)		1:16	0-7	
	CLE	2	14:38	Northcutt 32 pass	from Holcomb (D	awson kick)	1-32; 0:06	0-14	
	PIT	2	9:35	Randle El 66 pun	t return (Reed kick	k)	—; —	7-14	
	CLE	2	0:49	Dawson 31 FG			10-45; 4:24	7-17	
	CLE	3	12:11	Northcutt 15 pass	from Holcomb (D	awson kick)	3-14; 0:49	7-24	
	PIT	3	3:50	Burress 6 pass fro	om Maddox (Reed	d kick)	10-71; 3:45	14-24	
	CLE	4	14:52	Dawson 24 FG			8-64; 3:58	14-27	
	PIT	4	12:28	Tuman 3 pass fro	m Maddox (Reed	kick)	6-65; 2-24	21-27	
	CLE	4	10:17	Andre Davis 22 p	ass from Holcomb	(pass failed)	5-61; 2:11	21-33	
	PIT	4	3:06	Ward 5 pass from	n Maddox (Reed ki	ick)	10-77; 2:24	28-33	
	PIT	4	0:54	Fuamatu-Ma'afala	a 3 run (Randle El	-Tuman pass)	6-61: 1:41	36-33	

TEAM STATISTICS

Brown

Steelers Browns 1st Downs 21 (2-18-1) 30 (3-24-3) 3rd Downs 8-17 (47%) 3-10 (30%) 4th Downs 0-0 (0%) 0-0 (0%) Total Net Yards 447 432 73-6.1 71-6.1 Plays-Avg. Rushing Yards 38 89 28-1.4 Att.-Avg. 20-4.5 TD Passing Yards 409 343 Sacked by Opp. 2-20 3-24 43-26-1 Pass-Att.-Comp. Punts-Avg. 7-38.6 6-35.3 Penalties 9-75 Fumbles-Lost 0-0 1-1 Time of Poss. 33:02

INDIVIDUAL STATISTICS

RUSHING: Cle. - Green 25-30, 1 TD; Northcutt 1-5; Holcomb 2-3. Pit. - Zereoue 13-73; Maddox 2-7; Fuamatu-Ma'afala 2-4, 1 TD; Ward 1-4; Randle El 1-3; Bettis 1- (-2).

PASSING: Cle. - Holcomb 43-26-1, 429, 3 TD; Johnson 0-0-0, 0. Pit. - Maddox 48-30-2, 367, 3

3-24 RECEIVING: Cle. - Northcutt 6-92, 2 TD; White 8-30-2 5-45; Johnson 4-140; Campbell 3-31; Andre Davis 6-35.3 2-65, 1 TD; Morgan 2-30; Green 2-8; King 1-16; Sanders 1-2. Pit. - Ward 11-104, 1 TD; Burress 1-1 6-100, 1 TD; Randle El 5-85; Mathis 3-40; Tuman 26:58 3-18, 1 TD; Fuamatu-Ma'afala 2-20.

2002 AFC Divisional Playoff

Tennessee 34, Pittsburgh 31 (OT) January 11, 2003 (68,809)

NASHVILLE — The Steelers lost a hard-fought game against the Tennessee Titans in overtime, 34-31.

The Titans jumped out to a 14-0 first-quarter lead, but the Steelers scored 20 straight points by early in the third guarter.

QB Tommy Maddox led Pittsburgh on an eight-play, 61-yard drive at the end of the second guarter and Reed's 39-yard field goal made the score 14-13 at the half.

On Tennessee's first play from scrimmage in the second half, Steelers NT Casey Hampton tackled George for a two-yard loss, forcing a fumble that was recovered by DE Aaron Smith. George received a concussion and did not return to the game.

Pittsburgh capitalized on the fumble when RB Amos Zereoue broke several tackles and raced 31 yards for a touchdown on the first play, which put it ahead 20-14.

Two Tennessee scores made it 28-20 before Maddox connected with Ward for a 21-yard touchdown pass in the fourth quarter to make the score 28-26. Ward tied the game with a pass to Plaxico Burress for the two-point conversion.

Reed's 40-yard field goal and a 42-yard kick by Tennessee K Joe Nedney made the score 31-31 in the fourth quarter. Nedney missed a 48-yard attempt at the end of regulation.

Tennessee got the ball in overtime and McNair completed two passes to WR Justin McCareins to put the Titans in field-goal position. Nedney missed a 31-yard attempt, but Steelers CB Dewayne Washington was flagged for running into the kicker. Nedney then converted a 26-yarder to give the Titans a 34-31 victory.

GAME SUMMARY

STEELERS			0	13	7	11 3	0	31	
Titans			14	0	14	3	34		
TEAM	Q	TIME	PLAY				DRIVE	SCORE	
TEN	1	11:01	McNair 8 r	un (Nedne	y kick)		7-52; 3:19	0-7	
TEN	1	0:17	George 1	run (Nedne	ey kick)		16-76; 9:03	0-14	
PIT	2	9:29	Ward 8 pa	ss from Ma	addox (Reed	kick)	2-8; 9:03	7-14	
PIT	2	6:47	Reed 30 F	G			5-47; 1:53	10-14	
PIT	2	0:00	Reed 39 F	G			8-61; 1:35	13-14	
PIT	3	14:37	Zereoue 3	1 run (Ree	d kick)		1-31: 0:08	20-14	
TEN	3	9:37	Wycheck 7	pass from	n McNair (Ne	dney kick)	8-63; 5:00	20-21	
TEN	3	4:38	Kinney 2 p	ass from M	AcNair (Nedn	ey kick)	8-58; 4:04	20-28	
PIT	4	10:09	Ward 21 p	ass from M	laddox (Ward	d-Burress pas	ss) 6-65; 2:07	28-28	
PIT	4	8:30	Reed 40 F	G			5-35; 1:24	31-28	
TEN	4	5:40	Nedney 42	2 FG			7-34; 2:50	31-31	
TEN	OT	12:45	Nedney 26	6 FG			5-61; 2:15	31-34	

TEAM STATISTICS

TEAM STATISTICS							
	Steelers	Titans					
1st Downs	21 (4-12-5)	29 (10-18-1)					
3rd Downs	4-14 (29%)	12-18 (67%)					
4 th Downs	0-0 (0%)	1-1 (100%)					
Total Net Yards	324	430					
Plays-Avg.	63-5.1	82-5.2					
Rushing Yards	67	99					
AttAvg.	20-3.4	36-2.8					
Passing Yards	257	331					
Sacked by Opp.	1-9	1-7					
Pass-AttComp.	42-21-1	45-27-2					
Punts-Avg.	6-31.8	4-28.8					
Penalties	6-41	8-92					
Fumbles-Lost	0-0	2-2					
Time of Poss.	24:33	37:32					

INDIVIDUAL STATISTICS

RUSHING: Pit. - Zereoue 14-49, 1 TD; Randle El 1-11: Bettis 3-6: Ward 2-1. Ten. - George 15-33. 1 TD: McNair 8-29. 1 TD: Mason 2-20: Holcombe 11-17

PASSING: Pit. - Maddox 41-21-1, 266, 2 TD; Randle El 1-0-0. 0. Ten. - McNair 44-27-2. 338. 2 TD: O'Donnell 1-0-0. 0.

RECEIVING: Pit. -Ward 7-82. 2 TD: Randle El 4-53, Mathis 3-40; Burress 2-62; Kreider 2-14: Zereoue 2-10: Fuamatu-Ma'afala 1-5. Ten. - Wycheck 10-123, 1 TD; Bennett 7-85; Mason 5-47; McCareins 2-53; Kinney 2-20; 37:32 Holcombe 1-10.

2004 AFC Divisional Playoff

Pittsburgh 20, New York Jets 17 (OT) January 15, 2005 (64,917)

PITTSBURGH — A 33-yard field goal by K Jeff Reed allowed the Steelers to pull out a thrilling, 20-17, overtime victory against the New York Jets at Heinz Field.

The Steelers nearly saw their Super Bowl dreams end twice in the fourth guarter, but Jets K Doug Brien missed field goals of 47 and 43 yards in the final 2:02, sending the game into overtime tied at 17-17.

Pittsburgh took a 3-0 lead in the first guarter on a 45-yard field goal by Reed. Steelers' SS Troy Polamalu intercepted Pennington's next pass and returned it 14 yards to the Jets 25-yard line, setting up a three-vard touchdown run by RB Jerome Bettis for a 10-0 Pittsburgh lead.

The Jets tied the game in the second guarter on a field goal (42) by Brien and a 75-yard punt return by Santana Moss.

The game remained tied until late in the third guarter when Steelers QB Ben Roethlisberger was intercepted by Jets SS Reggie Tongue. who returned the ball 86 yards for a touchdown and a 17-10 New

The Jets held the lead until Roethlisberger completed a four-yard shovel pass to WR Hines Ward, tying the game at 17-17, with six minutes left in regulation.

Brien missed a 47-yard field-goal attempt with 2:02 left in regulation, but Roethlisberger was intercepted by Jets CB David Barrett, who returned it 24 yards to the Pittsburgh 37. Brien, however, missed a 43-yard attempt at the end of regulation to send the game into overtime.

After the Jets were forced to punt on their first drive in overtime. Pittsburgh regained possession at their own 13-yard line and moved the ball 72 yards on 13 plays, to the New York 15-yard line. After a New York timeout, Reed booted his 33-yard field goal to win the game.

GAME SUMMARY

Jets STEELERS		0 10	10 0	7 0	0 7	0 3	17 20
TEAM Q	TIME	PLAY				DRIVE	SCORE
PIT 1	5:18	Reed 45 FG	}			7-37; 3:20	3-0
PIT 1	1:58	Bettis 3 run	(Reed kick))		5-25; 2:18	10-0
NYJ 2	10:33	Brien 42 FG	ì			11-38; 6:25	10-3
NYJ 2	3:00	Moss 75 pu	nt return (B	rien kick)		—; —	10-10
NYJ 3	3:52	Tongue 86 i	nterception	return (Brie	n kick)	—; —	10-17
PIT 4	6:00	Ward 4 pass	s from Roet	thlisberger (f	Reed kick)	12-66; 6:41	17-17
PIT 5	3:56	Reed 33 FG	3			14-72; 8:19	20-17

TEAM STATISTICS

	Jets	Steelers
st Downs	17 (4-11-2)	23 (10-13-0)
d Downs	3-12 (25%)	8-15 (53%)
¹ Downs	0-0 (0%)	0-0 (0%)
otal Net Yards	275	364
ays-Avg.	63-4.4	74-4.9
ushing Yards	110	193
tAvg.	27-4.1	43-4.5
assing Yards	165	171
acked by Opp.	3-17	1-10
ass-AttComp.	33-21-1	30-17-2
unts-Avg.	6-38.5	5-39.6
enalties	4-35	6-45
umbles-Lost	0-0	1-1
me of Poss.	31:22	39:42

INDIVIDUAL STATISTICS

RUSHING: N.Y.J. – Martin 19-77; Jordan 5-30 Pennington 2-3; Cotchery 1-0. Pit. - Bettis 27-101, 1 TD; Staley 11-54; Roethlisberger 4-30; Haynes 1-8.

PASSING: N.Y.J. - Pennington 33-21-1, 182. Pit. - Roethlisberger 30-17-2, 181, 1 TD.

RECEIVING: N.Y.J. - McCareins 5-82; Moss 4-31; Martin 4-29; Sowell 3-11; Becht 2-15; Baker 2-8: Jordan 1-6. Pit. - Ward 10-105, 1 TD Burress 2-28; Mays 2-19; Bettis 1-21; Randle El 1-6; Haynes 1-2.

Pittsburgh Steelers Playoff Summaries

2004 AFC Championship Game

New England 41, Pittsburgh 27 January 23, 2005 (65,242)

PITTSBURGH — The Steelers dreams of advancing to the Super Bowl ended as they lost a disappointing 41-27 loss to New England in the AFC Championship Game at Heinz Field.

Three first-half Steelers' turnovers were converted into 17 New England points as the Patriots jumped out to a 24-3 lead at halftime. despite controlling the ball for only 10:19.

Steelers rookie QB Ben Roethlisberger suffered his first career loss as a starter. His first pass of the game was intercepted by New England, setting up a 48-yard Adam Vinatieri field goal.

New England capitalized on its next possession when QB Tom Brady hit WR Deion Branch for a 60-yard touchdown score.

Pittsburgh cut the lead to 10-3 on a 43-yard field goal by K Jeff Reed. The Patriots extended their lead to 17-3 on a nine-yard TD pass to WR David Givens.

The Steelers were ready to answer on their next drive, moving the ball to the New England 19. But Roethlisberger's pass was picked off by S Rodney Harrison and returned 87 yards for a touchdown.

Steelers RB Jerome Bettis scored on a five-yard touchdown run to bring Pittsburgh within 24-10 in the third. On the next drive, though, the Patriots increased the lead to 31-10 on a 25-yard touchdown run by Corey Dillon.

A 30-yard touchdown pass to WR Hines Ward and a 20-yard field goal by Jeff Reed trimmed the lead to 31-17.

Vinatieri's 31-yard field goal and a 23-yard touchdown pass to Branch extended the Patriots lead to 41-20.

Pittsburgh scored its final touchdown on a seven-vard pass to Burress, but New England ran out the clock for the victory.

GAME SUMMARY

STEEL	STEELERS		3	0	14	10	27
TEAM	Q	TIME	PLAY			DRIVE	SCORE
NE	1	11:20	Vinatieri 48 FG			5-18; 2:13	0-3
NE	1	6:49	Branch 60 pass from Brad	y (Vinati	ieri kick)	1-60; 0:09	0-10
PIT	1	1:22	Reed 43 FG			5-23; 2:10	3-10
NE	2	7:08	Givens 9 pass Brady (Vina	atieri kick	()	5-70; 2:52	3-17
NE	2	2:14	Harrison 87 interception re	eturn		—; —	3-24
PIT	3	10:54	Bettis 5 run (Reed kick)			5-56; 2:39	10-24
NE	3	7:27	Dillon 25 run (Vinatieri kick	()		7-69; 3:27	10-31
PIT	3	2:35	Ward 30 pass from Roethl	isberger	(Reed kick)	10-60; 4:52	17-31
PIT	4	13:29	Reed 20 FG			6-53; 2:14	20-31
NE	4	8:03	Vinatieri 31 FG			10-49; 5:26	20-34
NE	4	2:23	Branch 23 run (Vinatieri ki	ck)		10-55; 5:06	20-41
PIT	4	0:52	Burress 7 pass from Roetl	nlisberge	er (Reed kick)	6-61; 1:31	27-41

TEAM STATISTICS Patriots

Patriots

	i atiiota	Otecicis
1st Downs	18 (7-9-2)	19 (8-11-0)
3rd Downs	5-12 (42%)	4-12 (33%)
4th Downs	1-1 (100%)	1-2 (50%)
Total Net Yards	322	388
Plays-Avg.	55-5.9	62-6.3
Rushing Yards	126	163
AttAvg.	32-3.9	37-4.4
Passing Yards	196	225
Sacked by Opp.	2-11	1-1
Pass-AttComp.	21-14-0	24-14-3
Punts-Avg.	4-40.3	3-43.0
Penalties	1-5	2-20
Fumbles-Lost	1-0	2-1
Time of Poss.	28:29	31:31

INDIVIDUAL STATISTICS

10

41

RUSHING: N.E. – 24-73, 1 TD; Branch 2-37, 1 TD; Faulk 3-20, 1 TD; Brady 2-(-2); Givens 1-(-2). Pit. - Bettis 17-64, 1 TD; Roethlisberger 5-45; Haynes 5-28; Staley 10-26.

PASSING: N.E. - Brady 21-14-0, 207, 2 TD. Pit. - Roethlisberger 24-14-3, 226, 2 TD.

RECEIVING: N.E. - Givens 5-59, 1 TD; Branch 4-116, 1 TD; Brown 1-11; Fauria 1-9; Patten 1-8; Dillon 1-5; Graham 1-(-1). Pit. - Ward 5-109, 1 TD; Randle El 3-52; Burress 3-37; Haynes 1-14; Tuman 1-8; Rasby 1-6.

2005 AFC Wild Card Game

Pittsburgh 31, Cincinnati 17 January 8, 2006 (65,870)

CINCINNATI — Pittsburgh scored 24 unanswered points to turn a 17-7 deficit into a 31-17 victory over Cincinnati in the AFC Wild Card Game at Paul Brown Stadium. The win marked the first road playoff victory for head coach Bill Cowher.

The Pittsburgh offense compiled 346 total yards led by QB Ben Roethlisberger, who tossed three touchdowns and finished with a QB rating of 148.7. RB Jerome Bettis ran for 52 yards on 10 carries (5.2 avg.) and one touchdown. WR Cedrick Wilson caught three passes for 104 yards (34.7 avg.), with one touchdown.

The Steelers defense recorded four sacks and two interceptions while holding the Bengals to just 84 yards rushing.

Cincinnati was dealt an early blow when starting QB Carson Palmer suffered a torn ACL on the first offensive play of the game. The Bengals jumped out to a 10-0 lead with a 23-yard field goal by K Shayne Graham and a 20-yard touchdown run by RB Rudi Johnson.

Pittsburgh got on the board when RB Willie Parker took a screen pass 19 yards for a touchdown, the first postseason touchdown catch by a Steelers' running back since Rocky Bleier in Super Bowl XIII (Jan.

Backup QB Jon Kitna gave the Bengals another 10-point lead after he hit WR T.J. Houshmandzadeh for a seven-yard score.

Pittsburgh responded with four straight scores. Roethlisberger completed a five-yard touchdown pass to WR Hines Ward for the final score of the first half. Ward extended his streak to five consecutive postseason games with at least one touchdown and the Steelers trailed, 17-14, at halftime.

The Steelers scored on their opening drive of the second half with a five-yard touchdown run by Bettis to give Pittsburgh its first lead at 21-17. Pittsburgh extended its lead with a trick play. WR Antwaan Randle El took a direct snap and ran to his right. He stopped and threw the ball across the field to Roethlisberger, who then threw a 43-yard touchdown strike to Wilson.

James Farrior ended the next Bengals' possession by intercepting a Kitna pass. The turnover led to a 21-yard field goal by K Jeff Reed to complete the scoring. SS Troy Polamalu also intercepted a Kitna pass.

GAME SUMMARY

STEE! Benga		RS	0 10	14 7	14 0	3 0	31 17
TEAM	Q	TIME	PLAY			DRIVE	SCORE
CIN	1	6:54	Graham 23 FG			9-84; 4:25	0-3
CIN	1	1:09	Johnson 20 run (Grah	nam kick)		7-76; 3:26	0-10
PIT	2	13:11	Parker 19 pass from I	Roethlisberge	r (Reed kick)	8-60; 2:58	7-10
CIN 7-17	2	6:13	Houshmandzadeh 7 p	oass from Kitr	a (Graham kic	k)	14-57; 6:58
PIT	2	3:48	Ward 5 pass from Ro	ethlisberger (I	Reed kick)	6-76; 2:25	14-17
PIT	3	5:12	Bettis 5 run (Reed kid	k) .	•	8-66; 4:39	21-17
PIT	3	1:13	Wilson 43 pass from I	Roethlisberge	r (Reed kick)	3-50; 1:25	28-17

TEAM STATISTICS

	Steelers	Bengals
st Downs	19 (9-8-2)	19 (4-13-2)
rd Downs	6-11 (55%)	9-16 (56%)
th Downs	0-0 (0%)	0-1 (0%)
otal Net Yards	346	327
lays-Avg.	56-6.2	65-5.0
Rushing Yards	144	84
Rush AttAvg.	34-4.2	20-4.2
assing Yards	202	243
acks	4-20	1-6
ttCompInt.	21-14-0	41-25-2
unts-Avg.	3-47.0	3-43.7
enalties	6-39	7-90
umbles-Lost	0-0	2-0

28:57

Time of Poss.

31:03

INDIVIDUAL STATISTICS

RUSHING: Pit. - Bettis 10-52, 1 TD; Haynes 3-46; Parker 16-38; Randle El 1-5; Roethlisberger 4-3. Cin. – Johnson 13-56, 1 TD; Kitna 4-25; Perry 2-3; Larson 1-0.

PASSING: Pit. – Roethlisberger 19-14-0, 208, 3 TDs; Bettis 1-0-0, 0; Randle 1-0-0, 0. Cin. - Kitna 40-24-2, 197, 1 TD; Palmer 1-1-0, 66.

RECEIVING: Pit. - Wilson 3-104, 1 TD; Parker 3-41, 1 TD: Miller 2-15: Randle El 2-15: Ward 2-10, 1 TD; Haynes 1-14; Tuman 1-9. Cin. - Perry 6-11; Walter 5-73; C. Johnson 4-59; Houshmandzadeh 4-25, 1 TD; R. Johnson 2-14; Schobel 2-11; Henry 1-66; Kelly 1-4.

2005 AFC Divisional Playoff

Pittsburgh 21, Indianapolis 18 Jan. 15, 2006 RCA Dome (57,449)

INDIANAPOLIS — Pittsburgh advanced to its second straight AFC Championship Game with a dramatic 21-18 victory over the Indianapolis Colts at the RCA Dome. The win propelled the Steelers to their sixth appearance in the conference title game during Bill Cowher's 14 seasons as head coach for Pittsburgh and it also marked the first time a six seed advanced to the conference championship in league history.

Avenging an earlier-season setback to the Colts, Pittsburgh came out of the gates on fire by scoring on a 10-play, 84-yard drive to open the game that culminated with a six-yard touchdown pass from QB Ben Roethlisberger to WR Antwaan Randle FI

The Steelers upped their lead to 14-0 in the first guarter after Roethlisberger connected with rookie TE Heath Miller on a seven-yard score.

Pittsburgh's defense, which kept the high-scoring Indianapolis offense in check for most of the game, allowed just a field goal in the first half as they entered the half with a 14-3 advantage.

The Steelers stretched the lead to 21-3 with under two minutes remaining in the third guarter as RB Jerome Bettis dove in from one yard out. It was his eighth career postseason rushing touchdown and the fourth straight game

Indianapolis finally posted a touchdown as Peyton Manning hit Dallas Clark for a 50-yard strike early in the fourth quarter, pulling the Colts to within

Pittsburgh took over with eight minutes off the clock but came up empty on their next offensive drive. Indianapolis then used a three-vard rushing touchdown by Edgerrin James and a successful two-point conversion to make the game 21-18 with 4:24 remaining.

After punting the ball back to the Colts with 2:31 left in the game, Pittsburgh's defense appeared to have sealed the victory by pressuring Indianapolis to minus-16 vards while giving the ball back to its' offense on the two-yard line.

However, on the first play Bettis uncharacteristically fumbled and Nick Harper picked up the ball and darted to the Colts' 42-vard line before Roethlisberger made a shoestring tackle. Five plays later, Mike Vanderjagt's potential game-tying 46-yard field goal sailed wide right with 21 seconds remaining

Pittsburgh posted five sacks on the day, including 2.5 by LB James Farrior. It limited the Colts to just 58 yards rushing.

Roethlisberger became the first guarterback in NFL history to reach the conference championship game in each of his first two seasons as he finished 14-of-24 for 197 yards and two touchdowns and one interception.

GAME SUMMARY 0

21

18

SCORE

0 15

DRIVE

STEELERS

TEAM Q TIME PLAY

	. •						COUNT
PIT	1	9:25	Randle El 6 pass from Roethlisberger (Reed kick)			10-84; 5:35	7-0
PIT	1	3:12	Miller 7 pas	s from Roethlis	berger (Reed kick)	7-72; 2:53	14-0
IND	2	1:20	Vanderjagt	20 FG		15-96; 9:39	14-3
PIT	3	1:26	Bettis 1 rur	(Reed kick)		6-30; 3:21	21-3
IND	4	14:09	Clark 50 pa	ass from Mannir	ng (Vanderjagt kick)	6-72; 2:17	21-10
IND	4	4:24	James 3 ru	n (Manning to V	Vayne pass)	6-80; 1:39	21-18
	Т	EAM	STATIS	TICS	INDIVIDU	AL STATI	STICS
			Steelers	Colts	RUSHING: Pit	Parker 17-59;	Bettis 17-46,
1st Do	owns	2	1 (10-8-3)	15 (4-11-0)	1 TD; Haynes 2-8; I	Kreider 1-2; F	Roethlisberger
3rd Do	owns	6-	14 (43%)	3-13 (23%)	5-(-3). Ind James	13-56, 1 TD; F	Rhodes 1-2.
4th Do	owns	2-	2 (100%)	1-2 (50%)			
Total	Net \	'ards	295	305	PASSING: Pit. – R	oethlisberger	24-14-1, 197,
Plays-	-Avg		68-4.3	57-5.4	2 TDs. Ind Mannir	ng 38-22-1, 29	0, 1 TD.
Rushi	ng Y	ards	112	58			
Rush	Att	Avg.	42-2.7	14-4.1	RECEIVING: Pit.	Ward 3-68;	Miller 3-61, 1
Passi	ng Ya	ards	183	247	TD; Randle El 3-30,	1 TD; Parker	3-19; Tuman
Sacks	;		5-43	2-14	1-19; Haynes 1-0. I	nd. – Wayne	7-97; James
AttC	omp	Int.	24-14-1	38-22-0	5-26; Clark 4-84, 1	ΓD; Harrison 3	3-52; Fletcher
Punts	-Avg		5-41.6	6-45.3	2-18; Stokley 1-13.		
Penal	ties		2-8	9-67			
Fumb	les-L	ost	1-1	1-0			
Time	of Po	SS.	34:52	25:08			
				l			

2005 AFC Championship

Pittsburgh 34, Denver 17 Jan. 22, 2006 **INVESCO Field at Mile High (76,174)**

DENVER — Pittsburgh advanced to its first Super Bowl in 10 years as it defeated the Denver Broncos, 34-17, at INVESCO Field at Mile High. The Steelers, who won their seventh straight game overall, became the first team in NFL history to win three straight road playoff games and became the first

sixth seed to play in the Super Bowl.

Pittsburgh QB Ben Roethlisberger continued his outstanding postseason play as he finished 21-of-29 for 275 yards with two touchdowns and no interceptions for a passer rating of 124.9. He also added a four-yard rushing touchdown late in the game.

The Steelers jumped out to a 3-0 lead in the first guarter as K Jeff Reed booted a 47-yard field goal with 4:11 left. It was the longest postseason field goal for Pittsburgh since Norm Johnson had a 50-yarder in the 1996 AFC Wild Card Game

Roethlisberger then hit WR Cedrick Wilson on a 12-yard touchdown pass on the first play of the second quarter to up the lead to 10-0.

After a Jason Elam field goal pulled the Broncos to within 10-3. Pittsburgh scored two times in the final two minutes of the first half to take a 24-3 halftime lead. RB Jerome Bettis scored from three yards out and WR Hines Ward hauled in a 17-yard pass from Roethlisberger with seven seconds left.

Denver used a 30-yard pass from Jake Plummer to Ashley Lelie with 3:36 left in the third quarter to trim the Steelers' advantage to 24-10. However, Reed came right back with a 42-yard field goal on the next possession to make it a 27-10 lead with 13:38 left in the game.

Mike Anderson scored on a three-yard run with just under eight minutes left to bring Denver to within 10 points (27-17), but Roethlisberger's four-yard touchdown sealed the victory for Pittsburgh.

Wilson finished with a game-high five catches for 92 yards while Ward added five receptions for 59 yards. WR Antwaan Randle El also pulled in four catches for 52 yards.

Pittsburgh held the ball for 36:07 but was outgained on the ground 97-90. The Steelers finished with 358 total yards to the Broncos' 308.

CB lke Taylor and LB Larry Foote each collected an interception for the Pittsburgh defense, while DE Brett Keisel posted two sacks, LB Joev Porter added one sack and also forced a fumble by Plummer.

The Steelers finished the game with an astounding 63 percent (10 of 16) conversion rate on third down.

GAME SUMMARY

STEELERS			रऽ	3	21	0	10	34	
	Bronc	os		0	3	7	7	17	
	TEAM	^	TIME	DI AV			DRIVE	SCORE	
		Q							
	PIT	1	4:11	Reed 47 FG			12-62; 6:29	3-0	
	PIT	2	14:54	Wilson 12 pass from I	Roethlisberge	r (Reed kick)	5-39; 2:53	10-0	
	DEN	2	9:23	Elam 23 FG			12-55; 5:31	10-3	
	PIT	2	1:55	Bettis 3 run (Reed kid	k)		14-80; 7:28	17-3	
	PIT	2	0:07	Ward 17 pass from R	oethlisberger	(Reed kick)	5-38; 1:41	24-3	
	DEN	3	3:36	Lelie 30 pass from Pli	ummer (Elam	kick)	5-80; 2:24	24-10	
	PIT	4	13:38	Reed 42 FG			8-47; 4:58	27-10	
	DEN	4	7:52	Anderson 3 run (Elam	n kick)		7-72; 3:47	27-17	
	PIT	4	2:59	Roethlisberger 4 run	(Reed kick)		5-17; 1:53	34-17	

TEA	AM STATIS	STICS	INDIVIDUAL STATISTICS
	Steelers	Broncos	RUSHING: Pit. – Bettis 15-39, 1 TD; Parker
1st Downs	20 (5-15-0)	16 (5-8-3)	14-35; Roethlisberger 3-12, 1 TD; Ward 1-4.
3rd Downs	10-16 (63%)	5-11 (45%)	Den. – Anderson 9-36, 1 TD; Bell 5-31; Plummer
4th Downs	0-0 (0%)	2-3 (67%)	7-30.
Total Net Yard	s 358	308	
Plays-Avg.	64-5.6	54-5.7	PASSING: Pit. – Roethlisberger 29-21-0, 275,
Rushing Yards	s 90	97	2 TDs. Den. – Plummer 30-18-2, 223, 1 TD.
Rush AttAvg	. 33-2.7	21-4.6	
Passing Yards	268	211	RECEIVING: Pit. – Wilson 5-92, 1 TD; Ward
Sacks	3-12	2-7	5-59, 1 TD; Randle El 4-52; Parker 3-20; Miller
AttCompInt	. 29-21-0	30-18-2	2-31; Washington 1-13; Haynes 1-8. Den. – Bell
Punts-Avg.	4-37.0	2-43.5	5-28; Smith 4-61; Putzier 4-55; Anderson 3-11;
Penalties	8-61	4-20	Lelie 2-68, 1 TD.

2-2

23:53

36:07

Fumbles-Lost Time of Poss.

Pittsburgh Steelers Playoff Summaries

2007 AFC Wild Card Game

Jacksonville 31, Pittsburgh 29 Jan. 5, 2008 Heinz Field (63,629)

PITTSBURGH — The Steelers came back from an 18-point deficit in the fourth guarter but eventually fell to the visiting Jacksonville Jaguars, 31-29, in the AFC Wild Card Game at Heinz Field. The loss snapped a four-game postseason winning streak for Pittsburgh and it marked the fourth straight loss to the Jaquars overall.

Pittsburgh jumped out to a 7-0 lead on its first drive as RB Najeh Davenport ran for his first of two one-vard touchdowns on the night. However, on the ensuing kickoff the Jaguars' RB Maurice Jones-Drew returned it 96 yards to the Steelers' three and RB Fred Taylor scored one play later to knot the

Three first-half interceptions by QB Ben Roethlisberger dug Pittsburgh into a 21-7 halftime deficit. The Steelers would then fall behind 28-10 entering the fourth quarter before igniting the rally.

Roethlisberger found WR Santonio Holmes for a 37-yard touchdown pass on the first play of the final guarter to cut the lead to 28-17.

After a three-and-out by Jacksonville, Roethlisberger again engineered a scoring drive on the next possession as he hit TE Heath Miller for a 14-yard touchdown with 10:25 remaining in the game. A failed two-point conversion made the score 28-23.

CB lke Taylor then intercepted a David Garrard pass on the second play of the ensuing Jaguars possession before Davenport pushed his way into the end zone for his second score of the night at the 6:21 mark of the fourth

Both teams were unable to score on the next two drives, which gave Jacksonville the ball back with 2:38 to go in the game. The Jaguars eventually marched down to the Steelers' seven-yard line, thanks in large part to a 32-yard run by Garrard on a fourth-and-two play earlier in the drive. K Josh Scobee booted the game-winning 25-yard field goal with 37 seconds left in

WR Hines Ward had a standout game for the Steelers by catching 10 passes for a playoff career-high 135 yards (13.5 avg.). Miller added eight catches for 85 yards and a touchdown.

Rookie LB LaMarr Woodley posted a team-high two sacks as the Steelers held Jacksonville to just 239 yards of total offense.

GAME SUMMARY

Jagua STEE		RS	7 7	14 0	7 3	3 19	31 29
TEAM PIT	Q	TIME 10:03	PLAY Davenport 1 run (Re	,		DRIVE 10-80; 4:57	SCORE 7-0
JAC JAC JAC	1 2 2	9:39 10:19 8:34	Taylor 1 run (Scobee Mathis 63 interception Jones-Drew 43 yard page 1	on return (Scobe		1-1; 0:24 —; — 3-46: 0:56	7-7 7-14 7-21
PIT JAC	3	9:24 4:39	Reed 28 FG Jones-Drew 10 run (2 (000200 1401.)	8-33; 4:45 8-82; 4:45	10-21 10-28
PIT PIT	4 4	14:53 10:25	Holmes 37 pass from Miller 14 pass from Ro		,	10-69; 4:46 10-69; 3:49	17-28 23-28
PIT JAC	4 4	6:21 0:37	Davenport 1 run (2-p Scobee 25 FG	ot. attempt failed	1)	7-16; 2:29 8-44; 2:01	29-28 29-31
	T	EAM :	STATISTICS		NDIVIDU	AL STATI	STICS

INDIVIDUAL STATISTICS

Chargore

1st Downs

3rd Downs

4th Downs

Plays-Avg.

Total Net Yards

Rushing Yards

Rush Att.-Avg.

Passing Yards

Sacks By

Penalties

Punts-Avg.

Fumbles-Lost

Time of Poss.

Att.-Comp.-Int.

RUSHING: Jac. - Garrard 5-58; Taylor 16-48, Jaguars Steelers 1st Downs 14 (8-5-1) 24 (5-17-2) 1 TD: Jones-Drew 8-29, 1 TD. Pit. - Davenport 16-25, 2 TDs; Roethlisberger 4-13; Davis 3-3; 4-11 (36%) 7-14 (50%) 3rd Downs 1-1 (100%) Russell 3-2 4th Downs 1-1 (100%) **Total Net Yards** 239 340 74-4.6 PASSING: Jac. - Garrard 21-9-2, 140, 1 TD. Plays-Avg. 54-4.4 135 43 Pit. - Roethlisberger 42-29-3, 337, 2 TDs. Rushing Yards 29-4.7 26-1.7 Rush Att.-Avg. RECEIVING: Jac. - Wilford 2-39; Williams Passing Yards 104 297 2-23: Lewis 2-16: Jones-Drew 1-43. 1 TD: Att.-Comp.-Int. 21-9-2 42-29-3 Sacks By Northcutt 1-17; Taylor 1-2. Pit. - Ward 10-135; 6-40 4-36 Miller 8-85, 1 TD: Holmes 3-49, 1 TD: Davenport 4-50.0 4-443 Punts-Avg. Penalties 6-40 5-50 2-23; Davis 2-14; Wilson 1-10; Washington 1-8; Spaeth 1-7; Russell 1-6. Fumbles-Lost 0-0 1-1

32:59

27:01

Time of Poss.

2008 AFC Divisional Playoff Game

Pittsburgh 35, San Diego 24 Jan. 11, 2009 Heinz Field (63,899)

PITTSBURGH — The Steelers advanced to their fourth AFC Championship Game in eight seasons as they defeated the San Diego Chargers 35-24 in an AFC Divisional contest at Heinz Field. Pittsburgh advanced to its 14th career AFC Championship Game with the win.

San Diego struck first on the opening possession of the game, covering 75 yards in only four plays, taking barely two minutes off the game clock. WR Vincent Jackson got behind Steelers' CB lke Taylor and hauled in a 41-vard touchdown reception to give the Chargers a 7-0 lead.

Steelers' WR Santonio Holmes evened the score when he returned a punt 67 yards for a score. San Diego retook the lead, 10-7, courtesy of a 42-yard field goal by K Nate Kaeding.

RB Willie Parker gave the Steelers a 14-10 lead that they would never relinguish with 40 seconds remaining in the first half when he ran into the end zone around left end on a three-yard touchdown scamper.

The Steelers stretched that lead to 21-10 as they drove 77 yards in 13 plays. taking 7:56 off the clock with their opening possession of the third quarter. QB Ben Roethlisberger found TE Heath Miller on an eight-vard touchdown reception to cap the drive.

RB Gary Russell swelled the lead to 28-10 when he plunged across the goal-line from one-yard out in the beginning of the fourth quarter.

San Diego scored two touchdowns, a four-yard reception by WR Legedu Naanee and a 62-yard reception by RB Darren Sproles, sandwiched around a 16-yard touchdown run by Parker, his second score of the evening, to conclude the scoring in favor of the Steelers, 35-24.

Roethlisberger had a very efficient game, completing 17-of-26 passes for 181 vards with one touchdown and a passer rating of 98.4. He improved to 6-2 (.750 pct.) in the playoffs. Parker recorded his first career 100-yard rushing performance in the postseason with 146 yards on 27 attempts (5.4 avg.) with two touchdowns. WR Hines Ward had another big postseason performance with four receptions for 70 yards (17.5 avg.), including a long reception of 41 yards.

Defensively, the Steelers sacked Rivers four times, with LB LaMarr Woodley leading the charge with two sacks. LB James Harrison and DE Brett Keisel had the other two Steelers' sacks. LB Larry Foote had a third-quarter interception, the second of his postseason career.

GAME SUMMARY

STEELERS			7	7	7	14	35		
	TEAM SD PIT SD PIT PIT PIT	Q 1 1 2 2 3 4	TIME 12:59 7:41 1:56 0:40 7:04 12:52	PLAY Jackson 41 pass from Rive Holmes 67 punt return (Re Kaeding 42 FG Parker 3 run (Reed kick) Miller 8 pass from Roethlis Russell 1 run (Reed kick)	ed kick)	,	DRIVE 4-75; 2:01 —; — 7-20; 3:09 7-66; 1:16 13-77; 7:56 2-49: 0:49	SCORE 0-7 7-7 7-10 14-10 21-10 28-10	
	SD PIT SD	4 4 4	9:09 4:11 1:53	Naanee 4 pass from Rivers Parker 16 run (Reed kick) Sproles 62 pass from River	`	,	10-73; 3:43 9-73; 4:58 4-79; 0:50	28-17 35-17 35-24	

TEAM STATISTICS

Steelers

177

4-33

5-43 4

7-44

36:30

0-0

27-17-0

Chargers

15 (1-13-1)

5-12 (42%)

0-0 (0%)

290

15

51-5.7

12-1.3

35-21-1

275

1-4

6-47.2

8-104

23:30

1-1

Pit. - Parker 27-146, 2 TDs; Moore 3-13; Holmes 22 (12-8-2) 2-7; Russell 4-5, 1 TD; Davis 1-0; Leftwich 4-(-2); 6-14 (43%) Clark 1-(-4). 0-2 (0%) 342 PASSING: S.D. - Rivers 35-21-1, 308, 3 TDs. 70-4.9 Pit. - Roethlisberger 26-17-0, 181, 1 TD; Leftwich 165 42-3.9

5-59; Chambers 4-72; Jackson 2-49, 1 TD; Hester 2-13; Manumaleuna 1-14; Bennett 1-6; Naanee 1-4, 1 TD. Pit. - Ward 4-70; Miller 3-37, 1 TD; Washington 3-30; Davis 3-7; Holmes 2-25; Moore 2-12.

RECEIVING: S.D. – Sproles 5-91, 1 TD; Gates

INDIVIDUAL STATISTICS

RUSHING: S.D. – Sproles 11-15; Bennett 1-0.

2008 AFC Championship Game Pittsburgh 23, Baltimore 14 Jan. 18, 2009 Heinz Field (65,350)

PITTSBURGH — The Steelers put themselves in position to become the first NFL franchise to win six Vince Lombardi Trophies when they face the Arizona Cardinals in Super Bowl XLIII on February 1. Pittsburgh earned their second trip to the Super Bowl in four seasons by defeating the Baltimore Ravens 23-14 in the AFC Championship Game at Heinz Field.

Pittsburgh struck first following the opening kickoff, covering 50 yards in seven plays, the key play being a 45-yard pass from QB Ben Roethlisberger to WR Hines Ward. K Jeff Reed connected from 34 yards out to make it 3-0 in favor of Pittsburgh.

Reed would increase the Pittsburgh lead to 6-0 when he nailed his second field goal, this time a 42-yarder, following an interception by Steelers' CB Deshea Townsend.

The Steelers faced a third-and-nine situation from their own 36-vard line barely a minute into the second quarter when Roethlisberger and WR Santonio Holmes teamed up on a 65-yard scoring strike that put the Steelers

Baltimore got on the scoreboard with 2:40 remaining in the first half when RB Willis McGahee ran into the end zone from three yards out to cut the Pittsburgh lead to 13-7.

Reed converted his third field goal of the afternoon, a 46-yarder, with 3:38 left to play in the third quarter to increase the Steelers' lead to 16-7. McGahee's one-yard run with 9:29 to play in regulation allowed Baltimore to creep within two points of the lead, 16-14.

Steelers' S Troy Polamalu ended any thoughts Baltimore had of completing the comeback when he intercepted a QB Joe Flacco pass and took it 40 yard into the end zone to clinch a 23-14 Steelers' victory.

Roethlisberger led the Steelers offensively, completing 16-of-33 passes for 255 yards with one touchdown for a passer rating of 84.8. RB Willie Parker rushed 24 times for 47 yards (2.0 avg.). Holmes caught two passes for 70 yards (35.0 avg.) and one touchdown.

Defensively, the Steelers sacked Flacco three times, including two by LB LaMarr Woodley, his third consecutive postseason game with two-sacks. and one by DE Aaron Smith. Along with Polamalu and Townsend, S Tyrone Carter had the Steelers' other interception. S Ryan Clark forced a fumble near the end of regulation which was recovered by LB Lawrence Timmons.

GAME SUMMARY

Ravens STEELERS		RS	0 6	7 7	0 3	7 7	14 23
TEAM PIT	Q 1	TIME 11:22	PLAY Reed 34 FG			DRIVE 7-50; 3:38	SCORE 3-0
PIT	1	6:11	Reed 42 FG			7-11; 1:19	6-0
PIT	2	13:58	Holmes 65 pass from	Roethlisberge	r (Reed kick)	3-66; 1:37	13-0
BAL	2	2:40	McGahee 3 run (Stov	er kick)		3-17; 0:57	13-7
PIT	3	3:38	Reed 46 FG			11-51; 5:29	16-7
BAL	4	9:29	McGahee 1 run (Stov	er kick)		6-58; 3:09	16-14
PIT	4	4:24	Polamalu 40 intercept	tion return (Re	ed kick)	—; —	23-14

TEAM STATISTICS							
	Ravens Steelers						
1st Downs	13 (5-6-2)	11 (1-9-1)					
3rd Downs	3-13 (23%)	7-18 (39%)					
4th Downs	0-1 (0%)	0-0 (0%)					
Total Net Yards	198	275					
Plays-Avg.	58-3.4	65-4.2					
Rushing Yards	73	52					
Rush AttAvg.	25-2.9	28-1.9					
Passing Yards	125	223					
AttCompInt.	30-13-3	33-16-0					
Sacks By	4-32	3-16					
Punts-Avg.	7-40.9	7-37.7					
Penalties	6-53	6-67					
Fumbles-Lost	3-1	2-1					
Time of Poss.	26:51	33:09					

INDIVIDUAL STATISTICS

RUSHING: Bal. - McGahee 20-60, 2 TDs: Clayton 1-16; McClain 1-3; Rice 1-2; Flacco 2-(-8). Pit. - Parker 24-47; Moore 1-6; Washington 1-1; Roethlisberger 2-(-2).

PASSING: Bal. - Flacco 30-13-3, 141, Pit. -Roethlisberger 33-16-0, 255, 1 TD.

RECEIVING: Bal. - Rice 3-43; Mason 3-41; Heap 3-26; Clayton 2-18; McGahee 2-13. Pit. -Miller 3-62: Ward 3-55: Washington 3-21: Holmes 2-70, 1 TD; Sweed 2-20; Davis 1-20; Moore 1-9; Parker 1-(-2).

2010 AFC Divisional Playoff Game

Pittsburgh 31, Baltimore 24 Jan. 15, 2011 Heinz Field (64,879)

PITTSBURGH — Down 14 points at halftime, the Steelers rallied to score 24 second-half points to beat the Baltimore Ravens in the AFC Divisional Playoff Game. With the victory. Pittsburgh improved to 3-0 all-time against the Ravens in the postseason. The Steelers advanced to their 15th AFC Championship game since 1970 and for the fifth time since 2001.

The Steelers got off to a hot start as RB Rashard Mendenhall scored from one-yard out on the Steelers' first drive of the game. It was Mendenhall's first career postseason rushing touchdown. The Ravens responded with a 10-play drive that was capped off with a 14-yard touchdown run by RB Ray

The Ravens went up 14-7 when DE Cory Redding returned QB Ben Roethlisberger's fumble 13 yards for a touchdown. And following another Steelers' turnover, QB Joe Flacco found TE Todd Heap for a four-yard touchdown and a 21-7 Ravens' lead at halftime.

Early in the third guarter the Steelers defense took over the game, forcing turnovers on three consecutive Ravens' possessions. After a fumble by Rice, Roethlisberger found TE Heath Miller for a nine-vard score to cut the lead 21-14. S Ryan Clark then posted his first career postseason interception, picking off Flacco to set the Steelers up in Ravens' territory. Roethlisberger then found WR Hines Ward for an eight-vard touchdown and the game was tied 21-21. Roethlisberger finished the game with 226 yards passing with two touchdowns and no interceptions.

Another Ravens fumble led to K Shaun Suisham's 35-vard field goal. which gave the Steelers a 24-21 lead. But the Ravens tied the game on K Billy Cundiff's 24-yard field goal late in the fourth guarter. The Steelers took over with less than four minutes left in the game, and they faced a third-and-19 from their own 38-yard line. Roethlisberger found rookie WR Antonio Brown streaking down the sideline for a 58-vard completion to set up Mendenhall's game-winning one-yard touchdown run, his second of the game.

The Steelers defense limited the Ravens to just 126 yards, the secondlowest total in team postseason history. The defense had five sacks, including three by **LB James Harrison**, forced three turnovers and held the Ravens to just 28 yards in the second half.

GAME SUMMARY

Ravens			14	7	0	3	24	
STEELERS		RS	7	0	14	10	31	
	TEAM	a	TIME	PLAY			DRIVE	SCORE
	PIT	1	6:18	Mendenhall 1 run (Suisham	kick)		10-80; 6:04	7-0
	BAL	1	1:20	Rice 14 run (Cundiff kick)	i idolo,		10-69: 4:58	7-7
	BAL	1	0:53	Redding 13 fumble return (Cundif	f kick)	—; —	7-14
	BAL	2	5:43	Heap 4 pass from Flacco (0	Cundiff	kick)	6-16; 3:02	7-21
	PIT	3	9:11	Miller 9 pass from Roethlish	erger	(Suisham kick)	2-23; 0:53	14-21
	PIT	3	1:21	Ward 8 pass from Roethlish	erger	(Suisham kick)	4-25; 2:17	21-21
	PIT	4	12:15	Suisham 35 FG			8-6; 3:49	24-21
	BAL	4	3:54	Cundiff 24 FG			5-23; 2:01	24-24
	PIT	4	1:33	Mendenhall 2 run (Suisham	kick)		11-65; 2:21	31-24

Steelers

TEAM STATISTICS

Ravens

12 (2-8-2)

0-1 (0%)

126

35

91

6-34

4-53.8

6-74

25.32

2-2

53-2.4

18-1.9

30-16-1

5-12 (42%)

1st Downs

3rd Downs

4th Downs

Plays-Avg.

Total Net Yards

Rushing Yards

Rush Att.-Avg.

Passing Yards

Att.-Comp.-Int.

Sacks By

Punts-Ava.

Fumbles-Lost

Time of Poss.

Penalties

RUSHING: Bal. - Rice 12-32. 1 TD: McGahee 2-(-1). Pit. - Mendenhall 20-46, 2 TDs;

04 (7 44 0)	4 4: Flagge 2 / 4) Dit Mandanhall 20 46 2 TDay
21 (7-11-3)	4-4; Flacco 2-(-1). Pit. – Mendenhall 20-46, 2 TDs;
7-14 (50%)	Moore 2-12; Roethlisberger 6-11; Redman 1-4;
1-1 (100%)	Wallce 2-(-2).
263	
69-3.8	PASSING: Bal. – Flacco 30-16-1, 125, 1 TD.
71	Pit. – Roethlisberger 32-19-0, 226, 2 TDs.
31-2.3	
192	RECEIVING: Bal. – Rice 7-32; Heap 3-43,
32-19-0	1 TD; Houshmandzadeh 3-38; McGahee 2-14;
5-34	Boldin 1-(-2). Pit. – Miller 5-39, 1 TD; Sanders
4-48.5	4-54; Brown 3-75; Ward 3-25, 1 TD; Wallace 3-20;
9-93	Mendenhall 1-13.

2-2

34:28

INDIVIDUAL STATISTICS

Pittsburgh Steelers Playoff Summaries

2010 AFC Championship Game

Pittsburgh 24, New York Jets 19 Jan. 23, 2011 Heinz Field (66,662)

PITTSBURGH — The Pittsburgh Steelers advanced to their eighth Super Bowl with a 24-19 victory over the New York Jets in the AFC Championship at Heinz Field. The eight trips to the Super Bowl are tied for the most in NFL history with the Dallas Cowboys, and the Steelers' eight wins in an AFC Championship Game are the most in conference history.

The Steelers grabbed a 7-0 lead on the opening drive of the game as RB Rashard Mendenhall capped off the 15-play drive with a one-yard rushing touchdown. Mendenhall finished with a game-high 121 yards rushing, which is the sixth-most in team postseason history.

K Shaun Suisham added to the Steelers' lead with his 20-yard field goal in the second guarter to make it 10-0, and with two minutes left in the half, QB Ben Roethlisberger scored on a two-vard touchdown run to give the Steelers a 17-0 lead. It was Roethlisberger's third career postseason rushing

On the Jets' ensuing drive, **CB lke Taylor** posted a sack and forced fumble. both career firsts in the postseason, and CB William Gay returned the fumble 19 yards to make it 24-0. It was Gay's first career postseason touchdown and the first defensive touchdown for Pittsburgh in the postseason since LB James Harrison's 100-yard interception return for touchdown in Super Bowl

The Jets got on the board just prior to halftime when K Nick Folk connected from 42 yards out to trim the lead to 24-3. On the Jets' first drive of the second half. QB Mark Sanchez found WR Santonio Holmes for a 45-vard touchdown pass to cut the lead to 24-10. Following a goal-line stand by the Steelers' defense, Roethlisberger fumbled the first snap and was tackled in the end

On the Jets' next drive, Sanchez found WR Jericho Cotchery for a fourvard touchdown to make it 24-19 with three minutes left in the game. The Steelers converted on two key third-downs on their ensuing drive, including the game-winning first down reception by WR Antonio Brown to seal their second AFC Championship in the last three seasons.

Pittsburgh improved to 5-1 in the postseason under **Head Coach Mike** Tomlin with the victory. Tomlin joined Hall of Famer Joe Gibbs as the only head coaches to reach two Super Bowls in their first four seasons as a head

GAME SUMMARY

Jets STEE	LEI	RS	0 7 1	3 17	7 0	9	19 24
TE 4.14	_	T1145	DI AV			DDIVE	00005
TEAM	Q	TIME	PLAY			DRIVE	SCORE
PIT	1	5:54	Mendenhall 1 run (Suisham	ı kick)		15-66; 9:06	7-0
PIT	2	6:51	Suisham 20 FG			8-60; 3:41	10-0
PIT	2	2:00	Roethlisberger 2 run (Suish	am kick)		7-66; 3:57	17-0
PIT	2	1:13	Gay 19 fumble return (Suish	ham kick)		—; —	24-0
NYJ	2	0:09	Folk 42 FG			7-44; 1:04	24-3
NYJ	3	12:13	Holmes 45 pass from Sancl	hez (Folk	kick)	5-90; 2:47	24-10
NYJ	4	7:38	Safety (Roethlisberger tack	led in end	zone)	—; —	24-12
NYJ	4	3:06	Cotchery 4 pass from Sanc	hez (Folk	kick)	10-58; 4:32	24-19

TEAM STATISTICS

	JE12	Steelers
1st Downs	17 (2-12-3)	23 (10-9-4)
3rd Downs	5-14 (36%)	6-11 (55%)
4th Downs	2-3 (67%)	0-1 (0%)
Total Net Yards	289	287
Plays-Avg.	57-5.1	64-4.5
Rushing Yards	70	166
Rush AttAvg.	22-3.2	43-3.9
Passing Yards	219	121
AttCompInt.	33-20-0	19-10-2
Sacks By	2-12	2-14
Punts-Avg.	4-36.5	1-38.0
Penalties	6-50	4-25
Fumbles-Lost	2-1	3-0
Time of Poss.	25:19	34:41

INDIVIDUAL STATISTICS

RUSHING: N.Y. - Greene 9-52; Tomlinson 9-16: Sanchez 3-6: Cotchery 1-(-4). Pit. -Mendenhall 27-121, 1 TD; Redman 4-27; Roethlisberger 11-21, 1 TD; Moore 1-(-3). PASSING: N.Y. - Sanchez 33-20-0, 233, 2 TDs.

Pit. - Roethlisberger 19-10-2, 133.

RECEIVING: N.Y. - Keller 8-64; Cotchery 5-33, 1 TD: Edwards 3-50: Holmes 2-61, 1 TD: Smith 2-25. Pit. - Miller 2-38; Mendenhall 2-32; Ward 2-14: Sanders 1-20: Brown 1-14: Moore 1-9: Wallace 1-6

2011 AFC Wild Card Game

Denver 29, Pittsburgh 23 (OT) Jan. 8, 2012

Sports Authority Field at Mile High (75,970)

DENVER — QB Tim Tebow and WR Demarvius Thomas connected on an 80-yard touchdown on the first play in overtime to beat the Pittsburgh Steelers 29-23 in the AFC Wild Card Game. It was the fasted ending in NFL history for any overtime game.

The Steelers got off to a fast start, moving the football into Denver territory on their first two possessions. But they had to settle for two field goals. K Shaun Suisham connected on a 45-varder to give the Steelers a 3-0 lead, and with less than a minute remaining in the first quarter, Suisham connected on a 38-yard field goal to put the Steelers up 6-0.

But the Broncos would score 20 unanswered points. Tebow found WR Eddie Royal for a 30-yard touchdown to give the Broncos a 7-6 lead. Tebow then scored on an eight-vard run less than three minutes later to give the Broncos a 14-6 lead. K Matt Prater connected on two field goals of 20 and 28 yards before halftime to give the Broncos a 20-6 lead going into the break.

The Steelers though would mount a comeback, WR Mike Wallace scored on a one-yard run midway through the third quarter to cut the lead 20-13. Prater added a 35-yard field goal to give the Broncos a 23-13 lead but the Steelers answered with another Suisham field goal.

Trailing 23-16, the Steelers defense forced RB Willis McGahee to fumble, giving QB Ben Roethlisberger a short field. Roethlisberger found WR Jerricho Cotchery for a 31-yard touchdown to tie the game 23-23.

The Steelers had a chance to win the game in regulation, but Roethlisberger was sacked on two of the team's final three plays, forcing overtime. After Suisham's kickoff sailed through the uprights, the Broncos took over at their own 20-yard line. Tebow threw the touchdown to Thomas on the very next

Despite the loss, the Steelers held each Bronco running back to less than 100 yards rushing. The Steelers have not allowed a single running back to rush for more than 100 yards in 18-consecutive postseason games, the longest current streak in the NFL.

Roethlisberger became just the second player in team history to throw for more than 3,000 yards in the postseason.

GAME SUMMARY

SIEELERS		6	U	1	10	U	23		
	Brond	os		0	20	0	3	6	29
	TEAM	Q	TIME	PLAY			DRIVE	SC	ORE
l	PIT	1	11:14	Suisham 45 y	d. FG		8-53; 3:46		3-0
l	PIT	1	0:23	Suisham 38 y	d. FG		12-47; 5:50		6-0
l	DEN	2	13:24	Royal 30 yd. p	oass from Tebov	v (Prater kick)	5-80; 1:59		6-7
l	DEN	2	10:36	Tebow 8 yd. r	un (Prater kick)		4-73; 2:18		6-14
l	DEN	2	7:30	Prater 20 yd.	FG		4-16; 1:44		6-17
	DEN	2	1:05	Prater 28 yd.	FG		8-59; 4:04		6-20
l	PIT	3	4:29	Wallace 1 yd.	run (Suisham k	ick)	11-87; 5:56	1	13-20
	DEN	4	13:10	Prater 35 yd.	FG		12-63; 6:19	1	13-23
l	PIT	4	9:59	Suisham 37 y	d. FG		7-61; 3:11	1	16-23
	PIT 23-23	4	3:48	Cotchery 31 y	d. pass from Ro	ethlisberger (Suisham kick)	7-55;	3:47
	DEN	5	14:49	Thomas 80 yo	d. pass from Teb	oow	1-80; 0:11	2	23-29

TEAM STATISTICS

CTEEL EDG

INDIVIDUAL STATISTICS

	Steelers	Broncos
1st Downs	21 (9-11-1)	18 (6-9-3)
3rd Downs	7-16 (44%)	3-10 (30%)
4th Downs	0-1 (0%)	0-0 (0%)
Total Net Yards	400	447
Plays-Avg.	68-5.9	55-8.1
Rushing Yards	156	131
Rush AttAvg.	23-6.8	34-3.9
Passing Yards	289	316
Sacks	0-0	5-45
AttCompInt.	40-22-1	21-10-0
Punts-Avg.	4-46.0	4-41.0
Penalties	6-61	5-30
Fumbles-Lost	2-0	2-1
Time of Poss.	31:06	29:05

RUSHING: Pit. - Redman 17-121: Brown 1-18: Roethlisberger 3-15; Clay 1-1; Wallace 1-1, 1 TD. Den. - McGahee 19-61; Tebow 10-50, 1 TD; Ball 4-11; Decker 1-9.

PASSING: Pit. - Roethlisberger 40-22-1, 289. 1 TD. Den. - Tebow 21-10-0, 316, 2 TDs.

RECEIVING: Pit. - Sanders 6-81: Brown 5-70: Miller 5-60; Wallace 3-26; Redman 2-21; Cotchery 1-31. 1 TD. Den. - Thomas 4-204: 1 TD: Royal 3-49. 1 TD: Fells 2-57: Ball 1-6

2014 AFC Wild Card Game

Baltimore 30, Pittsburgh 17 Jan. 3, 2015 Heinz Field (62,780)

PITTSBURGH – QB Joe Flacco's 21-yard touchdown pass to TE Crockett Gillmore midway through the fourth quarter sealed the victory for Baltimore in the AFC Wild Card Game at Heinz Field.

Pittsburgh moved the ball well in the first half but only managed to come away with three field goals by **K Shaun Suisham** (45, 22 and 47). Baltimore RB Bernard Pierce scored on a five-yard run and K Justin Tucker connected on a 28-yard field goal to give Baltimore its 10 points of the first half, and the Ravens led 10-9 at the break.

Tucker connected from 45 yards early in the third quarter to put Baltimore up 13-9. Flacco threw an 11-yard touchdown pass to WR Torrey Smith midway through the third quarter to give the Ravens a 20-9 advantage.

The Steelers got a splash play from their defense early in the fourth quarter when rookie **DE Stephon Tuitt** recovered a Ravens' fumble. **QB Ben Roethlisberger** then connected with **WR Antonio Brown** for a 44-yard gain and rookie **WR Martavis Bryant** for a six-yard touchdown to cut the lead to 20-15.

Baltimore responded with a 52-yard field goal by Tucker to increase the Ravens' lead to 23-15. On the Steelers' ensuing drive, Roethlisberger was picked off by LB Terrell Suggs. On Baltimore's next play, Flacco hit Gillmore for the game-deciding touchdown.

The Steelers tried to rally but Roethlisberger was picked off in the end zone. A blocked punt for a safety by **S Shamarko Thomas** cut the Ravens' lead to 30-17.

Trailing by 13, Pittsburgh took over with less than two minutes remaining. **TE Heath Miller** fumbled and the Ravens secured the football and took over at the Pittsburgh 38-yard line. Baltimore then went into its victory formation.

RB Le'Veon Bell, the team's MVP, wasn't able to suit up due to a knee injury.

GAME SUMMARY

Ravens	0 1	10	10	10	30
STEELERS	3	6	0	8	17
TEAM Q TIME	PLAY			DRIVE	SCORE
PIT 1 1:29	Suisham 45 yd. FG			9-33; 5:36	3-0
BAL 2 12:28	Pierce 5 yd. run (Tucker ki	ick)		8-80; 4:01	3-7
PIT 2 5:40	Suisham 22 yd. FG			12-82; 6:48	6-7
BAL 2 2:41	Tucker 28 yd. FG			10-70; 2:59	6-10
PIT 2 0:37	Suisham 47 yd. FG			9-53; 2:04	9-10
BAL 3 10:06	Tucker 45 yd. FG			9-57; 4:54	9-13
BAL 3 4:13	T. Smith 11 yd. pass from	Flacco (Tuc	ker kick)	6-69; 3:25	9-20
PIT 4 11:01	Bryant 6 yd. pass from Roeth	hlisberger (P	ass failed)	2-45; 0:50	15-20
BAL 4 8:47	Tucker 52 yd. FG			7-29; 2:14	15-23
BAL 4 7:56	Gilmore 21 yd. pass from	Flacco (Tuc	ker kick)	1-21; 0:07	15-30
PIT 4 1:56	Punt block by S. Thomas out	t of end zone	for safety		17-30

TEAM STATISTICS INDIVIDUAL STATISTICS

I EAW	9 IAI 19 I	103	INDIVIDUAL STATISTICS			
F	Ravens	Steelers	RUSHING: Bal Forsett 16-40; Flacco	1		
1st Downs	19	22	8-8; Pierce 1-5, 1 TD. Pit Harris 9-25; Tate	3		
3rd Downs 4	-11 (36%)	5-16 (31%)	5-19; Roethlisberger 2-16; Bryant 1-6; Johnson	4		
4th Downs 1	-1 (100%)	2-3 (67%)	1-3; Archer 1-(-1).	т		
Total Net Yards	s 299	387	PASSING: Bal Flacco 29-18-0, 259, 2) P		
Plays-Avg.	55-5.4	72-5.4	TDs. Pit. – Roethlisberger 45-31-2, 334, 1 TD			
Rushing Yards	53	68	Gradkowski 3-2-0, 22.	-		
Rush AttAvg.	25-2.1	19-3.6	RECEIVING: Bal Smith Sr. 5-101	ľ		
Passing Yards	246	319	Daniels 4-70; T. Smith 2-28, 1 TD; Juszczyk 2-16	P		
AttCompInt.	. 29-18-0	348-33-2	Gilmore 1-21, 1 TD; Brown 1-9; Forsett 1-7; Aiker	Α.		
Sacks By	5-37	1-13	1-4; Jones 1-3. Pit. – Brown 9-117; Miller 6-76	S		
Punts-Avg.	2-24.5	3-38.3	Wheaton 5-66; Bryant 5-61, 1 TD; Archer 3-15	F		
Penalties	2-14	8-114	Tate 2-9; Harris 2-6; Heyward-Bey 1-6.	P		
Fumbles-Lost	2-1	2-1		F		
Time of Poss.	24:43	35:17				

2015 AFC Wild Card Game

Pittsburgh 18, Cincinnati 16 Jan. 9, 2016

Paul Brown Stadium (63,257)

CINCINNATI, Ohio – K Chris Boswell connected on a game-winning 35-yard field goal with 14 seconds remaining in the game to beat the Bengals, 18-16, in the AFC Wild Card Game at Paul Brown Stadium.

Pittsburgh led 15-0 after three quarters, thanks to three Boswell field goals and a 10-yard touchdown pass from **QB Ben Roethlisberger** to **WR Martavis Bryant**.

The Steelers defense also forced three turnovers (one interception and two fumbles) in the first three quarters to help give Pittsburgh the 15-point advantage.

On the final play of the third quarter, Roethlisberger injured his shoulder, and he was taken to the locker room to be evaluated. On Cincinnati's ensuing possession, RB Jeremy Hill scored on a one-yard run to cut the lead to 15-7.

After a Steelers' punt, the Bengals marched into Steelers' territory where K Mike Nugent made a 36-yard field goal to cut Pittsburgh's lead to 15-10.

Shortly after the two-minute warning, Cincinnati took a 16-15 lead when QB AJ McCarron threw a 25-yard touchdown pass to WR A.J. Green. On Pittsburgh's ensuing drive, **QB Landry Jones**, filling in for Roethlisberger, was picked off by LB Vontaze Burfict.

LB Ryan Shazier though would force a fumble on Hill, which was recovered by **CB Ross Cockrell**, giving the Steelers one more chance. Roethlisberger came back into the game and led the team on a nine-play, 74-yard drive that was capped off by Boswell's game-winning 35-yarder.

GAME SUMMARY

STEE! Benga		_	0 0	6 0	9 0	3 16	18 16
TEAM	Q	TIME	PLAY			DRIVE	SCORE
PIT	2	2:27	Boswell 39 yd. FG			6-20; 2:30	3-0
PIT	2	0:33	Boswell 30 yd. FG			9-63; 1:16	6-0
PIT	3	10:09	Boswell 34 yd. FG			5-47; 2:04	9-0
PIT	3	5:02	Bryant 10 yd. pass fro	m Roethlisberger	(Pass failed)	6-82; 3:29	15-0
CIN	4	13:57	Hill 1 yd. run (Nuge	ent kick)		3-46; 0:50	15-7
CIN	4	5:12	Nugent 36 yd. FG			13-70; 5:59	15-10
CIN	4	1:50	Green 25 yd. pass	from McCarro	n (Run failed)	7-45; 1:38	15-16
CIN	4	0:14	Boswell 35 yd. FG		, ,	9-74; 1:09	18-16

TEAM STATISTICS			INDIVIDUAL STATISTICS
	Steelers	Bengals	RUSHING: Pit Todma
vns	21	19	11-65; Toussaint 17-58; Brya

	Ottobiois	Deligais	RUSHING. FIL IUUIIIAII
1st Downs	21	19	11-65; Toussaint 17-58; Bryant
3rd Downs 2	2-13 (15%)	5-15 (33%)	1-44. Cin Hill 12-50, 1 TD;
4th Downs	1-1 (100%)	1-1 (100%)	Bernard 6-28; McCarron 5-9;
Total Net Yards	s 369	279	Burkhead 1-4. PASSING: Pit Roethlis-
Plays-Avg.	69-5.3	68-4.1	berger 31-18-0, 229, 1 TD;
Rushing Yards	167	91	Jones 5-2-1, 11. Cin McCar-
Rush AttAvg.	29-5.8	24-3.8	ron 41-23-1, 212, 1 TD.
Passing Yards	202	188	RECEIVING: Pit Brown 7-119; Bryant 5-29, 1 TD; Tous-
AttCompInt.	. 36-20-1	41-23-1	saint 4-60; Wheaton 2-23; Miller
Sacks By	3-24	4-38	2-9. Cin Green 5-71, 1 TD; Ei-
Punts-Avg.	7-41.9	6-42.5	fert 5-58; Jones 4-32; Hill 3-27;
Penalties	10-142	8-79	Sanu 3-17; Bernard 2-2; Burk-
Fumbles-Lost	2-1	5-3	head 1-5.
Time of Poss.	30:37	29:23	

Pittsburgh Steelers Playoff Summaries

2015 AFC Divisional Playoff
Denver 23, Pittsburgh 16
Jan. 17, 2016
Sports Authority Field at Mile High (79,956)

DENVER – The Broncos beat the Steelers 23-16 in the 2015 AFC Divisional Playoff at Sports Authority Field at Mile High.

Denver K Brandon McManus connected on two first quarter field goals to give the Broncos an early 6-0 lead. Pittsburgh took a 7-6 lead late in the first quarter on **RB Fitzgerald Toussaint**'s one-yard touchdown run.

K Chris Boswell made a 43-yard field goal early in the second quarter to extend the Steelers' lead to 10-6. McManus' 51-yard field goal as time expired in the first half cut Pittsburgh's lead to 10-9 at the break.

Teams exchanged field goals in the third quarter, and the Steelers led 13-12 heading into the final period. Pittsburgh traveled to Denver's 34-yard line early in the fourth quarter, but CB Bradley Roby forced a fumble on Toussaint that was recovered by DE DeMarcus Ware.

QB Peyton Manning then led Denver on a 13-play drive that was capped off by RB C.J. Anderson's one-yard run. After a successful two-point conversion, Denver led 20-13.

The Broncos held the Steelers on fourth down. McManus made a 45-yard field goal to extend Denver's lead to 23-13. Boswell made a 47-yard field goal with 19 seconds remaining in the game to cut the lead to 23-16 but Pittsburgh's onside kick attempt was recovered by Denver, ending the game.

GAME SUMMARY

STEEL	STEELERS		7	3	3	3	16
Bronc	Broncos		6 3		3	11	23
TEAM	Q	TIME	PLAY			DRIVE	SCORE
DEN	1	11:21	McManus 28 yd. FC	}		5-20; 1:57	0-3
DEN	1	3:40	McManus 41 yd. FC	}		4-8; 1:26	0-6
PIT	1	1:22	Toussaint 1 yd. run	(Boswell kick)	5-80; 2:18	7-6
PIT	2	10:19	Boswell 43 yd. FG			7-60; 3:53	10-6
DEN	2	0:00	McManus 51 yd. FC	}		11-62; 3:1	4 10-9
PIT	3	9:32	Boswell 28 yd. FG			8-69; 2:19	13-9
DEN	3	2:45	McManus 41 yd. FG	3		7-30; 3:08	13-12
DEN	4	3:00	Anderson 1 yd. run	(Pass to Tho	mas)	13-65; 6:5	2 13-20
DEN	4	0:53	McManus 45 yd. FG	3		4-3; 0:56	13-23
PIT	4	0:19	Boswell 47 yd. FG			4-51; 0:34	16-23

TEAM STATISTICS

	Steelers	Broncos
1st Downs	16	19
3rd Downs 2-	-12 (17%)	3-15 (20%)
4th Downs	0-2 (0%)	0-1 (0%)
Total Net Yards	396	324
Plays-Avg.	59-6.7	71-4.6
Rushing Yards	85	109
Rush AttAvg.	19-4.5	33-3.3
Passing Yards	311	215
AttCompInt.	37-24-0	37-21-0
Sacks By	1-7	3-28
Punts-Avg.	6-39.7	6-47.0
Penalties	5-38	4-49
Fumbles-Lost	2-1	1-0
Time of Poss.	28:27	31:33

INDIVIDUAL STATISTICS

RUSHING: Pit. - Bryant 2-40; Toussaint 12-39, 1 TD; Todman 5-6. Den. - Anderson 15-72, 1 TD; Hillman 16-38; Manning 2-(-1).

PASSING: Pit. - Roethlisberger 37-24-0, 339. Den. - Manning 37-21-0, 222.

RECÉIVING: Pit. - Bryant 9-154; Wheaton 5-30; Toussaint 3-2; Heyward-Bey 2-64; Coates 2-61; James 1-22; Miller 1-5; Spaeth 1-1. Den. - Sanders 5-85; Thomas 4-40; Fowler 2-35; Latimer 2-18; Green 2-14; Anderson 2-11; Daniels 2-10; Norwood 1-10; Caldwell 1-(-1).

Super Bowl IX Pittsburgh 16, Minnesota 6 January 12, 1975 (80,997)

NEW ORLEANS — The Steelers made their first appearance in the Super Bowl and captured their first NFL Championship with a 16-6 victory.

The veteran Vikings, meanwhile, had been to the Super Bowl twice before. The Vikings had a savvy leader in quarterback Fran Tarkenton. The Steelers had a strong defense but their quarterback, Terry Bradshaw, was unproven.

The first half was dominated by both defenses. Pittsburgh concentrated on the middle of the Minnesota defensive line. One defensive tackle, Ernie Holmes, played over Vikings' center Mick Tingelhoff, while the other tackle, Joe Greene, lined up at an angle pointed directly at Tingelhoff. Holmes sometimes took on the Vikings' center directly, allowing Greene to knife through and pursue Tarkenton. At other times, Greene would smash into Tingelhoff while Holmes looped behind him.

The only score in the first half was a safety registered by the Pittsburgh Steelers. Fran Tarkenton fumbled a handoff to Dave Osborn, scrambled to recover the ball in the end zone, and was downed by Pittsburgh defensive end Dwight White.

Leading 2-0, Pittsburgh kicked to Minnesota to open the second half and the Vikings' Bill Brown fumbled and Marv Kellum recovered for Pittsburgh at the Minnesota 30. The Steelers took four plays to go the distance, with Franco Harris taking the ball in from the 9.

Harris was named game MVP. He ran for 158 yards on 34 tries, both new highs for the Super Bowl, and Rocky Bleier added 65 yards on 17 carries. Minnesota, meanwhile, managed only 17 yards rushing.

Denied on the ground, the Vikings weren't much better in the air. Tarkenton, under constant pressure from Greene, Holmes, White, and L.C. Greenwood, completed only 11-of-26 attempts for 102 yards—an average of fewer than four yards per pass.

Despite their dominance, Pittsburgh's 9-0 lead was far from safe, and it narrowed to 9-6 in the final quarter when Matt Blair blocked Bobby Walden's punt, and Terry Brown recovered in the end zone.

After that touchdown, Pittsburgh put the game on ice with a drive that began on its 34. The big play of the drive was a 30-yard toss from Bradshaw to Larry Brown, who later scored the final TD.

Soon after the ensuing kickoff, Pittsburgh's Mike Wagner intercepted a Tarkenton pass, and the Steelers held possession until the game was nearly over.

GAME SUMMARY

STEELERS

Vikings		0	0	0	6	6
TEAM	Q	PLAY			DRIVE	SCORE
PIT	2	Safety (White downed Tarkenton in end zone)			_	2-0
PIT	3	Harris 9 run (Gerela kick)			4-30, 1:24	9-0
MIN	4	Brown Recovered blocked punt (kick	failed)		_	9-6
PIT	4	Brown 4 pass from Bradshaw (Gerel	a kick)		11-66, 6:47	16-6

TEAM STATISTICS

30:36

First Downs

Third Downs

Plays-Avg.

Att.-Avg.

Fourth Downs

Total Net Yards

Rushing Yards

Passing Yards

Sacked by Opp

Punts-Ava.

Fumbles-Lost

Time of Poss.

Penalties

Pass.-Att.-Comp

INDIVIDUAL STATISTICS RUSHING: Pit. - Harris 34-158. 1 TD: Bleier


Steelers	Vikings	
17 (11-5-1)	9 (2-5-2)	(
7-18	5-12	
0-0 (0%)	0-0 (0%)	
333	119	
73-4.6	47-2.5	
249	17	
57-4.4	21-0.8	
84	102	
2-12	0-0	
14-9-0	26-11-3	
7-34.7	6-37.2	
8-122	4-18	
4-2	3-2	

29:24

RUSHING: Pit. - Harris 34-158, 1 TD; Bleier 17-65; Bradshaw 5-33; Swann 1-(-7). **Min.** - Foreman 12-18; Tarkenton 1-0; Osborn 8-(-1).

PASSING: Pit. - Bradshaw 14-9-0, 96, 1 TD. **Min**. - Tarkenton 26-11-3, 102.

RECEIVING: Pit. - Brown 3-49, 1 TD; Stallworth 3-24; Bleier 2-11; Lewis 1-12. **Min**. - Foreman 5-50; Voigt 2-31; Osborn 2-7; Gilliam 1-16; Reed 1-(-2-9.



The Steelers celebrate their safety against Vikings' quarterback Fran Tarkenton in Super Bowl IX.

Pittsburgh Steelers Playoff Summaries

Cowboys

STEELERS

Super Bowl X
Pittsburgh 21, Dallas 17
January 18, 1976
(80,197)

MIAMI — What were, at the time, the two most popular teams in the NFL met in Super Bowl X, and the contrast between their styles was as great as the hue of their jerseys.

The glitzy, white-clad Dallas Cowboys—"America's Team"—combined a high-tech offense and a state-of-the-art Flex Defense to put on a dazzling show each Sunday. They were easy to like, and for once, they even had something of an underdog aura, having reached the Super Bowl as a Wild Card team. The black-clad Pittsburgh Steelers, out to defend their Super Bowl victory of the year before, lived by a Steel-hard defense occasionally spelled by a grind-it-out running attack that would have been at home in the NFL of the 1930s.

The Cowboys struck first when Roger Staubach zeroed in on Drew Pearson for a 29-yard touchdown pass.

Before the end of the quarter, Pittsburgh evened the score on a seven-yard pass from Terry Bradshaw to tight end Randy Grossman. Setting up the score was a 32-yard pass to Lynn Swann, whose health was questionable because of a concussion he had suffered in the AFC Championship Game. Swann outleaped a Dallas defender, then magically kept both feet inside the sideline to make his catch.

Dallas reclaimed the lead at 10-7 only 15 seconds into the second quarter when Toni Fritsch booted a 36-yard field goal.

Later, Pittsburgh's Roy Gerela, playing at less than 100 percent because of a cracked rib he suffered making a tackle on the opening kickoff, shanked a field-goal try and Dallas went to the locker room with a 10-7 lead.

Defense continued to dominate in the scoreless third quarter. Pittsburgh sacked Staubach seven times during the game and forced him to scramble on numerous occasions. Moreover, they pressured him into an uncharacteristic 3 interceptions.

One of the interceptions set up another field-goal try by Gerela, but he pulled it left from 33 yards. Dallas safety Cliff Harris mockingly patted him on the helmet, only to be unceremoniously dumped on his hip pads by irate Pittsburgh linebacker Jack Lambert. The inspired Steelers dominated after that.

In the fourth quarter, Steelers reserve fullback Reggie Harrison blocked Mitch Hoopes's punt. The ball rolled through the end zone for a safety to cut the Cowboys' lead to 10-9. Gerela, who'd donned a corset to protect his ribs, regained his kicking touch with field goals of 36 and 18 yards to put the Steelers in front 15-10.

With 3:02 left in the game, Bradshaw lofted a long pass to game MVP Swann, who caught the ball at the five and took it over the goal line to complete a 64-yard lightning strike. Swann finished the day with 161 yards on four catches, a 40.3 average-per-catch. Gerela missed the extra point.

It took Staubach only 1:14 to get the touchdown back, completing a drive with a 34-yard bulls-eye to Percy Howard—the only pass Howard caught during his entire career.

Terry Hanratty replaced Bradshaw, still woozy from the hit suffered after his touchdown pass to Swann, but the Steelers were stalled on a fourth-and-9 at the Dallas 41 with almost a minute and a half to go. Coach Noll feared a blocked kick and called for a Rocky Bleier run that gained only 2 yards. Noll was gambling that his defense could stop the Cowboys.

Trailing only 21-17, Staubach had the ball back with more time than he usually needed to negotiate 61 yards. The Cowboys reached Pittsburgh's 38. With five seconds left, Staubach launched his final pass into the end zone. Steelers Mike Wagner batted the ball, which was caught by the Steelers, Glen Edwards and the Steelers had their second consecutive Super Bowl victory.

GAME SUMMARY

_				
TEAM	Q	PLAY	SCORE	
DAL	1	D. Pearson 29 pass from Staubach (Fritsch kick)	0-7	
PIT	1	Grossman 7 pass from Bradshaw (Gerela kick)	7-7	
DAL	2	Fritsch 36 FG	7-10	
PIT	4	Safety, Harrison blocks kick	9-10	
PIT	4	Gerela 36 FG	12-10	
PIT	4	Gerela 18 FG	15-10	
PIT	4	Swann 64 pass from Bradshaw (kick failed)	21-10	

TEAM STATISTICS

	Cowboys	Steelers						
First Downs	14 (6-8-0)	13 (7-6-0)						
Third Downs	4-15 (27%)	8-21 (38%)						
Total Net Yards	270	339						
Plays-Avg.	62-4.4	67-5.1						
Rushing Yards	108	149						
AttAvg.	31-3.5	46-3.2						
Passing Yards	162	209						
PassAttComp	. 24-15-3	19-9-0						
Punts-Avg.	7-35	4-39.8						
Fumbles-Lost	4-0	4-0						
Penalties-Yds.	2-20	0-0						

INDIVIDUAL STATISTICS

RUSHING: Dal. - Newhouse 16-56; Staubach 5-22; Dennison 5-16; Pearson 5-14. Pit. - Harris 27-82; Bleier 15-51; Bradshaw 4-16.

PASSING: Dal. - Staubach 24-15-3 204, 2 TD. **Pit**. - Bradshaw 19-9-0 209, 2 TD.

RECEIVING: Dal. - P. Pearson 5-53; Young 3-31, 1 TD; D. Pearson 2-59, 1 TD; Newhouse 2-12; Howard 1-34, 1 TD; Fugett 1-9; Dennison 1-6. **Pit.** - Swann 4-161, 1 TD; Stallworth 2-8; Harris 1-26; Grossman 1-7, 1 TD; Brown 1-7.



Pittsburgh's "Steel Curtain" defense forced Cowboys' quarterback Roger Staubach into throwing three interceptions in the Steelers' Super Bowl X victory.

STEELERS

Super Bowl XIII Pittsburgh 35, Dallas 31 January 21, 1979 (78,656)

MIAMI — This was more than just the first rematch in Super Bowl history: It re-staged what many still consider the most enjoyable and dramatic Super Bowl battle to that point. Opportunity—recognizing it and capitalizing on it—was the theme. Failure to embrace it would play a hand too. It was the Steelers, though, who managed a 35-31 victory.

Dallas had its chances. The Cowboys took a 14-7 lead in the second quarter when linebacker Mike Hegman simply took the ball away from Steelers quarterback Terry Bradshaw and ran 37 yards to score. But Bradshaw countered immediately with a 75-yard touchdown strike to John Stallworth.

In the third quarter, trailing 21-14, Dallas marched from its 42 to the Steelers' 10. On third-and-three, Cowboys quarterback Roger Staubach saw tight end Jackie Smith alone in the end zone. Smith slipped and fell reaching for Staubach's pass and Dallas settled for a 27-yard field goal.

Pittsburgh scored two touchdowns early in the fourth quarter—a 22-yard run by Franco Harris and an 18-yard pass from Bradshaw to Swann. Harris' score followed a pass-interference call against Dallas cornerback Benny Barnes, who was covering Swann. The mistake cost the Cowboys 33 yards. Dallas did score touchdowns with 2:27 and 22 seconds to play, on passes from Staubach to tight end Billy Joe Dupree and wide receiver Butch Johnson, but Pittsburgh held on to win, 35-31.

With the victory, the Steelers became the first team to win three Super Bowls. The two teams set a Super Bowl record for points scored.

SAME SUMMARY

Cowboys		7	7	3	14	31
TEAM	Q	PLAY			SCORE	
PIT	1	Stallworth 28 pass from	Bradshaw (Gerela k	(ick)	7-0	
DAL	1	Hill 39 pass from Stauba	ich (Septien kick)		7-7	
DAL	2	Hegman 37 fumble reco	Hegman 37 fumble recovery return (Septian kick)			
PIT	2	Stallworth 75 pass from	Bradshaw (Gerela k	(ick)	14-14	
PIT	2	Bleier 7 pass from Brads	Bleier 7 pass from Bradshaw (Gerela kick)			
DAL	3	Septien 27 FG			21-17	
PIT	4	Harris 22 run (Gerela kid	ck)		28-17	
PIT	4	Swann 18 pass from Bra	adshaw (Gerela kick	:)	35-17	
DAL	4	DuPree 7 pass from Star	ubach (Septien kick)	35-24	
DAL	4	Johnson 4 pass from Sta	aubach (Septien kicl	k)	35-31	

TEAM STATISTICS

	Steelers	Cowboys
First Downs	19 (2-15-2)	20 (6-13-1)
Third Downs	9-15 (60%)	9-16 (56%)
Total Net Yards	357	317
Plays-Avg.	58-6.2	67-4.7
Rushing Yards	66	141
AttAvg.	24-2.8	32-4.4
Passing Yards	291	176
PassAttComp	. 30-17-1	30-17-1
Punts-Avg.	3-43.0	5-39.6
Fumbles-Lost	2-2	3-2
Penalties-Yds.	5-35	9-89

INDIVIDUAL STATISTICS

RUSHING: Pit. - Harris 20-68, 1 TD; Bleier 2-3; Bradshaw 2-(-5). Dal. - Dorsett 15-96; Newhouse 8-3; Pearson 1-(-13); Staubach 4-37; Pearson 1-6; Laidlaw 3-12.

PASSING: Pit. - Bradshaw 30-17-1, 318, 4 TD. **Dal.** - Staubach 30-17-1, 228, 3 TD.

RECEIVING: Pit. - Swann 7-154, 1 TD; Stallworth 3-115, 2 TDs; Grossman 3-29; Harris 1-22; Bleier 1-7, 1 TD; Bell 2-21. **Dal.** - Dorsett 5-44; D. Pearson 4-73; Hill 2-49, 1 TD; Johnson 2-30, 1 TD; Dupree 2-17, 1 TD; P. Pearson 2-15.



Steeler's quarterback Terry Bradshaw threw for 318 yards and four touchdowns in the 35-31 victory over Dallas in Super Bowl XIII.

Pittsburgh Steelers Playoff Summaries

Rams

STEELERS

Super Bowl XIV Pittsburgh 31, Los Angeles 19 January 20, 1980 (103,985)

PASADENA, Calif. — There was a moment of heroism and self-sacrifice when an old warrior, Los Angeles Rams defensive end Jack Youngblood, announced his intention to play in his team's first Super Bowl despite a fractured leg.

There was a rush of "What if?" euphoria as the underdog Rams took a 19-17 lead into the fourth quarter.

And there was cold reality: Pittsburgh, a team with as much patience as talent, struck quickly and surely for two touchdowns in the fourth quarter and it was over. The 31-19 victory was the Steelers' fourth in the Super Bowl in only six seasons.

The signature image of Super Bowl XIV is of Steelers wide receiver John Stallworth at the Rams' 32, looking back over his head for a lofty Terry Bradshaw pass, catching it in stride just over the outstretched arms of Rams cornerback Rod Perry, and continuing into the end zone for a 73-yard touchdown.

The Steelers had taken the lead and then surrendered it in the third quarter. Bradshaw hit wide receiver Lynn Swann over the middle for a 47-yard score. The Rams came back with a 24-yard halfback pass from Lawrence McCutcheon to Ron Smith that made it 19-17 before Bradshaw-to-Stallworth put Pittsburgh ahead for good.

Los Angeles intercepted Bradshaw three times, but it was the Steelers' lone interception—by Jack Lambert—that punctuated the ending. With the score 24-19 and the Rams driving, Lambert intercepted a pass from quarterback Vince Ferragamo at the Pittsburgh 14.

For the second year in a row, Bradshaw was named the game's most valuable player after passing for 309 yards and 2 touchdowns.

GAME SUMMARY

TEAM	Q	PLAY	SCORE
PIT	1	Bahr 41 FG	3-0
LA	1	Bryant 1 run (Corral kick)	3-7
PIT	2	Harris 1 run (Bahr kick)	10-7
LA	2	Corral 31 FG	10-10
LA	2	Corral 45 FG	10-13
PIT	3	Swann 47 pass from Bradshaw (Bahr kick)	17-13
LA	3	Smith 24 pass from McCutcheon (kick failed)	17-19
PIT	4	Stallworth 73 pass from Bradshaw (Bahr kick)	24-19

TEAM STATISTICS

	Rams	Steelers
First Downs	16 (6-9-1)	19 (8-10-1)
Third Downs	6-16 (38%)	9-14 (64%)
Total Net Yards	301	393
Plays-Avg.	59-5.1	58-6.8
Rushing Yards	107	84
AttAvg.	29-3.7	37-2.3
Passing Yards	194	309
PassAttComp	. 26-16-1	21-14-3
Punts-Avg.	5-44.0	2-42.5
Fumbles-Lost	0-0	0-0
Penalties-Yds.	2-26	6-65

INDIVIDUAL STATISTICS

RUSHING: L.A. – Tyler 17-60; Bryant 6-30, 1 TD; McCutcheon 5-10; Ferragamo 1-7. Pit. – Harris 20-46, 2 TD; Bleier 10-25; Bradshaw 3-9; Thornton 4-4.

PASSING: L.A. – Ferragamo 25-15-1, 212; McCutcheon 1-1-0, 24, 1 TD. **Pit.** – Bradshaw 21-14-3, 309, 2 TD.

RECEIVING: L.A. – Waddy 3-75; Bryant 3-21; Tyler 3-20; Dennard 2-32; Nelson 2-20; Hill 1-28; Smith 1-24, 1 TD; McCutcheon 1-16. **Pit.** –Swann 5-79, 1 TD; Stallworth 3-121, 1 TD; Harris 3-66; Cunningham 2-21; Thornton 1-22.



Steelers' running back Franco Harris ran for two touchdowns, including the game's final score, as Pittsburgh recorded a 31-19 win over the Los Angeles Rams in Super Bowl XIV.

Cowboys

Super Bowl XXX Dallas 27, Pittsburgh 17 **January 28, 1996** (76,347)

TEMPE, Ariz. — After producing 10 lopsided outcomes in its last 12 editions, the Super Bowl was due for some drama. Pittsburgh was up to the task and made a game of it, but the game turned on two interceptions by the game's Most Valuable Player, Dallas cornerback Larry Brown as the Steelers fell to the Cowboys, 27-17.

The first of Brown's interceptions came midway through the third guarter. No Steelers receiver was within 10 yards when Brown accepted Neil O'Donnell's misfired pass at the Cowboys' 38 and returned it 44 yards to the Steelers' 18. Troy Aikman's pass to Michael Irvin took Dallas to the one, and Emmitt Smith scored to give the Cowbovs a 20-7 lead.

The Steelers made it 20-10 with Norm Johnson's 46-yard field goal, and then recovered an onside kick. They reduced the gap to 20-17 when Bam Morris scored from the one with 6:36 to play. With 4:15 left, Pittsburgh had the ball again at its 32 after forcing Dallas to punt.

Two plays later, Brown intercepted O'Donnell at the Steelers' 39 and returned it to the six. Smith scored from the four two plays later, and the Cowboys had locked up their record-tying fifth Super Bowl. The Steelers never led, and Dallas scored on its first three possessions—a three-yard pass from Aikman to tight end Jay Novacek and two field goals by Chris Boniol—for a 13-0 lead. Shortly before halftime, the Steelers made it 13-7 when O'Donnell threw a six-yard touchdown pass to Yancey Thigpen.

The statistical irony of the day was that O'Donnell entered the game as the NFL's career leader in fewest interceptions per pass attempt. On the game's final play, he was intercepted for the third time.

GAME SUMMARY

STEELERS		0	7	0	10	17
TEAM	Q	PLAY			DRIVE	SCORE
DAL	1	Boniol 42 FG	Boniol 42 FG			0-3
DAL	1	Novacek 3 pass from Aikman (Boniol kick)			8-75, 4:35	0-10
DAL	2	Boniol 35 FG			14-62, 8:44	0-13
PIT	2	Thigpen 6 pass from C	Thigpen 6 pass from O'Donnell			7-13
DAL	3	Smith 1 run (Boniol kic	Smith 1 run (Boniol kick)			7-20
PIT	4	Johnson 46 FG	Johnson 46 FG			10-20
PIT	4	Morris 1 run (Johnson	Morris 1 run (Johnson kick)			17-20

TEAM STATISTICS

	Cowboys	Steelers
First Downs	15 (5-10-0)	25 (9-15-1)
Third Downs	2-10 (20%)	9-19 (47%)
Total Net Yards	254	310
Plays-Avg.	50-5.1	84-3.7
Rushing Yards	56	103
AttAvg.	25-2.2	31-3.3
Passing Yards	198	207
PassAttComp	. 23-15-0	49-28-3
Punts-Avg.	5-38.2	4-44.8
Fumbles-Lost	0-0	2-0
Penalties-Yds.	5-25	2-15

INDIVIDUAL STATISTICS

RUSHING: Dal. - Smith 18-49, 2 TD; Johnston 2-8; Williams 1-2; Aikman 4-(-3). Pit. - Morris 19-73, 1 TD; Pegram 6-15; Stewart 4-15; O'Donnell 1-0: Williams 1-0.

PASSING: Dal. - Aikman 23-15-0, 209, 1 TD. Pit. - O'Donnell 49-28-3, 239, 1 TD.

RECEIVING: Dal. - Irvin 5-76; Novacek 5-50; Williams 2-29; Sanders 1-47; Johnston 1-4; Smith 1-3. Pit. - Hastings 10-98; Mills 8-78; Thigpen 3-19, 1 TD; Morris 3-18; Holliday 2-19;



Pittsburgh's defense limited Dallas to just 56 rushing yards in their Super Bowl XXX matchup.

Pittsburgh Steelers Playoff Summaries

Seahawks

Super Bowl XL Pittsburgh 21, Seattle 10 Feb. 5, 2006 Ford Field (68,206)

DETROIT — Pittsburgh won its fifth Super Bowl title and its first 26 years as it captured a 21-10 victory over the Seattle Seahawks Ford Field. The Steelers' fifth title matched the most in NFL history, tying the San Francisco 49ers and Dallas Cowboys.

Backed by predominantly a Pittsburgh crowd, the Steelers were led by Super Bowl MVP Hines Ward, who finished with a game-high 123 receiving yards on five catches (24.6 avg.) with one touchdown.

Pittsburgh struggled offensively in the first quarter as it did not gain a single first down, but found itself down only 3-0 after Seattle's Josh Brown booted a 47-yard field goal with 22 seconds remaining in the opening period.

The Steelers' offense came to life briefly on their first drive of the second quarter, including a 18-yard end-around run by Ward, but it was stalled as QB Ben Roethlisberger was picked off by the Seahawks' S Michael Boulware.

However, Pittsburgh's defense, which gave up just three points in both of its two previous games in the first half, continued to buckle down and halt any Seattle chances of extending its lead.

The Steelers finally got on the board late in the second quarter as Roethlisberger followed a block by RB Jerome Bettis and dove into the end zone for a one-yard touchdown run, giving Pittsburgh a 7-3 halftime lead. It was his second postseason rushing touchdown and the first-ever by a Steelers' quarterback in a Super Bowl.

Pittsburgh came out of halftime and stretched its lead to 14-3 on the second play of the half as RB Willie Parker darted 75 yards for a score, just 22 seconds into the third quarter. The 75-vard run was the longest in Super Bowl history, surpassing L.A. Raider Marcus Allen's 74-yard run against Washington in Super Bowl XVIII.

After a missed field goal by Brown on Seattle's first drive of the second half, the Steelers appeared on the verge of breaking the game open as they drove down to the Seahawks' seven-yard line on the ensuing drive. However, Roethlisberger threw an interception at the four-yard line to Kelly Herndon, which he returned 76 yards to the Pittsburgh 20. Three plays later Seattle scored on a 16-vard pass from QB Matt Hasselbeck to TE Jerramy Stephens to cut the

The Seahawks had an opportunity to take the lead early in the fourth guarter before Hasselbeck was picked off by CB lke Taylor at the Steelers' five-yard line. Taylor finished with a team-best seven

Pittsburgh all but sealed the game four plays later on a gadget play, which became a part of the Steelers' arsenal throughout the season. WR Antwaan Randle El took a reverse handoff from Parker and threw a 43-yard strike to Ward, pushing the Pittsburgh lead to 21-10 with just under nine minutes remaining in the game. Randle El became the first wide receiver in Super Bowl history to throw for a touchdown.

The Steelers' defense clamped down on the final two Seattle possessions while the offense milked the clock for over four minutes in the final minutes of the game to post the victory.

Roethlisberger became the youngest starting quarterback to win a Super Bowl and finished 9-of-21 for 123 yards. Parker finished with a team-high 93 yards on 10 carries, while Bettis added 43 yards on

Pittsburgh's defense racked up three sacks, including one each from CB Deshea Townsend, LB Clark Haggans and NT Casey

	SIEELERS		3	0 7 7	1	21
	TEAM	Q	TIME	PLAY	DRIVE	SCORE
	SEA	1	0:22	Brown 47 FG	7-22; 3:39	0-3
in	PIT	2	1:55	Roethlisberger 1 run (Reed kick)	11-59; 6:20	7-3
at	PIT	3	14:38	Parker 75 run (Reed kick)	2-75; 0:22	14-3
٠,	SEΔ	3	6.45	Stevens 16 pass from Hasselbeck (Brown kick)	3-20- 0-53	1/1-10

TEAM STATISTICS

4 8:56 Ward 43 pass from Randle El (Reed kick)

	Seahawks	Steelers	
1st Downs	20 (5-15-0)	14 (6-8-0)	
3rd Downs	5-17 (29%)	8-15 (53%)	
4th Downs	1-2 (50%)	0-0 (0%)	
Total Net Yards	396	339	
Plays-Avg.	77-5.1	56-6.1	
Rushing Yards	137	181	
Rush AttAvg.	25-5.5	33-5.5	
Passing Yards	259	158	
Sacks	1-8	3-14	
AttCompInt.	49-26-1	22-10-2	
Punts-Avg.	6-50.2	6-48.7	
Penalties	7-70	3-20	
Fumbles-Lost	0-0	0-0	
Time of Poss.	33:02	26:58	

INDIVIDUAL STATISTICS

RUSHING: Sea. - Alexander 20-95; Hasselbeck 3-35: Strong 2-7. Pit. - Parker 10-93. 1 TD: Bettis 14-43; Roethlisberger 7-25, 1 TD; Ward 1-18; Haynes 1-2. Randle El 1-1-0, 43, 1 TD.

PASSING: Sea. - Hasselbeck 49-26-1, 273, 1 TD. Pit. - Roethlisberger 21-9-2, 123, 0 TDs;

RECEIVING: Sea. – Engram 6-70; Jurevicius 5-93; Jackson 5-50; Stevens 3-25, 1 TD; Strong 2-15: Hannam 2-12: Alexander 2-2: Morris 1-6 Pit. - Ward 5-123, 1 TD; Randle El 3-22; Wilson 1-20: Parker 1-1.



Pittsburgh's **Deshea Townsend** had one of three sacks in the Steelers' 21-10 victory over the Seattle Seahawks in Super Bowl XL.

STEELERS

Super Bowl XLIII Pittsburgh 27, Arizona 23 Feb. 1, 2009 Raymond James Stadium (70,774)

TAMPA — Trailing by three points with only 2:30 left in the fourth quarter, QB Ben Roethlisberger led the Steelers on an eight -play, 78-yard scoring drive, punctuated by a six-yard touchdown pass to WR Santonio Holmes to clinch the Steelers' NFL record sixth Lombardi Trophy with a 27-23 victory over the Arizona Cardinals in Super Bowl XLIII.

Pittsburgh, which led most of the evening, struck first after Arizona deferred the opening kick. Roethlisberger and WR Hines Ward connected for a 38-yard gain on the Steelers' second play from scrimmage, setting up an eventual 18-yard field goal by K Jeff Reed to make it 3-0.

RB Gary Russell increased that lead to double digits, 10-0, when he plunged in from one-yard out early in the second quarter. Arizona quickly answered that score as QB Kurt Warner hit TE Ben Patrick in the back of the end zone on a one-yard scoring strike to cut the Pittsburgh lead to 10-7.

Arizona appeared as though they were going to take their first lead as the first half was set to expire, but LB James Harrison swung momentum back into Pittsburgh's favor by intercepting Warner at the goal-line, racing 100 yards behind several outstanding blocks by his teammates, and diving into the end zone with two Cardinals on his back for the longest play in Super Bowl history, and a 17-7 Steelers advantage at the half.

A 21-yard field goal by Reed capped a 16-play, 79-yard drive which took 8:39 off the third quarter clock, upping the Steelers' lead to 20-7.

Arizona got back onto the scoreboard midway through the fourth quarter as Warner tossed another one-yard score, this time to WR Larry Fitzgerald, cutting the Steelers' lead to 20-14. A costly holding penalty in the end zone against Steelers' C Justin Hartwig gave the Cardinals a safety, further decreasing the Steelers' advantage to 20-16

On the second play following the ensuing free kick, Warner found Fitzgerald on a 64-yard scoring strike through the middle of the Steelers' defense to give Arizona its first lead of the night, 23-20.

Roethlisberger and the Steelers were down, but not out. Backed up to their own 12-yard line following a holding call, Roethlisberger promptly completed four-of-six passes, three to Holmes, including a 40-yarder that moved the ball to the Arizona six. On second-and-goal, Roethlisberger scrambled to his right and threaded a perfect pass through three defenders, where Holmes kept his toes in bounds for a six-yard touchdown reception and a 27-23 Steelers' lead with 42 seconds remaining.

Arizona had one more chance, but LB LaMarr Woodley sacked Warner, forcing a fumble recovered by DE Brett Keisel, and the Steelers had their second championship in four seasons.

Holmes was named the game's MVP after catching nine passes for 131 yards (14.6 avg.) and the game-winning touchdown reception. He caught four passes for 73 yards on the winning drive. Roethlisberger finished 21-of-30 for 256 yards with one touchdown and one interception for a passer rating of 93.2.TE Heath Miller caught five passes for 57 yards (11.4 avg.).

Defensively, Woodley recorded both Steelers' sacks, giving him two sacks in each of his four postseason games, an NFL record.

GAME SUMMARY

Cardinals			0	7	0	16	23			
TE	АМ (Q	TIME	PLAY				DRIVE	SCORI	E
PIT	1	1	9:45	Reed 18 FG				9-71; 5:15	3-0	
PIT	2	2	14:01	Russell 1 rur	(Reed I	kick)		11-69; 7:12	10-0	
ARI	2	2	8:34	Patrick 1 pas	s from V	Varner (Racker	s kick)	9-83; 5:27	10-7	
PIT	2	2	0:00	Harrison 100	intercep	otion return (Re	ed kick)	—; —	17-7	
PIT	3	3	2:11	Reed 21 FG				16-79; 8:39	20-7	
ARI	4	4	7:33	Fitzgerald 1	oass fror	m Warner (Rac	kers kick)	8-87; 3:57	20-14	
ARI	4	4	2:58	Safety (Harty	vig Holdi	ing in End Zone))	—; —	20-16	
ARI	4	4	2:37	Fitzgerald 64	pass fro	om Warner (Ra	ckers kick)	2-64; 0:21	20-23	

TEAM STATISTICS

	Steelers	Cardinals
1st Downs	20 (4-12-4)	23 (2-20-1)
3rd Downs	4-10 (40%)	3-8 (38%)
4th Downs	0-0 (0%)	0-0 (0%)
Total Net Yards	292	407
Plays-Avg.	58-5.0	57-7.1
Rushing Yards	58	33
Rush AttAvg.	26-2.2	12-2.8
Passing Yards	234	374
Sacks	2-3	2-22
AttCompInt.	30-21-1	43-31-1
Punts-Avg.	3-46.3	5-36.0
Penalties	7-56	11-106
Fumbles-Lost	0-0	2-1
Time of Poss.	33:01	26:59


INDIVIDUAL STATISTICS

27

RUSHING: Pit. – Parker 19-53; Moore 1-6; Roethlisberger 4-2; Russell 2-(-3), 1 TD. Ari. – James 9-33; Warner 1-0; Hightower 1-0; Arrington 1-0.

PASSING: Pit. – Roethlisberger 30-21-1, 256, 1 TD. **Ari.** – Warner 43-31-1, 377, 3 TDs.

RECEIVING: Pit. – Holmes 9-131, 1 TD; Miller 5-57; Ward 2-43; Washington 1-11; Davis 1-6; Spaeth 1-6; Moore 1-4; Parker 1-(-2). Ari. – Boldin 8-84; Fitzgerald 7-127, 2 TDs; Breaston 6-71; James 4-28; Arrington 2-35; Hightower 2-13; Urban 1-18; Patrick 1-1, 1 TD.



WR Santonio Holmes catches the game-winning six-yard touchdown pass from QB Ben Roethlisberger to seal the Steelers' victory in Super Bowl XLIII.

Pittsburgh Steelers Playoff Summaries

Super Bowl XLV
Green Bay 31, Pittsburgh 25
Feb. 6, 2011
Cowboys Stadium (103,219)

ARLINGTON, Texas — The Steelers could not overcome an early 18-point deficit and fell short in their quest for their seventh Super Bowl victory, losing to the Green Bay Packers 31-25 in Super Bowl XLV.

The Packers struck first when QB Aaron Rodgers found WR Jordy Nelson for a 29-yard touchdown pass late in the first quarter to give Green Bay the 7-0 lead. Only 24 seconds later, Steelers' **QB Ben Roethlisberger** was picked off by S Nick Collins, who returned it 37 yards for a touchdown to give the Packers a 14-0 lead at the end of the first quarter.

The Steelers got on the board early in the second quarter when **K Shaun Suisham** connected from 33 yards to cut the Packers' lead to 14-3. On the Steelers' next possession, Roethlisberger was picked off again. On the Packers' ensuing drive, Rodgers found WR Greg Jennings for a 21-yard touchdown to put Green Bay ahead 21-3.

The Steelers though would cut the lead to 21-10 when **WR Hines Ward** caught an eight-yard touchdown pass from Roethlisberger late in the first half. Ward finished the game with seven catches for 78 yards and one touchdown.

Pittsburgh cut the lead to 21-17 in the third quarter when **RB Rashard Mendenhall** scored from eight yards. Mendenhall finished with a game-high 63 yards rushing and one touchdown.

The Steelers' defense forced the Packers to punt on every third-quarter possession, and the offense looked to take the lead. However, on the first play of the fourth quarter, Mendenhall fumbled, the Packers marched down the field, and Rodgers found Jennings again, this time for an eight-yard score, increasing their lead to 28-17.

The Steelers, however, responded on their ensuing posession as Roethlisberger found **WR Mike Wallace** for a 25-yard touchdown pass, and with a two-point conversion, the Steelers were only down 28-25.

On the Packers' next drive, K Mason Crosby connected from 23 yards out to give Green Bay a six-point lead. The Steelers still had time, taking over with two minutes left in the game, but they failed to convert a fourth-and-five from their own 33-yard line.

GAME SUMMARY

LEI	RS	0 1	0	7	8	25
rs		14	7	0	10	31
Q	TIME	PLAY			DRIVE	SCORE
1	3:44	Nelson 29 pass from Rodger	rs (Crosby	kick)	9-80; 4:33	0-7
1	3:20	Collins 37 interception return	(Crosby k	ick)	—; —	0-14
2	11:08	Suisham 33 FG			13-49; 7:12	3-14
2	2:24	Jennings 21 pass from Rodg	ers (Crosb	y kick)	4-53; 2:04	3-21
2	0:39	Ward 8 pass from Roethlisbe	erger (Suis	ham kick)	7-77; 1:45	10-21
3	10:19	Mendenhall 8 run (Suisham	kick)		5-50; 2:20	17-21
4	11:57	Jennings 8 pass from Rodge	ers (Crosby	kick)	8-55; 2:53	17-28
4	7:34	Wallace 25 pass from Roethlis	sberger (Su	isham kick)	7-66; 4:23	25-28
4	2:07	Crosby 23 FG			10-70; 5:27	25-31
	Q 1 1 2 2 2 3 4 4	Q TIME 1 3:44 1 3:20 2 11:08 2 2:24 2 0:39 3 10:19 4 11:57 4 7:34	Q TIME PLAY 1 3:44 Nelson 29 pass from Rodget 2 11:08 Suisham 33 FG 2 2:24 Jennings 21 pass from Rodget 2 0:39 Ward 8 pass from Roethlisbet 3 10:19 Mendenhall 8 run (Suisham 4 11:57 Jennings 8 pass from Rodget 4 7:34 Wallace 25 pass from Roethlist	Q TIME PLAY 1 3:44 Nelson 29 pass from Rodgers (Crosby Collins 37 interception return (Crosby k Suisham 33 FG 2 11:08 Suisham 33 FG 2 2:24 Jennings 21 pass from Rodgers (Crosby Ward 8 pass from Roethlisberger (Suis 3 10:19 3 10:19 Mendenhall 8 run (Suisham kick) 4 11:57 Jennings 8 pass from Rodgers (Crosby Wallace 25 pass from Roethlisberger (Suis Roethlisberger)	TIME PLAY 1 3:44 Nelson 29 pass from Rodgers (Crosby kick) 1 3:20 Collins 37 interception return (Crosby kick) 2 11:08 Suisham 33 FG 2 2:24 Jennings 21 pass from Rodgers (Crosby kick) 2 0:39 Ward 8 pass from Roethlisberger (Suisham kick) 3 10:19 Mendenhall 8 run (Suisham kick) 4 11:57 Jennings 8 pass from Roethlisberger (Suisham kick) 4 7:34 Wallace 25 pass from Roethlisberger (Suisham kick)	Q TIME PLAY DRIVE 1 3:44 Nelson 29 pass from Rodgers (Crosby kick) 9-80; 4:33 1 3:20 Collins 37 interception return (Crosby kick) -; - 2 11:08 Suisham 33 FG 13-49; 7:12 2 2:24 Jennings 21 pass from Rodgers (Crosby kick) 4-53; 2:04 2 0:39 Ward 8 pass from Roethlisberger (Suisham kick) 7-77; 1:45 3 10:19 Mendenhall 8 run (Suisham kick) 5-50; 2:20 4 11:57 Jennings 8 pass from Rodgers (Crosby kick) 8-55; 2:53 4 7:34 Wallace 25 pass from Roethlisberger (Suisham kick) 7-66; 4:23

TEAM STATISTICS

Steelers Packers 1st Downs 19 (8-11-0) 15 (4-11-0) 3rd Downs 7-13 (54%) 6-13 (46%) 4th Downs 0-1 (0%) 0-0 (0%) Total Net Yards 387 338 Plays-Avg. 64-6.0 55-6.1 Rushing Yards 126 50 Rush AttAvg. 23-5.5 13-3.8 Passing Yards 261 288 AttCompInt. 40-25-2 39-24-0 Sacks By 3-16 1-2 Punts-Avg. 3-51.0 6-40.5 Penalties 6-55 7-67 Fumbles-Lost 1-1 1-0 Time of Poss. 33:25 26:35						
3rd Downs 7-13 (54%) 6-13 (46%) 4th Downs 0-1 (0%) 0-0 (0%) Total Net Yards 387 338 Plays-Avg. 64-6.0 55-6.1 Rushing Yards 126 50 Rush AttAvg. 23-55 13-3.8 Passing Yards 261 288 AttCompInt. 40-25-2 39-24-0 Sacks By 3-16 1-2 Punts-Avg. 3-51.0 6-40.5 Penalties 6-55 7-67 Fumbles-Lost 1-1 1-0		Steelers	Packers			
4th Downs 0-1 (0%) 0-0 (0%) Total Net Yards 387 338 Plays-Avg. 64-6.0 55-6.1 Rushing Yards 126 50 Rush AttAvg. 23-5.5 13-3.8 Passing Yards 261 288 AttCompInt. 40-25-2 39-24-0 Sacks By 3-16 1-2 Punts-Avg. 3-51.0 6-40.5 Penalties 6-55 7-67 Fumbles-Lost 1-1 1-0	1st Downs	19 (8-11-0)	15 (4-11-0)			
Total Net Yards 387 338 Plays-Avg. 64-6.0 55-6.1 Rushing Yards 126 50 Rush AttAvg. 23-5.5 13-3.8 Passing Yards 261 288 AttCompInt. 40-25-2 39-24-0 Sacks By 3-16 1-2 Punts-Avg. 3-51.0 6-40.5 Penalties 6-55 7-67 Fumbles-Lost 1-1 1-0	3rd Downs	7-13 (54%)	6-13 (46%)			
Plays-Avg. 64-6.0 55-6.1 Rushing Yards 126 50 Rush AttAvg. 23-5.5 13-3.8 Passing Yards 261 288 AttCompInt. 40-25-2 39-24-0 Sacks By 3-16 1-2 Punts-Avg. 3-51.0 6-40.5 Penalties 6-55 7-67 Fumbles-Lost 1-1 1-0	4th Downs	0-1 (0%)	0-0 (0%)			
Rushing Yards 126 50 Rush AttAvg. 23-5.5 13-3.8 Passing Yards 261 288 AttCompInt. 40-25-2 39-24-0 Sacks By 3-16 1-2 Punts-Avg. 3-51.0 6-40.5 Penalties 6-55 7-67 Fumbles-Lost 1-1 1-0	Total Net Yards	387	338			
Rush AttAvg. 23-5.5 13-3.8 Passing Yards 261 288 AttCompInt. 40-25-2 39-24-0 Sacks By 3-16 1-2 Punts-Avg. 3-51.0 6-40.5 Penalties 6-55 7-67 Fumbles-Lost 1-1 1-0	Plays-Avg.	64-6.0	55-6.1			
Passing Yards 261 288 AttCompInt. 40-25-2 39-24-0 Sacks By 3-16 1-2 Punts-Avg. 3-51.0 6-40.5 Penalties 6-55 7-67 Fumbles-Lost 1-1 1-0	Rushing Yards	126	50			
AttCompInt. 40-25-2 39-24-0 Sacks By 3-16 1-2 Punts-Avg. 3-51.0 6-40.5 Penalties 6-55 7-67 Fumbles-Lost 1-1 1-0	Rush AttAvg.	23-5.5	13-3.8			
Sacks By 3-16 1-2 Punts-Avg. 3-51.0 6-40.5 Penalties 6-55 7-67 Fumbles-Lost 1-1 1-0	Passing Yards	261	288			
Punts-Avg. 3-51.0 6-40.5 Penalties 6-55 7-67 Fumbles-Lost 1-1 1-0	AttCompInt.	40-25-2	39-24-0			
Penalties 6-55 7-67 Fumbles-Lost 1-1 1-0	Sacks By	3-16	1-2			
Fumbles-Lost 1-1 1-0	Punts-Avg.	3-51.0	6-40.5			
	Penalties	6-55	7-67			
Time of Poss. 33:25 26:35	Fumbles-Lost	1-1	1-0			
	Time of Poss.	33:25	26:35			

INDIVIDUAL STATISTICS

RUSHING: Pit. – Mendenhall 14-63, 1 TD; Roethlisberger 4-31; Redman 2-19; Moore 3-13. **G.B.** – Starks 11-52; Rodgers 2-(-1).

PASSING: Pit. – Roethlisberger 40-25-2, 263, 2 TDs. **G.B.** – Rodgers 39-24-0, 304, 3 TDs.

RECEIVING: Pit. – Wallace 9-89, 1 TD; Ward 7-78, 1 TD; Randle El 2-50; Sanders 2-17; Miller 2-12; Spaeth 1-9; Mendenhall 1-7; Brown 1-1. G.B. – Nelson 9-140, 1 TD; Jones 5-50; Jennings 4-64, 2 TDs; Driver 2-28; Jackson 1-14; Quarless 1-5; Hall 1-2; Crabtree 101.



WR Mike Wallace finished with nine catches for 89 yards and a touchdown in Super Bowl XLV.